



## **OUR PROMISE**

The Chicago Bears, a founding franchise of the NFL, uphold the values of the city and its people, uniting them as no other organization can.

## **WHO WE ARE**

There is an indelible connection between the Chicago Bears, the city they call home and the fans who love them. Both Chicago and the Bears were founded on the belief that anything is possible if you're willing to work. And since the day George Halas started the franchise, that's what the Bears have done. Halas was a Chicago man. He was tough, fair and steadfast. He would not settle for second best. His city was second to none. The grit Halas showed while growing up in Chicago has carried through into a tenacity still seen at Soldier Field today. The Chicago spirit—a determined, authentic sensibility—lives inside every Bears player and every Bears fan. To understand the Bears, you have to understand Chicago. And to live in Chicago, you have to love the Bears.



## TABLE OF CONTENTS



THE STAFF Table of Contents	
Board of Directors	2
Staff Directory	3-4
Chairman George H. McCaskey President & CEO Ted Phillips	5
General Manager Phil Emery	7-8
Coaching Staff	9-30
Trestman, Marc	9-10
DeCamillis, Joe Kromer, Aaron	11-12
Tucker, Mel	15
Tucker, Mel Bischoff, Andy Cavanaugh, Matt	16
	17-18
Groh, Mike Herring, Reggie	19-20
Hoke, Jon	22
Hurtt, Clint	23
Meyer, Pat Pasqualoni, Paul	24
Peete, Skip	26
Stukes, Dwayne	27
Desai, Sean	28
Harris, Chris Nugent, Brendan	28
Walch, Carson	29
Clark. Mike	30
Arthur, Jim	30
Medlin, Tony	31
Hanks, Chris	31
Cousin, Terry	31
Personnel	32-34
Turks, Kevin	32
Barrett, Marty	33
Joseph, Dwayne Shiver, Jeff	33
Sadowski Mark	34
Sadowski, Mark	35-42
THE PLAYERS Allen, Jared	44.47
Bass, David	44-47
Bennett, Martellus	49-51
Boggs, Taylor	52
Bostic, Jonathan Briggs, Lance	54-57
Britton, Eben	58
Brown, James	59
Bushrod, Jermon	60-61
Collins, Nate	64-65
Conte. Chris	66-67
Cutler. Jav	68-72
de la Puente, Brian	73-74 75
Forté, Matt	76-79
Frey, Isaiah	80
Garza, Roberto	81-82
Greene, Khaseem	83-86
Hayden, Kelvin	88-90
Houston, Lamarr	91-92
Jeffery, Alshon	93-94
Jennings, M.D Jennings, Tim	97-99
Lane, Austen	100
Long, Kyle	101
	102-104
Marshall, Brandon McClellin, Shea	102-104
McClellin, Shea McCray, Danny	105-106 107
McClellin, Shea	105-106 107 108
McClellin, Shea	105-106 107 108 109
McClellin, Shea McCray, Danny McManis, Sherrick Miller, Zach Mills, Jordan Morqan, Josh	105-106 107 108 109 111-112
McClellin, Shea McCray, Danny McManls, Sherrick Miller, Zach. Mills, Jordan Morgan, Josh Mullican Matthew.	105-106 107 108 110 111-112
McClellin, Shea McCray, Danny McManls, Sherrick Miller, Zach. Mills, Jordan Morgan, Josh Mullican Matthew.	105-106 107 108 110 111-112
McClellin, Shea McCray, Danny McManls, Sherrick Miller, Zach. Mills, Jordan Morgan, Josh Mullican Matthew.	105-106 107 108 110 111-112
McClellin, Shea McCray, Banny McManis, Sherrick Miller, Zach Mills, Jordan Morgan, Jordan Mulligan, Matthew Mundy, Ryan Paea, Stephen Palmer, Jordan	105-106107108110111-112114-115116-117118-119
McClellin, Shea McCray, Banny McManis, Sherrick Miller, Zach Mills, Jordan Morgan, Joeh Mulligan, Matthew Mundy, Ryan Paea, Stephen Palmer, Jordan Ratiff, Jeremiah Rosario, Dante	
McClellin, Shea McCray, Danny. McManis, Sherrick Miller, Zach Mills, Jordan Morgan, Jordan Morgan, Josh Mulligan, Matthew Mundy, Ryan Palea, Stephen Palimer, Jordan Rosario, Dante Rosario, Dante Rosario, Dante	
McClellin, Shea McCray, Banny. McManis, Sherrick Miller, Zach Mills, Jordan Mills, Jordan Mills, Jordan Mills, Jordan Mulligar, Matthew Mundy, Ryan Paea, Stephen Palmer, Jordan Rattiff, Jeremiah Rosario, Dante Scott, Trevor. Senn, Jordan.	
McClellin, Shea McCray, Banny McManis, Sherrick Miller, Zach Mills, Jordan Morgan, Joeh Mulligar, Matthew Mundy, Ryan Paea, Stephen Palmer, Jordan Ratiff, Jeremiah Rosario, Dante Scott, Trevor Slauson, Matt Slauson, Matt Slauson, Milleral	
McClellin, Shea McCray, Danny McManis, Sherrick Miller, Zach Miller, Zach Miller, Jordan Miller, Jordan Miller, Jordan Miller, Jordan Miller, Jordan Miller, Jordan Murgan, Jordan Murgan, Matthew. Murdy, Ryan Paee, Stephen Realtif, Jeremiah Rosairi, Dante Scott, Tervor Senn , Jordan Slauson, Matt Spurlock, Micheal Steltz, Craiq	105-106 107 108 109 110 111-112 111-115 116-117 118-119 120-122 123 124 125 127-128 129-130
McCleilin, Shea McCray, Banny. McManis, Sherrick Miller, Zach Mills, Jordan Mills, Jordan Mills, Jordan Mills, Jordan Mulligar, Matthew Mundy, Ryan Paea, Stephen Palmer, Jordan Rattiff, Jeremish Rosario, Dante Scott, Trevor. Senn, Jordan Slauson, Matt Spurlock, Micheal Steltz, Craig Tillman, Charles.	
McCleilin, Shea McCray, Danny McManis, Sherrick Miller, Zach Miller, Jordan Morgan, Josh Mundy, Ryan Paee, Stephen Paee, Stephen Realtif, Jeremiah Rosario, Dante Scott, Tervor Senn , Jordan Slauson, Matt Spurlock, Micheal Steltz, Craig Tillman, Charles Washington, Cornelius	105-106 107 108 109 110 111-112 113 114-115 116-117 118-119 120-122 123 124 125 126 127-128 129-130 131-134
McClellin, Shea McCray, Danny McManis, Sherrick Miller, Zach Miller, Zach Mille, Jordan Mille, Jordan Mille, Jordan Mille, Jordan Mille, Jordan Mille, Jordan Murgan, Josh Murgan, Palea, Stephen Palmer, Jordan Ratiff, Jeremiah Rosario, Dante Scott , Irevor Senn, Jordan Senn, Jordan Spurjock, Michael Spurjock, Michael Spurjock, Michael Steltz, Craig Tilliam, Charles Washington, Cornelius Weems, Eric Williams, D. J	105-106 107 108 109 110 111-112 113-114-115 116-117 118-119 120-122 123 124 125 126 127-128 129-130 131-134 135 136-139
McClellin, Shea McCray, Banny McManis, Sherrick Miller, Zach Mills, Jordan Morgan, Joeh Mulligan, Matthew Mundy, Ryan Paea, Stephen Palmer, Jordan Ratiff, Jeremiah Rosario, Dante Scott, Trevor Scotn, Irevor Slauson, Matt Slauson, Matt Slauson, Matt Slauson, Matt Spurlock, Micheal Steltz, Craig Tillman, Charles Washington, Cornelius Weems, Eric Williams, D.1 Willia	
McClellin, Shea McCray, Banny McManis, Sherrick Miller, Zach Mills, Jordan Morgan, Joeh Mullagan, Matthew Mundy, Ryan Paea, Stephen Palmer, Jordan Ratiff, Jeremiah Rosario, Dante Scott, Trevor Scotn, Irevor Slauson, Matt Slauson, Matt Slauson, Matt Slauson, Matt Slauson, Matt Wilson, Adrian Wilson, Adrian Wilson, Adrian Wilson, Marquess Wilson, Marquess Wunn Millie	
McClellin, Shea McCray, Banny McManis, Sherrick Miller, Zach Mills, Jordan Morgan, Joeh Mullagan, Matthew Mundy, Ryan Paea, Stephen Palmer, Jordan Ratiff, Jeremiah Rosario, Dante Scott, Trevor Scotn, Irevor Slauson, Matt Slauson, Matt Slauson, Matt Slauson, Matt Slauson, Matt Wilson, Adrian Wilson, Adrian Wilson, Adrian Wilson, Marquess Wilson, Marquess Wunn Millie	105-106 107 108 109 110 111-112 113-114-115 116-117 118-119 120-122 123 124 125 126 127-128 129-130 131-134 135 136-139
McClellin, Shea McCray, Banny McManis, Sherrick Miller, Zach Mills, Jordan Mills, Jordan Mills, Jordan Margan, Joeh Mulligar, Matthew Mundy, Ryan Paea, Stephen Palmer, Jordan Ratiff, Jeremiah Rosario, Dante Scott, Tevor Seen, Jordan Slauson, Matt Spurlock, Micheal Steltz, Craig Tillman, Charles Washington, Cornelius Weems, Eric Williams, D.J Wilson, Adrian Wilson, Adrian Wilson, Marquess Young Willie Willie	

Ferguson. Ego.   159 Sutton. Will   100 Carey, Ko'Deem   161 Vereen, Brook.   162 Fales, David.   163 Vereen, Brook.   162 Fales, David.   163 O'Donnell, Pat   164 Leno, Charles   165 Undrafted Free Agents.   166-173 First. Year/Rookie Roster   174 Veteran Roster   174 Veteran Roster   175 How they got to the NFL/Chicago   176 U2013 Frast Statistics   178-179 2013 Defense and Special Teams State   180 2013 Frast Statistics   178-179 2013 Defense and Special Teams State   180 2013 Frast Statistics   181 2013 Starting Lineups   182 2013 Frast Standings   182 2013 Frast Standings   182 2013 Frast Standings   183 2013 Game Summaries   184-183 2013 Game Summaries   184-183 2013 Rest Standings   189-20 The Last Time   184-203 The Last Time   18
Opponent's Individual Records         218-220           I cam Records-Offense         221-229           I cam Records-Offense         230-237           I cam Records-Defense         230-237           I ndividual Postessoon Records         238-241           Postessoon Team Records-Offense         242-248           Postessoon Team Records-Defense         249-250           Career Leaders         251-254           HISTORY         Bears Historical Highlights         256-260           Historical Biographies         281-262           Alternation Services         283-288           Annual Scoring Leaders         270           Annual Records         271           Annual Passing Leaders         272-273           Quarterbacks Starting Records         274-275           Annual Recording Leaders         278-277           Annual Punt Return Leaders         279-277           Annual Punt Return Leaders         280-289           Annual Putting Leaders         280-289           Annual Putting Leaders         280-289           Annual Putting Leaders
Bears Historical Historical Historical Biographies   263-268
Annual Scoring Leaders
Annual Kickoff Return Leaders
All-Time First-Round Draft Picks. 292-293 All-Time Bears Drafts 294-303 All-Time Bears Drafts 294-303 All-Time Bears Drafts 304-315 All-Time Bears Broster 316-303 All-Time Bears Broster 316-303 All-Time Bears Roster 316-303 All-Time Bears Roster 330-303 Illinois High School Bears 333-338 All-Time Practice Squad 339-304 Practice Squad to 53-man Roster 349-304 Practice Squad to 53-man Roster 341 All-Time Assistant Coaches 342-343 Preceason Results, Year-by-Year 342-343 Preceason Results, Year-by-Year 356-429 All-Time Assistant Coaches 350-304 Bears Playoff Game Summaries 351-374 All-Time Assistant Coaches 351-374 All-Time Assistant Coaches 351-374 All-Time Assistant Coaches 351-374 All-Time Results, Year-by-Year 375-429 All-Time Results, Year-by-Year
All-Time Practice Squad to 53-man Roster 339-340 All-Time Practice Squad to 53-man Roster 341 All-Time Assistant Coaches 342 343 All-Time Assistant Coaches 342 343 All-Time Assistant Coaches 342 343 All-Time Assistant Coaches 343-344 349 Bears Postsesson Results 350 Bears Playoff Caime Summaries 351-374 All-Time Results , Year-by-Year 375-428 Stadium Codes 340 All-Time Results , Year-by-Year 375-428 Bears on Monday Wight Football 443 444 Bears on Sunday Wight Football 443 444 Bears on Christmas Day 445 Bears on Christmas Day 445 Bears on Christmas Day 446 Bears on Christmas Day 446 Bears on Christmas Day 446 Bears on Thursday Wight Football 448 Bears in the Prio Bow 449 451 Bears on Thursday Might Football 459-461 Priority Might Pryton Man of the Year Award 452 Birliam Piccollo Award 452 Birliam Piccollo Award 453 Bears on Thursday Rost 454 Bears Serial Charles 455 Bears 456 Bears 45
Team-by-Team Summary         429           Stadium Codes         430           Istadium Codes         430           Learn by-Team Series Records         431-442           Bears on Monday Hight Football         443-444           Bears on On Sunday Hight Football         444           Bears on New Year's Day         445           Bears on New Year's Day         446           Bears on Thanksgiving Day         446           Bears on Thanksgiving Day         446           Bears Record in Overtime         447           Bears Flest-Team All-Pros         448           Bears in the Pro Bowl         449-451           Walter Payton Man of the Year Award         453           Ed Block Courage Award         453           Ed Block Courage Award         454           ADDITIONAL INFORMATION         456-461           Parking & Seating Charts         461           Halas Hall         462-463           Staley         464           Halas Hall         462-463           Steel Grapm Information         466           Bears Radio         467           Chicago Bears Broadcasting         468-461           Rear Care         471           Community Relations D
Bears on New Year's Day
Brian Piccolo Award.         453           £6 Block Courage Award         454           ADDITIONAL INFORMATION         Soldier Field         456-461           Parking B Seating Charts         461           Halas Hall         462-463           Staley         484           Training Camp Information.         485           Media Information         486           Bears Radio         467           Chicage Bears Broadcasting         488-489           Bears Care         471           Community Relations         472-473           FL Public Relations Directory         474           2014 FL P. Decesson Schedule         474           2014 FL P. Decesson Schedule         475
Parking a Seating Charles
Bears Care         471           Community Relations         472-473           NFL Public Relations Directory         474           2014-15 NFL Calendar         474           2014 NFL Preseason Schedule         475

INFORMATION BOXES	
Bears Uniform  Directions to Halas Hall	5
Bears in Season Opening Home Games	8 10
Future Super Bowls	1
Players Selected by Position in Draft	12
2013 Quarter-by-Quarter Scoring	14
Kickoff Weekend	15
Draft TV Viewing Season-Opening Home Games	17
Playoff Annearances	18
Physicians	20
Air Miles in 2014	2
Flex Scheduling in 2014	23
Helmetless Player, Last	24
Rookie Starters, Opening Day	33
Home of the Bears	34
Emmy Awards	42
	47
Free Agent Signings	5
Contract Expiration	57
Offensive Linemen Scores	59
Come-From-Behind Wins	6
Prime-Time Bears	63
Blown Leads	65
QBs Passing TD on First Postseason Attempt	62
Mannelly's Longevity	74
Rookie Starters	79
NFC North Standings, All-Time	82
Head Coaches, Bears All-Time	94
Interceptors, Top	98
1,000-Yard Receivers	106
Award Winners in 2013	112
Tackles, Notable Bears	117
Rookie QB Performances	122
Bears Share	134
Brandon Marshall Receiving	139
Draftees by School, Most	152
Air Miles	173
Pronunciation Guide	174
1,000-Yard Rushers	203
Injured Reserve	208
Shutouts	217
Longest Plays at Soldier Field	218
Longest Winning/Losing Streaks	220
Offensive Records Set in 2013	228
Field Goals, Long Distance Accuracy	229
Naming the Bears	248
Aikman Efficiency Ratings	260
Hall of Famers, by Franchise	268
Scoring Leader, Gould	270
Forte Rushing	27
QB Rating Formula	275
Wins, 700+	279
Weather, Cold	28
Weather, Windy City	282
Pro Bowl Selections, Most Individual	.288
NFL Passing Leaders	. 290
Draftees, Most by College	. 293
Drafted Players, Most by Position	303
Super Bowl TV Audiences	315
College Accolades	. 330
NFC Central Standings, All-Time	332
Offensive Line Starters	340
3000-Yard Passers	34
Takeaways/Giveaways	. 343
Wrigley Record	. 349
Bears in the Playoffs	350
Retired Numbers	. 380
Record, Bears by Stadium	38
Franchise Moves	. 382
Record, Bears vs. Extinct Franchises	.430
Bears Down, Chicago Bears	.439
International Games	.44
Divisional Challenge Postseason Start, First by QB	. 442
Postseason Start, First by QB	. 444
Thanksgiving, Bears Return	.446
Piccolo Award Winners	453
Ed Block Courage Award Winners	. 454
Hall of Fame Partners	45
Ed McCaskey Memorial Garden/Payton Center	462
	. 403
Bears Headquarters, History of	. 466

**BEARS HEADQUARTERS** Halas Hall 1920 Football Drive Lake Forest, IL 60045

The 2014 Chicago Bears Media Guide was produced by the Bears Media Relations Department. Staff and player photos by Bill Smith. Cover design by John Conroy. Special thanks to Ed Kozak. Printed  $\,$ by The Graphic Arts Studio, Inc., Barrington, IL. (847/381-1105).

## CHICAGO BEARS BOARD OF DIRECTORS



George H. McCaskey Chairman



Virginia McCaskey Secretary



**Ted Phillips** President and CEO



Brian J. McCaskey Member



Ed McCaskey, Jr. Member




Michael McCaskey Member



Patrick McCaskey Member



**Andrew McKenna** Member



Pat Ryan Member

## CHICAGO BEARS STAFF DIRECTORY



## 2014 CHICAGO BEARS STAFF DIRECTORY

MANAGEMENT	SecurityGary Govekar
ChairmanGeorge H. McCaskey	SecurityRich Slusser
President and CEOTed Phillips	
General ManagerPhil Emery	BUSINESS DEVELOPMENT
Senior Director of Special ProjectsPatrick McCaskey	Senior Director of Business Development Brian J. McCaskey
Executive Assistant Katie Nagle	Business Development CoordinatorDan Yuska
Executive Assistant/Scouting CoordinatorRobyn Wilkey	
	COMMUNICATIONS
FINANCE	Vice President of CommunicationsScott Hage
Chief Financial Officer & TreasurerKaren Murphy	Communications AssistantSharon Lehne
Finance & Treasurer Assistant Brit Bending	Broadcasting
Finance	Dir. of Broadcasting and Scoreboard OperationsGreg Mille
Director of Finance	Broadcasting Videographer/EngineerKevin Fo
Staff AccountantWhitney DeBuck	Manager of BroadcastingJim Padgiti
Payroll AdministratorLouise Maki	Senior Producer/EditorDan Barile
Accounts Payable AccountantPatrick Barron	Broadcasting Graphic Designer/EditorRommel Paraiso
Human Resources	Broadcasting Graphics/EditorMichael Vasquez
Manager of Human ResourcesLiz Geist	Broadcasting Videographer/EditorChris Yanktor
Information Technology	Creative Services
Director of Information Technology Scot Meyer	Director of Creative ServicesJohn Conro
Network Manager Brent Johnson	Graphic DesignerMatt Dunlag
Senior Application DeveloperMike Santarelli	New Media
Senior Software EngineerStephanie Gutierrez	Manager of New Media Matt Kocl
Lead Software DeveloperDoug Blatti	Senior Web WriterLarry Maye
Database AdministratorMike Curiel	Digital Media Video ProducerJordan Tredu
	New Media AssistantMatt Chandle
ADMINISTRATION	Events & Entertainment
Vice President of Business Administration John Bostrom	Director of Events & EntertainmentTanesha Wade
Assistant to the VP of Business Administration Sue Dinardi	Manager of Events & EntertainmentLee Sicinsk
Team & Building Operations	Events & Entertainment CoordinatorJustin Drum
Director of Team & Building Operations Geoff Bunzol	Mascot CoordinatorScott Adams
Building Operations CoordinatorGil Lopez	Media Relations
Building Operations CoordinatorSergio Jacobo	Media Relations ManagerJim Christman
Building Operations Assistant Brandon Yezek	Media Relations CoordinatorMike Corbo
AdministrationRich McCaskey	Media Relations Assistant
AdministrationClyde Emrich	Community Relations
ReceptionistLiz Wallace	Director of Community RelationsCaroline Schrenke
Stadium Operations	Manager of Community RelationsJessica Noona
Director of Stadium OperationsBryan Pett	CR & Player Appearances Coordinator Kate Rackov
	Youth Football & Alumni Relations Manager Matt Simeon
Stadium Operations AssistantSteven Goodwin	Youth Football & Alumni Relations Manager Matt Simeone Bears Care
Stadium Operations AssistantSteven Goodwin	Bears Care
Stadium Operations Assistant	Bears Care
Stadium Operations Assistant	Bears Care  Director of Bears CareMarge Hamn
Stadium Operations Assistant	Bears Care
Stadium Operations Assistant	Director of Bears Care
Stadium Operations Assistant	Bears Care  Director of Bears Care
Stadium Operations Assistant	Bears Care  Director of Bears Care



# 2014 CHICAGO BEARS STAFF DIRECTORY

2014 CHICAGO BEAR	5 STAFF DIRECTURE
SALES & MARKETING	Defensive BacksJon Hoke
Vice President of Sales & MarketingChris Hibbs	Assistant Defensive LineClint Hurtt
Sales & Marketing CoordinatorChristine Christopoulos	Offensive LinePat Meyer
Marketing and Research	Offensive Quality ControlBrendan Nugent
Director of Fan Marketing and ResearchElaine Delos Reyes	Defensive LinePaul Pasqualoni
Fan Marketing and Research AnalystJoann Kowalski	Running BacksSkip Peete
Fan Marketing and Research CoordinatorKristin Rogers	Assistant Special Teams
Partnership Marketing	Offensive Quality ControlCarson Walch
Director of Partnership MarketingDoug Carnahan	Assistant to the Head Coach
Manager of Partnership Marketing Dave Eck	
Manager of Partnership Marketing	ATHLETIC TRAINING
Manager of Partnership MarketingDarla Vivanco	Head Athletic TrainerChris Hanks
Manager of Partnership Marketing Dave McClamroch	Physical Therapist/Assistant Athletic TrainerJeremy Smith
Partnership Marketing Design CoordinatorCasey Gunthorpe	Assistant Athletic Trainer
Suite Sales and Service	Assistant Athletic TrainerWill Rogers
Director of Suite Sales and ServiceAdam Kellner	
Manager of Suite Sales Cindy Littlefield	EQUIPMENT
Manager of Suite ServiceLindsay Lohrens	Head Equipment ManagerTony Medlin
Parternship Activation	Assistant Equipment ManagerTravis Brown
Director of Partnership ActivationRebecca Coffey	Assistant Equipment ManagerTravis Knoch
Manager of Partnership ActivationMelissa McDermott	Assistant Equipment Manager
Partnership Activation Coordinator Andrew Boyer	Equipment/Trainer Administrative AssistantDylan Carrigan
Partnership Activation Coordinator Maggie Geraldi	
Partnership Activation CoordinatorMegan Malone	PLAYER PERSONNEL
Partnership Activation CoordinatorElizabeth Peters	Director of Pro PersonnelKevin Turks
Ticket Sales and Service	Director of College ScoutingMarty Barrett
Senior Director of Ticket Sales and ServiceLee Twarling	Associate Director of Pro PersonnelDwayne Joseph
Ticket Sales and Service AssistantJennifer Wilgosiewicz	Executive Scout/Asst. Director of College ScoutingJeff Shiver
Ticket Operations ManagerBrian Forth	Senior National ScoutMark Sadowski
Ticket Operations CoordinatorZack Bero	National Scout
Ticket Operations CoordinatorMike Manganaro	Area Scout
Ticket Sales and Service ManagerBrendan Pierce	Area Scout
Ticket Services CoordinatorKrista Fortman Ticket Services CoordinatorHalee Harrison	Area Scout
Ticket Services Coordinator	Area ScoutZach Truty
COACHING STAFF	Scout/Player PersonnelRyan Kessenich
Head Coach Marc Trestman	Scout/Player Personnel
Special Teams Coordinator/Asst. Head CoachJoe DeCamillis	Combine Scout
Offensive Coordinator	Scouting Assistant
Defensive Coordinator	Scouting Assistant
Strength & Conditioning Coach	Director of Player Engagement Terry Cousin
Tight EndsAndy Bischoff	Director of AnalyticsMitch Tanney
Quarterbacks	, and a second s
Strength & Conditioning CoordinatorMike Clark	VIDEO
Defensive Quality Control	Director of Video Services
Wide ReceiversMike Groh	Assistant Video DirectorDean Pope
Defensive Quality ControlChris Harris	College Video Coordinator
LinebackersReggie Herring	Video Assistant





## GEORGE H. McCASKEY Chairman

George Halas McCaskey became the fourth Chairman in Chicago Bears team history on May 5, 2011, following in the footsteps of grandfather, George Halas, father, Edward W. McCaskey and brother, Michael.

George is one of the 13 grandchildren - and namesake - of George Halas, the founder and patriarch of the Chicago Bears. Like his brothers and sisters, he grew up around the Bears. His first part-time job, at age 14, was as an office assistant at the team's headquarters in Chicago's Loop. He later worked for several summers as a ball boy at Bears training camp, calling it one of the best experiences of his life.

George will work to carry on the storied tradition of the Bears with a yearly goal of winning the NFL Championship, uphold the integrity and values established in the previous 94 years of the club and oversee the franchise's leadership role in the Chicagoland community.

He previously served as the team's Senior Director of Ticket Operations, working in the ticket office for 20 seasons, joining the Bears in 1991 as Ticket Manager. He has been a member of the Bears' Board of Directors since 2004. In 2010 he also held the duties of Vice Chairman of the team.

George attended Arizona State University, where he earned his bachelor's degree in Broadcasting in 1978 and his law degree in 1981. He passed the Illinois bar exam in 1981, but now describes himself as a "recovering lawyer." He worked in television news in Phoenix, Peoria, Tulsa and Chicago, before serving as an Assistant State's Attorney in Lee County and DeKalb County, Illinois.

In his spare time, George enjoys officiating youth sports, including baseball, soccer and basketball. McCaskey and his wife Barb have one child, a son, Conor.

## THE UNIFORM

The Chicago Bears, originally called the Decatur Staleys when founded in 1920, wore blue jerseys with tan colored vertical striping in their inaugural season. The vertical stripes were actually strips of leather sewn onto the uniform to help the ball carrier secure the ball.

In 1935 the Bears introduced an orange jersey with black arm stripes and black helmet and by 1958 were wearing the familiar navy blue with burnt orange. The Bears unique "rounded" number style on the uniforms and numbers on the sides of the sleeves of the jerseys date back to the 50's. The Bears trademark 'C' logo appeared on helmets in 1962 and its use continues through present day although the mark has changed from white to orange and the shape has changed slightly. After 11 years, the white 'C' logo is colored orange with white trim in 1973 and still has the same look today. The initials GSH were added to the left sleeve in 1984 in honor of the late 'Papa Bear' George S. Halas, who passed away Oct. 31, 1983. The uniform has had a very consistent look from the 1970's with the exception of blue pants with white jersey introduced in 1984 as a road uniform. On Oct. 7, 2002 on a Monday Night Football game against Green Bay, the Bears wore their traditional home blue jerseys with the blue pants for the first time. On Nov. 25, 2004, for a Thanksgiving game at Dallas, the Bears wore a throwback orange jersey; then, on Nov. 13, 2005,

introduced a new-look orange third jersey which the Bears wore from 2005-09 and 2011. In 2010 the team unveiled its current throwback uniform (pictured, right) which is modeled after the 1940s Bears uniforms. The "Monsters of the Midway" of the '40s won four league titles in seven seasons and were led by eight Hall of Famers (coach George Halas and players Danny Fortmann, Sid Luckman, George McAfee, George Musso, Bronko Nagurski, Joe Stydahar and Clyde "Bulldog" Turner. In 2014, the Bears will wear those uniforms during home games against Green Bay and Tampa Bay.







## TED PHILLIPS President & CEO

Ted Phillips was named President and Chief Executive Officer on February 10, 1999. He is the fourth person to serve as president in the organization's storied 94-year history following Michael McCaskey, George "Mugs" Halas, Jr., and George S. Halas. Since taking on the top leadership role, Phillips has insisted on attention to detail and smooth execution at every level of the Bears' operation. He has solidified the long-term stability of the Club, while staying keenly focused on bringing a 10th championship to the NFL's premier franchise.

Phillips has revitalized both the business and football operations by hiring high character, intelligent and driven individuals who share common goals and philosophies on how to build a consistent winner. Drawing from 31 years of experience with the Chicago Bears, Phillips has shown effective leadership skills by empowering his executive staff to create an environment of collective responsibility in running the day-to-day operations of the Club. Phillips is involved in all critical deci-

sions of the Bears and continues to strive to make all aspects of the Bears organization the best in the NFL. Always insisting on a team-first attitude, Phillips has surrounded himself with individuals who fit the organization's character, culture and values. The team dynamic was crucial in the Bears return to the Super Bowl for the first time in 21 years following the 2006 campaign.

To help set the team up for future success, Phillips oversaw a Halas Hall renovation project that added over 30,000 square feet to the team's headquarters, which opened in 1997. The renovations included additions to the weight and training rooms, an upgraded locker room, additional meeting spaces and offices, and a new event center which features a broadcast studio and conference space. Phillips' other highlights include creating and continuing a strong customer service mentality throughout the organization, returning the Bears training camp to Illinois and presiding over four division championships (2001, 2005, 2006 and 2010) after a decade-long drought. He is also a member of the NFL Fan Experience Club Working Group.

During the 2012 off-season, Phillips hired Phil Emery as the fifth general manager in franchise history, giving new direction to the Bears football operations. He also restructured the front office, promoting five key individuals to the level of Vice President with direct reporting to Phillips. Additional departmental emphasis was also placed on expanding various customer service initiatives along with placing a new emphasis on database management, marketing research and digital media efforts, in an effort to deliver added value to Bears fans, season ticket holders and business partners.

The Bears training camp returned to the State of Illinois in 2002, turning out in record numbers over the three-week training period on the campus of Olivet Nazarene University in Bourbonnais, IL. The 2014 camp marks the 13th year the important touchpoint for Bears fans has been in Illinois. Phillips' leadership was also key in negotiating a new home for the team at Soldier Field. Not only making the club more financially competitive, it provides the best fans in professional sports, with a stadium complete with all the amenities they deserve. The Soldier Field game-day experience is second to none, and fans have been critical in creating a great home-field advantage for the team as the Bears continue to maintain their proud history and tradition on Chicago's magnificent lakefront.

Among the many local and national awards, the Soldier Field project was selected by the New York Times as one of the nation's best architectural buildings in 2003, and Midwest Construction selected Soldier Field as "Overall Project of the Year." Phillips served as the Bears' Vice President of Operations for six seasons starting in 1993. Recognized for his many years of handling the Bears' contract negotiations and team finances, Phillips currently serves on the NFL's CEC Working Club Executive Committee whose mission is to analyze the economic, legal and operational aspects of both the salary cap system and the recently finalized 10 year Collective Bargaining Agreement between the NFL and the NFL Players Association. Phillips also serves as a member of the NFL Employee Benefits committee, and he was recently named a Trustee of the NFL Player Benefits Committee. Phillips also serves on the Board of Directors of the Chicagoland Chamber of Commerce.

Before becoming Vice President of Operations, Phillips served as the Director of Finance from 1987 to 1993, handling all player contract negotiations and overseeing the club's business operations. Phillips joined the Bears staff on September 28, 1983, as the team's Controller, a position he held for four years.

Prior to joining the Bears, Phillips was employed as an auditor and tax accountant with the international accounting firm Ernst & Whinney (now Ernst & Young), from 1979-83. He graduated from the University of Notre Dame in 1979 with a degree in business and accounting. Phillips earned a master of marketing and management degree from the Kellogg Graduate School at Northwestern University in 1989.

Phillips was born in Oneida, N.Y., grew up in Nashua, N.H., and he currently resides in Libertyville, IL. He has three sons, Matthew, Max and Frank,





## PHIL EMERY General Manager

Phil Emery is in his third year as the Chicago Bears General Manager, Emery has brought leadership, a passion for winning, hard work, attention to detail and an acute eye for evaluating talent through 34 years of football experience into his position as Chicago Bears General Manager.

An intricate part of the Bears (1998-2004), Atlanta Falcons (2004-08) and Kansas City Chiefs (2009-11) organizations over 14 seasons within their college scouting departments, Emery helped develop a successful foundation at each franchise, learning to balance team needs with a "raise our own" mantra emphasizing building through the draft while working all avenues of player acquisition.

During the 2014 offseason with the Bears, Emery has shaped the roster by signing over 12 unrestricted free agents such as DE Jared Allen, C Brian de la Puente, DL Lamar Houston, DE Willie Young, S Ryan Mundy and LB Jordan Senn. He also continued the Bears philosophy of "rewarding their own" by re-signing and

extending over 15 players including QB Jay Cutler, C Roberto Garza, K Robbie Gould, CB Tim Jennings, WR Brandon Marshall, G Matt Slauson, DT Jeramiah Ratliff, CB Charles Tillman and LB D.J. Williams. Prior to the 2012 season, he extended the contract of seven-time Pro Bowler Lance Briggs and signed two-time Pro Bowl running back Matt Fortè to a four-year deal.

In his first two seasons with the team, Emery used multiple channels at his disposal to obtain new talent while keeping the veteran core of the Bears in place. Emery acquired wide receiver Brandon Marshall via trade during the 2012 offseason. Marshall was named to the Pro Bowl in his first two years with the team, setting franchise single-season records for receptions and receiving yards in his first season with the team. Emery also signed unrestricted free agents such as TE Martellus Bennett and T Jermon Bushrod.

Emery has produced a Pro Bowl player in each of his first two drafts as general manager of the Bears, selecting G Kyle Long in the 1st round of 2013 and WR Alshon Jeffery in the 2nd round of 2012. In 2013 with the additions through the draft of Kyle Long and T Jordon Mills the Bears went on to start the NFL's only pair of rookies to do so for all 16 games.

In his previous post, Emery was named director of college scouting for the Kansas City Chiefs in 2009, a year after the franchise went 2-14. Two years later in 2010, the Chiefs won their first division title since 2003 with a 10-6 record. Emery's first draft with the team produced Eric Berry, who was the team's first rookie Pro Bowl selection since Derrick Thomas in 1989, and Pro Bowl returner Dexter McCluster. A year later, in 2011, he helped select Pro Bowl linebacker Justin Houston in the third round.

From 2004-08, Emery served as the director of college scouting for the Atlanta Falcons. During that time, two of the three Falcons first round draft picks developed into Pro Bowlers: WR Roddy White (2005) and QB Matt Ryan (2008). He also worked as an Eastern regional scout for the Falcons leading up to the 2009 draft. The Falcons made two trips to the playoffs during that time, including an appearance in the 2004 NFC Championship game.

This is Emery's second stint with the Bears after working as an area scout for the franchise from 1998-2004, working in the Northeast (1998-99) and Southeast (1999-2004) regions. During that time, the Bears drafted Pro Bowlers WR Marty Booker (third round of 1999), KR Jerry Azumah (fifth round of 1999), LB Brian Urlacher (first round of 2000), S Mike Brown (second round of 2000), CB Charles Tillman (second round of 2003), LB Lance Briggs (third round of 2003), DT Tommie Harris (first round of 2004) and CB Nathan Vasher (fourth round of 2004). Chicago won the NFC Central in 2001, its first division title since 1990 and first playoff appearance since 1994.

The fifth general manager in franchise history, joining George S. Halas, Jr. (1963-74), Jim Finks (1974-83), Jerome Vainisi (1983-87) and Jerry Angelo (2001-11), Emery oversees the Bears football operations, stressing a standard of expertise and excellence in every role. In 2013, he hired Marc Trestman as the 14th head coach in Chicago Bears history. With a belief in developing a trust in giving a voice to all members of the football operations staff, Emery has promoted longtime staff members Chris Hanks (Head Athletic Trainer), Kevin Turks (Director of Pro Personnel), Dwayne Joseph (Associate Director of Pro Personnel), Marty Barrett (Director of College Scouting) and Jeff Shiver (Executive Scout/Assistant Director of College Scouting) while expanding the scouting and player personnel departments.

The Michigan native is a 34-year football veteran, starting his career serving as a student assistant at his alma mater, Wayne State, before joining Central Michigan as a graduate assistant (1981-82). He went on to become the offensive line/ strength and conditioning coach at Western New Mexico for three seasons (1982-84) before becoming a defensive line coach at Georgetown College from 1984-85. Emery went on to serve as the defensive line and strength and conditioning coach at Saginaw Valley State from 1985-87 before joining Tennessee as the Volunteers assistant strength and conditioning coach

from 1987-91. His tenure at Tennessee was highlighted by back-to-back Southeastern Conference Championships in 1989 and 1990. He made his last collegiate stop as the director of strength and conditioning services and as an Associate Professor at the U.S. Naval Academy (1991-98), where the Midshipmen won the Aloha Bowl in 1996. He was named the National Strength and Conditioning Association Conference Professional of the Year in 1996.

Emery and his wife, Beth, have three daughters, Kristine, Leigh Anne and April. Their family is involved in the fight to end epilepsy through the CURE (Citizens United for Research in Epilepsy) foundation.

Playing and Coaching History- 1980: Wayne State, Graduate Assistant; 1981-82: Central Michigan, Graduate Assistant; 1982-84: Western New Mexico, Offensive Line/Strength & Conditioning Coach; 1984-85: Georgetown College, Defensive Line Coach; 1985-87: Saginaw Valley State, Defensive Line/Strength & Conditioning Coach; 1987-91: Tennessee, Assistant Strength & Conditioning Coach; 1991-98: U.S. Naval Academy, Strength & Conditioning Coach; 1998-2004: Chicago Bears, Area Scout; 2004-08: Atlanta Falcons, Director of College Scouting; 2009-11: Kansas City Chiefs, Director of College Scouting; 2012-present: Chicago Bears, General Manager.



Emery with 2014 first-round draft pick Kyle Fuller.

## **DIRECTIONS TO HALAS HALL**

FROM THE LOOP - Take 90/94 (Kennedy Expressway) west to 94 north (Edens Expressway). Continue on 94 (the "spur"), which becomes the Tri-state Tollway. Exit at Town Line Road (IL Route 60) and turn right (east). Take a left at the first light, which is Field Drive. (The next light is Field Court; you can also make a left there and proceed around its bend until it merges with Field Drive). Drive about 1.2 miles north along Field Drive. Turn gently right onto Football Drive (the last road on your right) and proceed to the entry gate.

FROM O'HARE AIRPORT - Take 294 (the Tri-state Tollway) north. Exit at Town Line Road (IL Route 60), turn right (east), and proceed as directed with underlined text, above.





## MARC TRESTMAN Head Coach

Named the fourteenth head coach in Chicago Bears history on January 16, 2013. Marc Trestman led the franchise to an 8-8 record in 2013, the most wins by a head coach in his first season with the Bears in the Super Bowl era and the most since John "Paddy" Driscoll had nine wins in 1956.

In its first year under Trestman, Chicago's offense rewrote the 94-year old franchise record book. In 2013 the Bears offense gained a franchise-best 6,109 net yards. The passing offense set single-season records in gross passing yards (4,450), net passing yards (4,281), completion percentage (64.4), passing touchdowns (32) and passer rating (96.9). The Bears offense also set a franchise mark with 344 first downs and finished second in team history with 445 points. At the quarterback position Jay Cutler and Josh McCown had career years. McCown set the franchise record in passer rating (109.0), completion percentage (66.5) and lowest interception percentage (0.4). Cutler finished second in

franchise single-season history with a 63.1 completion percentage and sixth with a career-best 89.2 passer rating.

Pro Bowl RB Matt Forte finished second in the NFL with 1,339 rushing yards and third with 1,933 yards from scrimmage, both career-bests ranking ninth and fifth, respectively, in single-season franchise history and most among players other than Hall of Famer Walter Payton.

Pro Bowl WRs Alshon Jeffery and Brandon Marshall were sixth and 11th in the NFL, respectively in receiving yards, during the 2013 season. Jeffery's 1,421 receiving yards were second in franchise annals and Marshall's 1,295 were fifth.

The offensive line allowed just 30 sacks in 2013, tied for fourth fewest in the NFL, after allowing a combined 149 sacks in the three years prior to Trestman's arrival. Rookie quard Kyle Long was the first Bears offensive lineman to be named to the Pro Bowl since 2006.

Trestman joined the Bears with a champion head coaching pedigree and keen offensive expertise. In the five seasons prior to his arrival in Chicago, as a head coach in the Canadian Football League, Trestman led the Montreal Alouettes to backto-back Grey Cup championships in 2009 and 2010 and was named the CFL's Coach of the Year in 2009. He also helped tutor quarterback Anthony Calvillo to back-to-back CFL MVPs in 2008 and 2009. During his time in Montreal, Trestman compiled a 59-31 (.656) regular season record, which included four East Division titles and a 5-3 (.625) record in the playoffs.

Overall, in his 29 years coaching, Trestman has been a part of 19 winning seasons, 16 playoff appearances and three championship teams.

Trestman has 18 years of coaching experience in the NFL, including eight as an offensive coordinator. During his time in the NFL, Trestman helped his teams to eight playoff appearances, two conference championship games and a Super Bowl appearance (XXXVII as offensive coordinator of the Raiders).

Trestman started his coaching career in 1981 at the University of Miami as a volunteer assistant while attending law school. He was named the school's quarterbacks coach in 1983 and helped direct the Hurricanes to their first-ever National Championship. Under Trestman's tutelage Hurricanes quarterback Bernie Kosar was selected in the first round of the NFL Supplemental Draft by the Cleveland Browns.

In 1985, Trestman got his first coaching experience in the NFL, under Pro Football Hall of Fame coach Bud Grant as the running backs coach of the Minnesota Vikings, a position he held for two seasons.

Trestman moved on to become the quarterbacks coach of the Tampa Bay Buccaneers in 1987 and would work as a quarterbacks coach in 13 of his 17 NFL seasons. In 1988 he was reunited with Kosar in Cleveland, before adding the title of offensive coordinator a year later, helping lead Cleveland to two playoff appearances including the AFC Championship Game in 1989.

Trestman rejoined the Vikings in 1990 as quarterbacks coach, working two seasons with quarterback Rich Gannon, who improved his QB rating from 68.9 in 1990 to 81.5 in 1991, 11th highest in the NFL.

George Seifert named Trestman the 49ers offensive coordinator/quarterbacks coach in 1995 as he guided San Francisco to the No. 1 scoring offense (28.6 points per game) and passing attack (288.0 yards per game) and helped them rank second in total offense (380.4 YPG). A year later, San Francisco had the third-best scoring offense (24.9 PPG) and ranked sixth in total offense (344.1 YPG). In 1995 Jerry Rice broke the NFL single-season record for receiving yards with 1,848, a mark that stood for 17 seasons.

Trestman spent the 1997 season as quarterbacks coach of the Detroit Lions. Scott Mitchell threw for 3,484 yards that season, which at the time was second most in team history and now stands as the sixth most.

In 1998, Trestman left the Lions to become the offensive coordinator/quarterbacks coach for the Arizona Cardinals for three seasons. In his first season in Arizona, the Cardinals made the playoffs for the first time since 1982 and won their first playoff game since 1947.

Trestman was hired by Jon Gruden in 2001 to serve as a senior assistant on the Oakland Raiders staff before being promoted by new head coach Bill Callahan to offensive coordinator/quarterbacks coach a year later, holding the position for two seasons

The 2002 Raiders led the NFL in total offense with 389.8 yards and 279.7 passing yards per game, finished second in scoring offense averaging 28.1 points per game and advanced to Super Bowl XXXVII, their first NFL title game appearance in 20 years, Quarterback Rich Gannon was named the NFL's MVP after throwing for 4,689 yards.

In 2004 he was the assistant head coach/quarterbacks of the Miami Dolphins.

From 2005-06, Trestman served as offensive coordinator of North Carolina State, helping recruit current Seattle Seahawks quarterback Russell Wilson to the Wolfpack.

In 2007, he worked as a consultant to New Orleans Saints head coach Sean Payton.

The 57-year old Trestman has also mentored collegiate quarterbacks, including current Bears quarterback Jay Cutler, as they prepared for the NFL Combine. In 2010, he authored a book entitled, "Perseverance: Life Lessons on Leadership and Teamwork."

Trestman received a bachelor's degree in political science from Minnesota in 1979. He went on to graduate from the University of Miami School of Law and then became a member of the Florida bar.

Trestman and his wife Cindy have two daughters, Sarahanne and Chloe.

#### Marc Trestman - Head Coach

Born: 1956, Minneapolis, Minne

#### Plaving Experience

#### Coaching Experience

1981-1982: University of Miami (FL) - Volunteer Assistant

1983-1984: University of Miami (FL) - Quarterbacks Coach

1985-1986: Minnesota Vikings - Running Backs Coach

1987: Tampa Bay Buccaneers - Quarterbacks Coach

1988: Cleveland Browns - Quarterbacks Coach

1989: Cleveland Browns - Offensive Coordinator/Quarterbacks Coach

1990-1991: Minnesota Vikings - Quarterbacks Coach

1995: San Francisco 49ers - Offensive Coordinator/Quarterbacks Coach

1996: San Francisco 49ers - Offensive Coordinator

1997: Detroit Lions - Quarterbacks Coach

1998-2000: Arizona Cardinals - Offensive Coordinator/Quarterbacks Coach

2001: Oakland Raiders - Senior Assistant

2002-2003: Oakland Raiders - Offensive Coordinator/Quarterbacks Coach

2004: Miami Dolphins - Assistant Head Coach/Quarterbacks

2005-2006: North Carolina State - Offensive Coordinator

2008-2012: Head Coach - Montreal Alouettes (CFL)

2013: Head Coach - Chicago Bears

## **BEARS IN SEASON OPENING HOME GAMES**

The Bears open the regular season schedule at home for the fifth straight year, hosting the Buffalo Bills. The contest marks the first time since the 1992-96 seasons that Chicago will open the season in front of their home fans in fivestraight campaigns.

Of Chicago's last 21 season openers at home dating back to 1984, the Bears are 18-3 (.857). This will mark the first time that the Bears opened their season versus Buffalo.





## JOE DECAMILLIS Asst. H

Joe DeCamillis is in his second season as Chicago's assistant head coach/special teams coordinator, after being hired by the franchise on January 16, 2013.

DeCamillis has 26 years of experience coaching special teams in the NFL. In 21 of his 26 years as an NFL coach, a player on DeCamillis' special teams unit has returned either a punt or a kickoff for a touchdown, with a total of 27 kick return touchdowns (17 punt and 10 kickoff). He has helped coach a punter (Mat McBriar) and returner (Allen Rossum) to Pro Bowl nods, In 2009. DeCamillis was named Dallas' Ed Block Courage Award winner as voted by the Cowboy players. In 2013, the Bears finished second in punt return average (14.2 yards per return), including an 81-yard punt return touchdown. Under DeCamillis' guidance, Chicago's average starting point after kickoffs ranked fourth in the league at the 24.2-yard line.

The Bears coverage units excelled under DeCamillis in 2013 as Chicago allowed a league low 18.8 yards per kickoff return and ranked sixth in punt coverage (7.4 yards per return), including allowing just one punt return of 20-plus yards.

Bears kicker Robbie Gould tied his own franchise record in field goal percentage in DeCamillis' first season with the team, connecting on 26-of-29 field goal attempts (89.7 percent). Gould hit a franchise record 58-yard field goal in Week 1 of the 2013 season

Prior to his arrival in Chicago, DeCamillis spent four seasons as the special teams coordinator of the Dallas Cowboys. In 2012, Cowboys kicker Dan Bailey was tied for second in the NFL in field goal accuracy, connecting on 93.5 percent of his attempts (29 of 31) and Dwayne Harris finished second in the league in punt returns averaging 16.1 yards per return (354 yards and one touchdown on 22 returns). Bailey also set a franchise mark with 30 touchbacks on kickoffs, which are now second most in team history. The Cowboys were also sixth in kickoff coverage allowing just 22 yards per return.

A year earlier, under DeCamillis tutelage, Bailey, who joined the team as an undrafted free agent finished with 32 field goals made, fifth all-time among NFL rookie kickers.

DeCamillis oversaw McBriar's Pro Bowl campaign in 2010 when he led the NFL in both gross (47.9) and net (41.7) punting averages. The rookie combination of Dez Bryant (two) and Bryan McCann (one) combined for a team-record three punt return touchdowns. Kicker David Buehler was fourth in the NFL with 22 touchbacks.

In his first season with Dallas, DeCamillis led the unit to a fourth-place finish in the special teams rankings compiled by the Dallas Morning News' Rick Gosselin after the team finished 27th a year before his arrival. During 2009, Dallas ranked second in the NFL in opponent starting field position after kickoffs (22.8-yard line) and sixth in punt returns (10.9 yards per return), after finishing 20th and 30th respectively in 2008. Patrick Crayton had a punt return touchdown in back-to-back contests, the second player in franchise history to accomplish the feat. McBriar set a franchise record that year with 38 punts downed inside-the-20.

DeCamillis came to Dallas by way of Jacksonville, spending two seasons (2007-08) coaching the Jaguars special teams. In Jacksonville, DeCamillis' kickoff coverage units ranked fourth in the NFL in 2007 (25.8-yard line) and first in 2008 (24.5) in opponent starting point after kickoffs. His 2008 squad held the league's third lowest opponent kickoff return average at 19.9 vards per return.

Prior to his time in Jacksonville, DeCamillis led Atlanta's special teams units for 10 years (1997-2006), In those 10 seasons the Falcons punt coverage allowed an NFL-low 6.1 yards per return with just one touchdown, finishing first overall in 1997, 1999, 2000 and 2004 and second overall in 1998 and 2002. Atlanta was second in the NFL during DeCamillis' tenure with eight kickoff return touchdowns and 13 total return touchdowns.

Five different Falcons had kick return touchdowns under DeCamillis tutelage, led by Derrick Vaughn's four, which are second most in franchise history. In 2004, Rossum was named to the Pro Bowl after finishing second in the league with a 12.4 punt return average.

### **FUTURE SUPER BOWLS**

Super Bowl XLIX Super Bowl L Super Bowl LI Super Bowl LII

February 1, 2015 2016 2017

2018

University of Phoenix Stadium Levi's Stadium Reliant Stadium New Minnesota Stadium

Glendale, Arizona Santa Clara, California Houston, Texas Minneapolis, Minnesota



In 2002, DeCamillis helped kicker Jay Feely establish Falcons single-season records for points (138) and field goals made (32), which now both stand as second-best in franchise annals.

DeCamillis began his coaching career in Denver as defensive quality control and assistant special teams coach from 1989-92 before spending four seasons (1993-96) as special teams coach with the New York Giants.

DeCamillis and his wife, Dana, have two daughters, Caitlin and Ashley.

### Joe DeCamillis - Asst. Head Coach/Special Teams Coordinator

Playing Experience

#### Coaching Experience

Pro Coach: Chicago Bears (assistant head coach/special teams coordinator) 2013-present; Dallas Cowboys (special teams coordinator) 2009-12; Jacksonville Jaquars (special teams) 2007-08; Atlanta Falcons (special teams) 1997-2006; New York Giants (special teams) 1993-96; Denver Broncos (special teams) 1989-92.

### MOST SELECTED BY POSITION

The following reflects the amount of players selected by the Bears at each position in the first seven rounds of the NFL draft dating back to 1936 (at least two or more selections).

#### RB 16 2005, Cedric Benson

- 13 2011, Gabe Carimi
- 9 2012, Shea McClellin DE
- 8 1959, Don Clark
- 8 2003. Rex Grossman ΩR
- 6 2000, Brian Urlacher
- 6 2001, David Terrell
- 4 2004. Tommie Harris
- 3 2014, Kyle Fuller
- 3 1956, Menan "Tex' Schriewer
- 3 1963, Dave Behrman 2 1955, Ron Drzewiecki HB
- 2 1989, Donnell Woolford DR
- G 2 2013, Kyle Long
- 2 1990, Mark Carrier
- 2 2007, Greg Olsen

#### RB 11 2008, Matt Forte

- 9 2006, Devin Hester
- 7 2011, Stephen Paea
- 7 1994, Marcus Spears
- WR 7 2012, Alshon Jeffery
- 6 1957, Jim Swink R
- 6 2013, Jonathan Bostic I R
- 4 2006, Danieal Manning
- 3 2014, Ego Ferguson DL
- 3 1973, Gary Huff ΩR
- 2 2007, Dan Bazuin DE
- 2 1943, Rudy Smeja
- 2 1964, Pat Crain
- 2 1997, John Allred

- WR 12 2009, Juaquin Iglesias
- 8 1961, Claude Gibson
- 7 2002, Terrence Metcalf

- 9 2001, Mike Gandy

- 7 2014, Will Sutton

- 6 1962, Bill Hull
- RB 6 2007, Garrett Wolfe
- 6 2012, Brandon Hardin
- ΩR 4 1990, Peter Tom Willis
- 4 2000, Dustin Lyman
- 3 1998, Olin Kreutz
- 3 1988, Ralph Jarvis DE
- HB 3 1967, Gary Lyle
- LB 3 2007. Michael Okwo CB 2 2002, Roosevelt Williams

- 10 1986, Paul Blair
- 9 2007, Josh Beekman LB 8 2013, Khaseem Greene
- RB 7 2014, Ka'Deem Carey
- 7 1957, Jack Johnson В
- DE 7 2010, Corey Wootton
- 7 1963, Stan Sanders
- CB 6 2009, D.J. Moore
- S 6 2014, Brock Vereen
- DB 4 1976, Wayne Rhodes
- TE 4 2012, Evan Rodriguez
- DT 3 2003, lan Scott
- QB 3 2005, Kyle Orton
- WR 3 1997, Marcus Robinson
- C 2 1951, Bob Moser
- HB 2 1964, Frank Buda

TE

- 7 2001, Bernard Robertson
- WR 7 2009, Johnny Knox
- 6 1961, Keith Lincoln В
- 6 2009, Marcus Freeman LB
- 6 2013, Jordan Mills CB 5 2010, Joshua Moore
- 5 1962, Mac Burton
- 4 1980, Paul Tabor
- 4 2008, Kellen Davis 3 2006 Mark Anderson DF
- ΩR 3 2011. Nathan Enderle

- RB 3 1989, Mark Green
- S 3 2007, Kevin Payne
- ΠT 2 2003, Tron LaFavor
- FB 2 1990, Pat Chaffey

- 14 1961, George Fleming В
- 8 2011, J.T. Thomas
- 8 1996, Jon Clark
- QВ 8 2014, David Fales
- 7 2006, J.D. Runnels RB
- 6 2006, Tyler Reed
- 6 2009, Al Afalava
- 5 1987, John Adickes
- 5 1964, Jimmy Jones
- CB 4 2012, Isaiah Frey
- 5 2013. Cornelius Washington DE
- DB 2 1992, Mark Berry
- TE 2 2002, Bryan Fletcher
- WR 2 2002, Jamin Elliott
- 1 2014, Pat O'Donnell

- 13 2014, Charles Leno
- WR 11 2013, Marquess Wilson
- 8 1965, Mickey Sutton В
- 6 2012, Greg McCoy CB
- DE 6 2008, Ervin Baldwin
- 6 1967 John Truitt
- LB 6 2008, Joey LaRocque
- QB 6 1998, Moses Moreno
- 6 2009, Lance Louis RB
- 5 2011, Harvey Unga 4 1997, Mike Milano
- 4 2000, Michael Green
- 3 1990, Bill Anderson HB 3 1955, Bruce Sturgess





## AARON KROMER Offensive Coordinator

Aaron Kromer is in his second season as the Bears offensive coordinator after being hired by the franchise on January 16, 2013.

In his first season with the Bears, Kromer led the team to a major turnaround in offensive production as Chicago set franchise records in net yards (6,109), gross passing yards (4,450), net passing vards (4,281), completion percentage (64,4), passing touchdowns (32), passer rating (96.9), first downs (344) and passing first downs (215). The 445 points scored by the Bears were second-most in team history.

Chicago had 45 offensive touchdowns in Kromer's first season with the team, fifth-most in team history and the most in the Super Bowl era for the franchise. The 13-offensive touchdown increase from the 32 scored in 2012, a year prior to his arrival, is the 10th best single-

season improvement in franchise history and fifth highest in the Super Bowl era for the club.

The Bears offense also saw a 1,140-yard improvement in total net yards in Kromer's first season with the team (from 4,969 in 2012 to 6,109 in 2013), the third biggest single-season jump in franchise history.

Kromer, who has 15 years of experience coaching offensive lines, has coached an offensive lineman to the Pro Bowl in each of the last five seasons. In 2013, Kromer oversaw a Bears offensive line - with four new starters, including two rookies - that allowed just 30 sacks, tied for fourth fewest in the NFL. In the three years prior to Kromer's arrival, the Bears offensive line allowed a combined 149 sacks. In 2013, under Kromer's tutelage, rookie guard Kyle Long was the first Bears offensive lineman to be named to the Pro Bowl since 2006 and the first Chicago rookie to be selected to the Pro Bowl at an offensive position since RB Gale Sayers in 1965. In each of the last five seasons, Kromer has overseen an offensive line that has finished in the top five for fewest sacks allowed in the NFL.

Chicago's four offensive Pro Bowl selections following the 2013 season (RB Matt Fortè, WR Alshon Jeffery, Long and WR Brandon Marshall) were the most for the franchise since the 1985 Super Bowl season.

With 24 years of coaching experience, Kromer joined the Bears after spending five years with the New Orleans Saints where he worked with the offensive line and running backs. He had dual responsibility in his last four years with the Saints (2009-12) overseeing the offensive line/running game after tutoring the running backs in 2008. He also served as the interim head coach of the Saints for the first six games of the 2012 regular season. During his tenure as the Saints offensive line coach, five blockers were named to 10 Pro Bowls (T Jermon Bushrod 2012-13; G Jahri Evans 2010-13; C Jonathan Goodwin 2010; G Carl Nicks 2011-12 and T Jon Stinchcomb 2010) and New Orleans was tied for the fewest sacks in the NFL with 96.

During 2012, the New Orleans Saints ranked second in the NFL in total offense averaging 410.9 yards per game and third in scoring offense, putting up 28.8 points per game. The Saints offensive line allowed just 26 sacks in 2012, tied for third fewest in the league while Evans was named to his fourth consecutive Pro Bowl, all under Kromer's tutelage.

In 2011, the Saints set NFL records in total offense (averaging 467.1 yards per game, 7,474 yards) and passing yards (5,347 yards). New Orleans ranked second in the league in scoring offense (34.2 points per game) and tied for second in sacks allowed (24). Bushrod, Evans and Nicks were all named to the Pro Bowl, the second time under Kromer that three linemen were named to the Pro Bowl in a single season. In 2010, the offensive line allowed just 26 sacks in 2010, fifth-fewest in the league. Evans and Nicks were selected to the Pro Bowl.

During his first season as the Saints offensive line/running game coach. New Orleans earned its first Super Bowl Championship in franchise history as the offense led the NFL in total offense (403.8 yards per game) and scoring offense (31.9 points per game). The rushing attack ranked sixth in the NFL averaging 131.6 yards per game and the 20 sacks allowed were fourth-fewest in the league. Three players, Evans, Goodwin and Stinchcomb all were named to their first career Pro Bowls. In 2008, the Saints running backs combined for 2,472 yards from scrimmage and 28 touchdowns.

Kromer joined the Saints organization after three years in Tampa Bay working as the Buccaneers senior assistant/ offensive line coach the final two seasons (2006-07) after joining the club as a senior assistant in 2005 with a focus on the offensive line. Two players, G Arron Sears (2006) and G Dan Buenning (2005), earned All-Rookie honors while Kromer was in Tampa Bay.

He joined Tampa Bay after a four-year stint with the Oakland Raiders, starting as assistant offensive line coach (2001) before being promoted to the offensive line coach (2002-04). From 2001-03 Kromer worked with new Bears head coach Marc Trestman on the Raiders offensive staff, including the 2002 campaign when Oakland led the NFL in total offense en route to its Super Bowl XXXVII appearance.



While in Oakland, Kromer tutored two players to Pro Bowl selections: T Lincoln Kennedy (2001-02) and C Barrett Robbins (2002). He also coached T Robert Gallery to an all-rookie selection in 2004.

Kromer got his first coaching experience in the Chicagoland area serving as Northwestern's offensive line coach from 1999-2000. The Wildcats led the Big Ten in total offense in 2000.

He got his coaching start at his alma mater, Miami University (Ohio), where he worked for nine seasons (1990-98). Kromer coached the offensive line in 1998 after working with the tight ends/H-Backs, defensive line, special teams and as a graduate assistant during the course of the previous eight seasons.

One of only eight players in Miami history to serve as a two-time captain (1988-89), Kromer lettered for three seasons at offensive tackle from 1987-89. He was a recipient of the National Football Foundation and Hall of Fame Scholar-Athlete Award, graduating with a degree in education before earning his master's degree in education administration in 1991. Kromer and his wife, Dawn, have a son, Zachary, and a daughter, Brooke.

#### **Aaron Kromer - Offensive Coordinator**

**Playing Experience** 

#### Coaching Experience

Pro Coach: Chicago Bears (offensive coordinator) 2014-present; Chicago Bears (offensive coordinator/offensive line) 2013; New Orleans Saints (offensive line/running game coordinator, interim head coach games 1-6 in 2012) 2008-12; Tampa Bay Buccaneers (senior assistant, offensive line) 2005-07; Oakland Raiders (assistant offensive line/offensive line) 2001-04. College Coach: Northwestern (offensive line) 1999-2000; Miami (Ohio) (graduate assistant/tight ends, H-backs/offensive line) 1990-98.

2013 QUARTER-BY-QUARTER SCORING												
Bears Points Scored Opponents Points Scored												
							QT1					
CIN	7	3	7	7		24	7	7	7	0		21
MIN	14	10	0	7		31	7	14	3	6		30
@ PIT	17	7	3	13		40	0	10	10	3		23
@ DET	3	10	3	16		32	3	27	7	3		40
NO	0	7	3	8		18	6	14	3	3		26
NYG	7	17	3	0		27	7	7	7	0		21
	10	7	7	17		41	3	21	7	14		45
@ GB	7	10	7	3		27	10	0	10	0		20
DET	7	0	3	9		19	7	0	7	7		21
BAL	0	13	0	7	3	23	10	7	0	3	0	20
@ STL	7	7	0	7		21	21	3	3	15		42
	3	3	14	0	0	20	0	7	3	10	3	23
DAL	7	17	- 11	10		45	7	7	0	14		28
@ CLE	0	10	7	21		38	3	7	14	7		31
@ PHI	0	3	8	0		11	21	3	9	21		54
GB	7	0	14	7		28	0	13	7	13		33
	96	124	90	132	3	445	112	147	97	119	3	478





## MEL TUCKER Defensive Coordinator

Mel Tucker is in his second season as defensive coordinator of the Chicago Bears after being hired by the franchise on January 18, 2013.

In 2013, the Bears defense recorded a league-best 11 takeaways over the first three weeks of the season, including three defensive touchdowns, en route to a 3-0 record. But injuries and inconsistency plaqued the unit over the remainder of the season and the defense was unable to recapture the form that fueled its early season success.

CB Tim Jennings was named to the Pro Bowl after his eight combined interceptions (four), forced fumbles (three) and opponent fumble recoveries (one) in 2013 were tied for fourth most in the NFL and tied for the most among cornerbacks.

With 17 years of defensive coaching experience, prior to joining the Bears Tucker spent four seasons (2009-12) as the Jaguars defensive coordinator, adding the title of assistant head coach in 2012.

During the 2011 season, Tucker spent the final five games as interim head coach of the Jaquars. Over the course of that season, the Jaguars were sixth in the NFL in total defense (313.0 yards per game) up from 28th in 2010 (371.8). The 313.0 yards per game were the fewest allowed by Jacksonville's defense since 2006. In 2011, they also ranked eighth in passing defense (208.8 yards per game), ninth in rushing defense (104.2), allowed the second fewest completions of 20-plus yards (43), forced the second most three-and-out drives (57) and were third in first downs allowed (268) and plays of 20-plus yards allowed (51), During Tucker's tenure in Jacksonville, CB Derek Cox recorded 12 interceptions, fourth most in franchise history. Prior to his time in Jacksonville, Tucker spent four years with the Cleveland Browns (2005-08), serving as the defensive back coach for the first three seasons before being promoted to defensive coordinator in 2008.

During those four seasons, the Browns were fifth in the NFL with 73 interceptions and seventh in gross passing yards allowed (212.8). They also allowed the fourth-fewest completions of 25-plus yards (78). As defensive coordinator in 2008, Cleveland was tied for third in the NFL with 31 takeaways and second in the league with 23 interceptions.

Before joining the NFL coaching ranks, Tucker spent eight seasons working at the collegiate level.

From 2001-04, Tucker was on the Ohio State coaching staff working with the defensive backs before serving as codefensive coordinator during the 2004 season. Under his tutelage, two Buckeyes, safeties Michael Doss (2002) and Will Allen (2003), were named first-team All-Americans by the Associated Press, and cornerback Chris Gamble (2002) was a secondteam selection by The Sporting News. The Buckeyes won the national title during the 2002 season with Doss earning Big Ten Defensive Player of the Year and Fiesta Bowl MVP honors that year.

In 2000, Tucker served as the defensive backs coach at LSU under then-head coach Nick Saban. He got his coaching start under Saban at Michigan State working as a graduate assistant from 1997-98 before serving as the defensive backs coach at Miami (Ohio) in 1999. The Redhawks ranked 20th in the nation in pass efficiency defense in 1999 and 11th in turnover margin at +11, led by 27 takeaways.

Tucker was a four-year defensive back at the University of Wisconsin (1992-95), earning a degree in agricultural business management in 1995. An Ohio native, Tucker and his wife, Jo-Ellyn, have two sons, Joseph and Christian.

#### Mel Tucker - Defensive Coordinator

#### Playing Experience

#### **Coaching Experience**

Pro Coach: Chicago Bears (defensive coordinator) 2013-present; Jacksonville Jaquars (defensive coordinator/assistant head coach, defensive coordinator) 2009-12; Cleveland Browns (defensive backs/defensive coordinator) 2005-08. College coach: Ohio State (defensive backs/co-defensive coordinator) 2001-04; Louisiana State (defensive backs) 2000; Miami (Ohio) (defensive backs) 1999; Michigan State (graduate assistant) 1997-98.

### **KICKOFF WEEKEND**

The Bears own 54 opening-day victories overall (54-35-5, .601), the most by any NFL franchise. Chicago has won five of their last six opening-day contests.



# ANDY BISCHOFF Tight Ends/Staff Coordinator

Andy Bischoff is in his second season as the Bears tight ends coach and staff coordinator after being hired by the team on January 18, 2013.

In 2013, under Bischoff's guidance, Martellus Bennett finished second in team singleseason history among tight ends with 65 receptions. Bennett's 759 receiving yards and five touchdown receptions in 2013 ranked sixth and tied for sixth, respectively, in franchise single-season annals amongst his position. Bischoff helped Bennett rank in the top 10 among NFL tight ends in receptions (tied for eighth) and receiving yards (tied for ninth), while setting career-highs in each category.

Last season. Bischoff helped coach the tight ends in an offensive unit that set franchise records in net yards (6,109), gross passing yards (4,450), net passing yards (4,281), comple-

tion percentage (64.4), passing touchdowns (32), passer rating (96.9), first downs (344) and passing first downs (215). The 445 points scored by the Bears were second-most in team history.

Prior to coming to Chicago, Bischoff spent five seasons (2008-12) as the Montreal Alouettes running backs/tight ends coach. During that time he was also the assistant to current Bears Head Coach Marc Trestman and during the final three seasons (2010-12) in Montreal was the Alouettes special teams coordinator.

Bischoff joined the Alouettes following 14 years on the coaching staff of Cretin-Derham Hall High School (CDH), in St. Paul, Minnesota. CDH is also the alma mater of former Bears quarterback Steve Walsh. He started as the school's offensive line coach (1993-97) before adding additional duties and being named assistant head coach and co-offensive coordinator for his final four seasons (2004-07). During that time, the school compiled a 168-22 record, winning the state title in 1999 and playing in four championship games after reaching the state playoff tournament 13 times. During his years at CDH, he helped develop 18 offensive linemen and 3 tight ends who earned division I scholarships, including Ryan Harris of the Houston Texans. He was also the Dean of Students for 10 of his 14 years at the school.

During the offseason in Montreal, Bischoff worked the U.S. Army High School All-American Bowl as the Director of Football Operations for the West Team, a role he occupied for the last five years after coaching the game in 2008.

Bischoff graduated with a Bachelor's degree in education from the University of South Dakota in 1994, Following a playing career at the center position and earning 3 letters at USD, he went on to complete a Master's degree in Education Administration from Mankato State University in 1998 and a post master's license in administration from St. Mary's

He has two daughters: Makena Kaylynn (15) and Morgan Elizabeth (12) and is married to the former Brittany Leigh Fleming.

### **Andy Bischoff - Tight Ends**

#### Playing Experience

#### Coaching Experience

Pro Coach: Chicago Bears (tight ends/staff coordinator) 2013-present, Montreal Alouttes (CFL) (running backs, tight ends/special teams coordinator) 2008-12.

## **RECORD VIEWERS TUNE IN 2014 DRAFT**

Coverage of the 2014 NFL Draft on NFL Network, ESPN & ESPN2 reached 45.7 million people across the three days, topping the previous record set in 2010, according to The Nielsen Company. The number of viewers that watched some part of the draft over the combined three days topped the previous record of 45.4 million set in 2010.

First-round coverage of the 2014 NFL Draft on ESPN and NFL Network drew a combined total viewership of 32.0 million viewers, making it the most-viewed Round 1 ever, according to Nielsen. The 32.0 million viewers was up 28 percent over last year (25.0 million).

Viewership for the combined NFLN/ESPN/ESPN2 coverage of Rounds 2 and 3 on Friday night was up eight percent over last year. Day 3 viewership across the combined NFLN/ESPN coverage was up 17 percent.

In addition, the 2014 NFL Draft was the biggest NFL Draft ever on Twitter. In total, more than 9.6 million tweets were sent about the 2014 NFL Draft, up 211 percent from 2013. An average of 10 million people per day saw tweets about the 2014 NFL Draft over the three-day event (according to Nielsen Social Guide).





## MATT CAVANAUGH Quarterbac

Matt Cavanaugh is in his second year as Chicago's quarterbacks coach after being hired by the Bears on January 18, 2013.

This is Cavanaugh's second stint with the Bears, working as the team's offensive coordinator in 1997 and 1998.

Cavanaugh has 22 years of coaching experience, including 16 seasons in the NFL and 12 as an NFL or collegiate offensive coordinator.

In 2013, under Cavanaugh's tutelage, Bears quarterbacks rewrote the franchise singleseason record books setting team records in passer rating (96.9), passing yards (4,450), passing touchdowns (32) and completion percentage (64.4). Their 7.69 yards per attempt was highest for the franchise since 1983. Chicago ranked fifth in the NFL in passing offense

(267.6). Jay Cutler had a career-high 89.2 passer rating in 2013, which also ranks sixth in single-season franchise history. His 238.3 passing yards per game last season under Cavanaugh's guidance was second-highest in franchise annals. Cutler's 63.1 completion percentage in 2013 was second-best in franchise history and the second-highest of his NFL career. Fellow quarterback Josh McCown set the franchise record in passer rating (109.0), completion percentage (66.5) and lowest interception percentage (0.4).

Prior to joining the Bears, Cavanaugh spent four seasons (2009-12) in New York working with the Jets quarterbacks. During those four seasons, the Jets made two AFC Championship game appearances. In six postseason contests during that time, Jets signal caller Mark Sanchez had a 94.3 passer rating, ninth highest in NFL playoff history among quarterbacks with at least 100 postseason attempts. Sanchez's nine postseason touchdown passes are most in franchise history and his 1,155 passing yards in the playoffs are second.

Cavanaugh came to the Jets, after four seasons as the offensive coordinator and quarterbacks coach at his alma mater, the University of Pittsburgh (2005-08). It was his second stint at Pitt after making his coaching debut in 1993 working with the Panthers tight ends. As offensive coordinator, Cavanaugh helped tutor future NFL running backs LeSean McCoy and LaRod Stephens-Howlin. In 2006, quarterback Tyler Palko ranked fourth in the nation in passing efficiency with a 163.25 rating. In 2007 as a freshman under Cavanaugh, McCov was 21st in the nation in rushing averaging 110.7 yards per game. McCoy followed up that campaign by ranking 10th in the nation in rushing in 2008, averaging 114.5 yards per game. His 21 touchdowns as a sophomore were tied for third most in the NCAA that year and his 36 total touchdowns (35 rushing) in his two years under Cavanaugh set an NCAA record for touchdowns by a player through his sophomore campaign. McCoy's 2,816 rushing yards ranked fourth in school history, despite only playing for two seasons before leaving for the NFL.

Cavanaugh joined the University of Pittsburgh after working as the Baltimore Ravens offensive coordinator from 1999-2004, which included the franchise's Super Bowl XXXV victory in 2000. During that season, the Ravens ground game churned out a franchise-record 2,199 yards, fifth most in the NFL. Jamal Lewis had 1,364 rushing yards as a rookie that season, ranking seventh in the NFL. Under Cavanaugh's tutelage Lewis went on to produce 2,066 rushing yards in 2003, third-highest in NFL history, one of seven 2,000-yard rushers in league annals.

During his first stint with the Bears, Cavanaugh helped direct quarterback Erik Kramer to 3,011 passing yards in 1997, which at the time was fourth-highest in franchise history and still ranks as eighth best. The 3.501 gross passing yards in 1997 are fifth most in franchise history. That year, running back Raymont Harris had 1,033 rushing yards marking one of just five times in Bears history they produced a 3,000-yard passer and 1,000-yard rusher in the same season. Despite injuries to the quarterback position in 1998, the Bears offense produced 3,277 passing yards as wideout Bobby Engram had 987 receiving yards, 13th most in franchise single-season annals.

## BEARS IN SEASON OPENING HOME GAMES

The Bears open the regular season schedule at home for the fifth straight year, hosting the Buffalo Bills. The contest marks the first time since the 1992-96 seasons that Chicago will open the season in front of their home fans in fivestraight campaigns.

Of Chicago's last 21 season openers at home dating back to 1984, the Bears are 18-3 (.857). This will mark the first time that the Bears opened their season versus Buffalo.



Cavanaugh served as quarterbacks coach for the San Francisco 49ers in 1996 as Steve Young led the NFL in passer rating (97.2) and completion percentage (67.7), which was the fourth highest of his career. He got his first taste of NFL coaching in 1994, working as the quarterbacks coach of the Arizona Cardinals, a position he held for two years.

Cavanaugh won two Super Bowl titles as a backup quarterback with the New York Giants (XXV) and the 49ers (XIX). He was a second-round selection (50th overall) of the Patriots in 1978 NFL Draft, spending five seasons with New England (1978-82) before stints with the 49ers (1983-85), Eagles (1986-89) and Giants (1990-91). He appeared in 112 contests with 19 starts, completing 305 of 579 passes for 4,332 yards, 28 touchdowns and 30 interceptions.

As a collegiate quarterback, Cavanaugh guided Pitt to the 1976 National Championship and was named the Sugar Bowl MVP after a 27-3 victory over Georgia. A year later, he earned All-America honors.

Cavanaugh earned his bachelor's degree from Pitt in administration of justice. He is married, Maria. He has three children: Amv. Andrew. and Mollie.

#### Matt Cavanaugh - Quarterbacks

#### Playing Experience

#### Coaching Experience

Pro Coach: Chicago Bears (quarterbacks) 2013-present; New York Jets (quarterbacks) 2009-12, Baltimore Ravens (offensive coordinator) 1999-2004; Chicago Bears (offensive coordinator) 1997-98; San Francisco 49ers (quarterbacks) 1996. Arizona Cardinals (quarterbacks) 1994-95. College Coach: Pittsburgh (tight ends/offensive coordinator. quarterbacks) 1991-93; 2005-08.

### PLAYOFF APPEARANCES

The Bears rank tied for eighth in the NFL in all-time playoff appearances. Only the New York Giants (31), Dallas (30), Green Bay (29), Minnesota (27), Pittsburgh (27), St. Louis (27) and Indinapolis (26) have reached the playoffs more than Chicago. The Bears have an overall playoff record of 17-18 including a 13-8 (.619) record at home and 4-10 (.286) mark on the road.

N.Y. Giants	31	Denver	19
Dallas	30	Buffalo	18
Green Bay	29	San Diego	18
Minnesota	27	Kansas City	17
Pittsburgh	27	Detroit	15
St. Louis	27	N.Y. Jets	14
Indianapolis	26	Seattle	13
		Atlanta	12
San Francisco	25	Cincinnati	12
Cleveland	24	New Orleans	10
Philadelphia	24	Tampa Bay	10
Washington	23	Baltimore	9
Miami	22	Arizona	8
New England	21	Jacksonville	6
Oakland	21	Carolina	5
Tennessee	21	Houston	2





## MIKE GROH Wide Receivers

Mike Groh is in his second season as the Bears wide receivers coach after being named to the position on February 23, 2013.

In 2013, Groh helped Alshon Jeffery and Brandon Marshall became the first pair of Bears wide receivers to be named to the Pro Bowl in the same year after the duo broke the franchise record for most combined receiving yards by two players in a single-season (2,716). Groh coached Jeffery, who was in his second NFL season in 2013, to 89 receptions for 1,421 yards. The 1,421 yards are second-most in franchise single-season history and the 89 receptions are sixth. Marshall's 1,295 receiving yards in 2013 are fifth-most in Bears annals and his 100 receptions are second. Jeffery finished sixth in the NFL in receiving yards in 2013 and Marshall finished 11th, while their 2,716 combined yards were the second most by an NFL duo that season. Marshall's career-high

12 touchdown receptions in 2013 are tied for third-most in franchise history.

In 2013, under Groh's tutelage, Jeffery also set the franchise record for receiving yards in a single-game with 218 versus New Orleans on October 6 before breaking it later that season at Minnesota on December 1 with 249 yards. Jeffery is the only player in franchise history with multiple 200-yard receiving games and just the eighth player in NFL history (nine occurrences) to have two 200-vard receiving games in the same season.

Last season, Groh helped coach the wide receivers in an offensive unit that set franchise records in net yards (6,109), gross passing yards (4,450), net passing yards (4,281), completion percentage (64.4), passing touchdowns (32), passer rating (96.9), first downs (344) and passing first downs (215). The 445 points scored by the Bears were second-most in team history.

Prior to joining the Bears, Groh spent two seasons as Alabama's wide receivers coach and recruiting coordinator, helping lead the Crimson Tide to back-to-back national championships, his third overall at Alabama after serving as the offensive graduate assistant in 2009. In addition, Groh was recognized as the 2013 national recruiter of the year by Rivals and 24/7 Sports.

In 2012, Groh oversaw Amari Cooper's Freshman All-America season as the true freshman set a school record with 11 touchdown receptions and a school-freshman record with 59 receptions for 1,000 yards. Overall in 2012, the Crimson Tide offense set school records for points scored (542), passing touchdowns (31), total offense (6,237) and offensive touchdowns (68). In 2011, Groh coached seven wide receivers who averaged 10-plus yards per reception. Marquis Maze recorded 56 catches for 627 yards, earning second-team All-Southeastern Conference honors.

As the quarterbacks coach at Louisville in 2010, Groh developed seniors Adam Froman and Justin Burke, who had to share the starting role due to injuries. The duo improved from nine touchdown passes with 10 interceptions in 2009 to 21 TDs with just seven INTs in 2010.

Groh spent the 2009 season at Alabama as an offensive graduate assistant as the Tide recorded a 14-0 record en route to the national championship.

Prior to his time at Alabama and Louisville, Groh coached at his alma mater, Virginia, for eight seasons (2001-08), including the final three years as the offensive coordinator for the Cavaliers. Groh started as the wide receivers coach before added the role of overseeing the quarterbacks in 2003. He also added the title of recruiting coordinator in 2005.

In his first year working with the quarterbacks at Virginia, Groh coached NFL Pro Bowler Matt Schaub, who set a school record with a 69.7 percent completion percentage, throwing for 2,952 yards and 18 touchdowns. In 2004-05, Groh helped Marques Hagans transition from wide receiver to quarterback. Hagans finished his career with 4,877 passing yards, seventh-most in school history.

As the wide receivers coach in 2001 and 2002 seasons, Groh helped Billy McMullen become the second leading receiver in ACC history with a school-record 210 career receptions.

As the starting quarterback at Virginia in 1994-95, Groh is the only signal-caller in school history to lead the Cavaliers to nine wins and a bowl victory in consecutive seasons. In 1994, he led the ACC and was 13th nationally in passing, leading Virginia to a 9-3 record, while being named MVP of the Independence Bowl after a 20-10 victory over TCU.

As a tri-captain in 1995, Groh helped lead Virginia to a share of the ACC championship with a 9-4 record, including a 34-27 victory over Georgia in the Peach Bowl. He earned second team all-ACC honors in 1995 and received Virginia's Joe Palumbo Award for self-sacrifice.

Groh played his final season at Virginia as a graduate student, after receiving his undergraduate degree in rhetoric and communication studies from Virginia in 1995. He attended the Baltimore Ravens training camp as a free agent in 1996 and later played in the World League for the Rhein Fire in 1997. Groh spent the 2000 season as an offensive assistant/quality control coach for the New York Jets.

Groh is married to the former Elena Montero.

#### Mike Groh - Wide Receivers

#### Playing Experience

#### Coaching Experience

Pro Coach: Chicago Bears (wide receivers) 2013-present, New York Jets (assistant) 2001. College Coach: Alabama (wide receivers) 2011-12; Louisville (quarterbacks) 2010, Alabama (offensive graduate assistant) 2009, Virginia (wide receivers, quarterbacks, offensive coordinator) 2001-08.

## **BEARS TEAM PHYSICIANS**

The Chicago Bears consulting physicians have been caring for Bears players since 1991 and have over 100 combined years of experience in sports medicine. Along with the Bears, team physicians have provided care for the Chicago Blackhawks, Chicago Cubs, USA soccer and numerous professional and elite athletes from all over the world.



Dr. Adam Bennett Consulting Internist



Dr. Pat Birmingham Consulting Orthopaedist



Dr. Mark Bowen Consulting Orthopaedist



Dr. Mike Corcoran Consulting Orthopaedist



**Dr. Tracy Durrett** 



Dr. Grea Ewert Consulting Internist



Dr. Howard Katz Consulting Internist



Dr. Gordon Nuber Consulting Orthopaedist





## REGGIE HERRING Linebackers

Reggie Herring is in his first season as linebackers coach for the Chicago Bears after being hired by the team on January 23, 2014.

Herring has 33 years of coaching experience, including eight as a linebackers coach in the NFL.

Herring spent the previous three seasons (2011-13) as the linebackers coach of the Houston Texans, his second such stint with the team (2002-03). In 2011, Herring helped Brian Cushing earn second team Associated Press All-Pro honors as he led the team with 114 tackles. That season, Connor Barwin made the transition to outside linebacker from defensive end and tied for third in the AFC with a team-high 11.5 sacks. Houston linebackers accounted for 27 of the team's 44 sacks that year as the Texans ranked second in the NFL in total defense (285.7 yards per game).

During Herring's three seasons (2008-10) coaching the linebackers in Dallas, DeMarcus Ware led the NFL with 46.5 sacks. In 2008, Ware led the NFL with 20 sacks, tied for eighth most in NFL single-season history and second most by a linebacker in a single-season (trailing Lawrence Taylor's 20.5 in 1986).

In addition to his NFL experience, Herring spent 25 seasons in the collegiate coaching ranks including 24 as a linebackers coach and 11 as a defensive coordinator. Herring's final collegiate stop was as the defensive coordinator/linebackers coach at Arkansas (2005-07) where he also served as the interim head coach for the Razorbacks for the 2008 Cotton Bowl. In 2006, Herring was a finalist for the Broyles Award, which is given annually to the top assistant coach in the nation.

Herring spent the 2004 season as the defensive coordinator at NC State, as the Wolfpack led the country in total defense (221.4 yards per game) and pass efficiency defense.

Before his first stint in Houston, Herring spent eight seasons at Clemson, first as the Tigers linebackers coach (1994-96) before adding the title of defensive coordinator (1997-2001). While at Clemson, seven of Herring's linebackers were selected in the NFL Draft.

Herring was also defensive coordinator at TCU (1992-93) and coached the linebackers at Auburn (1986-91) and Oklahoma State (1982-85), winning three winning three SEC championships at Auburn. He got his coaching start as a graduate assistant at Oklahoma State in 1981.

Herring was a three-year starter at linebacker at FSU from 1978-80, leading the Seminoles in tackles all three seasons and was named to the Florida State Hall of Fame in 1989.

The Myrtle Beach native and his wife, Lisa, have a daughter, Caroline, and a son, Adam.

#### Reggie Herring - Linebackers

#### Playing Experience

acker, Florida State, 1978-80

#### Coaching Experience

Pro Coach: Chicago Bears (linebackers) 2014-present; Houston Texans (linebackers) 2011-13; Dallas Cowboys (linebackers) 2008-10; Houston Texans (linebackers) 2002-03. College Coach: Arkansas (defensive coordinator/linebackers/ interim head coach for 2008 Cotton Bowl) 2005-07: NC State (defensive coordinator/linebackers) 2004. Clemson (defensive coordinator) 1997-2001; Clemson (linebackers) 1994-96; TCU (defensive coordinator) 1992-93; Auburn (linebacker) 1986-91; Oklahoma State (linebackers) 1982-85; Oklahoma State (graduate assistant) 1981.

### **BEAR FORCE ONE**

The Bears will travel 14,692 miles during the 2014 season.

- Chicago's longest trip during the season is to San Francisco (3,750 miles round-trip).
- Excluding the 1997 (preseason trip to Dublin) and 2011 (regular season trip to London) seasons, the 14,808 miles traveled by the Bears are third most for the team since 1995. In 2007, the Bears traveled 16,802 miles and in 2003 they traveled 16.890.



## JON HOKE Defensive Backs

Jon Hoke, in his sixth season as Chicago's defensive backs coach, was hired on January 13,

Under Hoke's tutelage, cornerbacks Tim Jennings and Charles Tillman have been named to a total of four Pro Bowls over the last three seasons. Jennings has made two-straight Pro Bowls (following the 2012 and 2013 seasons) and ranks second in the NFL since 2012 with 13 interceptions. Tillman made two straight Pro Bowls after the 2011 and 2012 seasons and has 16 interceptions, six interception return touchdowns and 23 forced fumbles under Hoke's tutelage.

Since Hoke joined the Bears in 2009, Chicago ranks third in the NFL in interceptions (97), second in interception return yards (1,569) and leads the league with 19 interception return

touchdowns. The Bears defensive backs have helped hold opposing quarterbacks to an 80.4 passer rating during that time, 10th lowest in the NFL.

Last season, Chicago tied for eighth in the NFL with 19 interceptions. Jennings was named to the Pro Bowl after his eight combined interceptions (four), forced fumbles (three) and opponent fumble recoveries (one) were fourth most in the NFL and tied for first among cornerbacks. In eight games last season, Tillman had three interceptions and three forced fumbles. Under Hoke's guidance in 2012, Jennings and Charles Tillman were both named as Pro Bowl starters, the first cornerback tandem to both be named Pro Bowl starters since Hanford Dixon and Frank Minnifield of the Cleveland Browns in 1988. Jennings led the NFL with nine interceptions in 2012, tied for second-most in Bears single-season history. Tillman became the first cornerback to be selected to back-to-back Pro Bowls in Bears history and the team's first defensive back since safety Mark Carrier in 1990-91. In 2012, Tillman led the NFL with a career-high 10 forced fumbles and was named All-Pro by the Associated Press.

In 2011, Tillman, a nine-year veteran at the time, earned his first career Pro Bowl.

In 2010, safety Chris Harris, who is now a defensive quality control coach for Chicago, was named second-team All-Pro by the Associated Press after recording five interceptions. Tillman returned his five interceptions in 2010 127 yards, third most in the NFL. Tillman's 25.4 yards per return was third highest in the NFL.

In 2009, second-year cornerback Zackary Bowman ranked tied for fifth in the NFL with six interceptions, the most by a Bears corner since Nathan Vasher had eight in 2006. Tillman ranked second in the NFL in 2009 with six forced fumbles, the most among defensive backs

Prior to his time in Chicago, the 31-year coaching veteran spent the previous seven seasons (2002-08) as the Houston Texans defensive backs coach after spending three seasons (1999-2001) at the University of Florida as the Gators defensive coordinator/secondary coach. He added the title of assistant head coach in his final two seasons (2000-01) at Florida.

During his time with the Texans, Houston defensive backs accounted for 82.8 percent (72 of 87) of the teams' interceptions, seventh-highest percentage in the NFL during that span and third-highest in the AFC. In 2002, he coached CB Aaron Glenn to the Pro Bowl.

Prior to his time in Gainesville, Hoke tutored the defensive backs at Missouri for five seasons (1994-98) after spending five years in the same capacity at Kent State (1989-93), adding the title of defensive coordinator in his final season with the Golden Flashes

Hoke started coaching at Bowling Green in 1983 as the Falcons' secondary/special teams coach. He spent four seasons in Bowling Green before coaching the defensive backs/special teams at San Diego State from 1987-88.

A four-year letterman at Ball State (1976-79), Hoke earned all-MAC honors as a defensive back. He earned a bachelor's degree in physical education. Hoke played 11 games for the Chicago Bears in 1980, recording seven tackles. A native of Kettering, Ohio, Hoke and his wife, Jody, have four children: Mallory, Kyle and twins Kendall and Carly.

#### Jon Hoke - Defensive Backs

#### Playing Experience

#### Coaching Experience

Pro Coach: Chicago Bears (defensive backs) 2009-present; Houston Texans (defensive backs) 2002-08. College coach: Florida (assistant head coach/defensive coordinator/secondary) 2000-01, (defensive coordinator/secondary) 1999; Missouri (defensive backs) 1994-98; Kent State (defensive coordinator/defensive backs) 1993, (defensive backs) 1989-92; San Diego State (defensive backs/special teams) 1987-88; Bowling Green (secondary/special teams) 1983-86.





## **CLINT HURTT Assistant Defensive Line**

Clint Hurtt is in his first year as the Bears assistant defensive line coach after being hired by the team on January 24, 2014.

Hurtt has 13 years of collegiate coaching experience, including the previous four (2010-13) as Louisville's associate head coach/defensive line coach/recruiting coordinator. In 2013, Louisville's defense was tops in the nation in sacks (3.31 per game; 43 sacks in 13 games), total defense (251.5 yards per game), rushing defense (80.7 ypg), second in scoring defense (12.2 points per game), fifth in passing defense (170.8 yards per game) and sixth in tackles for losses with 7.8 per game (102 TFLs). Under Hurtt's tutelage in 2013, senior Marcus Smith led the nation in sacks (1.12 per game; 14.5 sacks) and junior Lorenzo Mauldin was tied for 25th with .73 sacks per game (9.5). Hurtt also worked with current Seahawks DE Greg Scruggs during his time with the Cardinals.

Hurtt came to Louisville from Miami (FL), his alma mater, where he worked as the team's defensive line coach from 2006-09, adding the title of recruiting coordinator in 2007. It was his second stint at his alma mater after beginning his coaching career as a volunteer strength and conditioning coach from 2001-02 before working as a graduate assistant with the Hurricanes from 2003-04. During his time in Miami, Hurtt worked with Cardinals DE Calais Campbell and Chiefs DE Allen Bailev.

In between stints at Miami, Hurtt spent the 2005 season at Florida International University as the Golden Panthers defensive line coach. During the 2005 season, Hurtt helped move Antwan Barnes from linebacker to defensive end and finish the year with 9.5 sacks. Barnes would go on to be the first FIU player ever selected in the NFL Draft.

Hurtt was a three-year letterman at Miami (1997, 1999-2000) before his career ended prior to the 2001 season due to iniury.

Hurtt and his wife, Tanisha, have a daughter, Taylor, and son, Clayton.

#### Clint Hurtt - Assistant Defensive Line

#### Playing Experience

#### Coaching Experience

Pro Coach: Chicago Bears (assistant defensive line) 2014-present; College coach: Louisville (associate head coach/ defensive line/recruiting coordinator) 2010-13; Miami (FL) (defensive line/recruiting coordinator) 2007-09; Miami (FL) (defensive line) 2006; Florida International (defensive line) 2005; Miami (FL) (graduate assistant) 2003-04; Miami (FL) (volunteer strength & conditioning) 2001-02.

### **FLEX SCHEDULING**

For the first time, flexible scheduling may be applied in Weeks 5-10. During that period, flexible scheduling can be used in no more than two weeks by shifting a Sunday afternoon game into primetime and moving the Sunday night game to an afternoon start time.

Also, for the first time, a select number of games are being "cross-flexed," moving between CBS and FOX to bring potentially under-distributed games to wider audiences.

"Flexible scheduling" will be used in Weeks 11-17 as it has been in recent years. In Weeks 11-16, the schedule lists the games tentatively set for Sunday Night Football on NBC. Only Sunday afternoon games are eligible to be moved to Sunday night, in which case the tentatively scheduled Sunday night game would be moved to an afternoon start time. Flexible scheduling will not be applied to games airing on Thursday, Saturday or Monday nights. A flexible scheduling move would be announced at least 12 days before the game. For Week 17, the Sunday night game will be announced no later than six days prior to December 28. The schedule does not list a Sunday night game in Week 17, but an afternoon game with playoff implications will be moved to that time slot. Flexible scheduling ensures quality matchups in all Sunday time slots in those weeks and gives "surprise" teams a chance to play their way into primetime.



## PAT MEYER Offensive Line

Pat Meyer is in his first year as offensive line coach for the Chicago Bears after spending one season as the team's assistant offensive line coach. Meyer was hired by the franchise on January 24, 2013.

In 2013, Meyer worked alongside offensive coordinator Aaron Kromer and helped coach an offensive line - with four new starters, including two rookies - that allowed just 30 sacks, tied for fourth fewest in the NFL. This marked a 14-sack improvement from a year prior and was the fewest sacks allowed by the Bears since allowing 29 in 2008.

Last season, Meyer helped rookie guard Kyle Long become the first Bears offensive lineman to be named to the Pro Bowl since 2006 and the first Chicago rookie to be selected to the Pro Bowl at an offensive position since RB Gale Sayers in 1965.

Meyer joined the Bears after one season in Montreal as the Alouettes offensive line coach. In 2012, the Alouettes were third in the league in scoring (26.6 points per game), tied for first in touchdowns (51), second in passing (293.2 yards per game) and tied for first in fewest sacks allowed (30). He was named offensive coordinator at the conclusion of that season.

Prior to his time in Montreal, Meyer spent four seasons at his alma mater, Colorado State (2008-11). In his first season he worked as the Rams offensive line coach before adding the title of run game coordinator a year later. In 2010, he became Colorado State's offensive coordinator.

Meyer spent the 2006 season at North Carolina State as the offensive line coach. He also has nine years of experience as a strength and conditioning coaching working at Florida State (2007), NC State (2000-05) and Memphis (1999-2000).

In 1997, Meyer made his coaching debut at Memphis as a graduate assistant before working as the offensive assistant in 1998 with a focus on the Tigers offensive line and tight ends. He was the school's assistant strength coach in 1999 before working as the director of strength and conditioning for the first five months of 2000.

Meyer was a four-year letterman at Colorado State (1991-94), earning all-WAC honors three-straight years. As a senior he was team captain, earning first-team all-conference accolades and was named an Academic All-American.

He went on to sign with the NFL's Arizona Cardinals as an undrafted rookie free agent in 1995 before playing in the Arena Football League with the St. Louis Stampede.

An all-state selection and a four-year starter at Girard (Ohio) High School, Meyer also lettered in wrestling, basketball, baseball and track.

Meyer and his wife, Erin, have three daughters, Christina, Emma and Sophia. He earned his bachelor's degree in exercise and sports science from CSU in 1995.

### Pat Meyer - Offensive Line

#### Playing Experience

#### Coaching Experience

Pro Coach: Chicago Bears (offensive line) 2014-present; Chicago Bears (assistant offensive line) 2013; Montreal Alouettes (CFL) (offensive coordinator/offensive line) 2012. College coach: Colorado State (offensive line/run game coordinator/ offensive coordinator) 2008-11, Florida State (strength & conditioning) 2007, North Carolina State (offensive line/strength & conditioning) 2000-2006; Memphis (strength & conditioning/graduate assistant/offensive assistant) 1997-99.

## THE LAST HELMETLESS PLAYER

Dick Plasman, an end out of Vanderbilt, is regarded by the Pro Football Hall of Fame as the last player to play the game without a helmet. Plasman played for the Bears from 1937-41 and 1944 and was part of World Championship teams in 1940 and 1941. The NCAA made helmets mandatory in 1939 and the NFL followed shortly thereafter. Plasman never wore a helmet in high school, college or the pros but, after a stint in the armed forces, was required to wear a helmet when he returned to the NFL in 1944.





## PAUL PASQUALONI Defensive Line

Paul Pasqualoni is in his first season as the Bears defensive line coach after being named to the position on January 23, 2014.

Pasqualoni was most recently head coach at the University of Connecticut (2011-13). He also has served as head coach at Syracuse University (1991-2004) and Western Connecticut (1982-86). As a collegiate head coach, Pasqualoni compiled a 151-94-1 record, posted 15 winning seasons, won five conference titles and led his teams to a 6-3 record in nine bowl games. He helped coach over 30 NFL draft selections during his time as coach at Syracuse, including seven eventual first-round draft picks: WR Marvin Harrison, S Donovin Darius, S Tebucky Jones, OB Donovan McNabb, LB Keith Bulluck, S Will Allen and DE Dwight Freeney. At Connecticut, Pasqualoni helped tutor six eventual NFL Draft picks, including a school-record five in the 2013

NFL Draft. Four of the six (DE Kendall Reyes, CB Dwayne Gratz, LB Sio Moore and TE Ryan Griffin) made starts in the NFL in 2013. Prior to his time at Connecticut, Pasqualoni worked in the NFL for six seasons (2005-10). In 2010, Pasqualoni served as Dallas' defensive coordinator/defensive line coach, his second stint with the team. While overseeing the Cowboys defense in 2010, Dallas linebacker DeMarcus Ware led the NFL with 15.5 sacks. From 2006-07, Pasqualoni served as the linebackers coach of the Cowboys after working as Dallas' tight ends coach in 2005. In 2007, Ware was tied for third in the NFL with 14 sacks and was tied for ninth in the league with 11.5 sacks in 2006.

In between stints in Dallas, Pasqualoni served as the defensive coordinator of the Miami Dolphins (2008-09). In 2008, Miami's defense was ninth in the NFL in points per game (19.8) and eighth in the league in sacks (40), as the Dolphins won the AFC East title. In 2009, Miami was tied for third in the NFL with 44 sacks.

Pasqualoni coached at Syracuse from 1987-2004. He spent the first four seasons (1987-90) as linebackers coach of the Orangemen before being named head coach in 1991. He finished his 14-year head-coaching tenure at Syracuse as the school's second-winningest coach with 107 victories. He led the Orangemen to four Big East conference titles and nine bowl games, including two Fiesta Bowl appearances and an appearance in the Orange Bowl during the first season of the Bowl Championship Series.

In 1999, Syracuse won the American Football Coaches Association Academic Achievement Award for posting a 100 percent graduation rate for the class that enrolled in 1994. Pasqualoni won the ECAC/Vince Lombardi Foundation Coach of the Year award in 1996. He was named the 1992 and 1995 ECAC Coach of the Year for Division I-A. The Nassau Coaches Association honored Pasqualoni with the 2003 Ralph Luisi "Don't Quit" Memorial Award, given to an outstanding educator and coach who loves football and teaching.

Pasqualoni came to Syracuse from Western Connecticut State where he spent five seasons as head coach. During his tenure at the school, Pasqualoni guided his teams to a 28-13 record including an NCAA Division III playoff appearance in 1985.

A collegiate linebacker at Penn State (1968-71), Pasqualoni began his coaching career in 1972 at his high school alma mater, Cheshire, in Connecticut. He got his first collegiate coaching experience at Southern Connecticut State where he was an assistant coach for four seasons (1976-79) before being named the school's defensive coordinator, a title he held from 1980-81

Pasqualoni earned a bachelor's degree in health and physical education at Penn State and a master of science in physical education and human performance at Southern Connecticut State. He lettered in football and basketball at Cheshire High School in Connecticut and also earned a letter in football at Bordentown Military Institute in New Jersey.

He and his wife, the former Jill Fleischman, have two sons, Dante Paul and Tito Lucian, and a daughter, Cami Mae.

### Paul Pasqualoni - Defensive Line

Playing Experience

#### Coaching Experience

Pro Coach: Chicago Bears (defensive line) 2014-present; Dallas Cowboys (defensive coordinator/defensive line) 2010; Miami Dolphins (defensive coordinator) 2008-09; Dallas Cowboys (linebackers) 2006-07, (tight ends) 2005. College Coach: Connecticut (head coach) 2011-13; Syracuse (head coach) 1991-2004; (linebackers) 1987-90; Western Connecticut State (head coach) 1982-86; Southern Connecticut State (defensive coordinator) 1980-81; (assistant coach) 1976-79.



## SKIP PEETE Running Backs

After being hired by the Chicago Bears on January 18, 2013, Skip Peete is in his second season as the team's running backs coach.

Peete has spent the last 16 seasons as an NFL running backs coach.

In 2013, under Peete's coaching, Bears running back Matt Forte was named to his second career Pro Bowl after finishing second in the NFL with 1,339 rushing yards and third with 1,933 yards from scrimmage. Both were career-bests for Forte, ranking ninth and fifth, respectively, in single-season franchise history and most among players other than Hall of Famer Walter Payton. With Peete's guidance, Forte added a career-best nine rushing touchdowns in 2013, which were tied for the sixth most in the NFL and his 12 overall touchdowns also tied a careerhigh. Peete also helped Forte set a franchise record among running backs for receptions in a season with 74 and his 594 receiving yards were second-most in franchise annals.

Prior to joining the Bears, Peete spent six seasons (2007-12) with the Dallas Cowboys.

During his tenure in Dallas, the Cowboys rushing attack set a franchise single-season record in 2009 with a 4.8 yards per carry average (2,103 yards on 436 attempts), which ranked second in the NFL that season. Dallas' 131.4 rushing yards per game was seventh in the league in 2009. His 2011 squad finished with the ninth-highest rushing average in franchise history at 4.4 yards per attempt (1,807 yards on 408 carries).

In 2009, under Peete's guidance, Felix Jones established a single-season franchise mark averaging 5.9 yards per carry (685 yards on 116 attempts). His rushing average led the league in 2009 and is 10th highest in NFL single-season annals among running backs since the 1970 merger, DeMarco Murray's 5.5 rushing average (897 yards on 164 attempts) in 2011 is third-highest in single-season franchise history and was third-highest in the NFL that season (second among running backs). It is the seventh highest rushing average by a rookie since 1970 and fifth highest during that time among rookie running backs.

In his first season with the club in 2007. Peete helped Marion Barber to his first career Pro Bowl nod as Barber rushed for a career-high 975 rushing yards to go along with 10 touchdowns.

Prior to his time in Dallas, Peete spent nine seasons (1998-2006) overseeing the Raiders running backs. During that time, Peete directed Tyrone Wheatley (1,046 in 2000) and LaMont Jordan (1,025 in 2005) to career highs in rushing yards. The 1,000-yard rushing seasons are two of just 14 such occurrences in franchise history and rank 10th and 11th, respectively in Raiders annals.

Oakland led the league in rushing in 2000 averaging 154.4 yards per game, ninth best in franchise history. During the Raiders 2002 AFC Championship season, Charlie Garner had 941 receiving yards on 91 receptions, fourth and fifth most all-time in NFL single-season history among running backs.

Before coming to the NFL, Peete spent 10 years (1988-1997) in the collegiate coaching ranks. He began his career at the University of Pittsburgh as a graduate assistant in 1988 before coaching the wide receivers for two seasons. He was the Panthers running backs coach for his final two seasons at Pittsburgh, coaching future NFL rusher Curtis Martin. Peete went on to coach the wide receivers at Michigan State (1993-94) and Rutgers (1995) before coaching the running backs at UCLA for two seasons (1996-97).

Collegiately, Peete played two seasons at Arizona (1981-82) before transferring to Kansas. During his time at Kansas, Peete was an All-Big Eight wide receiver (1985) and was voted team captain in his senior year of 1986. He played wide receiver and special teams for one season in the NFL with the New York Jets.

His father, Willie, is a longtime collegiate and NFL coach, including working with the Bears running backs from 1995-97 and as one of Chicago's pro scouts in 1998. His brother, Rodney, is a former NFL quarterback, who played 16 seasons. A Phoenix native, Peete and his wife, Rebeca, have twins, son Reeco and daughter Gisele.

#### Skip Peete - Running Backs

#### Playing Experience

#### Coaching Experience

Pro Coach: Chicago Bears (running backs) 2013-present; Dallas Cowboys (running backs) 2007-12; Oakland Raiders (running backs) 1998-2006. College Coach: UCLA (running backs) 1996-97; Rugers (wide receivers) 1995; Michigan State (wide receivers) 1993-94; Pittsburgh (wide receivers/running backs) 1988-92.





## DWAYNE STUKES Assistant Special Teams

Dwayne Stukes is in his second season as the Chicago Bears assistant special teams coach after being hired by the team on January 28, 2013.

Stukes spent the 2012 season with the Dallas Cowboys as a coach in their minority internship program after serving on Tampa Bay's coaching staff for six seasons (2006-11), the last as the Buccaneers special teams coordinator.

During the 2011 season, Buccaneers kicker Connor Barth ranked third in the NFL in field goal percentage with a career-high 92.9 percent (16 of 28). Fellow Michael Koenen was seventh in the NFL in touchback percentage (58.7, 37 touchbacks of 63 kickoffs) and eighth in net punting average (40.3). The Buccaneers punt coverage unit was eighth in the NFL allowing just 7.4 yards per return and the kickoff coverage unit was ninth allowing 22.8 yards per return.

In 2009 and 2010, Stukes was Tampa Bay's assistant defensive backs coach after serving as special teams quality control coach in 2008. He joined the team as a coaching assistant in 2006, a position he held for two years. He also served as the assistant defensive backs coach for the Berlin Thunder in 2006.

Stukes played collegiately at the University of Virginia and was awarded UVA's Gretchen Savin Macillwaine Football Scholarship, given for outstanding academic achievement.

He spent parts of four seasons in the NFL from 2000-03 as a member of the Buccaneers, Atlanta Falcons and Pittsburgh Steelers. Stukes also spent time with NFL Europe's Berlin Thunder (2001-02) and the Arena Football League's Colorado Crush (2004). He played for the Berlin Thunder (NFL Europe 2001-02) and Colorado Crush (AFL, 2004).

Stukes is married to wife, Lori, and has two children: a daughter, Jade, and a son, Myka.

#### **Dwayne Stukes - Assistant Special Teams**

#### Playing Experience

afety, Berlin Thunder (NFLE), 2001-02;

#### Coaching Experience

Pro Coach: Chicago Bears (assistant special teams) 2013-present; Dallas Cowboys (minority internship) 2012; Tampa Bay Buccaneers (special teams coordinator, defensive backs, special teams quality control, coaching assistant) 2006-11; Berlin Thunder (assistant defensive backs) 2006.

### SPECIAL TEAMS IN THE RANKINGS

The Bears special teams unit finished 11th in the NFL during the 2013 regular season according to a composite ranking system based on the one used by Rick Gosselin of the Dallas Morning News. The system ranks each of the special teams units of every NFL team by way of 22 statistical categories. The rankings focus on return yards, coverage, drive starting point, punting categories, field goals, extra points, turnovers, blocked kicks, points and penalties.

Special teams leaders since 1990 below along with where Chicago finished each year since 1990.

	Bears Rank	<u>Champion</u>	<u>Year</u>	Bears Rank	Champion
2013	11	Kansas City	2001	2	Philadelphia
2012	9	Minnesota	2000	15	Miami
2011	3	San Francisco	1999	4	Seattle
2010	4	New England	1998	4	Dallas
2009	6	Cleveland	1997	28	Jacksonville
2008	8	Buffalo	1996	19	Buffalo
2007		Chicago	1995	17	Washington
2006		Chicago	1994	9	Cleveland
2005	11	Buffalo	1993	8	New Orleans
2004	10	Buffalo	1992	8	Indianapolis
2003	7	Philadelphia	1991	25	LA Raiders
2002	14	New Orleans	1990	13	Atlanta



## SEAN DESAI Defensive Quality Control

Sean Desai is in his second season as a defensive quality control coach for the Chicago Bears after being hired by the team on January 28, 2013. On the field, Desai will continue to work with the linebackers on defense while also assisting the special teams coaches by assisting each unit and focusing on the returners.

Desai joined the Bears after spending one season as the running backs coach/special teams coordinator at Boston College. In 2012, the Eagles led the NCAA in punt returns averaging 21.7 yards per return (282 yards and one touchdown on 13 returns).

He was the assistant director of football operations at the University of Miami (FL) in 2011 after spending five seasons at Temple (2006-10).

Desai served as Temple's graduate extern for academics in 2006. He went on to serve as the graduate assistant for the Owls defense/special teams before being elevated to special teams coordinator/outside linebackers coach in 2010.

He started his coaching career at his alma mater Shelton (Conn.) High School, serving as assistant defensive coordinator, defensive backs and wide receivers coach for the freshman squad from 2001-04.

Desai earned his doctorate in educational administration, with an emphasis in higher education, at Temple University in May 2008, serving as an adjunct professor at the school in 2009 and 2010, teaching in the master's and doctoral programs in education administration.

Desai is married to the former Ojus Patel and the couple has a son, Arian.

## Sean Desai - Defensive Quality Control

Playing Experience

#### Coaching Experience

Pro Coach: Chicago Bears (defensive quality control) 2013-present. College coach: Boston College (running backs/ special teams coordinator/defensive backs) 2012; Miami (assistant director of football operations) 2011; Temple (graduate assistant, special teams coordinator/outside linebackers) 2007-10.



## CHRIS HARRIS Defensive Quality Control

Chris Harris is in his second season as a defensive quality control coach for the Chicago Bears after being hired by the team on January 28, 2013. On the field, Harris will continue to assist with coaching the safeties.

Harris spent eight seasons as an NFL safety for the Bears (2005-06 and 2010-11), Carolina Panthers (2007-09), Detroit Lions (2011) and Jacksonville Jaguars (2012) after being selected by Chicago in the sixth round (181st overall) in the 2005 NFL Draft. He recorded 422 tackles, 16 interceptions, 13 forced fumbles, nine fumble recoveries and 37 passes defended in 101 games played (88 starts). In 2007, Harris set a Panthers franchise record with seven forced fumbles. He was named second-team All-Pro by the Associated Press in 2010.

Harris started seven career playoff games including Super Bowl XLI for the Bears in which he intercepted Colts quarterback Peyton Manning. During his playoff career, Harris tallied 48 tackles, one interception and two forced fumbles. He was named one of the Bears Brian Piccolo Award winners as a rookie in 2005.

Collegiately, Harris played for Louisiana-Monroe (2001-04), where he ranks fourth in school history in career tackles (383) and third in interceptions (14), including tying a school single-season record with seven in 2004.

Harris and his wife, Kenetria, have two sons and daughter.

#### Chris Harris - Defensive Quality Control

#### Playing Experience

#### Coaching Experience

Pro Coach: Chicago Bears (defensive quality control) 2013-present.





## BRENDAN NUGENT Offensive Quality Control

Brendan Nugent is in his second season as an offensive quality control coach for the Chicago Bears after being hired by the team on January 29, 2013.

In 2013. Nugent worked alongside Aaron Kromer and Pat Meyer in coaching an offensive line that allowed just 30 sacks, tied for fourth fewest in the NFL. That marked a 14-sack improvement from a year prior and was the fewest sacks allowed by the Bears since allowing 29 in 2008, Guard Kyle Long become the first Bears offensive lineman to be named to the Pro Bowl since 2006 and the first Chicago rookie to be selected to the Pro Bowl at an offensive position since RB Gale Sayers in 1965.

Nugent spent 2012 in Montreal as the Alouettes special teams assistant and offensive quality control coach. He spent the previous five seasons (2007-11) at William & Mary coach-

ing running backs (2010-2011), tight ends (2007, 2009) and wide receivers (2008). In 2009 William & Mary made it to the FCS National Semifinals and in 2010 earned a share of the Colonial Athletic Association Championship. Nugent started in the collegiate coaching ranks in 2005 at the University of Iowa as the Hawkeyes offensive assistant, a position he held for two years. The Hawkeyes participated in the 2005 Outback Bowl and the 2006 Alamo Bowl during that span. Nugent got his first coaching job at his alma mater Archbishop Stepinac High School in his hometown of White Plains, New York, overseeing the linebackers in 2004.

Collegiately he played linebacker for three seasons at The Catholic University of America in Washington, D.C. Nugent is married to the former Jennifer Portlock and the couple has a daughter, Addelynn.

## Brendan Nugent - Offensive Quality Control

#### Playing Experience

#### Coaching Experience

Pro Coach: Chicago Bears (offensive quality control) 2013-present; Montreal Alouettes (CFL) (special team assistant/ offensive quality control) 2012. College coach: Williams & Mary (running backs, tight ends, wide receivers) 2007-11; lowa (offensive assistant) 2005-06.



# CARSON WALCH Offensive Quality Control

Carson Walch is in his second season as an offensive quality control coach of the Bears after being hired by the franchise on January 29, 2013.

In 2013, Walch assisted wide receivers Mike Groh with the unit as Alshon Jeffery and Brandon Marshall were both named to the Pro Bowl after the duo broke the franchise record for most combined receiving yards by two players in a single season (2,716). The passing offense set franchise records in gross passing yards (4,450), net passing yards (4,281), completion percentage (64.4) and passing touchdowns (32), as the 445 points scored by the Bears were second-most in team history.

In 2012 Walch served as the Montreal Alouettes wide receivers coach after spending two years (2010 and 2011) as an offensive assistant for offense and special teams. The Alouettes

won the Grey Cup Championship in 2010. Prior to his time in Montreal, Walch spent three seasons (2007-09) at his alma mater, Winona State - his second stint coaching at the university. In his last two seasons at Winona State, Walch was the assistant head coach and offensive coordinator. During his first stint at the school (2000-02), Walch was a student coach before being named receivers coach and passing game coordinator. During his coaching years at Winona State the football program won four conference titles and competed in the post-season four times. In 2006, he was the special teams coordinator and running backs coach at the University of St. Thomas in Saint Paul, Minnesota. From 2003-05 Walch was the offensive coordinator at Dakota State University, while working with the guarterbacks and receivers.

Walch was an All-American, all-region and all-conference running back, receiver and return specialist for Winona State from 1996 to 1999. Walch was a team captain and named to the all-century team in his senior season. In 1999 he was named a regional finalist for the Harlon Hill Award which goes to the top player in Division II Football. The Warriors won conference championships in 1997 and 1998. Walch has an undergraduate and Masters degree in Education from Winona State University.



## Carson Walch - Offensive Quality Control

#### Playing Experience

#### Coaching Experience

Pro Coach: Chicago Bears (offensive quality control) 2013-present; Montreal Alouettes (CFL) (wide receivers, offensive assistant/special teams) 2010-12. College Coach: Winona St. (assistant head coach/offensive coordinator, receivers) 2007-09; St. Thomas (St. Paul) (special teams coordinator/runningbacks) 2006, Dakota State (offensive coordinator) 2003-05; Winona St. (graduate assistant, wide receivers, passing game coordinator) 2000-02.



## MIKE CLARK Strength & Conditioning Coo

Mike Clark is in his second season as the Bears strength and conditioning coordinator after being named to the position on January 22, 2013.

Clark spent the previous three seasons (2010-12) as the strength and conditioning coach of Kansas City after serving in the same capacity for six years with the Seattle Seahawks (2004-09). He was named the NFL Strength and Conditioning Coach of the Year by American Football Monthly in 2005 and was a part of the Seahawks staff that advanced to Super Bowl XL under Head Coach Mike Holmgren.

Prior to joining the NFL ranks, Clark was inducted into the USA Strength and Conditioning Coaches Hall of Fame in 2003 after 25 years working at the collegiate level.

Clark served as the strength and conditioning coach for 14 seasons at Texas A&M (1990-2003), adding the duties of assistant athletic director in 2000. During his time with the Aggies, he was named the Strength Coach of the Year in 1993 and 2000 by the Collegiate Strength and Conditioning Coaches Association, Clark also served as president of the Collegiate Strength and Conditioning Coaches Association in 2000.

Prior to his time at Texas A&M, Clark served as the strength and conditioning coach at USC (1988-89), Oregon (1983-87), Kansas (1982) and Wyoming (1981).

The Wichita, Kansas native was the defensive coordinator and linebackers coach at Topeka (Kansas) High School from 1979-80. He originally entered the coaching ranks as a graduate assistant with Kansas (1977-78).

Clark played high school football at Oak Park High School in Kansas City, Missouri, and continued as a center at Ottawa University in Ottawa, Kansas.

He and his wife, Kris, have three children: Matthew, J.J. and Alicia.



# JIM ARTHUR Strength and Conditioning Coach

Jim Arthur is in his 10th season with the Bears, including his seventh season as strength and conditioning coach after spending the previous three as the team's assistant strength and conditioning coach. Arthur came to Chicago after spending three seasons as an intern with the Buffalo Bills.

Arthur assists strength and conditioning coordinator Mike Clark with implementing and overseeing the team's strength, conditioning, speed, agility and nutritional programs. He also performs flexibility enhancing techniques, measures and evaluates player body composition, while educating the athletes on proper nutritional guidelines, including body composition changes, hydration and muscle glycogen repletion.

Arthur began his coaching career at his alma mater, Springfield (Mass.) College, working as a student assistant until his graduation in 2000, then as a graduate assistant where he earned his Master of Education in Applied Exercise Science in 2002. He interned at Louisiana Tech University during the summer of 2001 and at Boston College while finishing his master's degree in 2002 before joining the Bills, where he worked with his mentor Rusty Jones.

A native of Cheshire, CT, Arthur is married to the former Kendra Selin.





## TONY MEDLIN Head Equipment Manager

Tony Medlin is in his 28th season with the Chicago Bears and his 18th as the team's head equipment manager. Medlin is responsible for effectively coordinating all team equipment operations including logistics, purchasing and inventory, for all players, coaches and staff. Medlin also serves as the team's liaison with the NFL's apparel providers. Nike and New Era. For the past five years, Medlin has served on the NFL's foot and ankle subcommittee.

After the 2000 season, Medlin received the Whitey Zimmerman Award as the NFL's top equipment manager. Since Super Bowl XXXIII in 1999, Medlin has served as the game-day football coordinator for the NFL at each Super Bowl.

Named head equipment manager in 1997, Medlin initially joined the Bears as an assistant equipment manager in 1987. He previously served as the athletic equipment manager at North

Carolina Central University from 1982-87 after graduated from there with a B.S. degree in therapeutic recreation.

Medlin and his wife, Chandra, have one daughter, Brandy. Medlin, born in 1960, is the older brother of Ron Medlin, who is the Baltimore Ravens assistant certified athletic trainer after spending time as head athletic trainer for the Atlanta Falcons. Tony's numerous charitable endeavors are highlighted by his role as the chairman of the annual Chicago Bears Coat Drive, which collects thousands of coats during the holiday season. He is also involved with the "Say No to Drugs" campaign.



## CHRIS HANKS Head Athletic Trainer

Chris Hanks is in his third season as the Bears head athletic trainer after spending the previous 12 years as Chicago's assistant athletic trainer.

Prior to joining the Bears, Hanks spent 11 years at the University of Richmond, including his final three and a half years (January of 1997 - June of 2000) as head athletic trainer. He joined Richmond in 1989 as a graduate assistant athletic trainer before being named to assistant athletic trainer in 1990

Hanks received a Bachelor of Sciences degree from Ohio University and a Master of Sports Management degree from Richmond.

Hanks, 46, was born in Pittsburgh, PA. He and his wife, Tracy, have two daughters, Clare & Aerin.



## TERRY COUSIN Director of Player Engagement

Terry Cousin is in his first season with the Bears as their director of player engagement after being hired by the team on April 2, 2014.

Cousin has spent the previous two seasons in Tampa Bay as the Buccaneers director of player engagement. While in Tampa Bay, Cousin implemented a program called Buccaneer University which helped players with their continuing education, helping set up potential internships, assisting with NFL Player Benefits and setting up financial services and education. He was also the main liaison between the players and the Buccaneers community relations department, promoting player involvement in local charities and activism within the community.

Cousin also helped relocate players when they came to Tampa and aided Buccaneers rookies with their transition into the NEL

Prior to his time in Tampa Bay, Cousin spent two seasons (2010-11) as the director of player development within the athletic department of his alma mater, the University of South Carolina. He worked with athletes in multiple sports to help Gamecock student-athletes with community outreach, academics, athletics and their personal lives as they transitioned in and out of collegiate life. While at South Carolina, Cousin also served as a sideline reporter for Gamecock radio broadcasts and did regular features on student-athletes for "The Steve Spurrier Show."

Cousin is a 12-year NFL veteran (1997-2008), who spent three seasons with the Bears (1997-99). He also played for the Falcons (2000), Dolphins (2001), Panthers (2002-03), Giants (2004), Jaguars (2005-07) and Browns (2008). Cousin started 68-of-172 games played during his career, recording 472 tackles, 13 interceptions, 6.5 sacks, five forced fumbles and six fumble recoveries. He played in Super Bowl XXXVII for the Carolina Panthers.

Cousin was a four-year letterman at South Carolina and was the 1993 Scott Sinclair Freshman Award winner. He also ran track from 1995-96. Cousin and his wife, Carmen, have two daughters.



## CLIFF STEIN Vice Pres. of Football Admin. & General Counse

Cliff Stein is in his 13th season with the Chicago Bears. In November of 2011 he was named Vice President of Football Administration and General Counsel after holding the title of Senior Director of Football Administration and General Counsel since May of 2007.

Stein is the team's lead contract negotiator for all player contracts and assists the general manager in the management and strategic planning of the club's salary cap. He also assists the general manager in the handling of all legal issues in the football operations department and oversees the team's security and safety services. He serves as the liaison between the National Football League Management Council and the club on all CBA / salary cap compliance issues and other legal matters. In addition, Stein serves as the club's general counsel on all general legal matters and liaison to outside counsel. In 2005, Stein was admitted by the

Supreme Court of Illinois to practice law as House Counsel pursuant to Rule 716.

Stein joined the team in February 2002, as the director of player contracts & legal affairs. Prior to joining the Bears, he represented NFL players in contract negotiations and was a certified contract advisor with National Football League Players Association (NFLPA) from 1994 to 2002. Between 1997 and 2002, he was a partner in the law firm Colton & Stein, P.C. in Voorhees, N.J., where he specialized in sports law and civil litigation. In his previous capacity as an NFL agent, Stein performed all salary and endorsement contract negotiations and handled arbitrations, injury grievances, appeals and workers compensation claims.

Stein graduated magna cum laude from Temple University in 1991 and received a B.B.A. degree in business law and finance. He received his Juris Doctor degree from Temple University School of Law in 1994. As a law student he clerked for three Federal Court judges. He was admitted to the practice of law in New Jersey and Pennsylvania in 1994. In 1995, he was appointed by the president of the Pennsylvania Bar Association to serve on the Committee of Legal Ethics and Professional Responsibility. Upon graduation from law school in 1994, he began his legal career as a litigation and labor associate at a large union-side labor law firm in Southern New Jersey. In addition to representing professional athletes during his legal career, Stein also became skilled in the art of trial advocacy. Prior to joining the Bears, Stein notched several jury trial victories on behalf of his clients in cases involving significant personal injuries, wrongful death, dram shop liability and insurance litigation. He also served as the municipal prosecutor for the Borough of Audubon, New Jersey in 2001-02.

Stein was born in Philadelphia, PA, He and his wife, Gayle, have two children, son Jesse (13) and daughter Brynn (10).



## KEVIN TURKS Director of Pro Personnel

Kevin Turks is in his 13th season with the Chicago Bears and his second as director of pro personnel. Prior to his current role. Turks spent five seasons as the Bears assistant director of pro personnel. Turks joined the Bears as an intern in 2001 assisting in pro/college scouting before being named a pro scout the following year. He served in that role from 2002-08 before being promoted to assistant director of pro personnel in 2008.

During Turks' 13 seasons in Chicago, the Bears reached the playoffs four times, won four NFC North Division titles and appeared in two NFC Championship games. In 2006, the Bears won the NFC Championship and appeared in Super Bowl XLI.

Turks assists in managing day-to-day football operations with a primary focus on player personnel.

A highly-respected talent evaluator, Turks primary duties include assisting with the team's daily roster moves and transactions via free agency. He also does in-season advance scouting of Bears opponents and scouts all levels of professional football, including the CFL and Arena Football League. Turks is also involved in college scouting during the season & assist with trades for the annual NEL draft

A native of Tucker, Georgia, Turks played linebacker at North Carolina State University from 1995-98 and was a three-year letterman for the Wolfpack. He graduated from North Carolina State University. He worked as a Sports Event Management intern for the Atlantic Coast Conference and Walt Disney Wide World of Sports in Orlando before joining the Bears.

Turks and his wife, Lakeisha, have a daughter, Kyleigh.





## MARTY BARRETT Director of College Scouting

Marty Barrett is in his 18th season with the Chicago Bears and his third as Director of College Scouting. Barrett has 19 years of scouting experience with the New Orleans Saints (1995-97) and Bears (1997-2014), focusing on the West region for both teams.

Prior to scouting, Barrett was an assistant to the Athletics Director/ Football Operations at Rutgers University from 1991-95 after serving as a graduate assistant/defensive backs for the Scarlet Knights for one season. From 1986-89, Barrett coached at his alma mater, the University of Buffalo, working with the wide receivers (1986-88) and running backs (1989) and handling the duties of recruiting coordinator during his entire tenure with the Bulls.

Barrett started his coaching career in 1984 at Indiana University of Pennsylvania as a volunteer assistant coach, assisting with the quarterbacks, running the offensive scout team

and scouting the opponents' offense. In 1985, he was a graduate assistant at Ashland University, working with the outside linebackers, also serving as the Eagles head men's tennis coach.

A three-year letterman and starting quarterback for the University of Buffalo, Barrett established 14 records with the Bulls and was inducted into University at Buffalo Hall of Fame in 1989. He spent part of the 1984 training camp with the Buffalo Bills after joining the team as a free agent.

A native of Amherst, New York, Barrett received a B.S. in Physical Education from the University at Buffalo and a M.S in Sports Science from Ashland University, He and his wife, Tina, have three children.



## DWAYNE JOSEPH Associate Director of Pro Person

Dwayne Joseph is in his second season as Associate Director of Pro Personnel after spending the 2012 season as Chicago's Assistant Director of Pro Scouting. This is Joseph's second stint in the Bears front office, previously spending six seasons (1998-2003) in Chicago's football operations department including the last three (2001-03) as Director of Player Development.

Prior to rejoining the Bears, Joseph has spent eight years (2004-11) with the Miami Dolphins, serving as a pro scout in seven of those eight seasons. He also served as Miami's Assistant Director of Pro Personnel in 2007. In 2005, Joseph represented the Dolphins at the NFL-Stanford Program for Managers and during the 2007 offseason, he was selected to participate in the NFL Football Operations Personnel Symposium.

He first joined the Bears football operations department as Coordinator of Player Programs in 1998 a position he held for three seasons before being promoted to Director of Player Development in 2001.

Joseph began his NFL career as a cornerback for the Bears, appearing in 16 games during the 1995 season with one start, recording 42 tackles (31 solo), 2 interceptions, 4 pass break-ups and a forced fumble. He was a four-year letterman (1990-93) at Syracuse and was named team captain as a senior, earning first-team All-Big East honors. He earned his undergraduate degree in human development and received a master's in education leadership from DePaul University, graduating with honors. A native of Miami, Joseph is married with two sons.

## **OPENING DAY ROOKIE STARTERS**

On Sunday, September 21, 1975, running back Walter Payton and six fellow rookies (DE Mike Hartenstine, DT Roger Stillwell, FS Doug Plank, TE Greg Latta, LG Noah Jackson, RT Jeff Sevy) took to Soldier Field's artificial turf to face the Baltimore Colts; the young Bears lost 35-7. The seven rookie Bears starting on Opening Day is the most in the past 35 seasons, followed by four in 1983 (T Jim Covert, G Rob Fada, WR Willie Gault and CB Mike Richardson) and two on three occassions (1989, CB Donnell Woolford and DE Trace Armstrong; 1991, T Stan Thomas and WR Anthony Morgan; 1998, FS Tony Parrish and TE Alonzo Mayes). In 18 of the previous 37 seasons, no rookies have started on opening day, In 2012 FB Evan Rodriquez started for the Bears on opening day, joining most recent opening day rookie starters, RT Gabe Carimi (2011), S Al Afalava (2009), RB Matt Forte (2008) and DT Tommie Harris (2004). In 2013, the right side of the Bears offensive line had two rookie starters in Kyle Long (guard) and Jordan Mills (tackle). Long and Mills were the first two rookies to start along the offensive line for the Bears on opening day since Covert and Fada in 1983.



# JEFF SHIVER Exec. Scout/Asst. Dir. of Coll. Scouting

Jeff Shiver is in his 28th season with the Chicago Bears and his third as Executive Scout/ Assistant Director of College Scouting. Shiver has 30 years of NFL scouting experience.

After spending two years with the BLESTO Scouting Combine organization, Shiver joined the Bears as the Bears-Blesto Area Scout in 1987. In 1989, Shiver became a regional scout, scouting the mid-region, for the Bears and in 1998 was named an area scout focusing on the Midwest region.

Shiver played collegiate football at Livingston University (now West Alabama) from 1974-77 and earned a graduate degree at the University of Mississippi. He coached football from 1978-84 both collegiately (Ole Miss and Purdue) and at the high school level (in the states of Georgia and Louisiana).

A resident of West Lafayette, Indiana, Shiver and his wife, Laura, have four children: Brittany, John, Paige, and Nikki.



## MARK SADOWSKI Senior National Scout

Mark Sadowski is in his 10th season with the Bears and his first as the team's senior national scout.

Sadowski has 17 years of scouting experience with the New Orleans Saints (1998-2005) and Bears (2005-14), including spending 2012 as one of Chicago's national scouts.

Sadowski has served as Chicago's Southeast area scout (2005-12) after working in New Orleans as a pro scout (1998-99), NFS combine scout (2000) and Southeast area scout (2001-05).

Prior to joining the Saints, he served as defensive and special teams' assistant at his alma mater, Tulane University, under former Green Wave head coaches Buddy Teevens and Tommy Bowden. Sadowski played safety for the Green Wave while earning his Bachelor of Science

degree in Engineering from Tulane while being honored as a member of the athletic department's "3.0 Club" and Dean's List. He attended Tulane University and played safety on the football team while earning his Bachelor of Science degree in Engineering from Tulane's School of Engineering as a member of the athletic department's "3.0 Club" and Dean's List.

After his playing career ended due to multiple knee injuries he served as a defensive and special teams' assistant under the Green Wave's former head coaches of Buddy Teevens and Tommy Bowden.

The Chicago native attended St. Rita High School where he played football, baseball, basketball, and ran track while also excelling as an honor student and three-time student council president. In football he was a 3-year varsity letterman that earned First Team All-Area, All-Region, and All-Catholic League honors as a senior.

He and his wife, Holly, have one daughter, Raffaella Rose.

## **HOME OF THE BEARS**

Stalev Field<sup>^</sup> 1920 Cubs Park\* 1921-25 Wrialev Field 1926-70 Soldier Field 1971-2001 Memorial Stadium# 2002

\*Re-named Wrigley Field in 1926

2003-present

Soldier Field

^Decatur, III. #Champaign, III.







**Breck Ackley** Area Scout



Scott Adams Mascot Coordinator



Dan Barile Senior Producer/Editor



Patrick Barron Accounts Payable Accountant



**Brit Bending** Finance & Treasurer Assistant



Zack Bero Ticket Operations Coordinator



John Berta Assistant Head Groundskeeper



Doug Blatti Lead Software Developer



John Bostrom Vice President of **Business Administration** 



Andrew Boyer Partnership Activation Coordinator



Rodney Brown Security



Travis Brown Assistant Equipment Manager



Geoff Bunzol Director of Team & Building Operations



Doug Carnahan Director of Partnership Marketing



Dylan Carrigan Equipment/Trainer Administrative Assistant



Matt Chandler New Media Assistant



Jim Christman Media Relations Manager



**Christine Christopoulos** Sales & Marketing Coordinator



Rebecca Coffey Director of Partnership Activation



Matt Colman Staff Counsel



John Conroy Director of Creative Services



Mike Corbo Media Relations Coordinator



Database Administrator



Whitney DeBuck Staff Accountant



**Elaine Delos Reyes** Director of Fan Marketing and Research



Assistant to the VP of **Business Administration** 



**Jack Dowling** Video Assistant



Dana Dressler Manager of Partnership Marketing



Events & Entertainment Coordinator



Matt Dunlap Graphic Designer



Manager of Partnership Marketing



Jared Ellerson Media Relations Assistant





Clyde Emrich Administration



**Brian Forth** Ticket Operations Manager



Krista Fortman **Ticket Services** Coordinator



Kevin Foy Broadcasting Videographer/Engineer



Liz Geist Manager of Human Resources



Maggie Geraldi Partnership Activation Coordinator



Steven Goodwin Stadium Operations Assistant



Gary Govekar Security



Casey Gunthorpe Partnership Marketing Design Coordinator



Stephanie Gutierrez Senior Software Engineer



Scott Hagel Vice President of Communications



Marge Hamm Director of Bears Care



Halee Harrison **Ticket Services** Coordinator



Dave Hendrickson Director of Video Services



Chris Hibbs Vice President of Sales & Marketing



Rex Hogan National Scout



Sergio Jacobo **Building Operations** Coordinator



David Jantzi Assistant Athletic Trainer



Brent Johnson Network Manager



Jake Jones Director of Finance



Adam Kellner Director of Suite Sales and Service



Ryan Kessenich Scout/Player Personnel



Travis Knoch Assistant Equipment Manager



**Matt Koch** Manager of New Media



Fan Marketing and Research Analyst



Joe Krajniak Groundskeeper Assistant



Bob Laskowski Director of Stadium Experience



Communications Assistant



**Cindy Littlefield** Manager of Suite Sales



Lindsay Lohrens Manager of Suite Service



Gil Lopez Building Operations Coordinator



Bobby Macedo Combine Scout





Louise Maki Payroll Administrator



Megan Malone Partnership Activation Coordinator



Mike Manganaro **Ticket Operations** Coordinator



Larry Mayer Senior Web Writer



Brian J. McCaskey Senior Director of Business Development



Patrick McCaskey Senior Director of Special Projects



Rich McCaskey Administration



**Dave McClamroch** Manager of Partnership Marketing



Melissa McDermott Manager of Partnership Activation



Scot Meyer Director of Information Technology



**Greg Miller** Director of Broadcasting & Scoreboard Operations



Josh Moore Assistant to the Head Coach



Ken Mrock Head Groundskeeper



Jay Muraco Area Scout



Karen Murphy Chief Financial Officer & Treasurer



Katie Nagle **Executive Assistant** 





Jessica Noonan Manager of Community Relations



Andre Odom Scouting Assistant



Mark Ouellette Director of Security



Jim Padgitt Manager of Broadcasting



Ticket Services Coordinator



**Rommel Paraiso Broadcasting Graphic** Designer/Editor



Mark Parrish Security



Elizabeth Peters Partnership Activation Coordinator



Director of Stadium Operations



Carl Piekarski Assistant Equipment Manager



**Brendan Pierce** Ticket Sales and Service Manager



Dean Pope Assistant Video Director



**Kate Rackow** CR & Player Appearances Coordinator



Kristin Rogers Fan Marketing & Research Coordinator



Will Rogers Assistant Athletic Trainer



Nick Sabella Football Administration Assistant





Francis Saint-Paul Area Scout



Mike Santarelli Senior Application Developer



Caroline Schrenker Director of Community Relations



Lee Sicinski Manager of Events & Entertainment



Matt Simeone Youth Football & Alumni Relations Manager



Rich Slusser Security



Jeremy Smith Physical Therapist/ Assistant Athletic Trainer



Staley Mascot



Sam Summerville Area Scout



Mitch Tanney Director of Analytics



Jordan Tredup Digital Media Video Producer



**Zach Truty** Area Scout



Dan Tuohy College Video Coordinator



Lee Twarling Senior Director of Ticket Sales and Service



Michael Vasquez Broadcasting Graphics/ Editor



Darla Vivanco Manager of Partnership Activation



Tanesha Wade Director of Events & Entertainment



Liz Wallace Receptionist



Melissa Werderitch Stadium Experience Coordinator



**Chris White** Scouting Assistant



Jennifer Wilgosiewicz Ticket Sales and Service Assistant



Executive Assistant/ Scouting Coordinator



**David Williams** Scout/Player Personnel



**Chris Yankton** Broadcasting Videographer/Editor



**Brandon Yezek Building Operations** Assistant



Dan Yuska **Business Development** Coordinator

## AND THE EMMY GOES TO...

The Chicago Bears broadcasting department has earned seven regional Emmy awards the past three years: 2011-12: Best Sports Program/Series - Bears Gameday Live; 2010-11: Outstanding Achievement for Sports Programs - Sport Event/Game - Live/Unedited for Bears Preseason Football, Outstanding Crafts Achievement Off-Air - Video Journalist Kevin Foy - Chicago Bears: Sounds of the Game; 2008-09: Outstanding Achievement for Sports Programs - Single Sports Program/Special (not included in a series) - Broadcast/Advanced Media - Inside the Draft, Outstanding Achievement for Sports Programs - Sports Program Series Covering Sports or Based on a Sports Theme - Bears Gameday Live, Outstanding Achievement for Individual Excellence Off Camera: Videography - Non News-Kevin Foy, Outstanding Achievement for Individual Excellence Off Camera: Graphics Animations - Non-News-Rommel Paraiso and Mike Vasquez





PRO CAREER: Five-time Pro Bowler (2007-12) and four-time All Pro (2007-09 and '11) enters first season with the Bears, leading the NFL with 128.5 sacks since entering the league in 2004... Has recorded seven consecutive double-digit sack seasons (2007-13), which is tied for the third-longest streak in NFL history, and has eight double-digit sack seasons during NFL career... Started 151-of-157 games played with the Chiefs (2004-07) and Vikings (2008-13), recording 690 tackles, 5 interceptions, 49 pass break ups, 32 forced fumbles and 16 fumble recoveries... Is tied for the NFL record with 4 career safeties... Collected 22 sacks in 2011, which are tied for second most in NFL single-season history since sacks became an official statistic in 1982... Was runner-up for 2011 Associated Press Defensive Player of the Year... Led NFL in sacks during 2007 (15.5) and 2011 (22) seasons and finished second in 2009 (14.5)... Named to 50 Greatest Vikings team as part of 50th season celebration in 2010... Vikings 2009 and 2011 Defensive MVP as voted by teammates... Led Vikings in sacks all six seasons with team (2008-13)... Led Chiefs in sacks during three (2004-05 and '07) of four seasons with the team... Has 4 career touchdowns: 2 on defense (36-yard INT return at Detroit on 1/2/11 and 52-yard fumble return at St. Louis on 10/11/09) and 2 TD receptions in goal-line situations (a 2-yard score vs. San Diego on 12/2/07 and a 1-yard grab at Detroit on 12/23/07)... Has 35 career multi-sack games in the regular season and 1 in the playoffs... Has started all 5 postseason appearances, recording 22 tackles - including 4 sacks - with 2 FF and 2 PBUs.

HONORS AND AWARDS: 2013 - Finalist for Athletes in Action/Bart Starr Award. 2012 - Pro Bowl. 2011 - Pro Bowl: All-Pro (AP): Vikings Defensive MVP. 2010 - Pro Bowl; 50 Greatest Vikings Team. 2009 - Pro Bowl; All-Pro (AP); Vikings Defensive MVP. 2008 - Pro Bowl; All-Pro (AP); NFC Defensive Player of the Week (11/30 vs. CHI). 2007 - Pro Bowl; All-Pro (AP); AFC Defensive Player of the Month (October); Derrick Thomas Award as Chiefs MVP. 2006 - All-Joe (USA Today). 2005 - AFC Defensive Player of the Week (10/16 vs. WAS). 2004 - All-Rookie Team (Pro Football Weekly); Mack Lee Hill Award as Chiefs top rookie.

CAREER TRANSACTIONS: Selected in the fourth round (126th overall) of the 2004 NFL Draft by the Chiefs... Signed 3-year contract with Kansas City (7/23/04)... Resigned by the Chiefs (5/22/07)... Traded to Minnesota (4/23/08)... Signed 4-year contract with Chicago (3/26/14). SIGNED through 2017

2013 SEASON: Started all 16 games for the sixth time in his career and seventh time overall, recording 52 tackles - including 11.5 sacks - 6 PBUs and 2 FFs for the Vikings... Added 26 QBHs... 11.5 sacks were tied for seventh most in the NFL and paced the Vikings for sixth consecutive season... Had 3 multi-sack contests, GAMES PLAYED-STARTED: 16-16

PREVIOUS SEASONS: 2012 - Named to Pro Bowl for fifth consecutive season after finishing eighth in the NFL and fourth in the NFC with team-high 12 sacks, starting all 16 games for Minnesota... Registered 46 tackles, 21 QBHs, 17 TFLs, 3 PBUs, 1 FF and 1 FR... Had 3 multi-sack contests... In lone postseason start, gathered 6 tackles - including 1 sack and 2 TFLs - and 3 QBHs. 2011 - Earned Pro Bowl nod, named All-Pro by the Associated Press and was the runner-up for AP Defensive Player of the Year after collecting 22 sacks, tied for second most in NFL single-season history, among 65 tackles with 1 INT, 4 FFs and 3 PBUs in 16 starts for Vikings... Also led the NFL with 4 opponent fumble recoveries... Registered career-highs in TFLs (21) and QBHs (32)... Had six multi-sack games... 13 games with at least 0.5 sack, tied for second most in NFL single-season history since sacks first started being recorded in 1982... Named team's defensive MVP in vote by teammates. 2010 - Had 60 tackles - including 11 sacks - during Pro Bowl season for Minnesota... Started all 16 contests, adding 2 INTs - including a 36-yard return TD - 6 PBUs, 1 FF, 1 FR, 25 OBHs and 14 TFLs... 2 INTs tied a Vikings single-season record among defensive linemen... Had 2 multi-sack contests. 2009 - Named All-Pro by AP and selected to Pro Bowl after finishing second in the NFL with 14.5 sacks among 51 tackles in 16 starts for Minnesota... Added 1 INT, 5 FFs, 3 opponent FRs (tied for third most in



the NFL), 4 PBUs, 23 QBHs and 19 TFLs... Had 3 multi-sack games... Named team's defensive MVP in vote by teammates... Started both postseason contests recording 5 tackles - including 1 sack - 1 FF, 1 PBU, 2 TFLs and 3 QBHs. 2008 - In first season with Minnesota, earned All-Pro honors from AP and selected to Pro Bowl after leading team and finishing fifth in the NFL with 14.5 sacks... Added 54 tackles, 3 FFs, 3 PBUs, 28 0BHs and 20 TFLs... Had 5 multi-sack games during regular season... Tied Vikings and NFL single-season record with 2 safeties... Started lone postseason contest tying Vikings singlegame postseason record with 2 sacks among 3 tackles and 1 FF. 2007 - In final season with Kansas City, earned first All-Pro selection from AP and first Pro Bowl nod after leading the NFL with 15.5 sacks while starting all 14 games played... Had 65 tackles, career-high 11 PBUs and 3 FFs... 7 multi-sack games are tied for third most in NFL single-season history... Added 2 receptions for 3 yards and 2 TDs in goal-line situations... Won the Derrick Thomas Award as Chiefs MVP... Missed first two games of the season due to suspension. 2006 - Started all 16 games in Kansas City, registering career-high 76 tackles - including 7.5 sacks - with 1 INT, 10 PBUs and 3 FFs... Led NFL with 6 opponent FRs, tied for seventh most in NFL single-season history according to STATS. 2005 - Paced the Chiefs with 11 sacks after starting 15-of-16 games played, leading Kansas City defensive linemen with 58 tackles... Tied for the NFL lead with career-high 7 FFs, adding 5 PBUs and 2 FRs... Took over long-snapping chores in the 2nd half of 11/20 game at Houston in place of injured LS Kendall Gammon. 2004 - Started 10-of-15 games played in Kansas City leading team and all NFL rookies with 9 sacks... Added 31 tackles... Played in first career game as a backup and on special teams at DEN (9/12)... Posted first career sack vs. HOU (9/26)... Won Mack Lee Hill Award as Chiefs top rookie as voted by teammates.

COLLEGE: Named Buck Buchanon Award winner as a senior at Idaho State, recognizing the top defensive player in Division I-AA football... All-America selection, Big Sky Conference Defensive Player of the Year and team MVP as a senior... 2nd-Team All-America as a junior earning All-Big Sky honors... All-Big Sky as a sophomore... Majored in mass communications.

PERSONAL: Started Jared Allen's Homes for Wounded Warriors in 2010, a charity to provide handicap-accessible homes for veterans returning from duty... Holds annual Night Ops Golf Tournament in support of Homes for Wounded Warriors program... Took part in USO tour to Iraq in March 2009... Appeared on Relentless Pursuit TV show and published a wild game cook book, The Quarterback Killer's Cookbook... Owns a clothing company, Jared Allen 69, featuring his trademark caps and t-shirts, available at JaredAllen69inc.com... Active with Juvenile Diabetes Foundation... Married in spring 2010, couple had a daughter in 2011... Father, Ron, was a football standout at Jamestown (ND) College who went to training camp with the Vikings and played in the USFL... Older brother played football at Jamestown and his younger brother played at Idaho State before joining the Marine Corps... Transferred to Los Gatos High for his senior year after spending 3 years at Live Oak High in Morgan Hill, CA... Played in California/Texas All-Star Game.

DECIII	REGULAR SEASON																	
KLUUI	LAK SLASON				Ta	ckle	s			Inter	cepti	ons		Fu	ımble	es.	Mis	SC.
Year	Team	GP	GS	Tot	S	Α	Sk	Yds	No	Yds	Lg	TD	PD	FF	FR	Yds	TFL	STT
2004	Kansas City	15	10	31	29	2	9.0	47.0	0	0	0	0	0	0	0	0	-	0
2005	Kansas City	16	15	58	51	7	11.0	65.0	0	0	0	0	5	7	2	0	-	0
2006	Kansas City	16	16	76	64	12	7.5	58.5	1	3	3	0	10	3	6	24	-	0
2007	Kansas City	14	14	65	56	9	15.5	111.0	0	0	0	0	11	3	0	0	-	0
2008	Minnesota	16	16	54	41	13	14.5	102.5	0	0	0	0	3	3	0	0	20	1
2009	Minnesota	16	16	51	43	8	14.5	97.5	1	-4	-4	0	4	5	3	54	19	0
2010	Minnesota	16	16	60	45	15	11.0	41.5	2	40	36t	1	6	1	1	0	14	0
2011	Minnesota	16	16	65	47	18	22.0	150.5	1	14	14	0	3	4	4	6	21	1
2012	Minnesota	16	16	46	36	10	12.0	63.0	0	0	0	0	3	1	1	0	17	0
2013	Minnesota	16	16	52	33	19	11.5	74.0	0	0	0	0	6	2	0	0	13	0
NFL To	otals	157	151	558	445	113	128.5	810.5	5	53	36t	1	51	29	17	84	104	2

ADDITIONAL STATS: Touchdowns 4 - 2-yard reception vs. SD (12/2/07); 1-yard receptions at DET (12/23/07); 52-yard fumble return at STL (10/11/09); 36-yard INT return at DET (1/2/11). Receiving: 2 catches for 3 yards, 2 TDs - 2007 (2 for 3 yards, 2 TDs).



			:	JARE	ED A	LL	ĒΝ	'S	NF	L ST	ATI:	ST.	ICS	(cor	ntinu	ed)				
POS	TSEA	SON																		
								Tack	les			Inte	ercepti	ons		Fumbl	es		Mis	sc.
Year	T	eam		GP	GS	Tot	S	Α	Sk	Yds	No	Yds	s Lg	TD	PD   F	F FR	Yd	s	TFL	STT
200	6 K	ansas C	ity	1	1	8	6	2		0	0	0	0	0		0 0	0		-	0
200	B M	linnesot	:a	1	1	3	3	0	2	9	0	0	0	0	1	1 0	0		2	0
200	9 M	linnesot	a	2	2	5	4	1	1	8	0	0	0	0	1	1 0	0		1	0
2012	2 N	linnesot	:a	1	1	6	5	1	1	8	0	0	0	0	0	0 0	0		2	0
Post	seas	son		5	5	22	18	4	4	25	0	0	-	0	2	2 0	0		5	0
SEAS	SON	/ CAREE	R / PLA	YOFF HI	IGHS															
					2013					С	areer				- 1	Playoff				
Tack	des.				6, at C	HI (9)	/15)			10	), at 0	AK (10	0/21/07	')		B, at IND	(1/6	/07)		
Solo	s				5, at C	HI (9)	/15)			9	, at OA	K (10	/21/07)			6, at IND	(1/6	/07)		
Saci	(S				2.5 vs.	PIT (	9/29	9)		4	.5, vs.	GB (	10/5/09	9)		2, vs. Pł	11 (1/4	4/09	)	
ADED	A11	ENIC CA	ME DV	CAME	DEEENG	IVE	TAT	e 70	77 1 D	ogular (	Connor	n Ctn	rting D	looord	(1-4 Pos	tooooo	.)			
		S CITY C		-UAWIL L	JEI ENG	IVL	, IAI	<b>J</b> /3	-77-I K				S CITY (		(1-4 1-03	tocasui	1)			
	W/L		Tkls-S	Sk-YL	INT-Yds	PD	FF	FR	TFL			W/L	Opp.	Tkls-S	Sk-YL	INT-Yds	PD	FF	FR	TFL
/12	L	at DEN	1-1	0-0	0-0	0	0	0	n/a				Games 1				_		_	
/19 /26	L	CAR HOU	1-1 2-2	0-0 1-3	0-0 0-0	0	0	0	n/a n/a		9/23* 9/30*	W	MIN at SD	8-8 2-1	2-21 0-0	0-0 0-0	2	1	0	n/a n/a
)/4	W	at BAL	2-2		NACTIVE	U	U	U	11/ a		10/7*	L	JAX	4-2	1.5-6	0-0	0	0	0	n/a
)/17	L	at JAX	2-2	1-3	0-0	0	0	0	n/a		10/14*	W	CIN	3-2	2.5-19	0-0	0	1	0	n/a
/24	W	ATL	2-2	2-12	0-0	0	0	0	n/a		10/21*	W	at OAK		2-15	0-0	0	0	0	n/a
)/31*	W	IND	1-1	0-0	0-0	0	0	0	n/a		11/4*	L	GB	3-2	0.5-3	0-0	0	0	0	n/a
/7* /14*	L	at TB at NO	2-2 0-0	0-0 0-0	0-0 0-0	0	0	0	n/a n/a		11/11* 11/18*	L	DEN at IND	2-2 6-5	1-6 0-0	0-0 0-0	2	0	0	n/a n/a
/22*	Ĺ	NE	4-4	1-6	0-0	0	0	0	n/a		11/25*	Ĺ	OAK	6-6	0-0	0-0	0	0	0	n/a
/28*	L	SD	3-2	0-0	0-0	0	0	0	n/a		12/2*	L	SD	4-4	2-13	0-0	0	0	0	n/a
2/5*	W	at OAK	2-2	2-1	0-0	0	0	0	n/a		12/9*	L	at DEN		0-0	0-0	0	0	0	n/a
2/13* 2/19*	W	at TEN DEN	4-3 2-2	1-14 0-0	0-0 0-0	0	0	0	n/a n/a		12/16* 12/23*	L L	TEN at DET	6-5 3-3	0-0 2-16	0-0 0-0	1	0	0	n/a n/a
2/19*	W	OAK	2-2	1-8	0-0	0	0	0	n/a n/a		12/23*		at NYJ	3-3	2-16	0-0	0	0	0	n/a n/a
2*	L	at SD	3-3	0-0	0-0	0	0	0	n/a		Totals		at Wis	65-56	15.5-111	0-0	11	3	o	n/a
otals	5-5		31-29	9-47	0-0	0	0	0	n/a											
005 1/	****	C OIT/ C									2008 N Date	MINNE W/L	SOTA VI		Ol- VI	INIT V-I-	PD	FF	FR	TFL
	ANSA W/L	S CITY C Opp.	HIEFS Tkls-S	Sk-VI	INT-Yds	PD	FF	FR	TFL		9/8*	W/L	Opp. at GB	Tkls-S 0-0	0-0	INT-Yds 0-0	1	0	0	n/a
/11	W	NY)	3-3	1-5	0-0	0	1	0	n/a		9/14*	Ĺ	IND	3-2	1-5	0-0	0	0	0	n/a
/18*	W	at OAK	3-3	0-0	0-0	0	0	0	n/a		9/21*	W	CAR	5-3	1-9	0-0	0	0	0	n/a
/26*	L	at DEN	8-7	0-0	0-0	0	0	0	n/a		9/28*	L	at TEN		0-0	0-0	1	0	0	n/a
)/2* )/16*	L	PHI WAS	5-4 6-6	1-1 3-25	0-0 0-0	0	1	0	n/a n/a		10/6* 10/12*	W	at NO DET	2-1 3-3	0-0 1-1	0-0 0-0	1	0	0	n/a n/a
)/21*	W	at MIA	2-2	0-0	0-0	1	0	0	n/a		10/12*	L	at CHI	6-6	2-9	0-0	0	1	0	n/a
0/30*	L	at SD	4-2	0-0	0-0	2	1	0	n/a		11/2*	W	HOU	3-3	2-18	0-0	0	- 1	0	n/a
/6*	W	OAK	1-1	0-0	0-0	0	0	0	n/a		11/9*	W	GB	2-2	1-9	0-0	0	0	0	n/a
/13* /20*	L W	at BUF at HOU	4-4 1-1	2-14 0-0	0-0 0-0	0	1 0	0	n/a n/a		11/16* 11/23*	L W	at TB at JAX	2-2 3-2	0-0 0-0	0-0 0-0	0	0	0	n/a n/a
/27*	W	NE NE	1-1	1-8	0-0	0	0	0	n/a		11/30*	W	CHI		2.5-23.5	0-0	0	0	0	n/a
2/4*	W	DEN	4-3	0-0	0-0	1	0	0	n/a		12/7*	W	at DET	5-5	2-18	0-0	0	1	0	n/a
2/11*	L	at DAL	5-5	2-4	0-0	0	1	0	n/a		12/14*	W	at ARZ		2-10	0-0	0	0	0	n/a
2/17*	L	at NYG	5-3	0-0	0-0	0	0	0	n/a		12/21*	L	ATL	2-1	0-0	0-0	0	0	0	n/a
2/24* /1*	W	SD CIN	1-1 5-5	1-8 0-0	0-0 0-0	0	0	0	n/a n/a		12/28* Totals		NYG	4-2 <b>54-41</b> 1	0-0 <b>4.5-102.</b> 5	0-0 <b>0-0</b>	0 <b>3</b>	0 3	0	n/a n/a
otals		J•	58-51	11-65	0-0	5	7	2	n/a		POSTSI		N	3711			-	,	,	, a
		0.0171/ 0									1/4*	L	PHI	3-3	2-9	0-0	0	1	0	n/a
		S CITY C Opp.	HIEFS Tkls-S	Sk-VI	INT-Yds	pn	FF	FR	TFL		2009 14	IINNF	SOTA VI	KINGS						
/10*	1	CIN	7-7	1-7	0-0	0	1	0	n/a				Opp.	Tkis-S	Sk-YL	INT-Yds	PD	FF	FR	TFL

9/10*	L	CIN	7-7	1-7	0-0	0	1	0	n/a
9/17*	L	at DEN	6-4	0-0	0-0	2	0	0	n/a
10/1*	W	SF	1-1	0-0	0-0	0	0	- 1	n/a
10/8*	W	at ARZ	6-6	1-5	0-0	0	0	0	n/a
10/15*	L	at PIT	5-3	0-0	0-0	0	0	0	n/a
10/22*	W	SD	3-3	1-1	0-0	0	0	- 1	n/a
10/29*	W	SEA	3-3	0-0	1-3	2	0	0	n/a
11/5*	W	at STL	6-6	2-17	0-0	0	1	- 1	n/a
11/12*	L	at MIA	8-7	1-12	0-0	1	0	- 1	n/a
11/19*	W	OAK	2-2	0-0	0-0	0	0	0	n/a
11/23*	W	DEN	6-5	0.5-3.5	0-0	0	0	0	n/a
12/3*	L	at CLE	7-4	0-0	0-0	1	0	0	n/a
12/10*	L	BAL	5-5	0-0	0-0	0	0	0	n/a
12/17*	L	at SD	4-3	0-0	0-0	1	0	0	n/a
12/23*	W	at OAK	3-2	1-13	0-0	0	1	2	n/a
12/31*	W	JAX	4-3	0-0	0-0	3	0	0	n/a
Totals	9-7		76-64	7.5-58.5	1-3	10	3	6	n/a
POSTSE	ASO	4							
1/6*	L	at IND	8-6	0-0	0-0	0	0	0	n/a

9/13*	W	at CLE	1-0	0-0	0-0	0	0	0	n/a
9/20*	W	at DET	4-4	1-7	0-0	0	1	0	n/a
9/27*	W	SF	6-4	1-7	0-0	0	1	0	n/a
10/5*	W	GB	7-6	4.5-19.5	0-0	0	1	0	n/a
10/11*	W	at STL	2-2	0-0	0-0	1	0	2	n/a
10/18*	W	BAL	7-6	1-8	0-0	0	0	0	n/a
10/25*	L	at PIT	2-1	0-0	0-0	1	0	0	n/a
11/1*	W	at GB	5-5	3-17	0-0	0	0	0	n/a
11/15*	W	DET	1-1	0-0	0-0	1	0	0	n/a
11/22*	W	SEA	1-0	0-0	0-0	0	0	0	n/a
11/29*	W	CHI	2-2	2-14	1-(-4)	1	0	0	n/a
12/6*	L	at ARZ	0-0	0-0	0-0	0	0	0	n/a
12/13*	W	CIN	2-2	0-0	0-0	0	0	0	n/a
12/20*	L	at cAR	6-5	1-20	0-0	0	1	0	n/a
12/28*	L	at CHI	3-3	0-0	0-0	0	0	0	n/a
1/3*	W	NYG	2-2	1-5	0-0	0	1	1	n/a
Totals	12-4		51-43	14.5-97.5	1-(-4)	4	5	3	n/a
POSTSE	ASON	ı							
1/17*	W	DAL	3-2	1-8	0-0	1	1	0	n/a
1/24*	L	at NO	2-2	0-0	0-0	0	0	0	n/a
Totals	1-1		5-4	1-8	0-0	1	1	0	n/a

0-0

## CHICAGO BEARS PLAYERS



2010 N	2010 MINNESOTA VIKINGS  Date W/L Opp. Tkls-S Sk-YL INT-Yds PD FF FR TFL													
Date	W/L	Opp.	Tkls-S	Sk-YL II	NT-Yds	PD	FF	FR	TFL					
9/9*	L	at NO	4-3	0-0	0-0	0	0	0	n/a					
9/19*	L	MIA	3-3	1-0	0-0	0	0	0	n/a					
9/26*	W	DET	3-2	0-0	0-0	0	0	0	n/a					
10/11*	L	at NYJ	6-4	0-0	0-0	0	0	0	n/a					
10/17*	W	DAL	1-0	0-0	0-0	0	0	0	n/a					
10/24*	· L	at GB	1-1	0-0	1-4	2	0	0	n/a					
10/31*	L	at NE	4-3	0-0	0-0	0	0	0	n/a					
11/7*	W	ARZ	4-2	2.5-7.5	0-0	- 1	0	0	n/a					
11/14*	L	at CHI	5-5	2-7	0-0	0	0	0	n/a					
11/21*	L	GB	4-2	1-5	0-0	- 1	0	0	n/a					
11/28*	W	at WAS	6-4	1-8	0-0	0	0	0	n/a					
12/5*	W	BUF	5-3	1-3	0-0	0	- 1	0	n/a					
12/13*	L	NYG	3-3	1-5	0-0	0	0	0	n/a					
12/20*	L	CHI	3-3	0-0	0-0	0	0	0	n/a					
12/28*	W	at PHI	4-4	1-2	0-0	0	0	- 1	n/a					
1/2*	L	at DET	4-3	0.5-4	1-36	2	0	0	n/a					
Totals	6-10		60-45	11-41.5	2-40	6	1	1	n/a					
2011 M	IINNES	OTA VIK	INGS											

Date 9/11* 9/18*	W/L L L	Opp. at SD TB	Tkls-S 6-3	Sk-YL 0.5-2	INT-Yds	PD	FF	FR	TFL
	Ĺ			0.5-2					
9/19*	-	TB			1-14	1	0	0	n/a
			2-2	1-6	0-0	0	0	0	n/a
9/25*	L	DET	6-5	3-21	0-0	0	1	0	n/a
10/2*	L	at KC	2-2	2-6	0-0	0	0	0	n/a
10/9*	W	ARZ	4-3	2-27	0-0	1	0	1	n/a
10/16*	L	at CHI	3-3	1-9	0-0	0	1	1	n/a
10/23*	L	GB	6-3	2-17	0-0	0	0	0	n/a
10/30*	W	at CAR	5-5	1-3	0-0	1	1	1	n/a
11/14*	L	at GB	7-6	1-9	0-0	0	0	0	n/a
11/20*	L	OAK	2-0	0-0	0-0	0	0	0	n/a
11/27*	L	at ATL	4-4	0-0	0-0	0	0	0	n/a
12/4*	L	DEN	4-3	1-6	0-0	0	1	1	n/a
12/11*	L	at DET	3-3	3-15	0-0	0	0	0	n/a
12/18*	L	NO	2-1	0-0	0-0	0	0	0	n/a
12/24*	W	at WAS	4-1	1-10	0-0	0	0	0	n/a
1/1*	L	CHI	5-3	3.5-19.5	0-0	0	0	0	n/a
Totals	3-13		65-47	22-150.5	1-14	3	4	4	n/a

2012 N	IINNE	SOTA VIK	INGS						
Date	W/L	Opp.	Tkls-S	Sk-YL	INT-Yds	PD	FF	FR	TFL
9/9*	W	JAX	0-0	0-0	0-0	0	0	0	n/a
9/16*	L	at IND	2-2	0-0	0-0	1	0	0	n/a
9/23*	W	SF	1-1	1-7	0-0	0	1	0	n/a
9/30*	W	at DET	6-4	1-5	0-0	0	0	0	n/a
10/7*	W	TEN	1-1	1-11	0-0	- 1	0	0	n/a
10/14*	L	at WAS	5-4	1-4	0-0	0	0	0	n/a
10/21*	W	ARZ	3-2	2-5	0-0	0	0	0	n/a
10/25*	L	TB	5-3	1-5	0-0	0	0	0	n/a
11/4*	L	at SEA	5-3	0-0	0-0	0	0	0	n/a
11/11*	W	DET	1-1	0-0	0-0	0	0	0	n/a
11/25*	L	at CHI	4-3	0-0	0-0	- 1	0	0	n/a
12/2*	L	at GB	6-5	2-3	0-0	0	0	0	n/a
12/9*	W	CHI	3-3	0-0	0-0	0	0	0	n/a
12/16*	W	at STL	1-1	0-0	0-0	0	0	0	n/a
12/23*	W	at HOU	2-2	2-11	0-0	0	0	0	n/a
12/30*	W	GB	1-1	1-12	0-0	0	0	- 1	n/a
Totals	10-6		46-36	12-63	0-0	3	- 1	- 1	n/a
POSTS	EASO	N .							
1/5*	L	at GB	6-5	1-8	0-0	0	0	0	n/a
2013 N		SOTA VIK	INGS						
Date	W/L	Opp.	Tkls-S		INT-Yds	PD	FF	FR	TFL
9/8*	L	at DET	4-2	0-0	0-0	2	0	0	n/a
9/15*	L	at CHI	6-5	1-8	0-0	0	1	0	n/a
9/22*	L	CLE	0-0	0-0	0-0	0	0	0	n/a
9/29*	W	PIT	4-3	2.5-9	0-0	0	0	0	n/a
10/13*	L	CAR	3-2	0-0	0-0	0	0	0	n/a
10/21*	L	at NYG	4-3	1-7	0-0	1	0	0	n/a
10/27*	L	GB	0-0	0-0	0-0	0	0	0	n/a
11/3*	L	at DAL	1-1	0-0	0-0	0	0	0	n/a
11/7*	W	WAS	3-1	0.5-5.5	0-0	0	0	0	n/a
11/17*	L	at SEA	5-0	0-0	0-0	- 1	0	0	n/a
11/24*	T	at GB	5-4	0-0	0-0	1	0	0	n/a
12/1*	W	CHI	4-3	1-2	0-0	0	1	0	n/a
12/8*	L	at BAL	2-2	1-14	0-0	0	0	0	n/a
12/15*	W	PHI	3-3	2-13	0-0	0	0	0	n/a
12/22*	L	at CIN	4-1	0.5-5.5	0-0	0	0	0	n/a
12/29*		DET	4-3	2-10	0-0	1	0	0	n/a
Totalal	10 1		E2 22	11 E 74	0.0		2		-1-

<sup>\*</sup>Denotes Game Started

Totals5-10-1

52-33

## **SACK MASTER**

Bears DE Jared Allen signed with the team in the 2014 offseason after leading the NFL with 128.5 sacks since joining the league in 2004. Allen has reached double-digit sacks in eight of his 10 NFL seasons, including seven straight seasons entering 2014. Since sacks became an official statistic in 1982, Allen's 128.5 sacks are 12th most in the NFL.

#### MOST SACKS IN THE NFL Since 2004

#### Team(s) Gms **Sacks** <u>Yds</u> <u>Player</u> 2. DeMarcus Ware DAL 747.0 3. Robert Mathis IND 147 107.5 747.5 4. John Abraham NYJ-ATL-ARZ 100.0 697.5 146 5. Julius Peppers CAR-CHI 158 99.5 610.5





PRO CAREER: Appeared in 12 games with 1 start during his 2013 rookie season with the Bears, gathering 20.5 tackles including 1 sack and 2.5 TFLs - 1 INT which he returned 24 yards for a touchdown and 1 PBU... With INT on 11/17/2013 vs. BAL, became first Bears rookie defensive lineman to record an interception since DT Jon Norris (10/18/87 vs. NO)... First Bears defensive lineman to have an INT return TD since Michael Haynes (11/14/04 at TEN, 45-yard score).

CAREER TRANSACTIONS: Selected by Oakland in the 7th round (233rd overall) of the 2013 NFL Draft... Signed 4-year contract with Raiders (6/7/13)... Waived by Oakland (8/31/13)... Acquired by Chicago from waivers (9/1/13). SIGNED through 2016

2013 SEASON: Appeared in 12 games for Chicago with 1 start, recording 20.5 tackles - including 1 sack and 2.5 TFLs - 1 INT and 1 PBU... Returned INT 24 yards for first NFL touchdown vs. BAL (11/17)... Made NFL debut vs. NO (10/6)... Made first NFL start (11/10) vs. DET... Recorded first NFL sack at STL (11/24)... Inactive Games 1-4. GAMES PLAYED-STARTED: 12-1

COLLEGE: Played 4 years at Missouri Western State... Racked up school-record 40.5 sacks during collegiate career... Started 50 consecutive games to set a school record... Earned All-American honors following both junior and senior seasons... Started 14 games as a senior totaling 61 tackles (36 solo), 11.5 sacks and seven passes defensed... One of eight finalists for the Gene Upshaw Award, presented to the top lineman in Division II... Named first-team All-MIAA... Earned second-team AP Little-American honors... A second-team Daktronics All-American and a third-team Beyond Sports College Network All-American selection... Played in East-West Shrine Game... As a junior, started 12 games and posted 55 tackles (35), 14.5 sacks, 20 TFLs... First-team Don Hansen All-American selection... Named first-team Daktronics All-American and AP Little-American... Named first-team All-MIAA... Played in 12 games as a sophomore, totaling 10.5 tackles for loss, 8 sacks and 2 INTS... Named second-team All-MIAA... Started all 12 games as a redshirt freshman, posting 47 tackles, 9.5 tackles for loss, 6.5 sacks, 1 fumble recovery, 1 INT and team-high 8 passes defensed... Named the 2009 Mineral Water Bowl Defensive MVP after recording 7 tackles, 2.5 tackles for loss, 1.5 sacks, 1 fumble recovery and 1 interception... Majored in criminal justice.

PERSONAL: Attended University City High School in St. Louis, Mo... A three-sport athlete, participating in football, basketball and track and field... A second-team all-conference selection as a tight end and defensive end... Captained both his high school football and basketball teams as a junior and senior... Earned the Fab-25 Demetrius Johnson football award for defensive line in Missouri and Illinois... An all-metro selection in football and basketball.

	DAVID BASS' NFL STATISTICS																	
REGUI	REGULAR SEASON																	
					1	ackle	S			Inter	cepti	ons		F	umble	s	Mis	SC.
Year	Team	GP	GS	Tot	S	Α	Sk	Yds	No	Yds	Lg	TD	PD	FF	FR	Yds	TFL	STT
2013	Chicago	12	1	20.5	7	10	1.0	9.0	1	24	24t	1	1	0	0	0	2.5	0
ADDIT	IONAL STATS: Tou	chdow	ns 1 -	24-yard	INT	return	vs. B	AL (11/1	7/13).									





PRO CAREER: Enters second year with the Bears and seventh NFL season overall hauling in 205 receptions for 2,231 yards (10.9 ypc) and 14 touchdowns in 92 career games (62 starts)... Set career-highs in receptions (65) and receiving yards (759) while tying a career-high in touchdown receptions (5), in first season with the Bears... 65 receptions in 2013 were second most in Bears single-season history among tight ends, trailing Hall of Famer Mike Ditka's 75 in 1964... One of eight NFL tight ends to total 1,000 receiving yards and 10 TD catches over previous two seasons (2012-13): Vernon Davis, Antonio Gates, Tony Gonzalez, Jimmy Graham, Rob Gronkowski, Greg Olsen and Jason Witten... During the postseason, has played in 2 contests with 1 start, gathering 3 receptions for 27 yards... Appeared in at least 14 contests in all six NFL seasons and all 16 games in four seasons (2008, 2010 and 2012-13).

CAREER TRANSACTIONS: Entered the NFL as a second-round pick (61st overall) by Dallas in the 2008 NFL Draft... Signed a 4-year contract with the Cowboys (7/24/08)... Signed 1-year contract with the New York Giants (3/14/12)... Signed 4-year contract with Chicago (3/12/13). SIGNED through 2016

2013 SEASON: Set career-highs with 65 receptions and 759 receiving yards (11.7 ypc) while tying a career-high with 5 touchdown catches in first season with the Bears... 65 receptions are second most in franchise single-season history among tight ends, trailing Hall of Famer Mike Ditka's 75 in 1964... 759 receiving yards are sixth most in franchise single-season history among tight ends and his 5 TD receptions are tied for sixth most... Caught game-winning 10-yard TD with 10 seconds remaining in Week 2 vs. MIN (9/15)... Established career single-game career-highs in receptions (8) and receiving yards (90) at DET (9/29)... Appeared in all 16 contests, starting each game but Game 6 vs. NYG (10/10). GAMES PLAYED-STARTED: 16-15

PREVIOUS SEASONS: 2012 - Started all 16 games for the Giants, hauling in 55 receptions for 626 receiving yards (11.4 ypc) and 5 TD catches... 5 receptions of 25-plus yards were tied for sixth in the NFL among tight ends. 2011 - Played in 14 games with 7 starts for Dallas... Grabbed 17 catches for 144 yards (8.5 ypc). 2010 - Appeared in all 16 contests for Dallas with 11 starts... Collected 33 receptions for 260 yards (7.9 ypc). 2009 - Started 6 of 14 contests played during the regular season for the Cowboys... Gathered 15 receptions for 159 yards (10.6 ypc)... Missed 2 games: vs. SD (12/13) and at NO (12/19) due to concussion suffered at NYG (12/6)... Appeared in both postseason contests for Dallas, starting 1, hauling in 3 receptions for 27 yards. 2008 - During rookie season in Dallas, appeared in all 16 games with 7 starts, recording 20 receptions for 283 yards (14.2 ypc) with 4 TDs... Made NFL debut at CLE (9/7)... Started first career contest vs. PHI (9/15)... Caught TD pass in 3 consecutive games (at WAS, 11/16; vs. SF, 11/23; at SEA, 11/27) to become third rookie in franchise history to accomplish the feat, joining Bob Hayes (1965) and Antonio Bryant (2002).

COLLEGE: Finished his Texas A&M career with 105 receptions, 1,246 receiving yards and 10 touchdowns... His 105 receptions tied the school career record for TEs with Rod Bernstine (1983-86) and his receiving yardage total set an Aggie tight end career record... Holds school record with at least 1 reception in 29 consecutive games... Lettered twice for the Texas A&M basketball team, appearing in 26 games as a reserve forward during the 2005-06 season... Communications major.

PERSONAL: Attended Alief High School in Taylor, Texas, where he was a 3-year starter at TE.. Consensus prep All-America selection, a 2-time all-district and all-greater Houston choice... Earned first-team Class 5A all-state honors from the Texas Sports Writers Association as a senior in 2004... Also played basketball, picking up all-greater Houston accolades in 2004-05 as a senior... Older brother, Michael, plays defense for the Seattle Seahawks... Married to the former Siggi Walker, the couple has a daughter.



		WAR	11-1-1	.US B		=111.5	MEL	_ STATI	51165
REGUL	AR SEASON								
Year	Team	GP-GS	Rec	Yds	Avg	Lg	TD		
2008	Dallas	16-7	20	283	14.2	37	4		
2009	Dallas	14-6	15	159	10.6	21	0		
2010	Dallas	16-11	33	260	7.9	32	0		
2011	Dallas	14-7	17	144	8.5	15	0		
2012	N.Y. Giants	16-16	55	626	11.4	33t	5		
2013	Chicago	16-15	65	759	11.7	43	5		
	hala	92-62	205	2.231	10.9	43	14		
	ONAL STATS: Kic							ies - 1: 2010	(1).
POSTS	ONAL STATS: Kic Eason	koff Return	is - 1 for	13: 2012	(1 for 13).	Fumble	recover		(1).
ADDITI POSTS Year	ONAL STATS: Kic EASON Team	koff Return	s - 1 for	13: 2012 Yds	(1 for 13).	Fumble Lg	recover	STT	(1).
ADDITI POSTS Year	ONAL STATS: Kic Eason	koff Return	is - 1 for	13: 2012	(1 for 13).	Fumble	recover		(1).
POSTS Year 2009	ONAL STATS: Kic EASON Team	GP-GS 2-1	Rec	13: 2012 Yds	(1 for 13).	Fumble Lg	recover	STT	(1).
POSTS Year 2009	ONAL STATS: Kic EASON Team Dallas	GP-GS 2-1	Rec 3	13: 2012 Yds	(1 for 13).	Fumble Lg	TD 0	STT	(1).
POSTS Year 2009 SEASO	ONAL STATS: Kic EASON Team Dallas N / CAREER / PL	GP-GS 2-1 AYOFF HIGH	Rec 3 S	13: 2012 Yds 27	(1 for 13).  Avg 9.0	Fumble Lg 17	TD 0	<b>STT</b> 0	
POSTS Year 2009 SEASO	ONAL STATS: Kic EASON Team Dallas N / CAREER / PL	GP-GS 2-1 AYOFF HIGH 20	Rec 3 S 13 at DET (9	Yds 27	(1 for 13). <b>Avg</b> 9.0	Lg 17 Care	TD 0	<b>STT</b> 0	Playoff
POSTS Year 2009 SEASO Recept Receiv	ONAL STATS: Kic EASON Team Dallas N / CAREER / PL clons	GP-GS 2-1  AYOFF HIGH 20	Rec 3 S 13 at DET (S	Yds 27 (/29)	(1 for 13).  Avg 9.0	Lg 17 Cared Same	TD 0	<b>STT</b> 0	Playoff 3, at MIN (1/17/10)

#### MARTELLUS BENNETT'S GAME-BY-GAME OFFENSIVE STATS 32-30 Regular Season Starting Record (1-0 Postseason Record)

2008 D	ALLAS (	COWBOYS					
Date	W/L	Opp.	Rec	Yds	Avg	Long	TD
9/7	W	at CLE	0	0	-	-	0
9/15*	W	PHI	1	20	20.0	20	0
9/21	W	at GB	1	37	37.0	37	0
9/28*	L	WAS	1	0	0.0	0	0
10/5*	W	CIN	0	0	-	-	0
10/12	L	at ARZ	0	0	-	-	0
10/19	L	at STL	2	67	33.5	34t	1
10/26	W	TB	3	21	7.0	10	0
11/2	L	at NYG	3	36	12.0	24	0
11/16*	W	at WAS	1	25	25.0	25t	1
11/23	W	SF	1	1	1.0	1t	1
11/27	W	SEA	2	35	17.5	19	1
12/7*	L	at PIT	2	19	9.5	13	0
12/14*	W	NYG	1	8	8.0	8	0
12/20	L	BAL	0	0	-	-	0
12/28*	L	at PHI	2	14	7.0	8	0
Totals	4-3		20	283	14.2	37	4
2009 D	ALLAS (	COWBOYS					
Date	W/L	Opp.	Rec	Yds	Avg	Long	TD
	W/L W	Opp. at TB	Rec 1	<b>Yds</b> 13	Avg 13.0	Long 13	<b>TD</b> 0
9/13							
9/13 9/20	W	at TB	1	13	13.0	13	0
9/13 9/20 9/28	W	at TB NYG	1	13 11	13.0 11.0	13 11	0
9/13 9/20 9/28 10/4*	W L W	at TB NYG CAR	1 1 1	13 11 3	13.0 11.0 3.0	13 11 3	0 0 0
9/13 9/20 9/28 10/4* 10/11	W L W L	at TB NYG CAR at DEN	1 1 1	13 11 3 13	13.0 11.0 3.0 13.0	13 11 3 13	0 0 0
9/13 9/20 9/28 10/4* 10/11 10/25*	W L W L	at TB NYG CAR at DEN at KC	1 1 1 1 0	13 11 3 13 0	13.0 11.0 3.0 13.0	13 11 3 13	0 0 0 0
9/13 9/20 9/28 10/4* 10/11 10/25* 11/1*	W L W L W	at TB NYG CAR at DEN at KC ATL	1 1 1 1 0 3	13 11 3 13 0 32	13.0 11.0 3.0 13.0 - 10.7	13 11 3 13 -	0 0 0 0
9/13 9/20 9/28 10/4* 10/11 10/25* 11/1*	W L W L W	at TB NYG CAR at DEN at KC ATL SEA	1 1 1 0 3 2	13 11 3 13 0 32 18	13.0 11.0 3.0 13.0 - 10.7 9.0	13 11 3 13 - 15 13	0 0 0 0 0 0
9/13 9/20 9/28 10/4* 10/11 10/25* 11/1* 11/8*	W L W L W W	at TB NYG CAR at DEN at KC ATL SEA at PHI	1 1 1 0 3 2	13 11 3 13 0 32 18 0	13.0 11.0 3.0 13.0 - 10.7 9.0	13 11 3 13 - 15 13	0 0 0 0 0 0
9/13 9/20 9/28 10/4* 10/11 10/25* 11/1* 11/8* 11/15 11/22	W L W L W W W	at TB NYG CAR at DEN at KC ATL SEA at PHI at GB	1 1 1 0 3 2 0	13 11 3 13 0 32 18 0	13.0 11.0 3.0 13.0 - 10.7 9.0 -	13 11 3 13 - 15 13 -	0 0 0 0 0 0
9/13 9/20 9/28 10/4* 10/11 10/25* 11/1* 11/8* 11/15 11/22	W L W L W W W	at TB NYG CAR at DEN at KC ATL SEA at PHI at GB WAS	1 1 1 0 3 2 0 1 3	13 11 3 13 0 32 18 0 6 43	13.0 11.0 3.0 13.0 - 10.7 9.0 - 6.0 14.3	13 11 3 13 - 15 13 - 6 21	0 0 0 0 0 0 0
9/13 9/20 9/28 10/4* 10/11 10/25* 11/18 11/8* 11/22 11/26 12/6*	W L W L W W W W	at TB NYG CAR at DEN at KC ATL SEA at PHI at GB WAS OAK	1 1 1 0 3 2 0 1 3 0 2	13 11 3 13 0 32 18 0 6 43 0	13.0 11.0 3.0 13.0 - 10.7 9.0 - 6.0 14.3	13 11 3 13 - 15 13 - 6 21 -	0 0 0 0 0 0 0 0 0 0 0
9/13 9/20 9/28 10/4* 10/11 10/25* 11/18 11/8* 11/22 11/26 12/6* 12/13	W L W L W W W L W	at TB NYG CAR at DEN at KC ATL SEA at PHI at GB WAS OAK at NYG	1 1 1 0 3 2 0 1 3 0 2 I	13 11 3 13 0 32 18 0 6 43 0 20	13.0 11.0 3.0 13.0 - 10.7 9.0 - 6.0 14.3 -	13 11 3 13 - 15 13 - 6 21 - 18	0 0 0 0 0 0 0 0 0 0 0
9/13 9/20 9/28 10/4* 10/11 10/25* 11/1* 11/8* 11/15 11/22 11/26 12/6* 12/13 12/19	W L W L W W W L W	at TB NYG CAR at DEN at KC ATL SEA at PHI at GB WAS OAK at NYG vs. SD	1 1 1 0 3 2 0 1 3 0 2 I	13 11 3 13 0 32 18 0 6 43 0 20	13.0 11.0 3.0 13.0 - 10.7 9.0 - 6.0 14.3 - 10.0 OUE TO IN:	13 11 3 13 - 15 13 - 6 21 - 18	0 0 0 0 0 0 0 0 0 0 0
9/13 9/20 9/28 10/4* 10/11 10/25* 11/18* 11/15 11/22 11/26 12/6* 12/13 12/19 12/27	W L W W W W L W W	at TB NYG CAR at DEN at KC ATL SEA at PHI at GB WAS OAK at NYG vs. SD at NO	1 1 1 0 3 2 0 1 3 0 2 IN	13 11 3 13 0 32 18 0 6 43 0 20 ACTIVE [	13.0 11.0 3.0 13.0 - 10.7 9.0 - 6.0 14.3 - 10.0 DUE TO IN:	13 11 3 13 - 15 13 - 6 21 - 18	0 0 0 0 0 0 0 0 0 0 0 0 0 0 0 0 0 0 0 0
Date 9/13 9/20 9/28 10/4* 10/11 10/25* 11/18* 11/15 11/22 11/26 12/6* 12/13 12/19 12/27 1/3* Totals	W L W W W W L W W L	at TB NYG CAR at DEN at KC ATL SEA at PHI at GB WAS OAK at NYG vs. SD at NO at WAS	1 1 1 0 3 2 0 1 3 0 2 IN IN	13 11 3 13 0 32 18 0 6 43 0 20 ACTIVE [	13.0 11.0 3.0 13.0 - 10.7 9.0 - 6.0 14.3 - 10.0 DUE TO IN:	13 11 3 13 - 15 13 - 6 21 - 18 JURY	0 0 0 0 0 0 0 0 0 0 0
9/13 9/20 9/28 10/4* 10/11 10/25* 11/1* 11/8* 11/15 11/22 11/26 12/6* 12/13 12/19 12/27 1/3*	W L W W W L L W W W 4-2	at TB NYG CAR at DEN at KC ATL SEA at PHI at GB WAS OAK at NYG vs. SD at NO at WAS	1 1 1 0 3 2 0 1 3 0 2 IN IN 0	13 11 3 13 0 32 18 0 6 43 0 20 ACTIVE [	13.0 11.0 3.0 13.0 - 10.7 9.0 - 6.0 14.3 - 10.0 DUE TO IN:	13 11 3 13 - 15 13 - 6 21 - 18 JURY	0 0 0 0 0 0 0 0 0 0 0 0 0 0 0 0 0 0 0 0
9/13 9/20 9/28 10/4* 10/11 10/25* 11/1* 11/8* 11/15 11/26 12/6* 12/13 12/19 12/27 1/3* Totals	W L W W W L L W W W 4-2	at TB NYG CAR at DEN at KC ATL SEA at PHI at GB WAS OAK at NYG vs. SD at NO at WAS	1 1 1 0 3 2 0 1 3 0 2 IN IN 0	13 11 3 13 0 32 18 0 6 43 0 20 ACTIVE [	13.0 11.0 3.0 13.0 - 10.7 9.0 - 6.0 14.3 - 10.0 DUE TO IN:	13 11 3 13 - 15 13 - 6 21 - 18 JURY	0 0 0 0 0 0 0 0 0 0 0 0 0 0 0 0 0 0 0 0

2010 DA	ALLAS (	COWBOYS					
Date	W/L	Opp.	Rec	Yds	Avg	Long	TD
9/12*	L	at WAS	1	7	7.0	7	0
9/19*	L	CHI	7	45	6.4	16	0
9/26*	W	at HOU	3	26	8.7	14	0
10/10	L	TEN	2	19	9.5	- 11	0
10/17*	L	at MIN	0	0	-	-	0
10/25*	L	NYG	1	5	5.0	5	0
10/31	L	JAX	0	0	-	-	0
11/7	L	at GB	3	20	6.7	15	0
11/14	W	at NYG	1	32	32.0	32	0
11/21*	W	DET	0	0	-	-	0
11/25*	L	NO	2	17	8.5	9	0
12/5*	W	at IND	3	24	8.0	- 11	0
12/12*	L	PHI	4	30	7.5	- 11	0
12/19	W	WAS	1	2	2.0	2	0
12/25*	L	at ARZ	3	22	7.3	15	0
1/2*	W	at PHI	2	- 11	5.5	- 11	0
Totals	4-7		33	260	7.9	32	0
		OWBOYS	_				
Date	W/L	Орр.	Rec	Yds	Avg	Long	TD
<b>Date</b> 9/18	W/L W	Opp. at SF	0	0	-	-	0
<b>Date</b> 9/18 9/26*	W/L W W	Opp. at SF WAS	0	0	6.0	6	0
9/18 9/26* 10/2	W/L W W L	Opp. at SF WAS DET	0 1 2	0 6 22	6.0 11.0	6 15	0 0 0
9/18 9/26* 10/2 10/16	W/L W W L	Opp. at SF WAS DET at NE	0 1 2 2	0 6 22 13	6.0 11.0 6.5	6 15 8	0 0 0
9/18 9/26* 10/2 10/16 10/23*	W/L W W L L	Opp. at SF WAS DET at NE STL	0 1 2 2 0	0 6 22 13 0	6.0 11.0 6.5	6 15 8	0 0 0 0
9/18 9/26* 10/2 10/16 10/23* 10/30*	W/L W U L U U	Opp. at SF WAS DET at NE STL at PHI	0 1 2 2 0 0	0 6 22 13 0	6.0 11.0 6.5	6 15 8	0 0 0 0
9/18 9/26* 10/2 10/16 10/23* 10/30* 11/6	W/L W U L U W L	Opp. at SF WAS DET at NE STL at PHI SEA	0 1 2 2 0 0	0 6 22 13 0 0	6.0 11.0 6.5 -	6 15 8	0 0 0 0 0
9/18 9/26* 10/2 10/16 10/23* 10/30* 11/6 11/13	W/L W W L L W L W	Opp. at SF WAS DET at NE STL at PHI SEA BUF	0 1 2 2 0 0 0	0 6 22 13 0 0	6.0 11.0 6.5 - - 8.0	6 15 8 - - 8	0 0 0 0 0 0
9/18 9/26* 10/2 10/16 10/23* 10/30* 11/6 11/13 11/20*	W/L W W L L W L W	opp. at SF WAS DET at NE STL at PHI SEA BUF at WAS	0 1 2 2 0 0 0 1 3	0 6 22 13 0 0 0 8 31	6.0 11.0 6.5 - - 8.0 10.3	6 15 8 - - 8 14	0 0 0 0 0 0
9/18 9/26* 10/2 10/16 10/23* 10/30* 11/6 11/13 11/20* 11/24	W/L W W L L W L W W W	opp. at SF WAS DET at NE STL at PHI SEA BUF at WAS MIA	0 1 2 2 0 0 0 1 3	0 6 22 13 0 0 0 8 31 8	6.0 11.0 6.5 - - 8.0 10.3 8.0	6 15 8 - - 8 14 8	0 0 0 0 0 0 0
9/18 9/26* 10/2 10/16 10/23* 10/30* 11/6 11/13 11/20* 11/24 12/4*	W/L W W L L W L W W W W	opp. at SF WAS DET at NE STL at PHI SEA BUF at WAS MIA at ARZ	0 1 2 2 0 0 0 0 1 3	0 6 22 13 0 0 0 8 31 8	6.0 11.0 6.5 - - 8.0 10.3 8.0	6 15 8 - - 8 14 8	0 0 0 0 0 0 0
9/18 9/26* 10/2 10/16 10/23* 10/30* 11/6 11/13 11/20* 11/24 12/4* 12/17*	W/L W W L L W L W W W W	opp. at SF WAS DET at NE STL at PHI SEA BUF at WAS MIA at ARZ at TB	0 1 2 2 0 0 0 1 3 1	0 6 22 13 0 0 0 8 31 8 0	6.0 11.0 6.5 - - 8.0 10.3 8.0 - 7.7	6 15 8 - - 8 14 8	0 0 0 0 0 0 0 0
9/18 9/26* 10/2 10/16 10/23* 10/30* 11/6 11/13 11/20* 11/24 12/4* 12/17* 12/24*	W/L W U L W W W W W W W L W L	opp. at SF WAS DET at NE STL at PHI SEA BUF at WAS MIA at ARZ at TB PHI	0 1 2 2 0 0 0 1 3 1 0 3 3	0 6 22 13 0 0 0 8 31 8 0 23 28	6.0 11.0 6.5 - - 8.0 10.3 8.0 - 7.7 9.3	6 15 8 - - 8 14 8 - 11 14	0 0 0 0 0 0 0 0
9/18 9/26* 10/2 10/16 10/23* 10/30* 11/6 11/13 11/20* 11/24 12/4* 12/17* 12/24* 1/1	W/L W L L W W W W W L L L L W L L L W L L L L L W L	opp. at SF WAS DET at NE STL at PHI SEA BUF at WAS MIA at ARZ at TB	0 1 2 2 0 0 0 1 3 1 0 3 3	0 6 22 13 0 0 0 8 31 8 0 23 28	6.0 11.0 6.5 - - 8.0 10.3 8.0 - 7.7 9.3 5.0	6 15 8 - - 8 14 8 - 11 14 5	0 0 0 0 0 0 0 0 0 0 0 0 0 0 0 0 0 0 0 0
9/18 9/26* 10/2 10/16 10/23* 10/30* 11/6 11/13 11/20* 11/24 12/4* 12/17* 12/24*	W/L W U L W W W W W W W L W L	opp. at SF WAS DET at NE STL at PHI SEA BUF at WAS MIA at ARZ at TB PHI	0 1 2 2 0 0 0 1 3 1 0 3 3	0 6 22 13 0 0 0 8 31 8 0 23 28	6.0 11.0 6.5 - - 8.0 10.3 8.0 - 7.7 9.3	6 15 8 - - 8 14 8 - 11 14	0 0 0 0 0 0 0 0

Totals 1-0



2012 NI	EW YOR	K GIANTS						2013 CH	IICAGO	BEARS	
Date	W/L	Opp.	Rec	Yds	Avg	Long	TD	Date	W/L	Opp.	
9/5*	L	DAL	4	40	10.0	12	1	9/15*	W	MIN	
9/16*	W	TB	5	72	14.4	33t	1	9/8*	W	CIN	
9/20*	W	at CAR	6	73	12.2	29	1	10/20*	L	at WAS	
9/30*	L	at PHI	1	2	2.0	2	0	11/24*	L	at STL	
10/7*	W	CLE	3	30	10.0	17	0	9/22*	W	at PIT	
10/14*	W	at SF	1	9	9.0	9	0	9/29*	L	at DET	
10/21*	W	WAS	5	79	15.8	31	0	10/6*	L	NO	
10/28*	W	at DAL	4	29	7.3	12	0	10/10	W	NYG	
11/4*	L	PIT	3	40	13.3	33	0	11/4*	W	at GB	
11/11*	L	at CIN	4	37	9.3	13	0	11/10*	L	DET	
11/25*	W	GB	3	44	14.7	17	0	11/17*	W	BAL	
12/3*	L	at WAS	5	82	16.4	28	1	12/1*	L	at MIN	
12/9*	W	NO	5	32	6.4	11	1	12/9*	W	DAL	
12/16*	L	at ATL	1	15	15.0	15	0	12/15*	W	at CLE	
12/23*	L	at BAL	4	27	6.8	11	0	12/22*	L	at PHI	
12/30*	W	PHI	1	15	15.0	15	0	12/29*	L	GB	
Totale	9.7		55	626	11.4	33+	5	Totale	7-8		

2013 CH	IICAGO	BEARS					
Date	W/L	Opp.	Rec	Yds	Avg	Long	TD
9/15*	W	MIN	7	76	10.9	23	2
9/8*	W	CIN	3	49	16.3	30	1
10/20*	L	at WAS	1	7	7.0	7t	1
11/24*	L	at STL	4	62	15.5	37	1
9/22*	W	at PIT	2	10	5.0	7	0
9/29*	L	at DET	8	90	11.3	30	0
10/6*	L	NO	5	56	11.2	18	0
10/10	W	NYG	6	68	11.3	16	0
11/4*	W	at GB	4	36	9.0	27	0
11/10*	L	DET	4	29	7.3	13	0
11/17*	W	BAL	2	48	24.0	43	0
12/1*	L	at MIN	2	14	7.0	9	0
12/9*	W	DAL	5	43	8.6	15	0
12/15*	W	at CLE	6	71	11.8	23	0
12/22*	L	at PHI	5	85	17.0	30	0
12/29*	L	GB	1	15	15.0	15	0
Totals	7-8		65	759	11.7	43	5

<sup>\*</sup>Denotes Game Started

#### CHICAGO REARS FREE AGENT SIGNINGS

LH	ILAUU	BEARS FREE	AGENI	SIGNINGS	
		Taylor Boggs, C	NYJ	Armanti Edwards, WR/KR	CLE
Name, Pos	From	Zack Bowman, CB	CHI	Tony Fiammetta, FB	CHI
Kahlil Bell, RB	CHI	Eben Briton, G	JAX	Roberto Garza, C	CHI
Michael Bush, RB	OAK	Jermon Bushrod, T	NO	Robbie Gould, K	СНІ
Jason Campbell, QB	OAK	Nate Collins, DT	CHI	Kelvin Hayden, CB	CHI
Nate Collins, DT	JAX	Sedrick Ellis, DT	NO	Lamarr Houston, DE	OAK
Blake Costanzo, LB	SF	Tony Fiammetta, FB	NE	Israel Idonije, DE	DET
Kellen Davis, TE	CHI	Kelvin Hayden, CB	CHI	M.D. Jennings, S	GB
Kelvin Hayden, CB	ATL	Jerrell Jackson, WR	JAX	Tim Jennings, CB	CHI
Geno Hayes, LB	TB	Steve Maneri, TE	KC	Austen Lane, DE	DET
Israel Idonije, DE	CHI	Turk McBride, DE	NO	Jeron Mastrud, TE	OAK
Tim Jennings, CB	CHI	Josh McCown, QB	CHI	Danny McCray, S	DAL
John McCargo, DT	TB	Henry Melton, DT	CHI	Sherrick McManis, CB	CHI
Josh McCown, QB	CHI	Kyle Moore, DE	BUF	Josh Morgan, WR	WAS
Cheta Ozougwu, DE	HOU	Jonathan Scott, T	CHI	Ryan Mundy, S	NYG
DeMario Pressley, DT	CAR	Matt Slauson, G	NYJ	Matthew Mulligan, TE	NE
Chilo Rachal, OG	SF	D.J. Williams, LB	DEN	Michael Ola, T/G	MIA
Craig Steltz, S	CHI	Tom Zbikowski, S	IND	Fendi Onobun, TE	CHI
Devin Thomas, WR	NYG			Trevor Scott, DE	TB
Donovan Warren, CB	DET	2014		Jordan Senn, LB	CAR
Eric Weems, KR/WR	ATL	Name, Pos	From	Matt Slauson, G	CHI
Jonathan Wilhite, CB	DEN	Jared Allen, DE	MIN	Michael Spurlock, WR/KR	DET
		Josh Bellamy, WR	WAS	Craig Steltz, S	CHI
		Eben Britton, T	CHI	Charles Tillman, CB	CHI
Name, Pos	From	Jimmy Clausen, QB	CAR	D.J. Williams, LB	СНІ
Devin Aromashodu, WR	MIN	Nate Collins, DT	СНІ	Adrian Wilson, S	NE
Armando Allen, RB	CHI	Jay Cutler, QB	CHI	Willie Young, DE	DET
James Anderson, LB	CAR	Brian de la Puente, C	NO		
Martellus Bennett. TE	NYG	Shaun Draughn, RB	IND		





PRO CAREER: Made NFL regular season debut in 2013 with Chicago, appearing in 1 contest (at WAS 10/20)... Entered NFL as an undrafted free agent with the Jets in 2011, spending his rookie season on IR.

CAREER TRANSACTIONS: Signed as an undrafted free agent with the New York Jets (7/28/11)... Cut by the Jets (4/12/12)... Signed by the Chicago Bears (4/9/13)... Re-signed by Chicago (2/24/14). SIGNED THROUGH 2014

2013 SEASON: Saw action in 1 contest (at WAS 10/20)... Active but did not play in other 15 games.

PREVIOUS SEASONS: 2011 - Was placed on IR prior to the start of the season by the Jets.

COLLEGE: Was as an American Football Coaches Association (AFCA) first-team All-American following his senior season in 2010... Was previously selected to the Daktronics Super Region 4 first-team and was named Great Northwest Athletic Conference offensive lineman-of-the-year... Was a three-time all-GNAC first team selection... In 2010, led the blocking for HSU's running game, which accumulated a GNAC best 2,239 yards... Also anchored a unit that ranked 5th overall among NCAA Division II programs for least quarterback sacks allowed, surrendering only 8 in 11 games... Was ranked No. 13 among all centers in all divisions nationwide in ESPN's preseason NFL draft rankings... Boggs has twice been honored as a Strength and Conditioning All-American.

PERSONAL: Attended Upland (CA) High School where he was a first-team all-conference offensive lineman.

#### TAYLOR BOGGS' NFL STATISTICS

REGULAR SEASON

GAMES PLAYED-STARTED - 1-0: 2011 NYJ (0-0); 2012 NYJ (0-0); 2013 CHI (1-0)

### CONTRACT EXPIRATION

- 2014 Bellamy, Boggs, Briggs, Britton, Brown, Clausen, Collins, Conte, de la Puente, Draughn, Edwards, Franklin, Frey, Garza, Hayden, M.D. Jennings, Lane, J. Long, McCray, McManis, Miller, Morgan, Mulligan, Paea, Palmer, Rosario, Scott, Senn, Spurlock, Steltz, Tillman, Weems, D.J. Williams
- 2015 Fiammetta, Ford, Forte, Hartson, Hurst, Jeffery, Mastrud, Mundy, Ratliff, Robertson, Toliver, Way, C. Williams, A. Wilson, C.J. Wilson
- 2016 Bass, Bennett, Booth, Bostic, Dunbar, Dunn, Greene, Groy, Jones, Lattimore, Louis-Jean, Lynch, McClellin, Merrell, Mills, Ola, O'Neill, Pegues, Perry, Purdy, Rempel, Trice, Washington, M. Wilson, Young
- 2017 Allen, Bushrod, Carey, Fales, Ferguson, Gould, T. Jennings, Leno, K. Long, Marshall, O'Donnell, Slauson, Sutton, Vereen
- 2018 Fuller, Houston
- 2020 Cutler





PRO CAREER: Started 9-of-16 games during 2013 rookie season, ranking fifth on the team with 76.5 tackles - including 2 sacks and 4.5 TFLs - 1 INT and 1 fumble recovery, adding 3 special teams tackles... With INT vs. BAL (11/17/13), became first Bears rookie linebacker to record an interception since Lance Briggs (12/7/03) at GB... First Bears rookie linebacker to record multiple sacks in his first season since Brian Urlacher had 8 in 2000... Joins Urlacher as the only Bears rookie linebacker to record a sack, interception and opponent fumble recovery in his first season with the team since sacks were first recorded in 1982... Started 9-of-last-10 games during rookie season at MLB.

CAREER TRANSACTIONS: Entered the NFL as a second-round pick (50th overall) by Chicago in the 2013 NFL Draft... Signed a 4-year contract with the Bears (5/9/13). SIGNED through 2016

2013 SEASON: Appeared in all 16 games during rookie season, starting 9 at MLB, collecting 76.5 tackles - including 2 sacks and 4.5 TFLs - 1 INT and 1 fumble recovery... Ranked fifth on the team in tackles... Also had 3 special teams stops... Made NFL debut vs. CIN (9/8)... Made first career start at MLB on 10/20 at WAS... Recorded first career INT vs. BAL (11/17)... Recorded first career sack at MIN (12/1), collecting 2 sacks in the contest... Started Games 7-15 at MLB. GAMES PLAYED-STARTED: 16-9

COLLEGE CAREER: Appeared in 51 games, making 32 starts in four seasons (2009-12) at Florida, finishing career with 237 total tackles, and had 19.0 TFLs, 7.5 sacks, 7 PBUs, 5 INTs and 2 FFs... Started all 13 games at middle linebacker as a senior ranking third on the team with 68 tackles and fifth with 6.5 TFLs for a total of 23 yards for loss... Also tied for second on the team with 3.0 sacks and tied for fourth in interceptions (2) and third in quarterback hurries (4) while being named to Coaches' All-SEC Second Team on defense in final year at UF... Started all 13 games at MLB as a junior leading Gators with 94 tackles and finished tied for second with 10.0 TFLs for a total of 57 yards for loss... Added 3.0 sacks, 2 PBUs, 2 0B hurries and 1 FF as a junior... Appeared in all 13 games as a sophomore, starting 6, gathering 57 tackles (36 solo) and 3 INTs... Led all UF freshmen with 18 total tackles, including 14 solo.

PERSONAL: Selected to the U.S. Army All-American Bowl after playing high school football at Palm Beach Central under coach Rodney Harris... Ranked as the fifth-best inside linebacker prospect according to Rivals.com, selecting UF over Miami, LSU, FSU and Clemson... Member of the ESPNU Top 150... All-state selection for Florida Class-6A... Father, Jon Bostic, was a defensive back for the Detroit Lions, playing in a total of 29 games from 1985-87.

JONATHAN BOSTIC'S CAREER STATISTICS  Tackles Interceptions Fumbles Misc.																			
Year	Team	GP	GS	Tot				Yds	No										
2013	Chicago	<b>GP</b> 16	9	76.5	46	24	2.0	9.0	1	0	0	0	0	0	1	0	4	1.5	3
SEAS	ON / CAREER /	PLAYOFF H	IIGHS																
			2013					(	Career					Pla	yoff				
Tackl	es		. 12, at	MIN (1:	2/1)				Same					Noı	ne				
Solos			. 7, tw	times					Same					Noı	ne				
Tackl	es For Loss		. 1, fou	r times					Same					Noı	ne				
Interd	eptions		. 1, vs.	BAL (11	/17)				Same					Noı	ne				
Sacks	· •		2 at	MIN (12	/1)				Same					No	ne ne				



PRO CAREER: Seven-time Pro Bowler (2005-11) has recorded 1.501 tackles, 93 TFLs, 15 INTs, 15 sacks, 18 forced fumbles, 7 fumble recoveries and 6 defensive TDs in 11 seasons (2003-13) as a member of the Bears... 6 defensive TDs are third most in franchise history (trailing Charles Tillman, 9, and Mike Brown, 7), and 5 INT return TDs are second most (behind Tillman's 8)... His 5 interception return TDs are tied with Jack Pardee for third most in NFL history among linebackers (trailing Hall of Famer Bobby Bell and Derrick Brooks)... One of nine players in franchise history to be voted to 7 Pro Bowls... Just the fourth LB in franchise history to be selected to 7 straight Pro Bowls, joining Hall of Famers Dick Butkus, Bill George and Mike Singletary... 1,501 career tackles are second most in franchise history since 1971 when tackles were officially recorded for the first time, trailing Brian Urlacher's 1,779... Has led the team in tackles five times: 2004, 2008, 2009, 2011 and 2012 and finished second four times: 2005, 2006, 2007 and 2010... Has started 162-of-165 career games played... Collected 100-plus tackles for nine straight seasons from 2004-12... He and Urlacher were the first Bears LBs to be selected to consecutive Pro Bowls together (2005 and 2006) since Wilber Marshall and Mike Singletary in 1987 and 1988... According to STATS, leads NFL in stuffs - a tackle of a rusher for negative yards - over the past 11 seasons with 81... Became first linebacker in NFL history to return an interception for a score in each of his first 3 campaigns... Has 57 tackles including 4 TFLs, 1 INT and 2 PBUs in 6 career postseason starts.

HONORS AND AWARDS: 2011 - Pro Bowl; NFC Defensive Player of the Week (10/23). 2010 - Pro Bowl. 2009 - Pro Bowl; second-team All-Pro (AP); NFC Defensive Player of the Week (9/27). 2008 - Pro Bowl. 2007 - Pro Bowl. 2006 - Pro Bowl; second-team All-Pro (AP); All-Pro (The Sporting News, Sports Illustrated); All-NFC (Pro Football Weekly); 2005 - Pro Bowl; first-team All-Pro (AP).

CAREER TRANSACTIONS: Entered NFL as a third-round selection (68th overall) by Chicago in the 2003 NFL Draft... Signed contract with Bears (7/25/03)... Designated with the team's franchise tag for 2007 season... Signed 6-year contract with Chicago (3/7/08)... Signed 1-year extension with Bears (4/11/12). SIGNED through 2014

2013 SEASON: Started all 9 games played, ranking fourth on the team with 87 tackles - including a career-high 3 sacks and a team-high 10 TFLs - 5 PBUs and 2 FFs... Tied for seventh in the NFL with 10 "stuffs" - a tackle of a rusher for negative yards - according to STATS... Led the Bears in tackles in games 1 and 4-5... Started games 1-7 and 15-16 at WLB... Missed games 8-14 due to shoulder injury. GAMES PLAYED-STARTED: 9-9

PREVIOUS SEASONS: 2012 - Paced the Bears in tackles (128) and TFLs (9), starting all 16 contests... Ranked third on Bears in PBUs (10)... Registered 2 forced fumbles, 2 INTs and 3 PBUs... Returned both INTs for TDs, becoming second linebacker in franchise history with two INT return TDs in a single season (Bones Weatherly, 2 in 1950)... Along with CB Charles Tillman became first teammates in NFL history to each have interception return touchdowns in back-to-back games (Weeks 4-5; Briggs 74 yards at DAL and 36 yards at JAX; Tillman 25 yards at DAL and 36 yards at JAX). 2011 - Paced the Bears in tackles (147) while starting all 16 contests... Registered 8 TFLs, 2 forced fumbles, 1 INT and 3 PBUs. 2010 - Ranked second on the team in tackles (121) and TFLs (7), starting all 15 regular season games... He played and started both playoff contests... Tallied 2.0 sacks, 2 INTs, 7 PBUs, 2 FFs and 1 FR... Led the team with 16 tackles (10 solo) in the postseason, including 1 INT. 2009 - Started all 15 games he appeared in, leading the Bears in tackles (147)... Posted a career-high 2.5 sacks to go along with 2 PBUs, 1 INT and 7 TFLs. 2008 - Paced the Bears in tackles (136) and fumble recoveries (2), starting all 16 games at WLB... Tied for second on the team and second among all NFL linebackers with a career-high 3 INTs... Returned a fumble 21 yards for a TD at IND (9/7)... Finished second on Chicago in PBUs (7)... Tallied 0.5 sack, 1 FF, 2 FRs and 9 TFLs...



Collected first multi-INT game of his career at STL (11/23). 2007 - Led Chicago with 10 TFLs... Ranked second on the Bears in tackles (140) while posting 2 forced fumbles and 2 sacks... Finished the season tied for second in the NFL with 12.5 stuffs, according to STATS, Inc... Also added 4 OB hits, 1 PBU and 1 FR. 2006 - Started all 16 games for 3rd straight season while finishing 2nd on team with career-high 176 tackles... Also finished 2nd on roster with 10 TFLs (tying a career high), and 9 PBUs... Led team in postseason with 32 tackles and 3 TFLs; added 2 PBUs. 2005 - Ranked 2nd on Bears with 170 tackles, 2 sacks, 2 INT, 13 PBUs, 3 FFs and 2 FRs while starting all 16 games. 2004 - Started 16 games at WLB, moving from SLB in the off-season, and became first Bears player other than Urlacher to lead team in tackles since Barry Minter in 1999... Named Pro Bowl second-alternate at OLB after recording 168 tackles including 10 TFLs and 0.5 sack and INT return TD... Led team in tackles in 8 games... Scored 2nd career TD on 38-yard INT return at DET (12/26); combined with Mike Green on his first career sack. 2003 - Played all 16 games as a rookie for Chicago, becoming a starter at SLB for final 13 contests and tying for 4th on Chicago with 81 tackles... Added an INT return for a TD, 5 PBUs and 4 TFLs.

COLLEGE: Three-time first-team all-Pac-10 selection at LB at Arizona (1999-2002)... Switched positions from FB to LB during the spring following his freshman season... Led Wildcats in tackles each of his three seasons on defense... Concluded career with 308 tackles (205 solos), 10.5 sacks, 36 TFLs, 3 INTs, 10 PBUs, 5 forced fumbles and 4 fumble recoveries in 33 games at SLB... Named team's Defensive Most Valuable Player as a senior.

PERSONAL: Three-year letterman at Elk Grove High School in Sacramento, CA, as a LB, RB, S, K, kickoff and punt returner... Named Sacramento Bee Player-of-the-Year as a senior with 100 tackles, including 5 sacks... Two-year track letterman in the 200-meters, 4x100 relay and shot put... Born Lance Marell Briggs to Raymond and Brenda Briggs... Sister, Tranae, played volleyball at Sacramento State, South Florida and Florida State... Cousin, Tamika Dennis, played volleyball at Arizona... Participated in ESPN: The Weekend at Disney's Wide World of Sports during the 2006 off-season.

LANCE BRIGGS' NFL STATISTICS																		
REGUL	AR SEASON																	
					T	ackle	s			Inter	rcepti	ons		Fu	ımble	s	Mis	sc.
Year	Team	GP	GS	Tot	S	Α	Sk	Yds	No	Yds	Lg	TD	PD	FF	FR	Yds	TFL	STT
2003	Chicago	16	13	81	62	19	0.0	0.0	1	45	45t	1	4	0	0	0	5	2
2004	Chicago	16	16	168	112	56	0.5	1.5	1	38	38t	1	5	0	0	11	10	0
2005	Chicago	16	16	170	86	84	2.0	12.0	2	30	20	1	13	3	2	0	8	0
2006	Chicago	16	16	176	117	59	1.0	4.0	2	18	18	0	9	4	1	0	10	0
2007	Chicago	14	14	140	80	60	2.0	7.0	0	0	0	0	1	2	1	0	10	0
2008	Chicago	16	16	136	83	53	0.5	6.5	3	12	9	0	7	1	2	21	9	0
2009	Chicago	15	15	147	97	50	2.5	18.5	1	0	0	0	2	0	0	0	7	0
2010	Chicago	15	15	121	75	46	2.0	10.0	2	1	1	0	7	2	1	0	7	0
2011	Chicago	16	16	147	86	61	0.0	0.0	1	0	0	0	3	2	0	0	8	0
2012	Chicago	16	16	128	77	51	1.5	8.0	2	110	74t	2	10	2	0	0	9	0
2013	Chicago	9	9	87	51	23	3.0	21.0	0	0	0	0	5	2	0	0	10	0
NFL to	tals	165	162	1,501	926	562	15.0	88.5	15	254	74t	5	66	18	7	32	93	2

ADDITIONAL STATS: Touchdowns - 6: 45-yard INT return at GB (12/7/03); 38-yard INT return at DET (12/26/04); 10-yard INT return at GB (12/25/05); 21-yard fumble recovery at IND (9/7/08); 74-yard INT return at DAL (10/1/12); 36-yard INT return at JAX (10/7/12).

POSTS	EASON																	
Tackles						Interceptions				F	umble	es	Misc.					
Year	Team	GP	GS	Tot	S	Α	Sk	Yds	No	Yds	Lg	TD	PD	FF	FR	Yds	TFL	STT
2005	Chicago	1	1	9	7	2	0.0	0.0	0	0	0	0	0	0	0	0	1	0
2006	Chicago	3	3	32	21	11	0.0	0.0	0	0	0	0	2	0	0	0	3	0
2010	Chicago	2	2	16	10	6	0.0	0.0	1	4	4	0	0	0	0	0	0	0
Doete	eason	6	6	57	38	19	nη	nη	1	4	4	n	2	n	n	n	4	n

	2013	Career	Playoff
Tackles	19, vs. NO (10/6)	19, two times	13, two times
Solos	11, vs. NO (10/6)	15, two times	11, vs. IND (SB XLI)
Tackles For Loss	4, vs. NO (10/6)	Same	1, four times
Interceptions	None	2, at STL (11/23/08)	1, vs. GB (1/23/11)
Longest INT Return	None	45t, at GB (12/7/03)	4, vs. GB (1/23/11)
Pass Defenses	2. at WAS (10/20)		1. two times



LANCE BRIGGS' GAME-BY-GAME DEFENSIVE STATS 86-67 Regular Season Starting Record (3-3 Postseason)

2003 CHICAG	N REARS								2007 CH	HICAG	O BEARS							
Date W/L	Opp.	Tkls-S	Sk-YL	INT-Yds	PD	FF	FR	TFL		W/L	Opp.	Tkls-S	Sk-YL	INT-Yds	PD	FF	FR	TFL
9/7 L	at SF	0-0	0-0	0-0	0	0	0	0	9/9*	L	at SD	10-8	0-0	0-0	0	0	0	1
9/14 L	at MIN	1-1	0-0	0-0	0	0	0	0	9/16*	W	KC	12-7	1-3	0-0	0	1	1	0
9/29 L	GB	2-2	0-0	0-0	0	0	0	0	9/23*	L	DAL	4-1	0-0	0-0	0	0	0	1
10/5* W 10/12* L	OAK at NO	1-1 4-3	0-0 0-0	0-0 0-0	0	0	0	0	9/30 10/7*	L W	at DET at GB	19-15	0-0	INACTIVE 0-0	0	0	0	0
10/12" L 10/19* L	at SEA	7-5	0-0	0-0	0	0	0	0	10/14*	L	MIN	10-6	0-0	0-0	0	0	0	1
10/26* W	DET	8-5	0-0	0-0	0	0	0	0	10/21*	w	at PHI	9-6	0-0	0-0	0	0	0	i
11/2* W	SD	10-8	0-0	0-0	0	0	0	0	10/28*	L	DET	14-5	1-4	0-0	0	o	0	o
11/9* L	at DET	12-11	0-0	0-0	0	0	0	1	11/11*	W	at OAK	9-5	0-0	0-0	0	0	0	0
11/16* L	STL	4-3	0-0	0-0	1	0	0	0	11/18*	L	at SEA	7-6	0-0	0-0	0	0	0	1
11/23* W	at DEN	6-4	0-0	0-0	1	0	0	0	11/25*	W	DEN	5-2	0-0	0-0	0	1	0	2
11/30* W	ARZ	7-2	0-0	0-0	0	0	0	0	12/2*	L	NYG	10-5	0-0	0-0	0	0	0	1
12/7* L	at GB	9-8	0-0	1-45	1	0	0	2	12/6*	L	at WAS	8-3	0-0	0-0	0	0	0	0
12/14* W 12/21* W	MIN WAS	5-5 3-2	0-0 0-0	0-0 0-0	0	0	0	1 0	12/17* 12/23	L W	at MIN GB	10-6	0-0	0-0 INACTIVE	0	0	0	0
12/21" W 12/28* L	at KC	2-2	0-0	0-0	0	0	0	1	12/23	W	NO NO	13-5	0-0	0-0	1	0	0	2
Totals 7-6	at KC	81-62	0-0	1-45	4	0	0	5	Totals		NO	140-80	2-7	0-0	1	2	1	10
									0000 0		0.05400							
2004 CHICAG										W/L	O BEARS Opp.	Tkls-S	Sk-YL	INT-Yds	PD	FF	FR	TFL
Date W/L 9/12* L	Opp. DET	Tkls-S 12-6	0-0	INT-Yds 0-0	<b>PD</b> 0	<b>FF</b> 0	FR O	TFL 1	9/7*	W	at IND	9-5	0-0	0-0	0	0	1	0
9/12" L 9/19* W	at GB	8-4	0-0	0-0	1	0	0	0	9/14*	L	at CAR	6-1	0-0	0-0	1	0	0	1
9/26* L	at MIN	6-4	0-0	0-0	Ó	0	0	1	9/21*	L	TB	9-4	0-0	1-3	0	0	0	1
10/3* L	PHI	15-12	0-0	0-0	0	0	0	1	9/28*	W	PHI	6-2	0-0	0-0	1	0	0	1
10/17* L	WAS	8-5	0-0	0-0	1	0	0	0	10/5*	W	at DET		0.5-6.5	0-0	0	0	0	0
10/24* L	at TB	12-7	0-0	0-0	0	0	0	1	10/12*	L	at ATL	9-4	0-0	0-0	0	0	0	0
10/31* W	SF	9-6	0-0	0-0	1	0	0	0	10/19*	W	MIN	8-5	0-0	0-0	0	0	0	0
11/7* W	at NYG	8-6	0-0	0-0	0	0	0	1	11/2*	W	DET	11-10	0-0	0-0	0	1	1	0
11/14* W	at TEN	15-12	0-0	0-0	1	0	0	0	11/9* 11/16*	L	TEN at GB	13-9 10-9	0-0 0-0	0-0 0-0	1 0	0	0	1
11/21* L	IND	12-11	0-0	0-0	1	0	0	1	11/23*	W	at STL	3-2	0-0	2-9	1	0	0	0 2
11/25* L	at DAL	11-6	0-0	0-0	0	0	0	2	11/30*	L	at MIN	16-7	0-0	0-0	Ö	0	0	0
12/5* W	MIN	6-4	0-0	0-0	0	0	0	0	12/7*	W	JAX	7-3	0-0	0-0	1	0	0	0
12/12* L	at JAX	17-15	0-0	0-0	0	0	0	2	12/11*	W	NO	8-6	0-0	0-0	i	0	0	0
12/19* L 12/26* L	HOU at DET	9-3	0-0 0.5-1.5	0-0 1-38	0	0	0	0	12/22*	W	GB	5-5	0-0	0-0	1	ō	ō	3
1/2* L	GB	7-4	0.5-1.5	0-0	0	0	0	0	12/28*	L	at HOU	9-5	0-0	0-0	0	0	0	0
Totals 5-11	ub.	168-112		1-38	5	0	o	10	Totals	9-7		136-83	0.5-6.5	3-12	7	1	2	9
									anna ci	HILVE	O BEARS							
2005 CHICAG		TI-1- 0	Sk-YL	INT V-I-	PD		FR	T.		W/L	Opp.	Tkls-S	Sk-YL	INT-Yds	PD	FF	FR	TFL
Date W/L	Opp.	Tkls-S		INT-Yds	PU	FF	rк	TFL										
Q/11* I	of MAC	0_6	1.2	0-0	0	1	0		9/13*	L	at GB	6-5	0-0	0-0	0	0	0	0
9/11* L	at WAS	9-6	1-3	0-0	0	1	0	1	9/13* 9/20*	W	at GB PIT	6-5 9-7	0-0		0	0	0	
9/18* W	DET	12-5	0-0	1-20	0	0	0	1						0-0				1
9/18* W 9/25* L		12-5 9-5	0-0 0-0	1-20 0-0		0	0	1 1 2	9/20* 9/27* 10/4*	W	PIT	9-7	0-0 1-7 0-0	0-0 1-0 0-0	0 0 0	0	0	1
9/18* W 9/25* L	DET CIN	12-5	0-0	1-20	0 1	0	0	1	9/20* 9/27* 10/4* 10/18*	W W W L	PIT at SEA DET at ATL	9-7 8-6 6-6 10-4	0-0 1-7 0-0 0-0	0-0 1-0 0-0 0-0	0 0 0 2	0 0 0	0 0 0	1 1 2 0
9/18* W 9/25* L 10/9* L	DET CIN at CLE	12-5 9-5 13-5	0-0 0-0 1-9	1-20 0-0 0-0	0 1 1	0 0 0	0 1 0	1 1 2 0	9/20* 9/27* 10/4* 10/18* 10/25*	W W L L	PIT at SEA DET at ATL at CIN	9-7 8-6 6-6 10-4 15-11	0-0 1-7 0-0 0-0 0-0	0-0 1-0 0-0 0-0 0-0	0 0 0 2 0	0 0 0 0	0 0 0 0	1 1 2 0
9/18* W 9/25* L 10/9* L 10/16* W	DET CIN at CLE MIN	12-5 9-5 13-5 8-5	0-0 0-0 1-9 0-0	1-20 0-0 0-0 0-0	0 1 1 1	0 0 0	0 1 0 0	1 1 2 0	9/20* 9/27* 10/4* 10/18* 10/25* 11/1*	W W L L	PIT at SEA DET at ATL at CIN CLE	9-7 8-6 6-6 10-4 15-11 10-5	0-0 1-7 0-0 0-0 0-0 0-0	0-0 1-0 0-0 0-0 0-0 0-0	0 0 0 2 0	0 0 0 0 0	0 0 0 0 0 0	1 2 0 0
9/18* W 9/25* L 10/9* L 10/16* W 10/23* W 10/30* W 11/6* W	DET CIN at CLE MIN BALT	12-5 9-5 13-5 8-5 12-6 8-5 15-10	0-0 0-0 1-9 0-0 0-0 0-0	1-20 0-0 0-0 0-0 0-0 0-0	0 1 1 1	0 0 0 0 0 0	0 1 0 0 0 0	1 2 0 0 0	9/20* 9/27* 10/4* 10/18* 10/25* 11/1* 11/8*	W W L L L	PIT at SEA DET at ATL at CIN CLE ARZ	9-7 8-6 6-6 10-4 15-11 10-5 15-9	0-0 1-7 0-0 0-0 0-0 0-0 0-0	0-0 1-0 0-0 0-0 0-0 0-0	0 0 0 2 0 0	0 0 0 0 0	0 0 0 0 0 0 0 0	1 2 0 0 0
9/18* W 9/25* L 10/9* L 10/16* W 10/23* W 10/30* W 11/6* W 11/13* W	DET CIN at CLE MIN BALT at DET at NO SF	12-5 9-5 13-5 8-5 12-6 8-5 15-10 11-3	0-0 0-0 1-9 0-0 0-0 0-0 0-0	1-20 0-0 0-0 0-0 0-0 0-0 0-0	0 1 1 1 1 0 2	0 0 0 0 0 0	0 1 0 0 0 0	1 1 2 0 0 0 0	9/20* 9/27* 10/4* 10/18* 10/25* 11/1* 11/8* 11/12*	W W L L W L	PIT at SEA DET at ATL at CIN CLE ARZ at SF	9-7 8-6 6-6 10-4 15-11 10-5 15-9 17-9	0-0 1-7 0-0 0-0 0-0 0-0 0-0	0-0 1-0 0-0 0-0 0-0 0-0 0-0	0 0 0 2 0 0 0	0 0 0 0 0 0	0 0 0 0 0 0 0	1 2 0 0 0
9/18* W 9/25* L 10/9* L 10/16* W 10/23* W 10/30* W 11/6* W 11/13* W 11/20* W	DET CIN at CLE MIN BALT at DET at NO SF CAR	12-5 9-5 13-5 8-5 12-6 8-5 15-10 11-3 8-4	0-0 0-0 1-9 0-0 0-0 0-0 0-0 0-0	1-20 0-0 0-0 0-0 0-0 0-0 0-0 0-0	0 1 1 1 1 0 2 0	0 0 0 0 0 0 0	0 1 0 0 0 0 0	1 1 2 0 0 0 0 0 1	9/20* 9/27* 10/4* 10/18* 10/25* 11/1* 11/8* 11/12*	W W L L W L	PIT at SEA DET at ATL at CIN CLE ARZ at SF PHI	9-7 8-6 6-6 10-4 15-11 10-5 15-9 17-9 10-9	0-0 1-7 0-0 0-0 0-0 0-0 0-0 1-9	0-0 1-0 0-0 0-0 0-0 0-0 0-0 0-0	0 0 0 2 0 0 0	0 0 0 0 0 0	0 0 0 0 0 0 0 0 0	1 1 2 0 0 0 0 1
9/18* W 9/25* L 10/9* L 10/16* W 10/23* W 10/30* W 11/6* W 11/13* W 11/20* W 11/27* W	DET CIN at CLE MIN BALT at DET at NO SF CAR at TB	12-5 9-5 13-5 8-5 12-6 8-5 15-10 11-3 8-4 15-7	0-0 0-0 1-9 0-0 0-0 0-0 0-0 0-0	1-20 0-0 0-0 0-0 0-0 0-0 0-0 0-0	0 1 1 1 1 0 2 0 0	0 0 0 0 0 0 0	0 1 0 0 0 0 0	1 1 2 0 0 0 0 1 0	9/20* 9/27* 10/4* 10/18* 10/25* 11/1* 11/8* 11/12* 11/22* 11/29*	W W L L W L L	PIT at SEA DET at ATL at CIN CLE ARZ at SF	9-7 8-6 6-6 10-4 15-11 10-5 15-9 17-9	0-0 1-7 0-0 0-0 0-0 0-0 0-0	0-0 1-0 0-0 0-0 0-0 0-0 0-0 0-0 0-0	0 0 0 2 0 0 0 0	0 0 0 0 0 0 0	0 0 0 0 0 0 0	1 2 0 0 0
9/18* W 9/25* L 10/9* L 10/16* W 10/23* W 10/30* W 11/6* W 11/13* W 11/27* W 12/4* W	DET CIN at CLE MIN BALT at DET at NO SF CAR at TB GB	12-5 9-5 13-5 8-5 12-6 8-5 15-10 11-3 8-4 15-7 16-8	0-0 0-0 1-9 0-0 0-0 0-0 0-0 0-0 0-0	1-20 0-0 0-0 0-0 0-0 0-0 0-0 0-0 0-0	0 1 1 1 0 2 0 0 0	0 0 0 0 0 0 0 1 0 0	0 1 0 0 0 0 0 0	1 1 2 0 0 0 0 0 1 0 0	9/20* 9/27* 10/4* 10/18* 10/25* 11/1* 11/8* 11/12* 11/22* 11/29* 12/6	W W L L W L	PIT at SEA DET at ATL at CIN CLE ARZ at SF PHI at MIN	9-7 8-6 6-6 10-4 15-11 10-5 15-9 17-9 10-9 2-1	0-0 1-7 0-0 0-0 0-0 0-0 0-0 1-9 0-0	0-0 1-0 0-0 0-0 0-0 0-0 0-0 0-0 0-0	0 0 0 2 0 0 0	0 0 0 0 0 0 0 0	0 0 0 0 0 0 0 0 0	1 1 2 0 0 0 0 1 1
9/18* W 9/25* L 10/9* L 10/16* W 10/30* W 11/6* W 11/13* W 11/20* W 11/27* W 12/4* W 12/11* L	DET CIN at CLE MIN BALT at DET at NO SF CAR at TB GB at PIT	12-5 9-5 13-5 8-5 12-6 8-5 15-10 11-3 8-4 15-7 16-8 15-7	0-0 0-0 1-9 0-0 0-0 0-0 0-0 0-0 0-0 0-0	1-20 0-0 0-0 0-0 0-0 0-0 0-0 0-0 0-0 0-0	0 1 1 1 1 0 2 0 0 0	0 0 0 0 0 0 0 0 0 0	0 1 0 0 0 0 0 0 0	1 1 2 0 0 0 0 0 1 0 0	9/20* 9/27* 10/4* 10/18* 10/25* 11/1* 11/8* 11/12* 11/22* 11/29* 12/6 12/13*	W W L L L L L L	PIT at SEA DET at ATL at CIN CLE ARZ at SF PHI at MIN STL	9-7 8-6 6-6 10-4 15-11 10-5 15-9 17-9 10-9 2-1	0-0 1-7 0-0 0-0 0-0 0-0 0-0 1-9	0-0 1-0 0-0 0-0 0-0 0-0 0-0 0-0 0-0	0 0 2 0 0 0 0 0	0 0 0 0 0 0 0	0 0 0 0 0 0 0 0 0	1 1 2 0 0 0 0 1
9/18* W 9/25* L 10/9* L 10/16* W 10/23* W 10/30* W 11/6* W 11/12* W 11/27* W 12/4* W 12/11* L 12/118* W	DET CIN at CLE MIN BALT at DET at NO SF CAR at TB GB at PIT ATL	12-5 9-5 13-5 8-5 12-6 8-5 15-10 11-3 8-4 15-7 16-8 15-7	0-0 0-0 1-9 0-0 0-0 0-0 0-0 0-0 0-0 0-0 0-0	1-20 0-0 0-0 0-0 0-0 0-0 0-0 0-0 0-0 0-0	0 1 1 1 0 2 0 0 0 0 3 0 2	0 0 0 0 0 0 1 0 0 0	0 1 0 0 0 0 0 0 0	1 1 2 0 0 0 0 0 1 0 0 1 0 0	9/20* 9/27* 10/4* 10/18* 10/25* 11/1* 11/8* 11/12* 11/22* 11/29* 12/6	W W L L L L L L	PIT at SEA DET at ATL at CIN CLE ARZ at SF PHI at MIN STL GB	9-7 8-6 6-6 10-4 15-11 10-5 15-9 17-9 10-9 2-1 5-3	0-0 1-7 0-0 0-0 0-0 0-0 0-0 1-9 0-0	0-0 1-0 0-0 0-0 0-0 0-0 0-0 0-0 0-0 0-0	0 0 2 0 0 0 0 0 0 0	0 0 0 0 0 0 0 0	0 0 0 0 0 0 0 0 0 0	1 1 2 0 0 0 0 1 1 0
9/18* W 9/25* L 10/9* L 10/16* W 10/23* W 10/30* W 11/6* W 11/13* W 11/27* W 12/14* W 12/11* L 12/18* W 12/15* W	DET CIN at CLE MIN BALT at DET at NO SF CAR at TB GB at PIT	12-5 9-5 13-5 8-5 12-6 8-5 15-10 11-3 8-4 15-7 16-8 15-7 11-4 7-6	0-0 0-0 1-9 0-0 0-0 0-0 0-0 0-0 0-0 0-0 0-0	1-20 0-0 0-0 0-0 0-0 0-0 0-0 0-0 0-0 0-0	0 1 1 1 0 2 0 0 0 0 2 2 2	0 0 0 0 0 0 1 0 0 0	0 1 0 0 0 0 0 0 0 0	1 1 2 0 0 0 0 1 0 0 1 1 0 0	9/20* 9/27* 10/4* 10/18* 10/25* 11/1* 11/8* 11/12* 11/29* 12/6 12/13* 12/20*	W W L L L L L L	PIT at SEA DET at ATL at CIN CLE ARZ at SF PHI at MIN STL GB at BAL	9-7 8-6 6-6 10-4 15-11 10-5 15-9 17-9 2-1 5-3 14-10 8-2 12-10	0-0 1-7 0-0 0-0 0-0 0-0 0-0 1-9 0-0 0.5-2.5 0-0 0-0	0-0 1-0 0-0 0-0 0-0 0-0 0-0 0-0 0-0 0-0	0 0 2 0 0 0 0 0 0 NACTIV	0 0 0 0 0 0 0 0		1 1 2 0 0 0 0 1 1 0
9/18* W 9/25* L 10/3* L 10/16* W 10/23* W 11/6* W 11/13* W 11/27* W 12/4* W 12/24* W 12/25* W 12/18* L 170tals 11-5	DET CIN at CLE MIN BALT at DET at NO SF CAR at TB GB at PIT ATL at GB at MIN	12-5 9-5 13-5 8-5 12-6 8-5 15-10 11-3 8-4 15-7 16-8 15-7	0-0 0-0 1-9 0-0 0-0 0-0 0-0 0-0 0-0 0-0 0-0	1-20 0-0 0-0 0-0 0-0 0-0 0-0 0-0 0-0 0-0	0 1 1 1 0 2 0 0 0 0 3 0 2	0 0 0 0 0 0 1 0 0 0	0 1 0 0 0 0 0 0 0	1 1 2 0 0 0 0 0 1 0 0 1 0 0	9/20* 9/27* 10/4* 10/18* 10/25* 11/1* 11/2* 11/22* 11/29* 12/6 12/13* 12/20* 12/28*	W W L L L W L L W W W	PIT at SEA DET at ATL at CIN CLE ARZ at SF PHI at MIN STL GB at BAL MIN	9-7 8-6 6-6 10-4 15-11 10-5 15-9 17-9 2-1 5-3 14-10 8-2 12-10	0-0 1-7 0-0 0-0 0-0 0-0 0-0 1-9 0-0 0.5-2.5 0-0	0-0 1-0 0-0 0-0 0-0 0-0 0-0 0-0 0-0 0-0	0 0 2 0 0 0 0 0 0 VACTIV	0 0 0 0 0 0 0 0		1 1 2 0 0 0 0 1 1 0
9/18* W 9/25* L 10/3* L 10/16* W 10/23* W 10/30* W 11/13* W 11/13* W 11/20* W 12/11* L 12/18* L 12/18* U 12/15* W 11/27* U 12/18* L Totals 11-5 POSTSEASON	DET CIN at CLE MIN BALT at DET at NO SF CAR at TB GB at PIT ATL at GB at MIN	12-5 9-5 13-5 8-5 12-6 8-5 15-10 11-3 8-4 15-7 16-8 15-7 11-4 7-6 1-0 170-86	0-0 0-0 1-9 0-0 0-0 0-0 0-0 0-0 0-0 0-0 0-0 0-0 0	1-20 0-0 0-0 0-0 0-0 0-0 0-0 0-0	0 1 1 1 0 2 0 0 0 0 3 0 2 2 0 1 3	0 0 0 0 0 0 1 0 0 0 0 0 0 0 0 0 0 0 0 0	0 1 0 0 0 0 0 0 0 0 0 0 0 0 0 0 0 0 0 0	1 1 2 0 0 0 0 1 0 0 1 1 0 0 0 1 1 0 0 0 1 1 0 0 1 0 0 1 0 0 1 0 0 1 0 0 0 1 0	9/20* 9/27* 10/4* 10/18* 10/25* 11/18* 11/12* 11/22* 11/29* 12/6 12/13* 12/20* 12/28* 1/3* Totals	W W L L L L W L L W <b>6-9</b>	PIT at SEA DET at ATL at CIN CLE ARZ at SF PHI at MIN STL GB at BAL MIN	9-7 8-6 6-6 10-4 15-11 10-5 15-9 17-9 2-1 5-3 14-10 8-2 12-10	0-0 1-7 0-0 0-0 0-0 0-0 0-0 1-9 0-0 0.5-2.5 0-0 0-0	0-0 1-0 0-0 0-0 0-0 0-0 0-0 0-0 0-0 0-0	0 0 2 0 0 0 0 0 0 0 0 0 0 0 0	0 0 0 0 0 0 0 0 0 0		1 1 2 0 0 0 0 1 1 0
9/18* W 9/25* L 10/3* L 10/16* W 10/23* W 11/6* W 11/13* W 11/27* W 12/4* W 12/24* W 12/25* W 12/18* L 170tals 11-5	DET CIN at CLE MIN BALT at DET at NO SF CAR at TB GB at PIT ATL at GB at MIN	12-5 9-5 13-5 8-5 12-6 8-5 15-10 11-3 8-4 15-7 16-8 15-7 11-4 7-6 1-0	0-0 0-0 1-9 0-0 0-0 0-0 0-0 0-0 0-0 0-0 0-0 0-0	1-20 0-0 0-0 0-0 0-0 0-0 0-0 0-0 0-0 0-0	0 1 1 1 0 2 0 0 0 0 2 2 0	0 0 0 0 0 0 1 0 0 0	0 1 0 0 0 0 0 0 0 0	1 1 2 0 0 0 0 1 0 0 1 1 0 0	9/20* 9/27* 10/4* 10/18* 10/25* 11/18* 11/12* 11/22* 11/29* 12/6 12/13* 12/20* 12/28* 1/3* Totals	W W L L L L W L L W <b>6-9</b>	PIT at SEA DET at ATL at CIN CLE ARZ at SF PHI at MIN STL GB at BAL MIN at DET	9-7 8-6 6-6 10-4 15-11 10-5 15-9 17-9 2-1 5-3 14-10 8-2 12-10	0-0 1-7 0-0 0-0 0-0 0-0 1-9 0-0 0.5-2.5 0-0 0-0	0-0 1-0 0-0 0-0 0-0 0-0 0-0 0-0 0-0 0-0	0 0 2 0 0 0 0 0 0 0 0 0 0 0 0	0 0 0 0 0 0 0 0 0 0		1 1 2 0 0 0 0 1 1 0
9/18* W 9/25* L 10/9* L 10/16* W 10/30* W 11/6* W 11/20* W 11/27* W 12/11* L 12/18* W 12/25* W 1/1* L 7055 POSTSEASON	DET CIN at CLE MIN BALT at DET at NO SF CAR at TB GB at PIT ATL at GB at MIN	12-5 9-5 13-5 8-5 12-6 8-5 15-10 11-3 8-4 15-7 16-8 15-7 11-4 7-6 1-0 170-86	0-0 0-0 1-9 0-0 0-0 0-0 0-0 0-0 0-0 0-0 0-0 0-0 0	1-20 0-0 0-0 0-0 0-0 0-0 0-0 0-0	0 1 1 1 0 2 0 0 0 0 3 0 2 2 0 1 3	0 0 0 0 0 0 1 0 0 0 0 0 0 0 0 0 0 0 0 0	0 1 0 0 0 0 0 0 0 0 0 0 0 0 0 0 0 0 0 0	1 1 2 0 0 0 0 1 0 0 1 1 0 0 0 1 1 0 0 0 1 1 0 0 1 0 0 1 0 0 1 0 0 1 0 0 0 1 0	9/20* 9/27* 10/4* 10/18* 10/25* 11/18* 11/12* 11/22* 11/29* 12/13* 12/20* 12/28* 1/3* Totals 2010 CH Date 9/12*	W W L L W L L W W M 6-9	PIT at SEA DET at ATL at CIN CLE ARZ at SF PHI at MIN STL GB at BAL MIN at DET	9-7 8-6 6-6 10-4 15-11 10-5 15-9 17-9 2-1 5-3 14-10 8-2 12-10	0-0 1-7 0-0 0-0 0-0 0-0 1-9 0-0 0.5-2.5 0-0 0-0	0-0 1-0 0-0 0-0 0-0 0-0 0-0 0-0 0-0 0-0	0 0 0 2 0 0 0 0 0 0 0 0 0 0 0 0 0 0 0 0	0 0 0 0 0 0 0 0 0	0 0 0 0 0 0 0 0 0 0 0 0 0 0 0 0 0 0 0 0	1 1 2 0 0 0 0 0 1 1 0 0 0 7 <b>TFL</b>
9/18* W 9/25* L 10/19* L 10/16* W 10/23* W 10/30* W 11/30* W 11/10* W 11/20* W 11/20* W 11/21* W 12/25* W 12/18* U 12/18	DET CIN at CLE MIN BALT at DET at NO SF CAR at TB GB at PIT ATL at GB at MIN	12-5 9-5 13-5 8-5 12-6 8-5 15-10 11-3 8-4 15-7 16-8 15-7 11-4 7-6 1-0 170-86	0-0 0-0 1-9 0-0 0-0 0-0 0-0 0-0 0-0 0-0 0-0 0-0 0	1-20 0-0 0-0 0-0 0-0 0-0 0-0 0-0 0-0 0-0	0 1 1 1 0 2 0 0 0 0 3 0 2 2 0 1 3	0 0 0 0 0 0 0 1 0 0 0 0 0 0 0 0 0 0 0 0	0 1 0 0 0 0 0 0 0 0 0 0 0 0 0 0 0 0 0 0	1 1 2 0 0 0 0 0 1 1 0 0 0 1 1 0 0 8 1 1 1 0 0 8 1 1 1 0 1 0	9/20* 9/27* 10/14* 10/18* 10/25* 11/18* 11/18* 11/22* 11/29* 12/6 12/13* 12/20* 12/28* 1/3* Totals  2010 CH Date 9/12* 9/19*	W W U L L W U L L W W M 6-9	PIT at SEA DET at	9-7 8-6 6-6 10-4 15-11 10-5 15-9 17-9 2-1 5-3 14-10 8-2 12-10 147-97	0-0 1-7 0-0 0-0 0-0 0-0 0-0 1-9 0-0 0.5-2.5 0-0 0-0 2.5-18.5	0-0 1-0 0-0 0-0 0-0 0-0 0-0 0-0 0-0 0-0	0 0 0 2 0 0 0 0 0 0 0 0 0 0 0 0 0 0 0 0	0 0 0 0 0 0 0 0 0 0 0 0 0 0 0 0 0 0 0	0 0 0 0 0 0 0 0 0 0	1 1 2 0 0 0 0 1 1 0 0 0 7
9/18* W 9/25* L 10/9* L 10/16* W 10/30* W 11/6* W 11/20* W 11/27* W 12/11* L 12/18* W 12/25* W 1/1* L 7055 POSTSEASON	DET CIN at CLE MIN BALT at DET at NO SF CAR at TB GB at PIT ATL at GB at MIN	12-5 9-5 13-5 8-5 12-6 8-5 15-10 11-3 8-4 15-7 16-8 15-7 11-4 7-6 1-0 170-86	0-0 0-0 1-9 0-0 0-0 0-0 0-0 0-0 0-0 0-0 0-0 0-0 0	1-20 0-0 0-0 0-0 0-0 0-0 0-0 0-0	0 1 1 1 0 2 0 0 0 0 2 2 0 0 1 3 0 2 0 0	0 0 0 0 0 0 1 0 0 0 0 0 0 0 0 0 0 0 0 0	0 1 0 0 0 0 0 0 0 0 0 0 0 0 0 0 0 0 0 0	1 1 2 0 0 0 0 1 0 0 1 1 0 0 0 1 1 0 0 0 1 1 0 0 1 0 0 1 0 0 1 0 0 1 0 0 0 1 0	9/20* 9/27* 10/14* 10/18* 10/25* 11/18* 11/82* 11/29* 12/6 12/13* 12/28* 1/2* Totals 2010 CH Date 9/12* 9/12*	W W W L L W L L W W G-9 HICAGI W/L W W W	PIT at SEA DET at ATL at CIN CLE ARZ at SF PHI at MIN STL GB at BAL MIN at DET OBEAS OPP. DET at DAL GB	9-7 8-6 6-6 10-4 15-11 10-5 15-9 10-9 2-1 5-3 14-10 8-2 12-10 <b>147-97</b> <b>Tkls-S</b> 8-4 13-10	0-0 1-7 0-0 0-0 0-0 0-0 0-0 1-9 0-0 0.5-2.5 0-0 0-0 2.5-18.5 Sk-YL 0-0 0-0	0-0 1-0 0-0 0-0 0-0 0-0 0-0 0-0 0-0 0-0	0 0 0 2 0 0 0 0 0 0 0 0 0 0 0 2 0 0 0 0	0 0 0 0 0 0 0 0 0 0 0 0 0 0 0 0 0 0 0	0 0 0 0 0 0 0 0 0 0 0 0 0 0 0 0 0 0 0	1 1 2 0 0 0 0 0 1 1 1 0 0 0 7
9/18* W 9/25* L 10/19* L 10/16* W 10/23* W 11/6* W 11/6* W 11/27* W 11/27* W 12/14* W 12/14* U 12/18* U 1/15* L 7018 11-5 POSTSEASON 1/15* L Date WILL	DET CIN at CLE MIN BALT at DET at NO SF CAR at TB GB at PIT ATL at GB at MIN I CAR GO BEARS Opp.	12-5 9-5 13-5 8-5 12-6 8-5 15-10 11-3 8-4 15-7 16-8 15-7 11-4 7-6 1-0 170-86 9-7	0-0 0-0 1-9 0-0 0-0 0-0 0-0 0-0 0-0 0-0 0-0 0-0 0	1-20 0-0 0-0 0-0 0-0 0-0 0-0 0-0 0-0 0-0	0 1 1 1 0 2 0 0 0 0 3 0 2 2 0 0 1 3 0 0 1 1 0 1 0 1 0 0 1 0 0 0 1 0 0 0 0	0 0 0 0 0 0 0 1 0 0 0 0 0 1 0 0 0 0 0 0	0 1 0 0 0 0 0 0 0 0 0 0 0 0 0 0 0 0 0 0	1 1 2 0 0 0 0 0 0 1 0 0 0 1 0 0 0 0 1 0 0 0 1 1 0 0 1 0 0 1 1 0 0 1 1 1 1 0 0 1	9/20* 9/27* 10/14* 10/18* 10/25* 11/18* 11/12* 11/29* 12/6 12/13* 12/20* 12/28* 1/3* Totals  2010 CH Date 9/12* 9/19* 10/3*	W W L L L W W G-9 HICAGO W W L L W W L L L W W L L L W W L L W W L L W W L L W W W L L W W W L L W W W L W W W L W W W L W W W W W L W	PIT at SEA DET at ATL at CIN CLE ARZ at SF PHI at MIN STL GB at BAL MIN at DET DET at DAL GB at NYG	9-7 8-6 6-6 10-4 15-11 10-5 15-9 10-9 2-1 5-3 14-10 8-2 12-10 147-97 Tkls-S 16-9 8-4 13-10 3-1	0-0 1-7 0-0 0-0 0-0 0-0 0-0 1-9 0-0 0.5-2.5 0-0 0-0 2.5-18.5 Sk-YL 0-0 0-0	0-0 1-0 0-0 0-0 0-0 0-0 0-0 0-0 0-0 0-0	0 0 0 2 0 0 0 0 0 0 0 0 0 0 0 0 2 0 0 0 0 0 0 0 0 0 0 0 0 0 0 0 0 0 0 1 0 1 0 1	0 0 0 0 0 0 0 0 0 0 0 0 0 0 0 0 0 0 0	0 0 0 0 0 0 0 0 0 0 0 0 0 0 0 0	1 1 2 0 0 0 0 0 0 1 1 0 0 0 7 <b>TFL</b> 1 2 1 0
9/18* W 9/25* L 10/9* L 10/19* W 10/23* W 10/33* W 11/18* W 11/13* W 11/127* W 11/27* W 11/27* U 12/14* L 12/18* U 1/17* L 12/18* W 1/18* L 12/18* L 1	DET CIN at CLE MIN BALT at DET at NO SF CAR at TB GB at PIT ATL at GB at MIN  CAR GO BEARS Opp. at GB DET at MIN	12-5 9-5 13-5 8-5 12-6 8-5 15-10 11-3 8-4 15-7 16-8 15-7 11-4 7-6 1-0 170-86 9-7 Tkls-S 10-8 9-7	0-0 0-0 1-9 0-0 0-0 0-0 0-0 0-0 0-0 0-0 0-0 0-0 0	1-20 0-0 0-0 0-0 0-0 0-0 0-0 0-0 0-0 0-0	0 1 1 1 1 0 2 0 0 0 0 3 0 2 2 2 0 0 1 1 1 0 0 1 0 0 0 0 0 0 0 0	0 0 0 0 0 0 0 0 0 0 0 0 0 0 0 0 0 0 0	0 1 0 0 0 0 0 0 0 0 0 0 0 0 0 0 0 0 0 0	1 1 1 2 0 0 0 0 0 0 0 1 0 0 0 1 1 0 0 0 8 1 1 0 0 8 1 1 1 0 0 1 1 1 1	9/20* 9/20* 10/18* 10/18* 11/18* 11/18* 11/12* 11/29* 12/20* 12/28* 12/20* 12/28* 12/20* 12/28* 1/3* 12/20* 12/28* 1/3* 1/3* 1/3*  Totals 9/12* 9/12* 9/12* 10/10*	W W U L L U W W 6-9 HICAGO W/L W W L U W W W W W U W W W W W U W W W W	PIT at SEA DET at ATL at CIN CLE ARZ at SF PHI at MIN STL GB at BAL MIN at DET  O BEARS Opp. DET at DAL GB at NYG at CAR	9-7 8-6 6-6 10-4 15-11 10-5 15-9 10-9 2-1 5-3 14-10 8-2 12-10 <b>147-97</b> <b>Tkls-S</b> 8-4 13-10	0-0 1-7 0-0 0-0 0-0 0-0 0-0 1-9 0-0 0.5-2.5 0-0 0-0 2.5-18.5 Sk-YL 0-0 0-0	0-0 1-0 0-0 0-0 0-0 0-0 0-0 0-0 0-0 0-0	0 0 0 2 0 0 0 0 0 0 0 0 0 0 0 0 0 0 2 0 0 0 0 0 0 0 0 0 0 0 0 0 0 0 0 0 1	0 0 0 0 0 0 0 0 0 0 0 0 0 0 0 0 0 0 0	0 0 0 0 0 0 0 0 0 0 0 0 0 0 0 0 0 0 0	1 1 2 0 0 0 0 0 1 1 1 0 0 0 7
9/18* W 9/25* L 10/19* L 10/19* W 10/30* W 10/30* W 11/30* W 11/30* W 11/20* W 11/20* W 11/21* U 12/18* W 12/25* W 1/15* L  2006 CHICAC Date W/L 9/10* W 9/17* W 9/12* W 9/12* W	DET CIN at CLE MIN BALT at DET at NO SF CAR at TB GB at PIT ATL at GB at MIN CAR GO BEARS Opp. at GB DET at MIN SEA	12-5 9-5 13-6 8-5 15-10 11-3 8-4 15-7 16-8 15-7 11-4 7-6 1-0 170-86 9-7 Tkls-S 10-8 10-6 9-7	0-0 0-0 1-9 0-0 0-0 0-0 0-0 0-0 0-0 0-0 0-0 0-0 0	1-20 0-0 0-0 0-0 0-0 0-0 0-0 0-0 0-0 0-0	0 1 1 1 1 0 2 0 0 0 3 0 2 2 2 0 0 1 3 0 0 0 0 0 0 0 0 0 0 0 0 0 0 0 0	0 0 0 0 0 0 0 0 0 0 0 0 0 0 0 0 0 0 0	0 1 0 0 0 0 0 0 0 0 0 0 0 0 0 0 0 0 0 0	1 1 2 0 0 0 0 0 0 1 0 0 0 1 1 0 0 0 8 1 1 1 1	9/20* 9/20* 10/18* 10/18* 11/18* 11/8* 11/22* 11/22* 11/20* 12/13* 12/13* Totals  2010 CH Date 9/12* 9/19* 10/13* 10/107	W W W L L W L L W W 6-9 HICAGO W/L W W L W L W W L W W L W W L W L W W L W L W L W L W L W L W L W M L W L W	PIT at SEA  at SEA  at ATL  at CIN  CLE  ARZ  at SF  PHI  at MIN  STL  GB  at BAL  MIN  at DET  O BEARS  Opp.  DET  at DAL  GB  at NYG  at CAR  SEA	9-7 8-6 6-6 10-4 15-11 10-5 15-9 10-9 2-1 5-3 14-10 147-97 Tkis-S 16-9 8-4 13-10 3-1 9-7	0-0 1-7 0-0 0-0 0-0 0-0 0-0 1-9 0-0 0.5-2.5 0-0 0-0 2.5-18.5  Sk-YL 0-0 0-0 0-0 1-6	0-0 1-0 0-0 0-0 0-0 0-0 0-0 0-0 0-0 0-0	0 0 0 2 0 0 0 0 0 0 0 0 0 0 0 0 2 2 2 7 1 1 1 1 1 1 1 1 1 1 1 1 1 1 1 1	0 0 0 0 0 0 0 0 0 0 0 0 0 0 0 0 0 0 0	0 0 0 0 0 0 0 0 0 0 0 0 0 0 0 0 0	1 1 2 0 0 0 0 0 1 1 0 0 0 <b>7 TFL</b> 1 2 1 0 0 0
9/18* W 9/25* L 10/9* L 10/16* W 10/16* W 10/23* W 10/30* W 11/13* W 11/21* W 11/27* W 11/27* W 11/21* L 12/18* U 12/25* D 1055 L 1055 L 1050 W 1/19* U 1070 W 1070 W 1071 W	DET CIN at CLE MIN BALT at DET at NO SF CAR at TB GB at PIT ATL ATL ATL ATL CAR COBEARS Opp. at GB DET at MIN SEA BUF	12-5 9-5 13-5 8-5 12-6 8-5 15-10 11-3 8-4 15-7 16-8 15-7 11-4 7-6 1-0 170-86 9-7 10-8 10-6 9-7 10-8 9-7 10-8 10-6 9-7 10-8 10-6 10-7 10-8 10-7 10-8 10-8 10-7 10-8 1	0-0 0-0 1-9 0-0 0-0 0-0 0-0 0-0 0-0 0-0 0-0 0-0 0	1-20 0-0 0-0 0-0 0-0 0-0 0-0 0-0 0-0 0-0	0 1 1 1 1 0 2 0 0 0 0 3 3 0 2 2 2 0 0 0 0 0 0 0 0	0 0 0 0 0 0 0 0 0 0 0 0 0 0 0 0 0 0 0	0 1 0 0 0 0 0 0 0 0 0 0 0 0 0 0 0 0 0 0	1 1 2 0 0 0 0 0 1 1 0 0 1 1 0 0 8 1 1	9/20* 9/20* 10/18* 10/18* 11/18* 11/18* 11/12* 11/22* 11/29* 12/13* 12/28* 12/28* 7 Totals  2010 CH Date 9/12* 10/3* 10/10* 10/17	W W W L L W W G-9 IIICAGI W/L W W L L W W L L L W W L L L W W W L L L L W W W L L L L W W W L L L L W W W L L L W W L L L W W W L L L W W M L L L W W W M L W L L W W M L L W W M L L M W M M M M	PIT at SEA DET at ATL at CIN CLE ARZ at SF PHI at MIN STL GB at BAL MIN at DET  O BEARS Opp. DET at DAL GB at NYG at CAR SEA WAS	9-7 8-6 6-6 6-6 10-4 15-11 10-5 15-9 17-9 10-9 2-1 5-3 14-10 8-2 12-10 147-97 Tkis-S 16-9 8-4 13-10 3-1 9-7	0-00 1-7 0-00 0-0 0-0 0-0 0-0 1-9 0-0 0-0 0-0 0-0 0-0 0-0 0-0 0-0 0-0 0	0-0 1-0 0-0 0-0 0-0 0-0 0-0 0-0 0-0 0-0	0 0 0 0 0 0 0 0 0 0 0 0 0 0 0 0 0 0 0	0 0 0 0 0 0 0 0 0 0 0 0 0 0 0 0 0 0 0	0 0 0 0 0 0 0 0 0 0 0 0 0 0 0 0 0 0 0	1 1 2 0 0 0 0 0 0 1 1 0 0 0 7 7 7 7 7 1 0 0 0 0
9/18* W 9/25* L 10/19* L 10/19* W 10/30* W 11/30* W 11/10* W 11/12* W 11/12* W 11/12* W 11/12* W 12/14* W 12/18* W 12/15* W 12/15* W 12/15* W 12/15* W 12/15* W 10/18* W 10/18* W 10/18* W 10/18* W 10/18* W	DET CIN at CLE MIN BALT at DET at NO SF CAR at TB GB at PIT ATL at GB at MIN I CAR GOBEARS Opp. at GB DET at MIN SEA BUF at ARZ	12-5 9-5 13-5 8-5 12-6 8-5 15-10 11-3 8-4 15-7 11-4 7-6 1-0 170-86 9-7 10-8 10-8 9-7 12-9 5-12-9 12-9 16-12	0-0 0-0 0-0 0-0 0-0 0-0 0-0 0-0 0-0 0-0	1-20 0-0 0-0 0-0 0-0 0-0 0-0 0-0 0-0 0-0	0 1 1 1 1 0 2 0 0 0 0 0 2 2 2 0 0 1 1 0 0 0 0	0 0 0 0 0 0 0 0 0 0 0 0 0 0 0 0 0 0 0	0 1 0 0 0 0 0 0 0 0 0 0 0 0 0 0 0 0 0 0	1 1 2 0 0 0 0 0 1 1 0 0 0 8 1 1 1 1 1 2 0 0 2 2	9/20* 9/20* 10/14* 10/18* 11/12* 11/28* 11/29* 12/20* 12/28* 1/3* Totals 2010 CH Date 9/12* 9/19* 10/3* 10/17 10/24*	W W W L L W W W 6-9 W W W W L W W W L W W W L W W W L W W W L W W W L W W W W L W	PIT at SEA DET at ATL at CIN CLE ARZ at SF PHI at MIN STL GB at BAL MIN at DET  D BEARS Opp. DET at DAL GB at CAR SEA WAS AT BUF	9-7 8-6 6-6 6-6 10-4 15-11 10-5 15-9 10-9 2-1 5-3 14-10 8-2 12-10 147-97 Tkis-S 16-9 8-4 13-10 3-1 9-7 0-0 6-5	0-00 1-7 0-00 0-0-00 0-00 0-00 1-9 0-00 0-00 0-0	0-0 1-0 0-0 0-0 0-0 0-0 0-0 0-0 0-0 0-0	0 0 0 0 0 0 0 0 0 0 0 0 0 0 0 0 0 0 0	0 0 0 0 0 0 0 0 0 0 0 0 0 0 0 0 0 0 0	0 0 0 0 0 0 0 0 0 0 0 0 0 0 0 0 0 0 0	1 1 2 0 0 0 0 0 0 1 1 0 0 0 7 <b>TFL</b> 1 2 1 0 0 0
9/18* W 9/25* L 10/16* W 10/30* W 11/6* W 11/6* W 11/27* W 11/27* W 12/14* W 12/18* W 12/25* W 1/18* L 12/118* L 12/118* U 12/18* W 12/25* W 1/10* U 1/18* L 1-5006 CHICAC Date W/L 9/10* W 9/12* W 10/16* W 10/16* W 10/16* W 10/16* W	DET CIN at CLE MIN BALT at DET at NO SF CAR at TB GB at PIT ATL at GB at MIN I CAR COR BEARS OPP. at GB DET at MIN SEA BUF at ARZ SF	12-5 9-5 13-55 8-5 12-6 8-5 15-10 11-3 8-4 15-7 11-4 7-6 1-0 170-86 10-6 9-7 10-6 9-7 12-9 5-3 16-8	0-0 0-0 0-0 0-0 0-0 0-0 0-0 0-0 0-0 0-0	1-20 0-0 0-0 0-0 0-0 0-0 0-0 0-0 0-0 0-0	0 1 1 1 1 0 2 0 0 0 0 2 2 2 0 0 0 0 0 0	0 0 0 0 0 0 0 0 0 0 0 0 0 0 0 0 0 0 0	0 1 0 0 0 0 0 0 0 0 0 0 0 0 0 0 0 0 0 0	1 1 2 0 0 0 0 0 1 1 0 0 0 1 1 1 0 0 8 8 1 1 TFL 1 1 2 0 2 0 0	9/20* 9/20* 10/18* 10/18* 11/18* 11/18* 11/12* 11/22* 11/29* 12/26* 12/13* 12/28* 12/28* 13* Totals  2010 CH Date 9/12* 9/19* 10/10* 10/10* 10/10* 10/17* 11/14*	W W U L U U W W G-9 HICAGI W/L W U L U W W U L W W U L W W W U U W W W W	PIT at SEA DET at ATL at CIN CLE ARZ at SF PHI at MIN STL GB at BAL MIN at DET  O BEARS Opp. DET at DAL GB at NYG at CAR SEA WAS at BUF MIN	9-7 8-6 6-6 10-4 15-11 15-9 17-9 10-9 2-1 5-3 14-10 8-2-2 147-97 TKIS-S 16-9 9-7 0-0 6-5 9-4	0-0 1-7 0-0 0-0 0-0 0-0 0-0 0-0 0-0 0-0 0-0 0	0-0 1-0 0-0 0-0 0-0 0-0 0-0 0-0 0-0 0-0	0 0 0 0 2 0 0 0 0 0 0 0 0 0 0 0 0 0 0 0	0 0 0 0 0 0 0 0 0 0 0 0 0 0 0 0 0 0 0	0 0 0 0 0 0 0 0 0 0 0 0 0 0 0 0 0 0 0	1 1 2 0 0 0 0 0 0 1 1 1 0 0 7 7 7 7 1 2 1 0 0 0 0 0 1 1 1 0 0 0 0 0 0 0 0 0
9/18* W 9/25* L 10/16* W 10/23* W 10/30* W 11/16* W 11/120* W 11/120* W 11/121* W 12/14* W 12/14* W 12/15* L 12/18* L 12/18* L 12/18* L 12/18* L 12/18* L 12/18* U 1/1* L 12/18* U 1/1* L 12/18* W 1/1* L 12/18* W 1/1* L 10/18* W	DET CIN at CLE MIN BALT at DET at NO SF CAR at TB AT TATL at GB at MIN CAR CAR BEARS OPP. at GB DET at MIN SEA BUF at ARZ SF MIA	12-5 9-5 13-6 8-5 12-6 8-5 15-10 11-3 8-4 15-7 11-4 1-0 170-86 9-7 12-9 16-6 5-6 16-6 10-6 10-6 10-6 10-6 10-6 10-6 10	0-0 0-0 0-0 0-0 0-0 0-0 0-0 0-0 0-0 0-0	1-20 0-0 0-0 0-0 0-0 0-0 0-0 0-0 0-0 0-0	0 1 1 1 1 0 2 0 0 0 0 3 0 2 2 0 0 13 0 0 0 0 0 0 0 0 0 0 0 0 0 0 0 0	0 0 0 0 0 0 0 0 0 0 0 0 0 0 0 0 0 0 0	0 1 0 0 0 0 0 0 0 0 0 0 0 0 0 0 0 0 0 0	1 1 2 0 0 0 0 0 1 1 0 0 0 8 1 1 1 1 1 2 0 0 2 0 0 1 1	9/20* 9/20* 10/18* 11/18* 11/18* 11/29* 11/29* 12/6 12/13* 12/20* 12/28* Totals 2010 CH Date 9/12* 9/19* 10/3* 10/17 10/24* 11/7* 11/14*	W W W L L W W W 6-9 W W W W L W W W L W W W L W W W L W W W L W W W L W W W W L W	PIT at SEA DET at ATL at CIN CLE ARZ at SF PHI at MIN STL GB at BAL MIN at DET  D BEARS Opp. DET at DAL GB at CAR SEA WAS AT BUF	9-7 8-6 6-6 6-6 10-4 15-11 10-5 15-9 10-9 2-1 5-3 14-10 8-2 12-10 147-97 Tkis-S 16-9 8-4 13-10 3-1 9-7 0-0 6-5	0-00 1-7 0-00 0-0-00 0-00 0-00 1-9 0-00 0-00 0-0	0-0 1-0 0-0 0-0 0-0 0-0 0-0 0-0 0-0 0-0	0 0 0 0 0 0 0 0 0 0 0 0 0 0 0 0 0 0 0	0 0 0 0 0 0 0 0 0 0 0 0 0 0 0 0 0 0 0	0 0 0 0 0 0 0 0 0 0 0 0 0 0 0 0 0 0 0	1 1 2 0 0 0 0 0 0 1 1 0 0 0 7 <b>TFL</b> 1 2 1 0 0 0
9/18* W 9/25* L 10/19* L 10/19* W 10/30* W 11/30* W 11/30* W 11/30* W 11/20* W 11/20* W 12/44* W 12/18* U 12/18* U 12/18* U 12/18* U 12/18* U 12/18* U 12/18* W 1/15* L 10/18* U 1/15* L 10/18* W 1/15* L 10/18* W 10/18* W 10/18* W 10/18* W 10/18* U 10/18* W 10/18* U	DET CIN at CLE MIN BALT at DET at NO SF CAR at TB GB at PIT ATL at GB at MIN I CAR BOBEARS Opp. at GB DET at MIN SEA BUF at ARZ SF MIA at NYG	12-5 - 9-5 - 10-6 - 10-8 - 10-8 - 10-8 - 10-8 - 10-8 - 10-8 - 10-6 - 10-8 - 10-6 - 10-8 - 10-6 - 10-8 - 10-6 - 10-8 - 10-6 - 10-6 - 10-8 - 10-6 - 10-8 - 10-6 - 10-8 - 10-6 - 10-8 - 10-	0-0 0-0 0-0 0-0 0-0 0-0 0-0 0-0 0-0 0-0	1-20 0-0 0-0 0-0 0-0 0-0 0-0 0-0 0-0 0-0	0 1 1 1 1 0 2 0 0 0 0 3 0 0 2 2 0 0 1 3 0 0 0 0 0 0 0 0 0 0 0 0 0 0 0 0	0 0 0 0 0 0 0 0 0 0 0 0 0 0 0 0 0 0 0	0 1 0 0 0 0 0 0 0 0 0 0 0 0 0 0 0 0 0 0	1 1 2 0 0 0 0 0 1 1 0 0 8 8 1 1 TFL 1 1 2 0 2 2 0 1 0 0	9/20* 9/20* 10/18* 10/18* 11/18* 11/18* 11/12* 11/22* 11/29* 12/26* 12/13* 12/28* 12/28* 13* Totals  2010 CH Date 9/12* 9/19* 10/10* 10/10* 10/10* 10/17* 11/14*	W W W L L W W C-9 IIICAGG W/L W W L L W W L W W W L W W W W W W W	PIT at SEA DET at ATL at CIN CLE ARZ at SF PHI STI GB at BAL MIN at DET  O BEARS Opp. DET at DAL GB at NYG at CAR SEA WAS at BUF MIN AT MIN AT MIN	9-7 8-6 6-6 10-4 15-11 10-5 15-9 17-9 2-1 15-3 14-10 147-97 18-4 13-10 3-1 3-7 0-0 6-5 9-4 6-6 6-6 6-6 6-6 6-6 6-6 6-6 6-6 6-6 6	0-0 1-7 0-0 0-0 0-0 0-0 0-0 0-0 0-0 0-0 0-0 0	0-0 1-0 0-0 0-0 0-0 0-0 0-0 0-0 0-0 0-0	0 0 0 0 0 0 0 0 0 0 0 0 0 0 0 0 0 0 0	0 0 0 0 0 0 0 0 0 0 0 0 0 0 0 0 0 0 0	0 0 0 0 0 0 0 0 0 0 0 0 0 0 0 0 0 0 0	1 1 2 0 0 0 0 0 1 1 0 0 0 7 7 TFL 1 2 1 0 0 0 1 1 1 0 0 0 1 1 1 0 0 0 1 1 1 0 0 0 0 1 1 1 0 0 0 0 0 1 1 1 0
9/18* W 9/25* L 10/9* L 10/16* W 10/16* W 10/23* W 11/13* W 11/13* W 11/127* W 11/27* W 11/27* L 12/18* L 12/18* L 12/18* L 12/18* L 12/18* U 1/1* L 1/18* U 1/1* L 1/18* U 1/19* U 1/19* U 1/10* W 1/19* U 1/	DET CIN at CLE MIN THE CLE CLE CLE CLE CLE CLE CLE CLE CLE CL	12-5 9-5 13-5 8-5 15-10 13-5 15-7 11-3 15-7 11-8 15-7 11-8 15-7 11-8 15-7 11-8 15-7 11-8 11-8 11-8 11-8 11-8 11-8 11-8 11	0-0 0-0 0-0 0-0 0-0 0-0 0-0 0-0 0-0 0-0	1-20 0-0 0-0 0-0 0-0 0-0 0-0 0-0 0-0 0-0	0 1 1 1 0 2 0 0 0 0 3 0 2 2 0 0 0 0 0 0 0 0 0 0	0 0 0 0 0 0 0 0 0 0 0 0 0 0 0 0 0 0 0	0 1 0 0 0 0 0 0 0 0 0 0 0 0 0 0 0 0 0 0	1	9/20* 9/20* 10/18* 10/18* 11/18* 11/8* 11/22* 11/22* 11/29* 12/3* 12/3* Totals  2010 CH Date 9/12* 10/13* 10/10* 10/17 10/24* 11/18* 11/18*	W W W L L W W M M W W W W W W W W W W W	PIT at SEA DET at ATL AT SEA DET at ATL	9-7 8-6 6-6 6-6 6-6 6-6 6-6 6-6 6-6 6-6 6-6	0-0 1-7 0-0 0-0 0-0 0-0 0-0 0-0 0-0 0-0 0-0 0	0-0 1-0 0-0 0-0 0-0 0-0 0-0 0-0 0-0 0-0	0 0 0 0 0 0 0 0 0 0 0 0 0 0 0 0 0 0 0	0 0 0 0 0 0 0 0 0 0 0 0 0 0 0 0 0 0 0	0 0 0 0 0 0 0 0 0 0 0 0 0 0 0 0 0 0 0	1 1 2 0 0 0 0 0 1 1 0 0 0 7 TFL 1 2 1 0 0 0 1 1 1 0 0 0 1 1 0 0 0 1 1 1 0 0 0 0 0 1 1 1 0
9/18* W 9/25* L 10/19* L 10/19* W 10/30* W 11/30* W 11/10* W 11/120* W 11/120* W 11/21* W 12/18* W 12/18* W 12/18* W 12/18* W 12/18* W 12/18* U 12/18* U 12/18* U 12/18* W 12/18* W 12/18* W 10/18* U 10/18* W 10/	DET CIN at CLE MIN THE CAR	12-5 9-5 13-5 8-5 12-6 8-5 15-10 11-3 18-4 15-7 11-4 17-8 10-8 9-7 170-8 10-6 9-7 12-9 5-6 10-6 11-8 15-7 14-7 14-7 14-7 14-7 14-7 14-7 14-7 14	0-0 0-0 1-9 0-0 0-0 0-0 0-0 0-0 0-0 0-0 0-0 0-0 0	1-20 0-0 0-0 0-0 0-0 0-0 0-0 0-0 0-0 0-0	0 1 1 1 1 0 0 0 0 0 3 0 2 2 2 0 0 0 0 0 0 0 0 0 1 1 0 0 0 0 1 1 0 0 0 1	0 0 0 0 0 0 0 0 0 0 0 0 0 0 0 0 0 0 0	0 1 0 0 0 0 0 0 0 0 0 0 0 0 0 0 0 0 0 0	1	9/20* 9/20* 10/18* 10/18* 11/18* 11/28* 11/29* 12/6 12/13* 12/20* 12/13* Totals 4 9/12* 9/12* 10/13* 10/10* 10/17 11/14* 11/18* 11/28* 12/12* 12/12*	W W W L L W W W G-9 HICAGI W W W W L W W W W W W W W W W W W W W	PIT at SEA DET at ATL	9-7. 8-6 6-6 6-6 6-6 10-4 15-11 10-5 15-9 10-9 2-1 17-9 10-9 2-1 147-97 147-97 16-9 8-2 13-10 6-5 13-9 6-6 11-8 11-4 10-5 7-3	0-0 1-7 0-0 0-0 0-0 0-0 0-0 0-0 0-0 0-0 0-0 0	0-0   1-0   1-0   1-0   1-0   1-0   1-0   1-1	0 0 0 0 0 0 0 0 0 0 0 0 0 0 0 0 0 0 0	0 0 0 0 0 0 0 0 0 0 0 0 0 0 0 0 0 0 0	0 0 0 0 0 0 0 0 0 0 0 0 0 0 0 0 0 0 0	1 1 2 0 0 0 0 0 1 1 0 0 7 7 TFL 1 2 1 0 0 0 1 1 1 0 0 0 0 0 0 0 0 0 0 0
9/18* W 9/25* L 10/19* L 10/19* L 10/19* W 10/30* W 11/13* W 11/12* W 11/27* W 11/27* L 12/11* L 12/118* L 12/15* L 12/15* L 2006 CHICAC 1/15* L 10/19* W 9/12* W 10/19* W 9/12* W 10/19* W 9/12* W 10/19* U 10/19* W 10/19* U 10/29* W 11/26* L 11/19* W	DET CIN at CLE MIN TAT CLE MIN TO THE CLE MIN TO THE CLE MIN TO THE CLE MIN TH	12-5 9-5 9-5 13-5 8-5 15-10 13-5 15-7 11-3 16-8 8-15-7 110-8 10-8 110-8 110-8 110-12 110-8 110-8 110-12 110-8 110-8 110-12 110-8 110-12 110-8 110-12 110-8 110-	0-0 0-0 0-0 0-0 0-0 0-0 0-0 0-0 0-0 0-0	1-20 0-0 0-0 0-0 0-0 0-0 0-0 0-0 0-0 0-0	0 1 1 1 1 0 0 0 0 0 3 0 2 2 2 0 0 0 0 0 0 0 0 0 0	0 0 0 0 0 0 0 0 0 0 0 0 0 0 0 0 0 0 0	0 1 0 0 0 0 0 0 0 0 0 0 0 0 0 0 0 0 0 0	1	9/20* 9/20* 10/14* 10/18* 11/12* 11/29* 11/29* 11/29* 12/20* 12/28* Totals  2010 CH Date 9/12* 10/13* 10/17* 10/14* 11/14* 11/18* 12/5* 12/12* 12/20*	W W W L L W W W G-9 IIICAGG W/L W W W L W W W W W W W W W W W W W W	PIT at SEA DET at ATL	9-7 8-6 6-6 6-6 6-6 6-6 6-6 6-6 6-6 6-6 6-6	0-0 1-7 0-0 0-0 0-0 0-0 0-0 0-0 0-0 1-9 0-0 0-0 0-0 0-0 0-0 0-0 0-0 0-0 0-0 0	0-0 1-0 0-0 0-0 0-0 0-0 0-0 0-0 0-0 0-0	0 0 0 0 0 0 0 0 0 0 0 0 0 0 0 0 0 0 0	0 0 0 0 0 0 0 0 0 0 0 0 0 0 0 0 0 0 0	0 0 0 0 0 0 0 0 0 0 0 0 0 0 0 0 0 0 0	1 1 2 0 0 0 0 0 1 1 1 0 0 0 7 7 TFL 1 0 0 0 1 1 0 0 0 0 0 0 0 0 0 0 0 0 0
9/18* W 9/25* L 10/16* W 10/30* W 11/30* W 11/30* W 11/120* W 11/120* W 11/120* W 11/120* U 12/18* L 12/18* L 12/18* W 12/18* L 12/18* W 12/18* L 12/18* U 1/15* L 12/18* W 10/18* W 10	DET CIN at CLE MIN BALT AT NE CAR AT THE CAR AT HE CAR A	12:5: 8:5: 13:5: 8:5: 13:5: 8:5: 13:5: 8:5: 13:6: 8:5: 13:6: 8:5: 13:6:	0-0 0-0 0-0 0-0 0-0 0-0 0-0 0-0 0-0 0-0	1-20 0-0 0-0 0-0 0-0 0-0 0-0 0-0 0-0 0-0	0 1 1 1 1 0 0 0 0 3 0 2 2 0 0 1 3 0 0 0 0 1 1 0 0 0 0 0 0 0 1 1 1 1	0 0 0 0 0 0 0 0 0 0 0 0 0 0 0 0 0 0 0	0 1 0 0 0 0 0 0 0 0 0 0 0 0 0 0 0 0 0 0	1	9/20* 9/20* 10/14* 10/18* 11/12* 11/29* 11/29* 11/29* 12/20* 12/28* Totals  2010 CH Date 9/12* 10/13* 10/17* 10/14* 11/14* 11/18* 12/5* 12/12* 12/20*	W W W L L W W W G-9 IIICAGG W/L W W W L W W W W W W W W W W W W W W	PIT at SEA DET at ATL	9-7 8-6 6-6 10-4 10-5 10-5 10-9 10-9 2-1 17-9 10-9 2-1 12-10 147-97 18-4 13-10 6-5 9-7 0-0 6-5 9-4 10-6 10-6 11-4 10-5 10-7 3 4-2 8-2 8-4 8-4 10-1 10-1 10-1 10-1 10-1 10-1 10-1 10	0-0 1-7 0-0 0-0 0-0 0-0 0-0 0-0 0-0 0-0 0-0 0	0-0 1-0 0-0 0-0 0-0 0-0 0-0 0-0 0-0 0-0	0 0 0 0 0 0 0 0 0 0 0 0 0 0 0 0 0 0 0	0 0 0 0 0 0 0 0 0 0 0 0 0 0 0 0 0 0 0	0 0 0 0 0 0 0 0 0 0 0 0 0 0 0 0 0 0 0	1 1 2 0 0 0 0 0 1 1 0 0 0 7 7 TFL 1 2 1 0 0 0 0 1 1 1 0 0 0 0 0 0 0 0 0 0
9/18* W 9/25* L 10/16* W 10/30* W 11/13* W 11/20* W 11/13* W 12/18* W 11/19* L 12/18* W 11/19* L 12/18* W 11/19* L 12/18* W 11/19* L 12/18* W 11/19* W 11/19	DET CIN at CLE MIN TATE CAR	12-5 8-5 13-5 13-5 13-5 13-5 13-5 13-5 13-5 13	0-0 0-0 0-0 0-0 0-0 0-0 0-0 0-0 0-0 0-0	1-20 0-0 0-0 0-0 0-0 0-0 0-0 0-0 0-0 0-0	0 1 1 1 0 2 0 0 0 3 0 2 2 2 0 0 0 13 0 0 0 0 1 1 1 1 1 1 0 0 1 1 1 1	0 0 0 0 0 0 1 0 0 0 0 0 1 0 0 0 0 0 1 0	0 1 0 0 0 0 0 0 0 0 0 0 0 0 0 0 0 0 0 0	1	9/20* 9/20* 10/18* 10/18* 11/12* 11/29* 12/6 12/13* 12/20* 12/28* 1/3* Totals 2010 CH Date 9/12* 9/12* 10/13* 10/17 10/14* 11/18* 11/28* 12/12* 12/26* 1/2* 12/26* 1/2* Totals	W W W L L W W W W L W W W W W W W W L W W W W L W W W W L W W W W L W W W W L W W W W L W W W W L W W W W W L W W W W L W W W W L W W W W L W W W W L W W W W L W W W W L W W W W L W W W W L W W W W L W W W W L W W W W L W W W W L W W W W L W W W W L W W W W W L W W W W L W W W W W L W W W W W L W W W W L W W W W L W W W W L W W W W W L W W W W W L W W W W W W L W W W W W L W W W W W W W W L W W W W W W L W	PIT at SEA DET AT SEA DET AT AT LA	9-7 8-6 6-6 10-4 10-5 10-5 10-9 10-9 2-1 17-9 10-9 2-1 12-10 147-97 18-4 13-10 6-5 9-7 0-0 6-5 9-4 10-6 10-6 11-4 10-5 10-7 3 4-2 8-2 8-4 8-4 10-1 10-1 10-1 10-1 10-1 10-1 10-1 10	0-0 1-7 0-0 0-0 0-0 0-0 0-0 0-0 0-0 0-0 0-0 0	0-0   1-0   1-0   1-0   1-0   1-0   1-0   1-1	0 0 0 0 0 0 0 0 0 0 0 0 0 0 0 0 0 0 0	0 0 0 0 0 0 0 0 0 0 0 0 0 0 0 0 0 0 0	0 0 0 0 0 0 0 0 0 0 0 0 0 0 0 0 0 0 0	1 1 2 0 0 0 0 0 1 1 0 0 0 7 TFL 1 2 1 0 0 0 0 1 1 0 0 0 0 0 0 1 1 1 0 0 0 0 0 0 0 1 1 1 0 0 0 0 0 0 0 0 1 1 0
9/18* W 9/25* L 10/16* W 10/30* W 11/30* W 11/30* W 11/30* W 11/30* W 11/20* W 11/21* L 12/18* W 12/25* W 1/15* L 12/18* W 1/15* L 12/18* W 1/15* L 12/18* W 1/15* L 1	DET CIN at CLE MIN BALT AT NO SF CAR AT THE GB AT THE MIN BALT AT LOT AT MIN MIN AT AT NO MIN AT THE AT LOT	12:5 - 8:5 - 13:5 - 8:5 - 13:5 - 8:5 - 13:5	0-0 0-0 0-0 0-0 0-0 0-0 0-0 0-0 0-0 0-0	1-20 0-0 0-0 0-0 0-0 0-0 0-0 0-0 0-0 0-0	0 1 1 1 0 0 0 0 0 0 0 1 2 0 0 0 1 1 1 1	0 0 0 0 0 0 0 0 0 0 0 0 0 0 0 0 0 0 0	0 1 0 0 0 0 0 0 0 0 0 0 0 0 0 0 0 0 0 0	1	9/20* 9/20* 10/14* 10/18* 11/12* 11/28* 11/29* 12/20* 12/28* 1/3* Totals  2010 CH Date 9/12* 9/19* 10/13* 10/17 10/24* 11/14* 11/18* 12/5* 12/12* 12/20* 12/20* 12/20* 12/20* 12/20* 12/20* 12/20* 12/20* 12/20* 12/20* 12/20* 12/20* 12/20*	W W W L L L L W W M M M L W W W W L W W W W	PIT AT SEA DET AT AT SEA DET AT AT LA CLE ARZ AT SEA DET AT AT LA CLE ARZ AT MIN STL GB AT BAL AT	9-7 8-6 6-6 6-6 10-4 15-11 10-5 15-9 10-9 2-1 17-9 12-10 147-97  TKIs-S 14-10 3-1 3-1 9-7 0-0 6-5 9-4 6-6 6-5 7-3 3-1 11-1 10-5 7-3 8-7 12-175	0-0 1-7 0-0 0-0 0-0 0-0 0-0 0-0 0-0 0-0 0-0 0	0-0 1-0 0-0 0-0 0-0 0-0 0-0 0-0 0-0 0-0	0 0 0 0 0 0 0 0 0 0 0 0 0 0 0 0 0 0 0	0 0 0 0 0 0 0 0 0 0 0 0 0 0 0 0 0 0 0	0 0 0 0 0 0 0 0 0 0 0 0 0 0 0 0 0 0 0	1 1 2 0 0 0 0 1 1 0 0 0 7 TFL 1 0 0 0 0 0 1 1 0 0 0 0 0 0 1 1 0 0 0 0 0 0 0 1 0 7
9/18* W 9/25* L 10/96* L 10/16* W 10/10/23* W 10/30* W 11/13* W 11/13* W 11/127* W 11/27* W 1/17* L 12/18* L 12/18* L 12/18* L 12/18* L 10/16* L 10/16* W 10/16* L 11/12* W 11/19* L 11/19* U 11	DET CIN at CLE MIN AT	12:5 - 8:5 - 13:5 - 8:5 - 13:5 - 8:5 - 13:5	0-0 0-0 0-0 0-0 0-0 0-0 0-0 0-0 0-0 0-0	1-20 0-0 0-0 0-0 0-0 0-0 0-0 0-0 0-0 0-0	0 1 1 1 1 0 2 0 0 0 0 0 0 1 1 2 0 0 1 1 1 1	0 0 0 0 0 0 0 0 0 0 0 0 0 0 0 0 0 0 0	0 1 0 0 0 0 0 0 0 0 0 0 0 0 0 0 0 0 0 0	1 1 2 2 0 0 0 0 1 0 0 0 1 1 0 0 8 8 1 TFL 1 1 1 2 2 0 1 1 0 0 0 1 1 0 0 0 1 1 0 0 0 1 1 0 0 0 1 1 0 0 0 1 1 0 0 0 1 1 0 0 0 1 1 0 0 0 1 1 0 0 0 1 1 0 0 0 0 1 1 0 0 0 0 1 1 0 0 0 0 1 1 0 0 0 0 0 1 1 0 0 0 0 0 1 1 0 0 0 0 0 1 1 0 0 0 0 0 0 1 1 0 0 0 0 0 0 1 1 0 0 0 0 0 0 1 1 0 0 0 0 0 0 0 1 1 0	9/20* 9/20* 10/14* 10/18* 11/12* 11/28* 11/29* 12/20* 12/28* 1/3* Totals  2010 CH Date 9/12* 9/19* 10/13* 10/17 10/24* 11/14* 11/18* 12/5* 12/12* 12/20* 12/20* 12/20* 12/20* 12/20* 12/20* 12/20* 12/20* 12/20* 12/20* 12/20* 12/20* 12/20*	W W W L L L L W W M M M L W W W W L W W W W	PIT AT SEA DET AT AT SEA DET AT AT LA CLE ARZ AT SEA DET AT AT LA CLE ARZ AT MIN STL GB AT BAL AT	9-7 8-6 6-6 6-6 10-4 15-11 10-5 15-9 10-9 2-1 17-9 12-10 147-97  TKIs-S 14-10 3-1 3-1 9-7 0-0 6-5 9-4 6-6 6-5 7-3 3-1 11-1 10-5 7-3 8-7 12-175	0-0 1-7 0-0 0-0 0-0 0-0 0-0 0-0 0-0 0-0 0-0 0	0-0 1-0 0-0 0-0 0-0 0-0 0-0 0-0 0-0 0-0	0 0 0 2 0 0 0 0 0 0 0 0 0 0 0 0 0 0 0 0	0 0 0 0 0 0 0 0 0 0 0 0 0 0 0 0 0 0 0	0 0 0 0 0 0 0 0 0 0 0 0 0 0 0 0 0 0 0	1
9/18* W 9/25* L 10/16* W 10/30* W 11/30* W 11/30	DET CIN at CLE MIN at CLE MIN at CLE MIN at CLE CAR at THE GB at PIT ATL at GB at PIT ATL at GB at PIT ATL at GB at MIN SEA BUF at GB BUF at MIN SEA BUF at MIN SEA BUF at MIN THE MIN SEA BUF at MIN THE MIN THE ATL THE AT	12:5: 8:5: 13:5: 1	0-0 0-0 0-0 0-0 0-0 0-0 0-0 0-0 0-0 0-0	1-20 0-0 0-0 0-0 0-0 0-0 0-0 0-0 0-0 0-0	0 1 1 1 0 2 0 0 0 0 3 0 2 2 2 0 0 0 0 0 0 0 0 0	0 0 0 0 0 0 0 0 0 0 0 0 0 0 0 0 0 0 0	0 1 0 0 0 0 0 0 0 0 0 0 0 0 0 0 0 0 0 0	1 1 2 0 0 0 0 0 1 1 0 0 0 1 1 1 2 0 0 1 0 0 0 1 0 0 0 1 0 0 0 1 0 0 0 1 0 0 0 1 0 0 0 1 0 0 0 1 0 0 0 1 0 0 1 0 0 0 1 0 0 1 0 0 0 1 0 0 1 0 0 1 0 0 1 0 0 1 0 0 1 0 0 0 1 0 0 1 0 0 0 1 0 0 0 1 0 0 0 1 0 0 0 1 0 0 0 1 0 0 0 1 0 0 0 1 0 0 0 1 0 0 0 1 0 0 0 1 0 0 0 1 0 0 0 1 0 0 0 1 0 0 0 1 0 0 0 1 0 0 0 1 0 0 0 1 0 0 0 1 0 0 0 0 1 0 0 0 1 0 0 0 0 1 0 0 0 0 1 0 0 0 0 1 0 0 0 0 1 0 0 0 0 0 1 0	9/20* 9/20* 10/14* 10/18* 11/12* 11/28* 11/29* 12/20* 12/28* 1/3* Totals  2010 CH Date 9/12* 9/19* 10/13* 10/17 10/24* 11/14* 11/18* 12/5* 12/12* 12/20* 12/20* 12/20* 12/20* 12/20* 12/20* 12/20* 12/20* 12/20* 12/20* 12/20* 12/20* 12/20*	W W W L L L L W W M M M L W W W W L W W W W	PIT AT SEA DET AT AT SEA DET AT AT LA CLE ARZ AT SEA DET AT AT LA CLE ARZ AT MIN STL GB AT BAL AT	9-7 8-6 6-6 6-6 10-4 15-11 10-5 15-9 10-9 2-1 17-9 12-10 147-97  TKIs-S 14-10 3-1 3-1 9-7 0-0 6-5 9-4 6-6 6-5 7-3 3-1 11-1 10-5 7-3 8-7 12-175	0-0 1-7 0-0 0-0 0-0 0-0 0-0 0-0 0-0 0-0 0-0 0	0-0 1-0 0-0 0-0 0-0 0-0 0-0 0-0 0-0 0-0	0 0 0 2 0 0 0 0 0 0 0 0 0 0 0 0 0 0 0 0	0 0 0 0 0 0 0 0 0 0 0 0 0 0 0 0 0 0 0	0 0 0 0 0 0 0 0 0 0 0 0 0 0 0 0 0 0 0	1 1 2 0 0 0 0 0 1 1 0 0 0 0 0 1 1 0 0 0 0
9/18* W 9/25* L 10/19* L 10/19* L 10/19* W 10/30* W 11/13* W 11/12* W 11/12* W 11/21* L 12/11* L 12/11* L 12/18* U 12/25* W 1/1* L 12/18* U 1/19* L 10/19* L 10/19* U 10/19* W 10/29* W 10/29* W 11/24* W 11/24* W 12/214* U	DET CIN at CLE MINN at CLE MINN at SEA MINN at STL TIB at NOT SEA MINN AT STL TIB AT SEA MINN AT STL TIB AT SEA MINN AT STL TIB AT AT SEA MINN AT STR TIB AT SEA MINN AT STR TIB AT SEA MINN AT STL TIB AT SEA MINN AT STR TIB AT	12:5: 9:5: 13:5: 8:5: 13:5: 8:5: 15:10: 8:5: 15:10: 13:4: 4:5: 7: 11:4: 7: 10:8: 8:7: 10:8: 8:7: 10:8: 8:7: 10:8: 8:7: 10:8: 10:6: 6: 10:8: 10:6: 6: 10:8: 10:6: 10:8: 10:6: 10:8: 10:6: 10:8: 1	0-0 0-0 1-9 0-0 0-0 0-0 0-0 0-0 0-0 0-0 0-0 0-0 0	1-20 0-0 0-0 0-0 0-0 0-0 0-0 0-0 0-0 0-0	0 1 1 1 0 2 0 0 0 3 0 2 2 2 0 0 1 1 0 0 0 0 0 0 1 1 1 1 1 1	0 0 0 0 0 0 0 0 0 0 0 0 0 0 0 0 0 0 0	0 1 0 0 0 0 0 0 0 0 0 0 0 0 0 0 0 0 0 0	1 1 2 0 0 0 0 0 0 1 1 0 0 0 1 1 0 0 0 1 1 0 0 0 1 1 0 0 0 1 1 0 0 0 1 1 0 0 0 1 1 0 0 0 1 1 0 0 0 1 1 0 1 1 0 1 1 0 1	9/20* 9/20* 10/14* 10/18* 11/12* 11/28* 11/29* 12/20* 12/28* 1/3* Totals  2010 CH Date 9/12* 9/19* 10/13* 10/17 10/24* 11/14* 11/18* 12/5* 12/12* 12/20* 12/20* 12/20* 12/20* 12/20* 12/20* 12/20* 12/20* 12/20* 12/20* 12/20* 12/20* 12/20*	W W W L L L L W W M M M L W W W W L W W W W	PIT at SEA DET AT SEA DET AT AT LA CLE ARZ AT SEA DET AT AT LA CLE ARZ AT MIN STL GB AT	9-7 8-6 6-6 6-6 10-4 15-11 10-5 15-9 10-9 2-1 17-9 12-10 147-97  TKIs-S 14-10 3-1 3-1 9-7 0-0 6-5 9-4 6-6 6-5 7-3 3-1 11-1 10-5 7-3 8-7 12-175	0-0 1-7 0-0 0-0 0-0 0-0 0-0 0-0 0-0 0-0 0-0 0	0-0 1-0 0-0 0-0 0-0 0-0 0-0 0-0 0-0 0-0	0 0 0 2 0 0 0 0 0 0 0 0 0 0 0 0 0 0 0 0	0 0 0 0 0 0 0 0 0 0 0 0 0 0 0 0 0 0 0	0 0 0 0 0 0 0 0 0 0 0 0 0 0 0 0 0 0 0	1
9/18* W 9/25* L 10/16* W 10/30* W 11/30* W 11/10* W 11/120* W 11/120* W 11/120* W 11/120* W 12/14* W 12/18* L 12/18* L 12/18* L 12/18* L 12/18* U 1/15* L 10/18* W 10/19* W 10	DET CIN at CLE MIN BALT AT LOS SF CAR AT BE GB AT PIT ATL AT LOS ST CAR AT HE CAR BE AT MIN BALT AT LOS SF CAR BALT AT LOS SF C	12:5: 8:5: 13:5: 8:5: 13:5: 8:5: 13:5: 8:5: 13:5	0-0 0-0 0-0 0-0 0-0 0-0 0-0 0-0 0-0 0-0	1-20 0-0 0-0 0-0 0-0 0-0 0-0 0-0 0-0 0-0	0 1 1 1 0 2 0 0 0 0 0 2 2 2 0 0 0 0 0 0	0 0 0 0 0 0 0 0 0 0 0 0 0 0 0 0 0 0 0	0 1 0 0 0 0 0 0 0 0 0 0 0 0 0 0 0 0 0 0	1 1 2 0 0 0 0 0 1 1 0 0 0 1 1 0 0 0 0 1 1 0 0 0 0 1 1 0 0 0 0 1 1 0 0 0 0 1 1 0 0 0 0 1	9/20* 9/20* 10/14* 10/18* 11/12* 11/28* 11/29* 12/20* 12/28* 1/3* Totals  2010 CH Date 9/12* 9/19* 10/13* 10/17 10/24* 11/14* 11/18* 12/5* 12/12* 12/20* 12/20* 12/20* 12/20* 12/20* 12/20* 12/20* 12/20* 12/20* 12/20* 12/20* 12/20* 12/20*	W W W L L L L W W M M M L W W W W L W W W W	PIT AT SEA DET AT AT SEA DET AT AT LA CLE ARZ AT SEA DET AT AT LA CLE ARZ AT MIN STL GB AT BAL AT	9-7 8-6 6-6 6-6 10-4 15-11 10-5 15-9 10-9 2-1 17-9 12-10 147-97  TKIs-S 14-10 3-1 3-1 9-7 0-0 6-5 9-4 6-6 6-5 7-3 3-1 11-1 10-5 7-3 8-7 12-175	0-0 1-7 0-0 0-0 0-0 0-0 0-0 0-0 0-0 0-0 0-0 0	0-0 1-0 0-0 0-0 0-0 0-0 0-0 0-0 0-0 0-0	0 0 0 2 0 0 0 0 0 0 0 0 0 0 0 0 0 0 0 0	0 0 0 0 0 0 0 0 0 0 0 0 0 0 0 0 0 0 0	0 0 0 0 0 0 0 0 0 0 0 0 0 0 0 0 0 0 0	1 1 2 0 0 0 0 0 1 1 0 0 0 0 0 1 1 0 0 0 0
9/18* W 9/25* L 10/19* L 10/19* L 10/19* W 10/30* W 11/13* W 11/12* W 11/12* W 11/21* L 12/11* L 12/11* L 12/18* U 12/25* W 1/1* L 12/18* U 1/19* L 10/19* L 10/19* U 10/19* W 10/29* W 10/29* W 11/24* W 11/24* W 12/214* U	DET CIN at CLE MIN BALT AT NE CAR AT PIT ATL BAT AT MIN BALT AT LB AT AT MIN BALT AT BALT BALT BALT BALT BALT BALT B	12:5: 9:5: 13:5: 8:5: 13:5: 8:5: 15:10: 8:5: 15:10: 13:4: 4:5: 7: 11:4: 7: 10:8: 8:7: 10:8: 8:7: 10:8: 8:7: 10:8: 8:7: 10:8: 10:6: 6: 10:8: 10:6: 6: 10:8: 10:6: 10:8: 10:6: 10:8: 10:6: 10:8: 1	0-0 0-0 0-0 0-0 0-0 0-0 0-0 0-0 0-0 0-0	1-20 0-0 0-0 0-0 0-0 0-0 0-0 0-0 0-0 0-0	0 1 1 1 0 2 0 0 0 0 0 2 2 2 0 0 0 0 0 0	0 0 0 0 0 0 0 0 0 0 0 0 0 0 0 0 0 0 0	0 1 0 0 0 0 0 0 0 0 0 0 0 0 0 0 0 0 0 0	1 1 2 0 0 0 0 0 0 1 1 0 0 0 1 1 0 0 0 1 1 0 0 0 1 1 0 0 0 1 1 0 0 0 1 1 0 0 0 1 1 0 0 0 1 1 0 0 0 1 1 0 1 1 0 1 1 0 1	9/20* 9/20* 10/14* 10/18* 11/12* 11/28* 11/29* 12/20* 12/28* 1/3* Totals  2010 CH Date 9/12* 9/19* 10/13* 10/17 10/24* 11/14* 11/18* 12/5* 12/12* 12/20* 12/20* 12/20* 12/20* 12/20* 12/20* 12/20* 12/20* 12/20* 12/20* 12/20* 12/20* 12/20*	W W W L L L L W W M M M L W W W W L W W W W	PIT AT SEA DET AT AT SEA DET AT AT LA CLE ARZ AT SEA DET AT AT LA CLE ARZ AT MIN STL GB AT BAL AT	9-7 8-6 6-6 6-6 10-4 15-11 10-5 15-9 10-9 2-1 17-9 12-10 147-97  TKIs-S 14-10 3-1 3-1 9-7 0-0 6-5 9-4 6-6 6-5 7-3 3-1 11-1 10-5 7-3 8-7 12-175	0-0 1-7 0-0 0-0 0-0 0-0 0-0 0-0 0-0 0-0 0-0 0	0-0 1-0 0-0 0-0 0-0 0-0 0-0 0-0 0-0 0-0	0 0 0 2 0 0 0 0 0 0 0 0 0 0 0 0 0 0 0 0	0 0 0 0 0 0 0 0 0 0 0 0 0 0 0 0 0 0 0	0 0 0 0 0 0 0 0 0 0 0 0 0 0 0 0 0 0 0	1 1 2 0 0 0 0 0 1 1 0 0 0 0 0 1 1 0 0 0 0



2011 CH	IICAGO	BEARS							
Date	W/L	Opp.	Tkls-S	Sk-YL	INT-Yds	PD	FF	FR	TFL
9/11*	W	ATL	7-2	0-0	0-0	0	0	0	0
9/18*	L	at NO	15-10	0-0	0-0	0	0	0	0
9/25*	L	GB	15-7	0-0	0-0	0	1	0	2
10/2*	W	CAR	9-6	0-0	0-0	1	0	0	0
10/10*	L	at DET	10-6	0-0	0-0	0	0	0	0
10/16*	W	MIN	5-3	0-0	0-0	0	0	0	0
10/23*	W	at TB	10-3	0-0	1-0	0	0	0	1
11/7*	W	at PHI	9-8	0-0	0-0	1	0	0	0
11/13*	W	DET	12-6	0-0	0-0	0	0	0	0
11/20*	W	SD	6-4	0-0	0-0	0	1	0	2
11/27*	L	at OAK	8-6	0-0	0-0	0	0	0	1
12/4*	L	KC	7-3	0-0	0-0	1	0	0	0
12/11*	L	at DEN	15-9	0-0	0-0	0	0	0	0
12/18*	L	SEA	7-3	0-0	0-0	0	0	0	2
12/25*	L	at GB	5-5	0-0	0-0	0	0	0	0
1/1*	W	at MIN	7-5	0-0	0-0	0	0	0	0
Totals	8-8		147-86	0-0	1-0	3	2	0	8
2012 CI	HICAG	D BEARS							
2012 CI Date	HICAG( W/L	O BEARS Opp.	Tkls-S	Sk-YL	INT-Yds	PD	FF	FR	TFL
<b>Date</b> 9/9*		Opp.	5-2	0-0	0-0	0	0	0	0
<b>Date</b> 9/9* 9/13*	W/L W L	Opp. IND at GB	5-2 9-6	0-0 0-0	0-0 0-0	0	0	0	0
Date 9/9* 9/13* 9/23*	W/L W L W	Opp. IND at GB STL	5-2 9-6 7-5	0-0 0-0 0-0	0-0 0-0 0-0	0 1 2	0	0	0 2 1
<b>Date</b> 9/9* 9/13*	W/L W L	Opp. IND at GB	5-2 9-6 7-5 4-4	0-0 0-0 0-0 0-0	0-0 0-0 0-0 1-74	0 1 2 0	0 0 0 1	0 0 0	0 2 1 1
Date 9/9* 9/13* 9/23*	W/L W L W	Opp. IND at GB STL at DAL at JAX	5-2 9-6 7-5	0-0 0-0 0-0 0-0 1-6	0-0 0-0 0-0 1-74 1-36	0 1 2 0	0 0 0 1	0 0 0 0	0 2 1 1
9/9* 9/13* 9/23* 10/1* 10/7* 10/22*	W/L W L W W W	Opp. IND at GB STL at DAL at JAX DET	5-2 9-6 7-5 4-4 6-5 8-4	0-0 0-0 0-0 0-0 1-6 0-0	0-0 0-0 0-0 1-74 1-36 0-0	0 1 2 0 0	0 0 0 1 0	0 0 0 0 0	0 2 1 1 1 0
Date 9/9* 9/13* 9/23* 10/1* 10/7*	W/L W L W W W	Opp. IND at GB STL at DAL at JAX DET CAR	5-2 9-6 7-5 4-4 6-5	0-0 0-0 0-0 0-0 1-6	0-0 0-0 0-0 1-74 1-36	0 1 2 0 0	0 0 0 1 0	0 0 0 0 0 0	0 2 1 1
Date 9/9* 9/13* 9/23* 10/1* 10/7* 10/22* 10/28* 11/4*	W/L W L W W W W W	Opp. IND at GB STL at DAL at JAX DET CAR at TEN	5-2 9-6 7-5 4-4 6-5 8-4 13-4 6-4	0-0 0-0 0-0 1-6 0-0 0-0	0-0 0-0 0-0 1-74 1-36 0-0 0-0	0 1 2 0 0 1 1	0 0 0 1 0 1	0 0 0 0 0 0	0 2 1 1 1 0 0
Date 9/9* 9/13* 9/23* 10/1* 10/7* 10/22* 10/28*	W/L W L W W W	Opp. IND at GB STL at DAL at JAX DET CAR at TEN HOU	5-2 9-6 7-5 4-4 6-5 8-4 13-4	0-0 0-0 0-0 1-6 0-0 0-0 0-0	0-0 0-0 0-0 1-74 1-36 0-0	0 1 2 0 0	0 0 0 1 0 1 0	0 0 0 0 0 0	0 2 1 1 1 0
Date 9/9* 9/13* 9/23* 10/1* 10/7* 10/22* 10/28* 11/4*	W/L W L W W W W W L L	Opp. IND at GB STL at DAL at JAX DET CAR at TEN	5-2 9-6 7-5 4-4 6-5 8-4 13-4 6-4 6-5 6-4	0-0 0-0 0-0 1-6 0-0 0-0 0-0 0-0	0-0 0-0 0-0 1-74 1-36 0-0 0-0	0 1 2 0 0 1 1 0 0	0 0 0 1 0 1 0 0	0 0 0 0 0 0 0	0 2 1 1 1 0 0 0
Date 9/9* 9/13* 9/23* 10/1* 10/7* 10/22* 10/28* 11/4* 11/11*	W/L W L W W W W W L	Opp. IND at GB STL at DAL at JAX DET CAR at TEN HOU at SF MIN	5-2 9-6 7-5 4-4 6-5 8-4 13-4 6-4 6-5	0-0 0-0 0-0 1-6 0-0 0-0 0-0 0-0 0.5-2	0-0 0-0 1-74 1-36 0-0 0-0 0-0	0 1 2 0 0 1 1 0 0	0 0 0 1 0 1 0 0	0 0 0 0 0 0 0	0 2 1 1 1 0 0 0 0
Date 9/9* 9/13* 9/23* 10/1* 10/7* 10/22* 10/28* 11/4* 11/11* 11/19* 11/25* 12/2*	W/L W L W W W W L L W	Opp. IND at GB STL at DAL at JAX DET CAR at TEN HOU at SF MIN SEA	5-2 9-6 7-5 4-4 6-5 8-4 13-4 6-4 6-5 6-4	0-0 0-0 0-0 1-6 0-0 0-0 0-0 0-0 0.5-2 0-0	0-0 0-0 1-74 1-36 0-0 0-0 0-0 0-0 0-0	0 1 2 0 0 1 1 0 0	0 0 0 1 0 1 0 0 0	0 0 0 0 0 0 0	0 2 1 1 1 0 0 0 0
Date 9/9* 9/13* 9/23* 10/1* 10/7* 10/22* 10/28* 11/4* 11/11* 11/19* 11/25* 12/2* 12/9*	W/L W L W W W W W L L L	Opp. IND at GB STL at DAL at JAX DET CAR at TEN HOU at SF MIN SEA at MIN	5-2 9-6 7-5 4-4 6-5 8-4 13-4 6-4 6-5 6-4 10-5 5-4	0-0 0-0 0-0 1-6 0-0 0-0 0-0 0.5-2 0-0 0-0	0-0 0-0 1-74 1-36 0-0 0-0 0-0 0-0 0-0 0-0	0 1 2 0 0 1 1 0 0 1 1 0	0 0 0 1 0 1 0 0 0	0 0 0 0 0 0 0 0	0 2 1 1 1 0 0 0 0 0 1
Date 9/9* 9/13* 9/23* 10/1* 10/7* 10/22* 10/28* 11/4* 11/11* 11/19* 11/25* 12/2*	W/L W U W W W W W L L L L L	Opp. IND at GB STL at DAL at JAX DET CAR at TEN HOU at SF MIN SEA	5-2 9-6 7-5 4-4 6-5 8-4 13-4 6-4 6-5 6-4 10-5 5-4	0-0 0-0 0-0 1-6 0-0 0-0 0-0 0-0 0.5-2 0-0	0-0 0-0 1-74 1-36 0-0 0-0 0-0 0-0 0-0	0 1 2 0 0 1 1 0 0 1 1 0	0 0 0 1 0 1 0 0 0 0	0 0 0 0 0 0 0 0 0 0 0 0 0 0 0 0	0 2 1 1 1 0 0 0 0
Date 9/9* 9/13* 9/23* 10/1* 10/7* 10/22* 10/28* 11/4* 11/11* 11/25* 12/2* 12/9* 12/16* 12/23*	W/L W U W W W W U U U U W U U U U U U U U	Opp. IND at GB STL at DAL DET CAR at TEN HOU at SF MIN GB at ARZ	5-2 9-6 7-5 4-4 6-5 8-4 13-4 6-5 6-4 10-5 5-4 11-7 13-9 9-6	0-0 0-0 0-0 0-0 1-6 0-0 0-0 0-0 0.5-2 0-0 0-0 0-0	0-0 0-0 1-74 1-36 0-0 0-0 0-0 0-0 0-0 0-0 0-0	0 1 2 0 0 1 1 0 0 1 1 0 0	0 0 0 1 0 0 0 0 0 0 0 0 0 0 0 0		0 2 1 1 0 0 0 0 1 0 1
Date 9/9* 9/13* 9/23* 10/1* 10/7* 10/22* 10/28* 11/4* 11/11* 11/19* 11/25* 12/2* 12/9* 12/16*	W/L W W W W W U L U U W U U U U U U U U U	Opp. IND at GB STL at DAL at JAX DET CAR at TEN HOU at SF MIN SEA at MIN GB	5-2 9-6 7-5 4-4 6-5 8-4 13-4 6-4 6-5 6-4 10-5 5-4 11-7	0-0 0-0 0-0 0-0 1-6 0-0 0-0 0-0 0.5-2 0-0 0-0 0-0	0-0 0-0 1-74 1-36 0-0 0-0 0-0 0-0 0-0 0-0 0-0	0 1 2 0 0 1 1 0 0 1 1 0	0 0 0 1 0 1 0 0 0 0	0 0 0 0 0 0 0 0 0 0 0 0 0 0 0 0	0 2 1 1 1 0 0 0 0 0 1 0 1

0010 0		0.05400							
		O BEARS							
Date	W/L	Opp.	Tkls-S	Sk-YL	INT-Yds	PD	FF	FR	TFL
9/8*	W	CIN	11-6	0-0	0-0	0	0	0	- 1
9/15*	W	MIN	10-8	0-0	0-0	1	0	0	- 1
9/22*	W	at PIT	9-5	1-9	0-0	1	1	0	- 1
9/29*	L	at DET	14-10	0-0	0-0	0	1	0	0
10/6*	L	NO	19-11	0-0	0-0	0	0	0	4
10/10*	W	NYG	6-3	1-7	0-0	1	0	0	- 1
10/20*	L	at WAS	6-3	0-0	0-0	2	0	0	- 1
			II.	NACTIVE	GAMES 8-1	14			
12/22*	L	at PHI	5-2	0-0	0-0	0	0	0	0
12/29*	L	GB	7-3	1-5	0-0	0	0	0	- 1
Totals	4-5		87-51	3-21	0-0	5	2	0	10

<sup>\*</sup>Denotes Game Started

## **WANNA BE LIKE MIKE**

Former Bears linebacker Mike Singletary is the franchise's all-time leader in Pro Bowl selections, earning 10 appearances during his 12-year career (1981-92). Singletary is followed on the list by fellow Hall of Famers Walter Payton (9 selections), Doug Atkins (8), Dick Butkus (8) and Bill George (8), and linebackers Brian Urlacher (8) and Lance Briggs (7).

Since the first Bears players earned Pro Bowl honors in 1951, a total of 86 Bears players have earned a total of 226 Pro Bowl selections.

Listed below are all Bears players who earned four or more selections while the third column lists current Bears players who have been named to the team at least one time. LB Lance Briggs has eanred seven Pro Bowl selections while WR Brandon Marshall earned a Pro Bowl nod in his first two seasons with the team and has five total selections, earning the honor on two occasions with Denver and once with Miami. The entire list by individual selections earned can be found on page 254, by year on pages 432-434.

Name, Pos	<b>Pro Bowls</b>
Mike Singletary, LB	10
Walter Payton, RB	9
Doug Atkins, DE	8
Dick Butkus, LB	8
Bill George, LB	8
Brian Urlacher, LB	8
Lance Briggs, LB	
Jay Hilgenberg, C	7
Stan Jones, G	7
Olin Kreutz, C	6
Rick Casares, RB	5

Name, Pos Pro E	<u> Bowls</u>
Mike Ditka, TE	5
Joe Fortunato, LB	5
Gale Sayers, RB	5
Neal Anderson, RB	4
George Connor, T/LB	4
Richard Dent, DE	4
Dave Duerson, S	4
Dan Hampton, DE/DT	4
Richie Petitbon, DB	4
Ed Sprinkle, DE	4
Fred Williams, DT	4

Current Bears, Pos	Pro Bowl
Lance Briggs, LB	7
Brandon Marshall, WR	2 (5)
Matt Forté, RB	2
Tim Jennings, CB	2
Charles Tillman, CB	2
Robbie Gould, PK	1
Alshon Jeffery, WR	1
Kyle Long, G	1

Number in ( ) denotes total Pro Bowl selections





PRO CAREER: Enters second year with the Bears and sixth NFL season with experience at both tackle positions and guard. seeing a majority of his playing time during his first season in Chicago as a sixth eligible lineman... Has played in 50 games with 34 starts for Jacksonville (2009-12) and Chicago (2013) during NFL career... Started 23 games at RT, 7 at LG and 4 as a sixth eligible lineman... One of three rookies to start 15-plus games for the Jaguars in 2009, all of them coming at RT.

CAREER TRANSACTIONS: Drafted in the 2nd round (39th overall) of the 2009 NFL draft by the Jacksonville Jaquars... Signed 4-year contract with the Jaguars (8/1/09)... Signed 1-year contract with the Bears (4/16/13)... Signed 1-year contract with Chicago (4/3/14). SIGNED through 2014

2013 SEASON: Appeared in final 13 games for Chicago starting 4 of them as a sixth eligible lineman... Did not commit a penalty in 235 snaps during the season... Saw action at RT in Game 16 vs. GB (12/29) when starter Jordan Mills left the game due to injury. GAMES PLAYED-STARTED: 13-4

PREVIOUS SEASONS: 2012 - Played in 11 games making 5 starts at LG for the Jaguars. 2011 - Was hampered by a back injury and played in only 4 games with 3 starts in Jacksonville... Was inactive for 5 games and was placed on IR on Nov. 14. 2010 - Started first 7 games at RT before he suffered a season-ending shoulder injury... Was placed on injured reserve on Oct. 26. 2009 - Started 15 games as a rookie RT, the third-most by a rookie OT in Jaquars history... Started season-opener on 9/13 at IND, joining Eugene Monroe as the first pair of rookie tackles to start on opening day in the NFL since 1982 when Luis Sharpe and Tootie Robbins started for the St. Louis Cardinals.

COLLEGE CAREER: Started all 37 games played in three seasons at Arizona (2006-08)... Played first two seasons at RT (24 games) before switching to LT as a junior (13 games)... Registered 289 knockdowns, 34 down-field blocks and 43 TD-resulting blocks, grading 85.6 for blocking consistency... Was penalized just four times on 2,461 snaps... Earned All-America honorable mention by The NFL Draft Report and first-team all-Pac 10 as a junior... Third-team All-America selection and all-Pac 10 first-team selection by The NFL Draft Report, while starting all 12 games at RT as a sophomore... Started all 12 games as a redshirt freshman at RT, earning first-team Freshman All-America honors from The NFL Draft Report... Selected honorable mention all-Pac 10 by the league's coaches... Spent 2005 season on the scout team and did not play in any games... Graduated in 2011 with a degree in creative writing.

PERSONAL: Has a daughter, Sondra Eleanor Parsons... Attended John Burroughs High School (Burbank, Calif.)... Named Foothill League co-lineman of the year as a senior... Added Los Angeles Times all-region San Fernando Valley honors and named Super Prep All-American... Competed in the Cali-Florida All-Star game in Miami... Started at LT as a senior and at RT his first two seasons... Also lettered in basketball and track, setting school records in the shot put and discus... Four-time Honor Roll student and Scholar-Athlete Award winner... Father, Jeff, played basketball at Jacksonville University... Mother, Abbie, is a Columbia University graduate and journalist. She owns a personal training business... Comes from a family of athletes, actors, writers and painters... His grandmother, Estelle Parsons, won an Academy Award for her role as Blanche Barrow in the 1967 film, "Bonnie and Clyde"... Born in New York, N.Y.

#### EBEN BRITTON'S NFL STATISTICS

REGULAR SEASON

GAMES PLAYED-STARTED - 50-34: 2009 JAX (15-15); 2010 JAX (7-7); 2011 JAX (4-3); 2012 JAX (11-5); 2013 CHI (13-4)





PRO CAREER: Played in 5 games for the Bears in 2012, starting the final 3 contests of the season at LG... Spent 2013 season on Chicago's active roster but was inactive all 16 contests... Made NFL debut on December 2, 2012 versus Seattle and made first career start on December 16, 2012 versus Green Bay at LG... Spent first 10 weeks of 2012 season on Bears practice squad after joining the team in offseason as an undrafted rookie free agent.

CAREER TRANSACTIONS: Entered NFL as an undrafted free agent with Chicago (4/29/12)... Waived by Chicago (8/31/12)... Signed to Bears practice squad (9/1/12)... Elevated to Chicago's active roster (11/21/12). SIGNED THROUGH 2014

2013 - Spent entire season on Bears active roster but was inactive for all 16 regular season contests.

PREVIOUS SEASONS: 2012 - Played in 5 contests, including 3 starts at LG for Chicago... Made NFL debut in Week 13 vs. SEA (12/2)... Made first career NFL start in Week 15 vs. GB (12/16) at LG... Spent first 10 weeks of 2012 season on Bears practice squad before being elevated to active roster (11/21)... Inactive in Week 11 vs. MIN (11/25).

COLLEGE: A two-year starter at Troy... A first-team all-Sun Belt selection, started all 12 games at left tackle his senior year... Graded out at 87 percent on the season with 878 snaps... Was penalized just two times while racking up a team-high 110 knockdown blocks... Started all 13 games at left tackle for the Trojans as a junior... Led the team with 66 knockdown blocks... Attended Southwest Mississippi CC for two years... Named a second team All-Mississippi Junior College performer following his sophomore season.

PERSONAL: Was a two-time all-state selection in Class 2A while attending Amite County (MS) High School... Was considered to be one of the top offensive line prospects in Mississippi as a senior... Won 2005 Mississippi state weightlifting championship.

## JAMES BROWN'S NFL STATISTICS

REGULAR SEASON

GAMES PLAYED-STARTED - 5-3: 2012 CHI (5-3)

## OFFENSIVE LINEMEN SCORES

Since the AFL-NFL merger in 1970, five Bears offensive lineman have scored a touchdown. Edwin Williams was the last Bears offensive lineman to score a touchdown, doing so on December 25, 2011 at Green Bay when he recovered a fumble in the end zone.

<u>Player</u>	<u>Date</u>	Opp.	<u>TD</u>
Edwin Williams	12/25/11	at GB	Fumble recovery in end zone
John St. Clair	9/16/07	vs. KC	2-yard pass from Rex Grossman
Marcus Spears	10/13/96	at NO	1-yard pass from Dave Krieg
George Seals	10/10/71	vs. NO	Fumble recovery in end zone
Rich Coady	11/29/70	at BAL	1-yard pass from Jack Concannon





PRO CAREER: Two-time Pro Bowler (2011-12) has started 78-of-82 games played in seven seasons at left tackle for New Orleans (2007-12) and Chicago (2013)... Since becoming a starter in 2009, his teams have ranked in the top five in NFL for for fewest sacks allowed each season... In first season with the Bears (2013), started all 16 games at LT on line that allowed just 30 sacks, tied for fourth fewest in the NFL... During his time as a starter for New Orleans (2009-12), Saints offense allowed just 96 sacks, tied for fewest in the NFL, led the NFL in total offense (413.6 ypg) and was second in scoring offense (29.7 ppg)... Started all 16 contests in each of the last four seasons... Anchored the Saints offensive line during their Super Bowl Championship season in 2009, starting 14 of 15 games played... Started all 6 postseason contests played at left tackle, including Super Bowl XLIV.

HONORS AND AWARDS: 2012 - Pro Bowl. 2011 - Pro Bowl: Madden Most Valuable Protectors of the Year (Offensive Line Award); Madden Most Valuable Protectors Award (Week 9). 2010 - Madden Most Valuable Protectors Award (Week 6). 2009 - Madden Most Valuable Protectors of the Year.

CAREER TRANSACTIONS: Drafted in the fourth round (125th overall) by New Orleans in the 2007 NFL Draft... Signed 3-year contract with the Saints (6/20/07)... Signed 1-year contract with New Orleans (4/13/10)... Signed 2-year contract with Saints (7/29/11)... Signed 5-year contract with Chicago (3/12/13). SIGNED through 2017

2013 SEASON: Started all 16 games at LT for Chicago on 0-line that allowed just 30 sacks, tied for fourth fewest in the NFL... Helped Bears offense set franchise records in net yards (6,109), gross passing yards (4,450), net passing yards (4,281), completion percentage (64.4), passing touchdowns (32), passer rating (96.9), first downs (344) and passing first downs (215) in first season with the team.... Chicago's 445 points scored in 2013 were second-most in team history... Helped pave way for first 1,000-yard rusher of career (M. Forte, 1,339 yards). GAMES PLAYED-STARTED: 16-16

PREVIOUS SEASONS: 2012 - Named to second-consecutive Pro Bowl after starting all 16 games at LT for New Orleans, anchoring line that was tied for third in the NFL in fewest sacks allowed... Saints were second in the NFL in total offense (410.9 yards per game) and third in scoring (28.8 points per game)... Helped block for Drew Brees who became first QB in NFL history with multiple 5,000-yard passing seasons (2011 and 2012), as he threw for 5,177 yards, third most in NFL single-season history... Offense compiled 6,574 total net yards, 11th most in NFL single-season history. 2011 - Named to first career Pro Bowl after starting all 16 games at LT for Saints, as offensive line allowed just 24 sacks, tied for second fewest in the NFL... Saints offense set an NFL single-season record with 7,474 net yards and ranks fifth in NFL history in total points (547)... Anchored offensive line that was key to helping Saints lead the NFL in total offense (467.1 yards per game) and finished second in scoring (34.2 points per game)... Helped block for QB Drew Brees who set an NFL single-season record with 5,476 passing yards... Started both postseason contests at LT. 2010 - Anchored New Orleans offensive line by starting all 16 games at LT as line allowed 26 sacks, fifth fewest in the NFL... Saints offense was sixth in the NFL in total offense (372.5 yards per game) and third in passing offense (277.6 net yards per game)... Started New Orleans' lone postseason contest at LT. 2009 - Started 14 of 15 games played at LT for Super Bowl Champion Saints... Offensive line allowed just 20 sacks, fourth fewest in the NFL... New Orleans led NFL in scoring offense (31.9 points per game) and total offense (403.8 yards per game)... Started all 3 postseason contests at LT, including Super Bowl XLIV... Inactive vs. NYJ (10/4) with knee and ankle injuries. 2008 - Appeared in 2 contests on special teams... Inactive for 12 games, DNP in 2 contets. 2007 - Saw action in 1 contest, his NFL debut at HOU (11/18), on special teams... Inactive for 14 games, DNP in 1 contest.



COLLEGE: Four-year starter at Towson... All-Atlantic 10 selection at LT in 2006... Finished career with a streak of 38 consecutive starts... Earned third-team all-league honors as a junior... Posted 72 knockdown blocks and was third-team all-Atlantic 10 as a sophomore, his first full season as a starter... Started 5 games in 2003 after redshirting in 2002.

PERSONAL: Attended King George (Va.) High School, where he was a standout in football, basketball and baseball... Honorable mention all-state selection at tackle... Scheduled an annual golf tournament to raise book scholarships for student athletes from his hometown of King George, Va... Has worked as a substitute teacher and done community service work at various NAACP events.

## **JERMON BUSHROD'S NFL STATISTICS**

#### REGULAR SEASON

GAMES PLAYED-STARTED - 66-62: 2007 NO (1-0); 2008 NO (2-0); 2009 NO (15-14); 2010 NO (16-16); 2011 NO (16-16); 2012 NO (16-16).

GAMES PLAYED-STARTED - 6-6: 2009 NO (3-3); 2010 NO (1-1); 2011 NO (2-2).

## **COME-FROM-BEHIND WINS**

						(Regular s	season only)						
		Never	La	arges	t Def	icit	1		Never	La	arges	st Def	icit
	Wins	trailed	1-3	4-7	8-10	11+	<u></u>	Wins	trailed	1-3	4-7	8-10	11+
1980	7	5				14 pts. at DET	1998	4	2				17 pts vs. DET
1981	6	3		2			1999	6		4			
1982	3	2				11 pts. vs. DET	2000	5	3				
1983	8	4		3			2001	13	7		3		19 pts. vs. SF;
1984	10	4	4	2									14 pts. vs. CLE
1985	15	9			2	12 pts. vs. TB;	2002	4				2	
						14 pts. at TB	2003	7	4		2		15 pts. vs. OAK
1986	14	7	3	2	2		2004	5		2	2		14 pts. at NYG
1987	11	5		3		14 pts. vs. KC;	2005	-11	5	5			
						20 pts. at TB	2006	13	7		3		20 pts. at ARZ
1988	12	7	3	2			2007	7	2	2			14 pts. vs. DEN
1989	6	4					2008	9	4	2			11 pts. vs. GB
1990	11	5	3	3			2009	7	3		3		13 pts. at SEA
1991	11	2	3	5			2010	11	2	2	4		11 pts. vs. DET;
1992	5	4											10 pts. vs. GB;
1993	7	5				11 pts. at KC							11 pts. vs. NYJ
1994	9	4	2	3			2011	8	4	2			
1995	9	5		3			2012	10	6	2			12 pts. vs. CAR
1996	7	2	2	2		14 pts vs. OAK	2013	8	2		4		
1997	4	2				15 pts at MIA							





PRO CAREER: Joined the Bears in 2014 after appearing in 13 games with 10 starts over four seasons (2010-13) with the Carolina Panthers... Completed 157-of-299 passes (52.5 completion percentage) for 1,558 yards, 3 touchdowns and 9 interceptions... Has 57 rushing yards on 23 carries (2.5 ypc)... All 13 appearances came in 2010 rookie season... Spent 2013 season on Injured Reserve due to a shoulder injury... Made NFL debut on September 12, 2010 at the New York Giants... Started first NFL game on September 26, 2010 versus Cincinnati... Has 1 career game with a 100-plus passer rating (107.6, versus Arizona on December 19, 2010).

CAREER TRANSACTIONS: Entered NFL as a second round selection (48th overall) in the 2010 NFL Draft with Carolina... Signed 4-year contract with Panthers (7/28/10)... Waived/Injured by Carolina (8/31/13)... Signed 1-year contract with Chicago (6/5/14). SIGNED through 2014

2013 SEASON: Spent regular season on Carolina's reserve/injured list due to a shoulder injury. GAMES PLAYED-GAMES STARTED: 0-0

PREVIOUS SEASONS: 2012 - Inactive all 16 regular season games for Carolina. 2011 - Spent season on Panthers 53-man roster but was inactive all 16 regular season games. 2010 - Made 10 starts and 13 appearances during rookie season with Carolina... Completed 157-of-299 passing attempts (52.5 percentage) for 1,558 yards, 3 touchdowns and 9 interceptions... Added 57 rushing yards on 23 carries (2.5 ypc)... Connected with RB Jonathan Stewart on a 55-yard scoring strike for first career touchdown pass at NO (10/3)... Had 1 contest with 100-plus passer rating (107.6 vs. ARZ on 12/19).

COLLEGE: A three-year starter (2007-09) at Notre Dame, completing 695-of-1,110 pass attempts for 8,148 yards, 60 touchdowns and 27 interceptions... Started 34-of-35 games played... Second in school history in career passing yards, passing attempts and completions... Third in school annals in career passing touchdowns... 3,722 passing yards and 28 passing touchdowns in 2009 as a junior both rank third in school single-season annals... One of only two players in Notre Dame history to average over 300 yards passing per game in a single-season (310.17 ypg in 2009) along with Brady Quinn (326.6 ypg in 2005)... 2008 Hawai'i Bowl Co-MVP with WR Golden Tate after setting school bowl-game record with 401 yards passing and 5 touchdowns (on 22-of-26 passing)... Named 2009 Second-team All-America by CBS Sportsline... Majored in sociology.

PERSONAL: Attended Oaks Christian High School in Westlake Village, Calif... Received the Ball Park National High School Playerof-the-Year Award at the U.S. Army All-American Bowl... Was named USA Today Offensive Player-of-the-Year, received National High School Offensive Player-of-the-Year Award from the Touchdown Club of Columbus (Ohio) and was named finalist for Sam B. Nicola award, presented annually to the top high school player as senior... Was named co-player of the year and first-team All-America by Parade Magazine... Named a first-team All-America by Scout.com... Completed 194-of-281 passes for 3,428 yards, 49 touchdowns and 6 interceptions in 15 games as a senior, also rushing for 7 scores... Helped lead Oaks Christian to four consecutive CIF-Southern Section championships... 42-0 record as a starter.



	LISEN'S	NIEI	CTAT	TETTCE

RE	GUI	AR SEASON												
Ye	ar	Team		GP-GS	Att	Cmp	Pct	Yds	Yds/Att	TD	Int	Lg	Sk-Yds	Rating
20	10	Carolina		13-10	299	157	52.5	1,558	5.2	3	9	55t	33-223	58.4
Re	cor	d as Starter	: 1-9 (.1	00) - 201	0 (1-9).									

ADDITIONAL STATS: Fumbles-Lost -- (9-2): 2010 (9-2).

Year	Team	Rush	Yds	Avg	Lg	TD
2010	Carolina	23	57	2.5	11	0

#### SEASON / CAREER / PLAYOFF HIGHS

	2013	Career	Playoff
Attempts	None	34, at SEA (12/5/10)	None
Completions	None	19, at ATL (1/2/11)	None
Passing Yards	None	195, at CLE (11/28/10)	None
TD Passes	None	1, three times	None
Interceptions	None	1, nine times	None
Longest Completion	None	55t, at NO (10/3/10)	None

JIMMY CLAUSEN GAME-BY-GAME PASSING 1-9 Regular Season Starting Record (0-0 Postseason Record)

#### 2010 CAROLINA PANTHERS

Date	W/L	Opp.	Att	Cmp	Yds	Pct.	TD	INT	Lg	Sk/Lst	Rtg
9/12	L	at NYG	2	0	0	0.0	0	0	-	0/0	39.6
9/19	L	TB	13	7	59	53.8	0	1	19	0/0	33.8
9/26*	L	CIN	33	16	188	48.5	0	1	44	1/8	53.6
10/3*	L	at NO	21	11	146	52.4	1	0	55t	3/13	90.6
10/10*	L	CHI	22	9	61	40.9	0	1	16	5/34	29.7
DNP Ga	mes 6	3-7									
11/7	L	NO	18	8	47	44.4	0	1	13	2/21	28.5
11/14*	L	at TB	29	16	191	55.2	0	0	34	2/9	75.5
Inactiv	e Gam	ne 10									
11/28*	L	at CLE	28	16	195	57.1	0	1	32	3/20	63.8
12/5*	L	at SEA	34	18	169	52.9	0	1	39	3/17	54.7
12/12*	L	ATL	24	14	107	58.3	0	1	22	5/31	51.9
12/19*	W	ARZ	19	13	141	68.4	1	0	29	2/15	107.6
12/23*	L	at PIT	23	10	72	43.5	0	1	15	4/27	33.2
1/2*	L	at ATL	33	19	182	57.6	1	1	31	3/28	70.5
Totals	1-9		299	157	1558	52.5	3	9	55t	33/223	58.4

## **PRIME-TIME BEARS**

The Bears are scheduled to make five appearances on primetime television during the 2014 regular season. Chicago went 4-1 in primetime during the 2013 regular season on NFLN's Thursday Night Football (1-0), NBC's Sunday Night Football (1-1), ESPN's Monday Night Football (2-0).

The Bears first primetime contest of the 2014 season is Week 2 at San Francisco on NBC's Sunday Night Football. Eight days later, the Bears play on ESPN's Monday Night Football against the Jets in New Jersey. Chicago plays a third nationally-televised game on the road against the Green Bay Packers in Week 10 on NBC's Sunday Night Football. Chicago plays two regular season primetime contests at home in back-to-back Weeks: Week 14 vs. Dallas on Thursday Night Football and Week 15 vs. New Orleans on ESPN's Monday Night Football.

Chicago is also set to play in a nationally-televised preseason game at Soldier Field vs. the Jacksonville Jaguars on Thursday, August 14 on ESPN.

The Bears are 27-35 all time on Monday Night Football (15-11 at home; 12-24 on the road); 14-19 on Sunday Night Football (5-9 at home; 9-10 on the road) and 5-4 on Thursday Night Football (2-0 at home; 3-4 on the road) during the regular season.





PRO CAREER: Appeared in 27 games with 2 starts over four seasons with the Jacksonville Jaguars (2010-11) and Chicago Bears (2012-13), collecting 35 tackles, 1.5 sacks, 1 TFL, 1 pass break up and a fumble recovery.

CAREER TRANSACTIONS: Signed as an undrafted free agent by the New York Giants (4/25/10)... Waived by the Giants (9/4/10)... Signed to the Giants practice squad (9/5/10)... Signed by Jacksonville (11/13/10)... Signed a 1-year deal with the Jaguars (7/29/11)... Signed a 1-year contract by Chicago (5/23/12)... Signed a 1-year contract with Bears (3/14/13)... Signed a 1-year contract with Chicago (3/9/14). SIGNED through 2014

2013 SEASON: Played in 5 games, making his first 2 career starts before being placed on IR with a knee injury... Before the injury, paced the Bears defensive line with 12 tackles, including 1 sack. GAMES PLAYED-GAMES STARTED: 5-2

PREVIOUS SEASONS: 2012 - Appeared in 9 games for Chicago, recording 13 tackles and one tackle for loss. 2011 - Appeared in 12 games for Jacksonville, assisting in 10 tackles... Recorded half sack, a fumble recovery and 1 pass break up. 2010 -Appeared in 1 game for the Jaguars, making NFL debut at TEN (12/5).

COLLEGE: Finished collegiate career with 160 tackles (87 solo), 9 sacks, 1 forced fumble and 1 interception... Named firstteam all-ACC as a senior... Started all 12 games in his final season and totaled 76 tackles, 6 sacks and 10.5 tackles for loss... Played in 12 games as a junior with five starts and finished with 36 tackles... Played in all 13 games as sophomore as reserve NT... Had 31 tackles, 5 tackles for loss and 2 sacks... Appeared in all 12 games as a freshman and produced 17 tackles, 1 sack, 4 tackles for loss and 5 quarterback pressures.

PERSONAL: Attended King & Low-Heywood Thomas High School in Stamford, Conn... Played FB, TB, TE, WR, DT, LB and QB throughout his career... Played DE primarily as a senior but also saw action for four games at OB due to injuries... Also lettered in basketball and baseball... Father, Allen, played basketball at Alaska-Anchorage.

.,	_					ackle				Inter	•				umble		Mis	
Year	Team	GP	GS	Tot	S	Α	Sk	Yds	No	Yds	Lg	TD	PD	FF	FR	Yds	TFL	STT
2010	Jacksonville	1	0	0	0	0	0.0	0.0	0	0	0	0	0	0	0	0	0	0
2011	Jacksonville	12	0	10	0	10	0.5	2.0	0	0	0	0	1	0	1	0	0	0
2012	Chicago	9	0	13	7	6	0.0	0.0	0	0	0	0	0	0	0	0	1	0
2013	Chicago	5	2	12	7	5	1.0	5.0	0	0	-	0	0	0	0	0	0	0
Bears	totals	14	2	25	14	11	1.0	5.0	0	0	-	0	0	0	0	0	1	0
NFL to	otals	27	2	35	14	21	1.5	7.0	0	0	-	0	1	0	1	0	1	0
SEAS	ON / CAREER / PL	AYOFF I	11GHS 2013					С	areer					Pla	yoff			
Tackl	es		4, vs	. MIN (9	9/15).			5	, vs. C	AR (10	/28/12	2)		Nor	ne			
Solos			2, th	ree tim	es			4	, vs. C	CAR (10	/28/1	2)		Nor	ne			
Sacks	3		1, vs.	NO (10	/6)			S	ame					Nor	ne			
										OU (11/								



#### NATE COLLIN'S GAME-BY-GAME DEFENSIVE STATS 0-2 Regular Season Starting Record

2010 1/	ACKSO	NVILLE JA	GUARS						
Date	W/L	Opp.	Tkls-S	Sk-YL	INT-Yds	PD	FF	FR	TFL
12/5	W	at TEN	0-0	0-0	0-0	0	0	0	0
Totals	0-0		0-0	0-0	0-0	0	0	0	0
2010 1/	rckeu	NVILLE JA	SHADS						
Date	W/L	Opp.	Tkls-S	Sk-YL	INT-Yds	PD	FF	FR	TFL
9/11	W	TEN	0-0	0-0	0-0	0	0	0	0
9/25	Ĺ	at CAR	0-0	0-0	0-0	0	0	0	Ō
10/2	Ĺ	NO	0-0	0-0	0-0	0	0	0	Ō
10/30	Ĺ	at HOU	1-0	0-0	0-0	ī	ō	ō	ō
11/13	W	at IND	2-0	0.5-2	0-0	0	0	0	0
11/20	L	at CLE	0-0	0-0	0-0	0	0	0	0
11/27	L	HOU	1-0	0-0	0-0	0	0	0	0
12/5	L	SD	1-0	0-0	0-0	0	0	0	0
12/11	W	TB	0-0	0-0	0-0	0	0	1	0
12/15	L	at ATL	3-0	0-0	0-0	0	0	0	0
12/24	L	at TEN	1-0	0-0	0-0	0	0	0	0
1/1	W	IND	1-0	0-0	0-0	0	0	0	0
Totals	0-0		10-0	0.5-2	0-0	1	0	1	0
2012 C	HICAG	O BEARS							
Date	W/L	Орр.	Tkls-S	Sk-YL	INT-Yds	PD	FF	FR	TFL
10/28	W	CAR	5-4	0-0	0-0	0	0	0	0
11/4	W	at TEN	3-1	0-0	0-0	0	0	0	0
11/11	L	HOU	0-0	0-0	0-0	0	0	0	1
11/19	L	at SF	0-0	0-0	0-0	0	0	0	0
11/25	W	MIN	1-1	0-0	0-0	0	0	0	0
12/2	L	SEA	0-0	0-0	0-0	0	0	0	0
12/9*	L	at MIN	2-0	0-0	0-0	0	0	0	0
12/16*	L	GB	0-0	0-0	0-0	0	0	0	0
12/23	W	at ARI	2-1	0-0	0-0	0	0	0	0
Totals	0-0		13-7	0-0	0-0	0	0	0	1

	-								
2013 C	HICAG	D BEARS							
Date	W/L	Opp.	Tkls-S	Sk-YL	INT-Yds	PD	FF	FR	TFL
9/8	W	CIN	1-0	0-0	0-0	0	0	0	0
9/15	W	MIN	4-2	0-0	0-0	0	0	0	0
9/22	W	at PIT	2-1	0-0	0-0	0	0	0	0
9/29*	L	at DET	3-2	0-0	0-0	0	0	0	0
10/6*	L	NO	2-2	1-5	0-0	0	0	0	0
10/10		NYG		11	JURED RES	SERVE			
10/20		at WAS		11	JURED RES	SERVE			
11/4		at GB		11	JURED RES	SERVE			
11/10		DET		11	JURED RES	SERVE			
11/17		BAL		11	JURED RES	SERVE			
11/24		at STL		11	JURED RES	SERVE			
12/1		at MIN			JURED RES				
12/9		DAL		11	IJURED RES	SERVE			
12/15		at CLE		11	JURED RES	SERVE			
12/22		at PHI			JURED RES				
12/29		GB		11	IJURED RES	SERVE			
Totals	0-2		12-7	1-5	0-0	0	0	0	0
*Denot	es Gai	me Started							

#### **BLOWN LEADS** (Regular season only) Never Largest Lead Largest Lead Never 1-3 4-7 8-10 11+ 1-3 4-7 8-10 11+ Losses led Losses led 1980 9 1998 12 11 vs. MIN; 1981 10 6 15 at TB 13 vs. SEA 1982 6 1999 10 4 17 at TB 1983 8 2000 11 6 2 8 3 1984 6 2001 3 1985 1 2002 12 6 3 20 vs. NO; 1986 2 21 vs. NE; 14 vs. NO; 11 at GB 1987 4 14 at DEN 2003 9 5 11 vs. STL; 1988 4 3 14 at GB 1989 10 2004 11 8 3 1990 5 2005 5 1991 5 3 2006 3 1992 11 6 2007 9 14 vs. CIN; 20 at MIN 2008 7 3 1 14 at CAR 1993 9 4 2009 9 3 1994 7 4 2010 5 2 1995 7 3 3 4 2011 8 1996 9 4 2012 6 4 2 1997 12 4 14 at DET 2013 8



PRO CAREER: Started 40-of-45 games played in three seasons (2011-13) with the Bears recording 230 tackles - including 3 TFLs - 6 INTs, 13 PBUs, 1 forced fumble, 1 fumble recovery... Added 4 special teams stops... Set career-highs in games played (16), starts (16), tackles (95), interceptions (3), pass break ups (7) and forced fumbles (1), in 2013... Made first career start vs. MIN (10/16/11)... Recorded first career INT in London vs. TB (10/23/11).

CAREER TRANSACTIONS: Drafted in the third round (93rd overall) of the 2011 NFL Draft (4/29/11)... Signed a 4-year contract with Chicago (7/29/11). SIGNED through 2014

2013 SEASON: Started all 16 contests, setting career-highs in tackles (95), interceptions (3), pass break ups (7) and forced fumbles (1)... Added 1 tackle for a loss... One of four players on Bears defense to start every contest along with Julius Peppers, James Anderson and Tim Jennings. GAMES PLAYED-STARTED: 16-16

PREVIOUS SEASONS: 2012 - Started all 15 contests in which he appeared, recording 87 tackles - including 1 TFL - 2 INTs and 5 PBUs and his first career fumble recovery... Added 1 special teams tackle... Started Games 1-15 at FS... Inactive Game 16 at DET (12/30) due to a hamstring injury. 2011 - Started 9 of 14 games played, collecting 48 tackles (24 solo) - including 1 TFL - 1 INT and 1 PBU... Added 3 special teams tackles... Made first career start vs. MIN (10/16)... Recorded first career INT in London vs. TB (10/23)... Started Games 6-14) at FS... Injured ankle in Week 15 vs. SEA (12/18)... Missed last two contests after being placed on Injured Reserve (12/19) due to ankle injury.

COLLEGE CAREER: Played in 50 games at Cal (2007-10), making 17 starts (12 at safety, 5 at corner) for the Golden Bears... Made switch from corner to safety and started all 12 games at safety as a senior... Finished with 157 tackles (100 solo), 4 TFLs, 2 INTs and 11 PBUs... Added 1 forced fumble and 1 fumble recovery... Returned 3 kickoffs for 55 yards and blocked a punt that he returned for a touchdown... Earned first-team all-Pac 10 honors as a senior... Honorable mention freshman All-American (The Sporting News, Scout Media).

PERSONAL: Went to Loyola High School (Los Angeles, Calif.) where he was an all-Far West selection by SuperPrep... Posted 58 tackles with 4 INTs and caught 43 passes for 614 yards and 4 TDs as a senior... Helped team to CIF Division I title as a junior, collecting 38 tackles and 2 INTs.

				Ta	ckles	S			Inter	cepti	ons		Fu	umble	:S	Mis	sc.
Year Team	GP	GS	Tot	S	Α	Sk	Yds	No	Yds	Lg	TD	PD	FF	FR	Yds	TFL	STI
2011 Chicago	14	9	48	24	24	0.0	0.0	1	0	0	0	1	0	0	0	1	3
2012 Chicago	15	15	87	57	30	0.0	0.0	2	70	35	0	5	0	1	0	1	1
2013 Chicago	16	16	95	71	24	0.0	0.0	3	38	13	0	7	1	0	0	1	0
NFL totals	45	40	230	152	78	0.0	0.0	6	118	35	0	13	1	1	0	3	4
NFL totals SEASON / CAREER /			230	152	78	0.0		6 areer	118	35	0	13	l 1	1 yoff	0	3	4
	PLAYOFF H	11GHS 2013					C	areer						yoff	O	3	4
SEASON / CAREER /	PLAYOFF H	11GHS 2013 9, thr	ee time	es			C:12	areer	AL (10/	1/12)			Nor	yoff ne	0	3	4



#### CHRIS CONTE'S GAME-BY-GAME DEFENSIVE STATS 14-10 Regular Season Starting Record (0-0 Postseason)

2011 CF		D BEARS							
Date	W/L	Opp.	Tkls-S	Sk-YL	INT-Yds	PD	FF	FR	TFL
9/11	W	ATL	0-0	0-0	0-0	0	0	0	0
9/18	L	at NO	4-1	0-0	0-0	0	0	0	0
9/25	L	GB	0-0	0-0	0-0	0	0	0	0
10/2	W	CAR	0-0	0-0	0-0	0	0	0	0
10/10	L	at DET	0-0	0-0	0-0	0	0	0	0
10/16*	W	MIN	6-3	0-0	0-0	0	0	0	0
10/23*	W	at TB	5-1	0-0	1-0	1	0	0	0
11/7*	W	at PHI	5-4	0-0	0-0	0	0	0	0
11/13*	W	DET	4-2	0-0	0-0	0	0	0	0
11/20*	W	SD	4-3	0-0	0-0	0	0	0	0
11/27*	L	at OAK	5-2	0-0	0-0	0	0	0	0
12/4*	L	KC	5-3	0-0	0-0	0	0	0	0
12/11*	L	at DEN	6-2	0-0	0-0	0	0	0	0
12/18*	L	SEA	4-3	0-0	0-0	0	0	0	1
12/25	L	at GB	- 1	NJURED	RESERVE				
1/1	W	at MIN	- 1	NJURED	RESERVE				
Totals	5-4		48-24	0-0	1-0	1	0	0	1
2012 CI									
		U BEARS							
Date	W/L		Tkls-S	Sk-YL	INT-Yds	PD	FF	FR	TFL
		Opp.	Tkls-S 9-3	Sk-YL 0-0	INT-Yds 1-35	PD 1	<b>FF</b> 0	FR 0	TFL 0
Date	W/L	Opp.							
<b>Date</b> 9/9*	W/L W	Opp.	9-3	0-0	1-35	1	0	0	0
<b>Date</b> 9/9* 9/13*	W/L W L	Opp. IND at GB	9-3 4-3	0-0 0-0	1-35 0-0	1 0	0	0	0
<b>Date</b> 9/9* 9/13* 9/23*	W/L W L W	Opp. IND at GB STL	9-3 4-3 4-3	0-0 0-0 0-0	1-35 0-0 0-0	1 0 0	0 0 0	0 0 0	0 0 0
9/9* 9/13* 9/23* 10/1*	W/L W L W W	Opp. IND at GB STL at DAL	9-3 4-3 4-3 12-9	0-0 0-0 0-0 0-0	1-35 0-0 0-0 0-0	1 0 0 0	0 0 0	0 0 0	0 0 0
9/9* 9/13* 9/23* 10/1* 10/7*	W/L W L W W W	Opp. IND at GB STL at DAL at JAX	9-3 4-3 4-3 12-9 7-4	0-0 0-0 0-0 0-0 0-0	1-35 0-0 0-0 0-0 0-0	1 0 0 0	0 0 0 0	0 0 0 0	0 0 0 0
9/9* 9/13* 9/23* 10/1* 10/7* 10/22*	W/L W L W W W	Opp. IND at GB STL at DAL at JAX DET	9-3 4-3 4-3 12-9 7-4 6-6	0-0 0-0 0-0 0-0 0-0	1-35 0-0 0-0 0-0 0-0 0-0	1 0 0 0 0	0 0 0 0 0	0 0 0 0 0	0 0 0 0 1
9/9* 9/13* 9/23* 10/1* 10/7* 10/22* 10/28*	W/L W L W W W W	Opp. IND at GB STL at DAL at JAX DET CAR	9-3 4-3 4-3 12-9 7-4 6-6 11-5	0-0 0-0 0-0 0-0 0-0 0-0	1-35 0-0 0-0 0-0 0-0 0-0	1 0 0 0 0	0 0 0 0 0	0 0 0 0 0	0 0 0 0 1 0
9/9* 9/13* 9/23* 10/1* 10/7* 10/22* 10/28* 11/4*	W/L W L W W W W W	Opp. IND at GB STL at DAL at JAX DET CAR at TEN	9-3 4-3 4-3 12-9 7-4 6-6 11-5 1-0	0-0 0-0 0-0 0-0 0-0 0-0 0-0	1-35 0-0 0-0 0-0 0-0 0-0 0-0	1 0 0 0 0 0 0	0 0 0 0 0 0	0 0 0 0 0 0	0 0 0 0 1 0
9/9* 9/13* 9/23* 10/1* 10/7* 10/22* 10/28* 11/4* 11/11	W/L W L W W W W W L	Opp. IND at GB STL at DAL at JAX DET CAR at TEN HOU	9-3 4-3 4-3 12-9 7-4 6-6 11-5 1-0 3-3	0-0 0-0 0-0 0-0 0-0 0-0 0-0	1-35 0-0 0-0 0-0 0-0 0-0 0-0 0-0	1 0 0 0 0 0 0 0	0 0 0 0 0 0	0 0 0 0 0 0 0	0 0 0 0 1 0 0
9/9* 9/13* 9/23* 10/1* 10/7* 10/22* 10/28* 11/4* 11/11 11/19*	W/L W L W W W W W L L	Opp. IND at GB STL at DAL at JAX DET CAR at TEN HOU at SF	9-3 4-3 12-9 7-4 6-6 11-5 1-0 3-3 9-4	0-0 0-0 0-0 0-0 0-0 0-0 0-0 0-0	1-35 0-0 0-0 0-0 0-0 0-0 0-0 0-0	1 0 0 0 0 0 0 0	0 0 0 0 0 0 0	0 0 0 0 0 0 0	0 0 0 0 1 0 0 0
9/9* 9/13* 9/23* 10/1* 10/7* 10/22* 10/28* 11/4* 11/11 11/19*	W/L W L W W W W W L L	Opp. IND at GB STL at DAL at JAX DET CAR at TEN HOU at SF MIN	9-3 4-3 4-3 12-9 7-4 6-6 11-5 1-0 3-3 9-4 6-4	0-0 0-0 0-0 0-0 0-0 0-0 0-0 0-0 0-0	1-35 0-0 0-0 0-0 0-0 0-0 0-0 0-0 0-0 1-35	1 0 0 0 0 0 0 0 0 0	0 0 0 0 0 0 0	0 0 0 0 0 0 0	0 0 0 0 1 0 0 0
9/9* 9/13* 9/23* 10/1* 10/7* 10/22* 10/28* 11/4* 11/11 11/19* 11/25* 12/2*	W/L W L W W W W L L W	Opp. IND at GB STL at DAL at JAX DET CAR at TEN HOU at SF MIN SEA	9-3 4-3 4-3 12-9 7-4 6-6 11-5 1-0 3-3 9-4 6-4 1-1	0-0 0-0 0-0 0-0 0-0 0-0 0-0 0-0 0-0	1-35 0-0 0-0 0-0 0-0 0-0 0-0 0-0 0-0 1-35	1 0 0 0 0 0 0 0 0 0	0 0 0 0 0 0 0 0	0 0 0 0 0 0 0 1 0 0	0 0 0 0 1 0 0 0 0
9/9* 9/13* 9/23* 10/1* 10/7* 10/22* 10/28* 11/11 11/19* 11/25* 12/2* 12/9*	W/L W L W W W W L L U	Opp. IND at GB STL at DAL at JAX DET CAR at TEN HOU at SF MIN SEA at MIN	9-3 4-3 4-3 12-9 7-4 6-6 11-5 1-0 3-3 9-4 6-4 1-1 7-5	0-0 0-0 0-0 0-0 0-0 0-0 0-0 0-0 0-0 0-0	1-35 0-0 0-0 0-0 0-0 0-0 0-0 0-0 0-0 1-35 0-0	1 0 0 0 0 0 0 0 0 0	0 0 0 0 0 0 0 0	0 0 0 0 0 0 0 1 0 0	0 0 0 0 1 0 0 0 0
9/9* 9/13* 9/23* 10/1* 10/7* 10/22* 10/28* 11/4* 11/11 11/19* 11/25* 12/2* 12/9* 12/16*	W/L W L W W W W L L L	Opp. IND at GB STL at DAL at JAX DET CAR at TEN HOU at SF MIN SEA at MIN GB	9-3 4-3 4-3 12-9 7-4 6-6 11-5 1-0 3-3 9-4 6-4 1-1 7-5 5-5	0-0 0-0 0-0 0-0 0-0 0-0 0-0 0-0 0-0 0-0	1-35 0-0 0-0 0-0 0-0 0-0 0-0 0-0 1-35 0-0 0-0	1 0 0 0 0 0 0 0 0 0 1 0		0 0 0 0 0 0 0 1 0 0 0	0 0 0 0 1 0 0 0 0 0

2013 C	HICAG	O BEARS							
Date	W/L	Opp.	Tkls-S	Sk-YL	INT-Yds	PD	FF	FR	TFL
9/8*	W	CIN	4-1	0-0	0-0	0	0	0	0
9/15*	W	MIN	4-3	0-0	0-0	0	0	0	0
9/22*	W	at PIT	7-7	0-0	1-13	1	0	0	0
9/29*	L	at DET	9-7	0-0	0-0	0	0	0	0
10/6*	L	NO	6-5	0-0	0-0	1	0	0	0
10/10*	W	NYG	8-7	0-0	0-0	0	0	0	0
10/20*	L	at WAS	6-4	0-0	0-0	0	0	0	0
11/4*	W	at GB	1-1	0-0	0-0	0	1	0	0
11/10*	L	DET	2-2	0-0	1-35	2	0	0	0
11/17*	W	BAL	6-4	0-0	0-0	0	0	0	1
11/24*	L	at STL	7-5	0-0	0-0	0	0	0	0
12/1*	L	at MIN	7-6	0-0	0-0	0	0	0	0
12/9*	W	DAL	9-7	0-0	0-0	0	0	0	0
12/15*	W	at CLE	4-2	0-0	0-0	2	0	0	0
12/22*	L	at PHI	9-7	0-0	0-0	0	0	0	0
12/29*	L	GB	6-3	0-0	1-0	1	0	0	0
Totals	8-8		95-71	0-0	3-38	7	2	0	1

<sup>\*</sup>Denotes Game Started

## **KICKOFF WEEKEND WINS**

The Bears own 54 opening-day victories overall, most in the NFL. The Dallas Cowboys are 36-17-1 on opening day and their .676 opening-day win percentage is tops in league history.

New England currently has the longest opening day win streak with 10, while Cleveland sits on the other end of the spectrum with nine consecutive season-opening losses.

#### OPENING GAME RECORDS OF NFL TEAMS

						iges	t Streaks
AFC				Pct.			
DEN	34	19		.639	4	4	W-2
HOU	7	5	0	.583	4	3	W-4
JAX	- 11	8	0	.579	6	3	L-2
SD	31	23	0	.574	6	6	L-1
NE	30	24	0	.556	10	3	W-10
PIT	40	35	4	.532	8	3	L-3
MIA	25	22		.531	11	5	W-1
KC	28	26	0	.519	7	4	W-1
TEN	28	26	0	.519	4	3	W-1
IND	35	34		.507	8	8	W-1
BAL	9	9	0	.500	5	4	L-1
NYJ	25	29	0	.463	3	5	W-3
OAK	25	29	0	.453	5	8	L-2
CLE	27	34	0	.443	5	9	L-9
CIN	20	26	0	.435	4	4	L-2
BUF	21	33	0	.389	6	5	L-2

DAL	36	17		0.676	17	5	W-2
NYG	49	35	5	0.579	4	3	L-3
GB	52	38	3	0.575	5	6	L-2
MIN	29	23		0.557	5	3	L-1
DET	45	37	2	0.548	10	4	W-3
SF	34	29		0.539	5	3	W-3
ATL	25	23	0	0.521	5	3	L-1
STL	39	37	0	0.513	5	6	W-1
WAS	40	38	4	0.512	6	5	L-1
PHI	34	45		0.431	5	9	W-3
ARI	38	53	2	0.419	6	7	L-1
TB	15	23	0	0.395	3	5	L-1
SEA	14	24	0	0.368	3	8	W-1
NO	17	30	0	0.362	3	6	W-1
CAR	6	13	0	0.316	3	5	L-5





PRO CAREER: Enters sixth season in Chicago as franchise leader in career passer rating (83.1), completions (1,258), attempts (2,090), passing yards (14,913) and passing yards per game (222.6), ranking second in completion percentage (60.2) and passing touchdowns (101) in 67 games played as a member of the Bears... For his NFL career, has started all 104 games played in eight seasons with Denver (2006-08) and Chicago (2009-13), completing 2,020 of 3,310 pass attempts (61.0 percent) for 23,937 yards, 155 touchdowns and 112 interceptions for a QB rating of 84.6... Has added 1,234 rushing yards and six touchdowns on 285 career carries (4.3 ypc)... Earned Pro Bowl nod after 2008 season... First quarterback in Bears franchise history to post three 3,000-yard passing seasons (2009, 2010 and 2012)... Six-time team captain with Denver (2008) and Chicago (2009-13)... Posted a 27-3 record (.900) as a starter when accumulating a QB rating over 100.0 in the regular season (1-0 in playoffs)... Thrown for 300+ yards 19 times during his career, including 9 as a member of the Bears, tied for most in franchise history... Became the first quarterback in Bears franchise history to post back-to-back seasons with 20+ TD passes (2009-10)... Became the fastest Bears QB to throw for 3,000 yards, doing so in just 13 games to start 2009 season... Holds Chicago franchise records for single-season attempts (555) and completions (336) in 2009... One of four players in NFL history to reach the 4,500-yard passing mark in one of his first three seasons: Dan Marino (1984), Drew Bledsoe (1994) and Matthew Stafford (2011)... Is currently second in Broncos franchise history in completion percentage (minimum 500 attempts), sixth in completions, passing yards and passing touchdowns, and seventh in attempts... Became the first rookie in NFL history to throw multiple TD passes in each of his first four games... In 2 postseason starts, completed 21-of-42 passes for 354 yards with 2 TDs and 1 INT... Posted 2 rushing TDs and 2 passing TDs in playoff game vs. SEA (1/16/11), one of three players in NFL history to accomplish the feat along with Otto Graham and Colin Kaepernick.

HONORS AND AWARDS: 2010 - NFC Offensive Player of the Week vs. PHI (11/28). 2009 - NFC Offensive Player of the Week vs. MIN (12/28). 2008 - Pro Bowl; AFC Offensive Player of the Month (9/08); AFC Offensive Player of the Week at CLE (11/6); FedEx Air NFL Player of the Week at CLE (11/6), at NYJ (11/30) and vs. KC (12/7).

CAREER TRANSACTIONS: Drafted by Denver in the first round (11th overall) of the 2006 NFL Draft... Signed by the Broncos (7/27/06)... Traded to Chicago (4/2/09)... Signed 2-year contract extension with the Bears (10/20/09)... Signed 7-year contract with Chicago (1/2/14). SIGNED through 2020

2013 SEASON: Started all 11 games played, completing 224-of-355 passing attempts for 2,621 yards, 19 touchdowns and 12 interceptions for a 89.2 passer rating, the sixth-highest passer rating in single-season franchise history... 63.1 completion percentage and 238.3 passing yards per game were both second-highest in franchise annals... Had two 300-yard passing games (9/29 vs. DET and 10/6 vs. NO)... Had two game-winning touchdown drives in the fourth quarter (9/8 vs. CIN and 9/15 vs. MIN)... Part of an offense that set franchise single-season records in net yards (6,109), gross passing yards (4,450), net passing yards (4,281), passing touchdowns (32), completion percentage (64.4%), passer rating (96.9), first downs (344) and passing first downs (215) while ranking second in Bears history in points scored (445). GAMES PLAYED-STARTED: 11-11

PREVIOUS SEASONS: 2012 - Completed 255 of 434 passing attempts (58.8 percent) for 3,033 yards, 19 touchdowns and 14 interceptions for an 81.3 passer rating... 3,033 passing yards were seventh most in single-season franchise history, 255 completions were eighth and 19 touchdown passes were 10th... Added career-high 233 yards rushing on 41 attempts (5.7 ypc)... Started all 15 games played... Missed Game 10 at SF (11/19) due to a concussion. 2011 - Finished with a QB rating of 85.7, completing 182-of-314 passes for 2,319 yards in 10 starts... Tossed 13 TDs and 7 INTs... Carried the ball 18 times for 55 yards (3.1 avg) and 1 TD... Had two 300-yard passing games (312 - Week 1 vs. ATL and 302 - Week 3 vs. GB). 2010 - Finished



with a QB rating of 86.3, completing 261-of-432 passes for 3,274 yards in 15 starts... Tossed 23 TDs and 16 INTs... Carried the ball 50 times for 232 yards (4.6 avg) and 1 TD... Finished seventh in the NFL in yards per attempt (7.58)... Posted a career-high 146.2 OB rating vs. PHI (11/28), throwing a career-high 4 TD passes... Completed 21-of-42 passes for 354 yards, 2 TDs and 1 INT in 2 postseason games, including a OB rating of 111.3 in NFC Divisional Playoff vs. SEA (1/16). 2009 - Set franchise mark for single-season completions (336) and attempts (555), while throwing for 3,666 yards - the second highest mark in franchise history... Threw a career-high 27 TDs, third-most in Bears single-season annals... Became the fifth OB in Bears history to start all 16 games in a season... Finished with a passer rating over 100.0 on five occasions... Ran for 176 yards on 43 carries (4.3 ypc), the sixth most yards of any QB. 2008 - Broncos team captain, starting all 16 games, completing 384 of 616 attempts for 4,526 yards, including 8 games of 300+ yards... Completions and passing yards both rank second in Broncos single-season history... Ranked third in the league and led the AFC in passing yards... Became the third player in League annals to throw for more than 4,500 yards and rush for more than 200 yards in a single season (Daunte Culpepper, 2004; Warren Moon, 1990)... Threw his 50th career touchdown pass in his 33rd game, becoming the fastest player in Denver history to reach that mark. 2007 - In his first full season as a starting quarterback for Denver, completed 297-of-467 (63.6 percent) passes for 3,497 yards, 20 touchdowns and 14 interceptions for an 88.1 passer rating in 16 starts... Rushed for 205 yards on 44 carries (4.7 avg.) and 1 TD to rank fourth in the league in rushing among quarterbacks... Posted five games with a completion percentage of at least 70 percent. 2006 - Started the final five games of his rookie season after being named Denver's starter on Nov. 27... Completed 81-of-137 (59.1%) passes for 1,001 yards with nine TDs and five INTs... Became the first rookie in NFL history (second player overall) to throw multiple touchdown passes in each of his first four games played... Also became just the second rookie in league history (fifth player overall) to throw at least two touchdown passes in each of his first four starts... Posted the second-highest TD percentage (6.6) and third-highest TD-to-INT ratio (1.8) among NFL rookies since 1970 (with at least 125 passing attempts) and set Denver rookie records for passer rating (88.5) and completion percentage (59.1).

COLLEGE: Three-year captain started all 45 career games played at Vanderbilt University (2002-05) where he completed 710-of-1,242 passes for 8,697 yards with 59 touchdowns and 34 interceptions... Rushed for 1,256 yards on 453 career rushes with 17 touchdowns... Set school career records for total offense (9,953 yards), touchdown passes (59), passing yards (8,697), pass completions (710), pass attempts (1,242) and combined touchdowns (76)... Ranked ninth in the nation in total offense (298.9 yards per game) as a senior while completing 273-of-462 passes for 3,073 yards, 21 touchdowns and nine interceptions as he became the first Commodore to be named Southeastern Conference Offensive Player of the Year (coaches and media) since 1967... Named a finalist for the Johnny Unitas Golden Arm Award (nation's top senior quarterback) as well as a first-team all-SEC pick by the league's coaches after leading the conference with a schoolrecord 3,288 yards of total offense... Became the first quarterback in school history to record four consecutive 300-yard passing performances as a senior with a stretch that included Vanderbilt's first win against Tennessee since 1982 in its season finale in Knoxville, Tenn... Started 11 games for the Commodores as a redshirt freshman, earning third-team freshman All-America honors from The Sporting News and first-team freshman all-SEC accolades from the league's coaches and the Associated Press.

PERSONAL: Started at quarterback and safety for three years at Heritage Hills High School in Lincoln City, Ind.... Received first-team all-state honors (Associated Press) as a senior, leading the school to a 15-0 record and its first state title by hauling in a game-winning 12-yard touchdown pass off a lateral to win the championship... Connected on 122-of-202 passes for 2,252 yards with 31 touchdowns while rushing 65 times for 493 yards with 11 touchdowns during his senior campaign... Also was a first-team all-state selection in basketball and garnered honorable mention all-state accolades as a shortstop... Completed his bachelor's degree in human and organizational development from Vanderbilt in December 2005... Grew up in a subdivision called Christmas Village in the southern Indiana town of Santa Claus... Diagnosed with Type I diabetes in mid-April 2008... Started the Jay Cutler Foundation which is dedicated to improving the quality of life for underprivileged children and those suffering from diabetes... Cutler and his wife, Kristin Cavallari, have two sons: Camden and Jaxson... Father, Jack, worked for the Indiana state police and his mother, Sandy, was a part-time teacher.



			JAY	CUT	LER'S	NFL	STAT	ISTI	cs			
REGUL	AR SEASON											
Year	Team	GP-GS	Att	Cmp	Pct	Yds	Yds/Att	TD	Int	Lg	Sk-Yds	Rating
2006	Denver	5-5	137	81	59.1	1,001	7.3	9	5	71t	13-85	88.5
2007	Denver	16-16	467	297	63.6	3,497	7.5	20	14	68t	27-153	88.1
2008	Denver	16-16	616	384	62.3	4,526	7.3	25	18	93t	11-69	86.0
2009	Chicago	16-16	555	336	60.5	3,666	6.6	27	26	71	35-204	76.8
2010	Chicago	15-15	432	261	60.4	3,274	7.6	23	16	89t	52-352	86.3
2011	Chicago	10-10	314	182	58.0	2,319	7.4	13	7	56t	23-159	85.7
2012	Chicago	15-15	434	255	58.8	3,033	7.0	19	14	60t	38-250	81.3
2013	Chicago	11-11	355	224	63.1	2,621	7.4	19	12	67	19-132	89.2
NFL to	tals	104-104	3,310	2,020	61.0	23,937	7.2	155	112	93t	218-1,404	84.6
Bears	totals	67-67	2,090	1,258	60.2	14,913	7.1	101	75	89	167-1,097	83.1
Recor	d as Starter: 56	-48 (.538) -	2006 (2-	3), 200	7 (7-9), 20	08 (8-8),	2009 (7-9)	, 2010 (1	0-5), 2	011 (7-3	); 2012 (10-5);	2013 (5-6)
ADDIT	ONAL STATS: Fu	mbles-Lost	(63-25	5): 2006	(8-2), 20	07 (11-4),	2008 (5-2)	, 2009	(9-1), 20	010 (10-	6), 2011 (7-3)	, 2012 (8-4)
2013 (	5-3).											
.,	_											
Year	Team	Rush	Yds	Avg	Lg	TD						
2006	Denver	12	18	1.5	9	0						
2007	Denver	44	205	4.7	31	1						
2008	Denver	57	200	3.5	18	2						
2009	Chicago	40	173	4.3	30	1						
2010	Chicago	50	232	4.6	25	1						
2011	Chicago	18	55	3.1	12	1						
2012	Chicago	41	233	5.7	24	0						
2013	Chicago	23	118	5.1	18	0						
NFL to	tals	285	1,234	4.3	31	6						
Bears	totals	172	811	4.7	30	3						
POSTS	EASON											
Year	Team	GP-GS	Att	Cmp	Pct	Yds	Yds/Att	TD	Int	Lg	Sk-Yds	Rating
2010	Chicago	2-2	42	21	50.0	354	8.4	2	1	58t	5-28	84.8
SEASO	ON / CAREER / P	AVOEE HIGH	S									
	, •/	20				Care	er			Play	off	
Attem	pts	47	, at DET (	9/29)		52, a	t SF (11/12/	09)		28, ۱	vs. SEA (1/16/1	1)
Compl	etions	27	, two tim	es		36, v	s. SD (9/14	/08)		15, v	s. SEA (1/16/1	1)
	ng Yards											
	sses											
	eptions											
	st Completion			,		, at					( ., , )	

JAY CUTLER GAME-BY-GAME PASSING 56-48 Regular Season Starting Record (1-1 Postseason Record)

2006 D	ENVE	R BRONCO	S										
Date	W/L	Opp.	Att	Cmp	Yds	Pct.	TD	INT	Lg	Sk/Lst	Rtg		
Did not	play	in Games	1-11										
12/3*	L	SEA	21	10	143	47.6	2	2	71t	3/22	62.3		
12/10*	L	at SD	30	17	188	56.7	2	0	28t	4/22	97.6		
12/17*	W	at ARZ	31	21	261	67.7	2	1	54t	1/5	101.7		
12/24*	W	CIN	23	12	179	52.2	2	1	39t	3/19	88.9		
12/31*	L	SF	32	21	230	65.6	1	1	29	2/17	84.1		
Totals	2-3		137	81	1,001	59.1	9	5	71t	13/85	88.5		
2007 DENVER BRONCOS													
Date	W/L	Орр.	Att	Cmp	Yds	Pct.	TD	INT	Lg	Sk/Lst	Rtg		
<b>Date</b> 9/9*	W/L W	Opp. at BUF	Att 39	<b>Cmp</b> 23	<b>Yds</b> 304	Pct. 59.0	<b>TD</b>	<b>INT</b>	<b>Lg</b> 34	<b>Sk/Lst</b> 1/5	<b>Rtg</b> 81.6		
	-								-		-		
9/9*	W	at BUF	39	23	304	59.0		1	34	1/5	81.6		
9/9* 9/16*	W	at BUF OAK	39 33	23 23	304 269	59.0 69.7	1 1	1 2	34 24	1/5 2/9	81.6 79.0		
9/9* 9/16* 9/23*	W W L	at BUF OAK JAX	39 33 23	23 23 16	304 269 222	59.0 69.7 69.6	1 1 1	1 2 1	34 24 49	1/5 2/9 1/4	81.6 79.0 96.6		
9/9* 9/16* 9/23* 9/30*	W W L	at BUF OAK JAX at IND	39 33 23 21	23 23 16 13	304 269 222 131	59.0 69.7 69.6 61.9	1 1 1	1 2 1 1	34 24 49 24	1/5 2/9 1/4 1/0	81.6 79.0 96.6 75.7		
9/9* 9/16* 9/23* 9/30* 10/7*	W W L L	at BUF OAK JAX at IND SD	39 33 23 21 36	23 23 16 13 23	304 269 222 131 232	59.0 69.7 69.6 61.9 63.9	1 1 1 1 0	1 2 1 1	34 24 49 24 26	1/5 2/9 1/4 1/0 1/8	81.6 79.0 96.6 75.7 70.6		
9/9* 9/16* 9/23* 9/30* 10/7* 10/21*	W W L L	at BUF OAK JAX at IND SD PIT	39 33 23 21 36 29	23 23 16 13 23	304 269 222 131 232 248	59.0 69.7 69.6 61.9 63.9 75.9	1 1 1 0 3	1 2 1 1 1 2	34 24 49 24 26 26	1/5 2/9 1/4 1/0 1/8 2/14	81.6 79.0 96.6 75.7 70.6 106.7		
9/9* 9/16* 9/23* 9/30* 10/7* 10/21* 10/29*	W W L L L	at BUF OAK JAX at IND SD PIT GB	39 33 23 21 36 29 34	23 23 16 13 23 22 21	304 269 222 131 232 248 264	59.0 69.7 69.6 61.9 63.9 75.9 61.8	1 1 1 0 3	1 2 1 1 1 2	34 24 49 24 26 26 35	1/5 2/9 1/4 1/0 1/8 2/14 2/17	81.6 79.0 96.6 75.7 70.6 106.7 95.7		



11/19*	W	TEN	21	16	200	76.2	2	0	48t	1/7	137.0
11/25*	L	at CHI	31	17	302	54.8	2	1	68t	2/10	96.4
12/2*	L	at OAK	32	16	214	50.0	0	2	58	1/8	45.6
12/9*	W	KC	27	20	244	74.1	4	0	28	0/0	141.0
12/13*	L	at HOU	39	27	254	69.2	1	0	30	5/18	95.5
12/24*	L	at SD	32	14	155	43.8	0	2	27	4/22	32.7
12/30*	W	MIN	37	26	246	70.3	2	0	27	1/12	106.4
Totals			467	297	3,497	63.6	20	14	68t	27/153	88.1
iotais	7-3		407	237	3,437	03.0	20	1-7	001	27/100	00.1
2000 0	- NIVE	R BRONCO	c								
				_							
Date	W/L	Opp.	Att	Cmp	Yds	Pct.	TD	INT	Lg	Sk/Lst	Rtg
9/8*	W	at OAK	24	16	300	66.7	2	0	72	0/0	137.5
9/14*	W	SD	50	36	350	72.0	4	1	34	1/9	109.6
9/21*	W	NO	34	21	264	61.8	2	1	35t	0/0	93.3
9/28*	L W	at KC TB	49	29	361	59.2	1	2	40	1/9	71.9
10/5*	•••		34	23	227	67.6	1	0	33	0/0	96.1
10/12*	L	JAX	37	21	192	56.8	2	1	21	0/0	77.8
10/20*	L	at NE	26	17	168	65.4	1	2	20	2/13	64.3
11/2*	L	MIA	46	24	307	52.2	2	3	47	1/2	60.7
11/6*	W	at CLE	42	24	447	57.1	3	1	93t	1/6	107.9
11/16*	W	at ATL	27	19	216	70.4	1	0	47	1/8	106.4
11/23*	L	OAK	37	16	204	43.2	0	1	32	0/0	49.8
11/30*	W	at NYJ	43	27	357	62.8	2	1	59t	0/0	94.8
12/7*	W	KC	40	32	286	80.0	2	1	25	0/0	102.7
12/14*	L	at CAR	33	21	172	63.6	1	1	19	3/14	74.3
12/21*	L	BUF	45	25	359	55.6	0	1	36	1/8	72.4
12/28*	L	at SD	49	33	316	67.3	1	2	25t	0/0	74.9
Totals	8-8		616	384	4,526	62.3	25	18	93t	11/69	86.0
2009 0	HICAG	O BEARS									
Date	W/L	Opp.	Att	Cmp	Yds	Pct.	TD	INT	Lg	Sk/Lst	Rtg
9/13*	L	at GB	36	17	277	47.2	1	4	68	2/11	43.2
9/20*	W	PIT	38	27	236	71.1	2	0	29	2/5	104.7
9/27*	W	at SEA	27	21	247	77.8	3	1	36t	2/14	126.4
10/4*	W	DET	28	18	141	64.3	2	0	25	2/16	100.4
10/18*	L	at ATL	43	27	300	62.8	2	2	41	2/10	79.6
10/25*	L	at CIN	37	26	251	70.3	1	3	26	1/10	64.1
11/1*	W	CLE	30	17	225	56.7	0	1	33	4/26	66.7
11/8*	L	ARZ	47	29	369	61.7	3	1	24	4/22	98.6
11/12*	L	at SF	52	29	307	55.8	0	5	37	0/0	33/6
11/22*	L	PHI	43	24	171	55.8	1	1	23	1/13	63.2
11/29*	L	at MIN	23	18	147	78.3	1	2	24t	4/21	71.6
12/6*	W										
	vv	STL	17	8	143	47.1	1	0	71	2/15	96.0
12/13*	L	GB	17 36	8 23		47.1 63.9	1 2	0 2	71 28	2/15 3/14	96.0 74.9
12/13* 12/20*				-	143 209 94						
, .0	L	GB	36	23	143 209	63.9	2	2	28	3/14	74.9
12/20*	L	GB at BAL	36 27	23 10	143 209 94 273 276	63.9 37.0	2	2	28 30	3/14 2/4	74.9 7.9
12/20* 12/28*	L L W	GB at BAL MIN	36 27 35	23 10 20	143 209 94 273	63.9 37.0 57.1	2 0 4	2 3 1	28 30 39t	3/14 2/4 2/15	74.9 7.9 108.4
12/20* 12/28* 1/3* Totals	L W W <b>7-9</b>	GB at BAL MIN at DET	36 27 35 36	23 10 20 22	143 209 94 273 276	63.9 37.0 57.1 61.1	2 0 4 4	2 3 1 0	28 30 39t 48	3/14 2/4 2/15 2/8	74.9 7.9 108.4 122.0
12/20* 12/28* 1/3* Totals	L W W <b>7-9</b>	GB at BAL MIN at DET	36 27 35 36 <b>555</b>	23 10 20 22 336	143 209 94 273 276 <b>3,666</b>	63.9 37.0 57.1 61.1 <b>60.5</b>	2 0 4 4 27	2 3 1 0 <b>26</b>	28 30 39t 48 <b>71</b>	3/14 2/4 2/15 2/8 <b>35/204</b>	74.9 7.9 108.4 122.0 <b>76.8</b>
12/20* 12/28* 1/3* Totals 2010 Cl	L W W 7-9	GB at BAL MIN at DET	36 27 35 36 <b>555</b>	23 10 20 22 336	143 209 94 273 276 <b>3,666</b> <b>Yds</b>	63.9 37.0 57.1 61.1 <b>60.5</b>	2 0 4 4 <b>27</b>	2 3 1 0 <b>26</b>	28 30 39t 48 <b>71</b>	3/14 2/4 2/15 2/8 <b>35/204</b> Sk/Lst	74.9 7.9 108.4 122.0 <b>76.8</b>
12/20* 12/28* 1/3* Totals 2010 Cl Date 9/12*	L W W 7-9 HICAG W/L W	GB at BAL MIN at DET  O BEARS Opp. DET	36 27 35 36 <b>555</b> Att 35	23 10 20 22 336 Cmp 23	143 209 94 273 276 <b>3,666</b> <b>Yds</b> 372	63.9 37.0 57.1 61.1 <b>60.5</b> <b>Pct.</b> 65.7	2 0 4 4 27	2 3 1 0 <b>26</b> INT	28 30 39t 48 <b>71</b> <b>Lg</b> 89t	3/14 2/4 2/15 2/8 <b>35/204</b> <b>Sk/Lst</b> 4/10	74.9 7.9 108.4 122.0 <b>76.8</b> <b>Rtg</b> 108.3
12/20* 12/28* 1/3* Totals 2010 C Date 9/12* 9/19*	L W W 7-9 HICAG W/L W	GB at BAL MIN at DET  O BEARS Opp. DET at DAL	36 27 35 36 <b>555</b> Att 35 29	23 10 20 22 <b>336</b> <b>Cmp</b> 23 21	143 209 94 273 276 <b>3,666</b> <b>Yds</b> 372 277	63.9 37.0 57.1 61.1 <b>60.5</b> <b>Pct.</b> 65.7 72.4	2 0 4 4 27 TD 2 3	2 3 1 0 <b>26</b>	28 30 39t 48 71 <b>Lg</b> 89t 59	3/14 2/4 2/15 2/8 <b>35/204</b> <b>Sk/Lst</b> 4/10 1/7	74.9 7.9 108.4 122.0 <b>76.8</b> <b>Rtg</b> 108.3 136.7
12/20* 12/28* 1/3* Totals 2010 Cl Date 9/12* 9/19* 9/27*	W W 7-9 HICAG W/L W W	GB at BAL MIN at DET  O BEARS Opp. DET at DAL GB	36 27 35 36 <b>555</b> <b>Att</b> 35 29 27	23 10 20 22 <b>336</b> <b>Cmp</b> 23 21 16	143 209 94 273 276 <b>3,666</b> <b>Yds</b> 372 277 221	63.9 37.0 57.1 61.1 <b>60.5</b> <b>Pct.</b> 65.7 72.4 59.3	2 0 4 4 27 TD 2 3 1	2 3 1 0 <b>26</b> INT 1 0	28 30 39t 48 71 <b>Lg</b> 89t 59 35	3/14 2/4 2/15 2/8 <b>35/204</b> <b>Sk/Lst</b> 4/10 1/7 3/22	74.9 7.9 108.4 122.0 76.8  Rtg 108.3 136.7 82.5
12/20* 12/28* 1/3* Totals 2010 Ci Date 9/12* 9/19* 9/27* 10/3*	W W 7-9 HICAG W/L W W	GB at BAL MIN at DET  O BEARS Opp. DET at DAL GB at NYG	36 27 35 36 <b>555</b> Att 35 29	23 10 20 22 <b>336</b> <b>Cmp</b> 23 21	143 209 94 273 276 <b>3,666</b> <b>Yds</b> 372 277 221 42	63.9 37.0 57.1 61.1 <b>60.5</b> <b>Pct.</b> 65.7 72.4 59.3 72.7	2 0 4 4 27 TD 2 3	2 3 1 0 <b>26</b> INT 1 0	28 30 39t 48 71 <b>Lg</b> 89t 59	3/14 2/4 2/15 2/8 <b>35/204</b> <b>Sk/Lst</b> 4/10 1/7	74.9 7.9 108.4 122.0 <b>76.8</b> <b>Rtg</b> 108.3 136.7
12/20* 12/28* 1/3* <b>Totals</b> <b>2010 C</b> <b>Date</b> 9/12* 9/19* 9/27* 10/3* 10/10	W W 7-9 HICAG W/L W W	GB at BAL MIN at DET  O BEARS Opp. DET at DAL GB at NYG at CAR	36 27 35 36 <b>555</b> Att 35 29 27 11	23 10 20 22 <b>336</b> <b>Cmp</b> 23 21 16 8	143 209 94 273 276 <b>3,666</b> <b>Yds</b> 372 277 221 42	63.9 37.0 57.1 61.1 <b>60.5</b> <b>Pct.</b> 65.7 72.4 59.3 72.7 INACTIVE	2 0 4 4 27 TD 2 3 1	2 3 1 0 <b>26</b> INT 1 0 1	28 30 39t 48 <b>71</b> <b>Lg</b> 89t 59 35	3/14 2/4 2/15 2/8 35/204 Sk/Lst 4/10 1/7 3/22 9/55	74.9 7.9 108.4 122.0 <b>76.8</b> <b>Rtg</b> 108.3 136.7 82.5 40.7
12/20* 12/20* 12/28* 1/3* Totals  2010 Cl Date 9/12* 9/19* 9/27* 10/3* 10/10 10/17*	T. L. W. W. 7-9 HICAG W/L W. W. W. L. W. L. W. L.	GB at BAL MIN at DET  O BEARS Opp. DET at DAL GB at NYG at CAR SEA	36 27 35 36 <b>555</b> <b>Att</b> 35 29 27 11	23 10 20 22 <b>336</b> <b>Cmp</b> 23 21 16 8	143 209 94 273 276 <b>3,666</b> <b>Yds</b> 372 277 221 42	63.9 37.0 57.1 61.1 <b>60.5</b> <b>Pct.</b> 65.7 72.4 59.3 72.7 INACTIVE 43.6	2 0 4 4 27 TD 2 3 1 0	2 3 1 0 <b>26</b> INT 1 0 1	28 30 39t 48 71 <b>Lg</b> 89t 59 35 9	3/14 2/4 2/15 2/8 <b>35/204</b> <b>Sk/Lst</b> 4/10 1/7 3/22 9/55	74.9 7.9 108.4 122.0 <b>76.8</b> <b>Rtg</b> 108.3 136.7 82.5 40.7
12/20* 12/28* 1/3* <b>Totals</b> <b>2010 Cl</b> <b>Date</b> 9/12* 9/12* 9/27* 10/3* 10/10 10/17* 10/24*	T. U. W. W. T-9  HICAG  W/L  W  W  W  L  L  L	GB at BAL MIN at DET  O BEARS Opp. DET at DAL GB at NYG at CAR SEA WAS	36 27 35 36 <b>555</b> Att 35 29 27 11 39 40	23 10 20 22 336 Cmp 23 21 16 8	143 209 94 273 276 <b>3,666</b> <b>Yds</b> 372 277 221 42 290 281	63.9 37.0 57.1 61.1 <b>60.5</b> <b>Pct.</b> 65.7 72.4 59.3 72.7 INACTIVE 43.6 65.0	2 0 4 4 27 TD 2 3 1 0	2 3 1 0 26 INT 1 0 1 1	28 30 39t 48 71 Lg 89t 59 35 9	3/14 2/4 2/15 2/8 35/204 Sk/Lst 4/10 1/7 3/22 9/55 6/44 4/25	74.9 7.9 108.4 122.0 <b>76.8</b> <b>Rtg</b> 108.3 136.7 82.5 40.7
12/20* 12/28* 1/3* Totals 2010 Cl Date 9/12* 9/19* 9/27* 10/10 10/17* 10/24* 11/7*	T. U. W. W. T-9  HICAG  W/L  W  W  U  W  L  W  U  W  U  W  U  W  U  W  U  W	GB at BAL MIN at DET  O BEARS Opp. DET at DAL GB at NYG at CAR SEA WAS at BUF	36 27 35 36 555 Att 35 29 27 11 39 40 30	23 10 20 22 336 Cmp 23 21 16 8	143 209 94 273 276 3,666 Yds 372 277 221 42 290 281 188	63.9 37.0 57.1 61.1 <b>60.5</b> <b>Pct.</b> 65.7 72.4 59.3 72.7 INACTIVE 43.6 65.0 56.7	2 0 4 4 27 TD 2 3 1 0	2 3 1 0 <b>26</b> <b>INT</b> 1 0 1 1	28 30 39t 48 71 Lg 89t 59 35 9	3/14 2/4 2/15 2/8 <b>35/204</b> <b>Sk/Lst</b> 4/10 1/7 3/22 9/55 6/44 4/25 1/10	74.9 7.9 108.4 122.0 <b>76.8</b> <b>Rtg</b> 108.3 136.7 82.5 40.7 69.4 54.3 97.6
12/20* 12/20* 12/28* 1/3* <b>Totals</b> <b>2010 CI</b> <b>Date</b> 9/12* 9/19* 9/27* 10/10 10/17* 10/24* 11/7* 11/14*	W W 7-9 HICAG W/L W W L W L W	GB at BAL MIN at DET  O BEARS Opp. DET at DAL GB at NYG at CAR SEA WAS AT BUF MIN	36 27 35 36 555 Att 35 29 27 11 39 40 30 35	23 10 20 22 336 Cmp 23 21 16 8 17 26 17 22	143 209 94 273 276 3,666 Yds 372 277 221 42 290 281 188 237	63.9 37.0 57.1 61.1 <b>60.5</b> Pct. 65.7 72.4 59.3 72.7 INACTIVE 43.6 65.0 56.7 62.9	2 0 4 4 4 <b>27 TD</b> 2 3 1 0 0 1 2 3	2 3 1 0 <b>26</b> <b>INT</b> 1 0 1 1	28 30 39t 48 71 <b>Lg</b> 89t 59 35 9	3/14 2/4 2/15 2/8 <b>35/204</b> <b>Sk/Lst</b> 4/10 1/7 3/22 9/55 6/44 4/25 1/10 2/7	74.9 7.9 108.4 122.0 <b>76.8</b> <b>Rtg</b> 108.3 136.7 82.5 40.7 69.4 54.3 97.6 87.4
12/20* 12/28* 1/3* Totals 2010 Ci Date 9/12* 9/19* 10/10* 10/17* 10/24* 11/7* 11/14*	L W W W W W W W W W U W .	GB at BAL MIN at DET  O BEARS Opp. DET at DAL GB at NYG at CAR SEA WAS at BUF MIN at MIA	36 27 35 36 555 Att 35 29 27 11 39 40 30 35 25	23 10 20 22 336 Cmp 23 21 16 8 17 26 17 22 16	143 209 94 273 276 3,666 Yds 372 277 221 42 290 281 188 237 156	63.9 37.0 57.1 61.1 <b>60.5</b> Pct. 65.5 72.4 59.3 72.7 INACTIVE 43.6 65.0 56.7 62.9 64.0	2 0 4 4 27 TD 2 3 1 0	2 3 1 0 26 INT 1 0 1 1 0 4 0 2	28 30 39t 48 71 <b>Lg</b> 89t 59 35 9 67 48 26 29 16	3/14 2/4 2/15 2/8 35/204 Sk/Lst 4/10 1/7 3/22 9/55 6/44 4/25 1/10 2/7 3/23	74.9 7.9 108.4 122.0 <b>76.8</b> <b>Rtg</b> 108.3 136.7 82.5 40.7 69.4 54.3 97.6 87.4 64.8
12/20* 12/28* 1/3* Totals  2010 Cl Date 9/12* 9/19* 10/3* 10/10 10/17* 10/24* 11/7* 11/14* 11/28*	The state of the s	GB at BAL MIN at DET  O BEARS Opp. DET at DAL GB at NYG at CAR SEA WAS at BUF MIN At MIA PHI	36 27 35 36 555 Att 35 29 27 11 39 40 30 35 25 21	23 10 20 22 336 Cmp 23 21 16 8 17 26 17 22 16	143 209 94 273 276 3,666 Yds 372 277 221 42 290 281 188 237 156 247	63.9 37.0 57.1 61.1 <b>60.5</b> Pct. 65.7 72.4 59.3 72.7 INACTIVE 43.6 65.0 65.7 62.9 64.0 66.7	2 0 4 4 4 27 TD 2 3 1 0 0 1 2 3 0 0 4	2 3 1 0 <b>26</b> <b>INT</b> 1 0 1 1 0 4 0 2 1	28 30 39t 48 71 Lg 89t 59 35 9 67 48 26 29 16 39	3/14 2/4 2/15 2/8 35/204 Sk/Lst 4/10 1/7 3/22 9/55 6/44 4/25 1/10 2/7 3/23 4/29	74.9 7.9 108.4 122.0 <b>76.8</b> <b>Rtg</b> 108.3 136.7 82.5 40.7 69.4 54.3 97.6 87.4 87.4 81.4 81.4
12/20* 12/28* 1/3* Totals  2010 Cl Date 9/12* 9/19* 9/27* 10/3* 10/10 11/7* 11/14* 11/18* 11/28* 12/5*	The state of the s	GB at BAL MIN at DET  O BEARS Opp. DET at DAL GB at NYG at CAR SEA WAS at BUF MIN at MIA PHI at DET	36 27 35 36 555 Att 35 29 27 11 39 40 30 35 25 21 26	23 10 20 22 336 Cmp 23 21 16 8 17 26 17 22 16	143 209 94 273 276 3,666 Yds 372 277 221 42 290 281 188 237 156 247 234	63.9 37.0 57.1 61.1 <b>60.5</b> Pct. 65.7 72.4 59.3 72.4 59.3 72.4 59.3 65.0 65.0 66.7 62.9 64.0 66.7 80.8	2 0 4 4 27 TD 2 3 1 0 0 1 2 3 0 4 1	2 3 1 0 26 INT 1 0 1 1 0 4 0 2 1 0	28 30 39t 48 71 Lg 89t 59 35 9 67 48 26 29 16 39 33	3/14 2/4 2/15 2/8 35/204 Sk/Lst 4/10 1/7 3/22 9/55 6/44 4/25 1/10 2/7 3/23 4/29 4/37	74.9 7.9 108.4 122.0 <b>76.8</b> <b>Rtg</b> 108.3 136.7 82.5 40.7 69.4 54.3 97.6 87.4 64.8 146.2 117.0
12/20* 12/28* 1/3* Totals 2010 Cl Date 9/12* 9/19* 9/27* 10/3* 10/10 10/17* 11/14* 11/18* 11/28* 12/5*	W W W W L L W W W W W L L L W W W W L L L W W W W L L L W W W W W L L L W W W W W W L L W W W W W W W W W W W W W W L L W	GB at BAL MIN at DET  O BEARS Opp. DET at DAL GB at NYG at CAR SEA WAS at BUF MIN at MIA PHI at DET NE	36 27 35 36 555 Att 35 29 27 11 39 40 30 35 25 21 26 26	23 10 20 22 336 Cmp 23 21 16 8 17 26 17 22 16 14 21	143 209 94 273 276 3,666 Yds 372 277 221 42 290 281 188 237 156 247 234 152	63.9 37.0 57.1 61.1 60.5 Pct. 65.7 72.4 59.3 72.7 71NACTIVE 43.6 65.0 56.7 62.9 64.0 66.7 80.8 46.2	2 0 4 4 27 TD 2 3 1 0 0 1 2 3 0 4 4	2 3 1 0 26 INT 1 0 1 1 0 4 0 2 1 0 2 1	28 30 39t 48 71 Lg 89t 59 35 9 67 48 26 29 16 39 33 33	3/14 2/4 2/15 2/8 35/204 Sk/Lst 4/10 1/7 3/22 9/55 6/44 4/25 1/10 2/7 3/23 4/29 4/37 2/14	74.9 7.9 108.4 122.0 <b>76.8</b> Rtg 108.3 136.7 82.5 40.7 69.4 54.3 97.6 87.4 64.8 146.2 117.0 32.9
12/20* 12/28* 1/3* Totals 2010 Cl Date 9/12* 9/19* 9/27* 10/10 10/17* 10/24* 11/74* 11/18* 11/28* 12/5* 12/12* 12/20*	W W W L W W W W W W W W W W W W W W W W	GB at BAL MIN at DET  O BEARS Opp. DET at DAL GB at NYG at CAR SEA WAS at BUF MIN at MIA PHI at DET AT MIA AT MIA AT MIN AT MIN	36 27 35 36 555 Att 35 29 27 11 39 40 30 35 25 21 26 26 24	23 10 20 22 336 Cmp 23 21 16 8 17 26 17 22 16 14 21 12	143 209 94 273 276 3,666 Yds 372 277 221 42 290 281 188 237 234 156 247 234 156 2194	63.9 37.0 57.1 61.1 60.5 Pct. 65.7 72.4 59.3 72.7 INACTIVE 43.6 65.0 65.7 62.9 64.0 66.7 80.8 46.2 58.3	2 0 4 4 27 TD 2 3 1 0 0 1 2 3 0 0 4 1 0 0 3	2 3 1 0 26 INT 1 0 1 0 4 0 2 1 0 0 0 2 1 1	28 30 39t 48 71 Lg 89t 59 35 9 67 48 26 29 16 39 33 33 33	3/14 2/4 2/15 2/8 35/204 Sk/Lst 4/10 1/7 3/22 9/55 6/44 4/25 1/10 2/7 3/23 4/29 4/37 2/14	74.9 7.9 108.4 122.0 <b>76.8</b> <b>Rtg</b> 108.3 136.7 82.5 40.7 69.4 54.3 97.6 87.4 64.8 146.2 117.0 310.6
12/20* 12/28* 1/3*  Totals 2010 Ci Date 9/12* 9/19* 10/3* 10/10 10/17* 11/14* 11/18* 12/5* 12/12* 12/26*	W W W L W W W W W W W W W W W W W W W W	GB at BAL MIN at DET  O BEARS Opp. DET at DAL GB at NYG at CAR SEA WAS at BUF MIN at MIA PHI at DET NE at MIN NYJ	36 27 35 36 555 Att 35 29 27 11 39 40 35 25 25 26 26 26 24 25	23 10 20 22 336 Cmp 23 21 16 8 17 26 17 22 16 14 21 12	143 209 94 273 276 3,666 Yds 372 277 221 42 290 281 188 237 156 247 234 152	63.9 37.0 57.1 61.1 60.5 Pct. 65.7 72.4 59.3 72.7 INACTIVE 43.6 65.0 66.0 66.0 66.0 68.0 68.0 68.0 68.0 68	2 0 4 4 27 TD 2 3 1 0 0 1 2 3 0 4 1 0 0 3 3 3	2 3 1 0 26 INT 1 0 1 1 0 4 0 2 1 0 0 2 1	28 30 39t 48 71 Lg 89t 59 35 9 67 48 26 29 16 39 33 33 33 67 40t	3/14 2/4 2/15 2/8 35/204 Sk/Lst 4/10 1/7 3/22 9/55 6/44 4/25 1/10 2/7 3/23 4/29 4/37 2/14 1/5 2/13	74.9 7.9 108.4 122.0 <b>76.8</b> <b>Rtg</b> 108.3 136.7 82.5 40.7 69.4 54.3 97.6 87.4 64.8 117.0 32.9 106.6 104.2
12/20* 12/28* 1/3* Totals 2010 Ci Date 9/12* 9/19* 10/3* 10/10* 10/17* 11/14* 11/18* 11/28* 12/5* 12/12* 12/26* 1/2*	W W W W L W W W W W W W W W W W W W W W	GB at BAL MIN at DET  O BEARS Opp. DET at DAL GB at NYG at CAR SEA WAS at BUF MIN at MIA PHI at DET AT MIA AT MIA AT MIN AT MIN	36 27 35 36 555 Att 35 29 27 11 39 40 30 35 25 21 26 26 24 25 39	23 10 20 22 336 Cmp 23 21 16 8 17 26 17 22 16 14 21 12	143 209 94 273 276 3,666 Yds 372 277 221 42 290 281 188 237 156 247 234 152 194 215 168	63.9 37.0 57.1 61.1 60.5 Pct. 65.7 72.4 59.3 72.7 71NACTIVE 43.6 65.0 56.0 66.0 66.0 66.0 68.0 68.0 68.0 68.0 6	2 0 4 4 27 TD 2 3 1 0 0 1 2 3 0 4 1 0 3 0 1 0 1 0 1 0 1 0 0 1 0 1 0 0 1 0 0 1 0 0 1 0	2 3 1 0 26 INT 1 0 1 1 0 4 0 2 1 1 0 2 1	28 30 39t 48 71 Lg 89t 59 35 9 67 48 26 29 16 39 33 33 37 40t 27	3/14 2/4 2/15 2/8 35/204 Sk/Lst 4/10 1/7 3/22 9/55 6/44 4/25 1/10 2/7 3/23 4/29 4/37 2/14 1/5 2/13 6/51	74.9 7.9 108.4 122.0 <b>76.8</b> <b>Rtg</b> 108.3 136.7 82.5 40.7 69.4 54.3 97.6 87.4 64.8 146.2 117.0 32.9 106.6 104.2 43.5
12/20* 12/28* 1/3*  Totals  2010 Ci Date 9/12* 9/19* 10/3* 10/10 10/17* 11/14* 11/28* 12/5* 12/20* 12/26* 1/2*  Totals	W W W W W W W W W W W W W W W W W W W	GB at BAL MIN at DET  O BEARS Opp. DET at DAL GB at NYG at CAR SEA WAS at BUF MIN at MIA PHI at DET NE at MIN NYJ at GB	36 27 35 36 555 Att 35 29 27 11 39 40 35 25 25 26 26 26 24 25	23 10 20 22 336 Cmp 23 21 16 8 17 26 17 22 16 14 21 12	143 209 94 273 276 3,666 Yds 372 277 221 42 290 281 188 237 156 247 234 152	63.9 37.0 57.1 61.1 60.5 Pct. 65.7 72.4 59.3 72.7 INACTIVE 43.6 65.0 66.0 66.0 66.0 68.0 68.0 68.0 68.0 68	2 0 4 4 27 TD 2 3 1 0 0 1 2 3 0 4 1 0 0 3 3 3	2 3 1 0 26 INT 1 0 1 1 0 4 0 2 1 0 0 2 1	28 30 39t 48 71 Lg 89t 59 35 9 67 48 26 29 16 39 33 33 33 67 40t	3/14 2/4 2/15 2/8 35/204 Sk/Lst 4/10 1/7 3/22 9/55 6/44 4/25 1/10 2/7 3/23 4/29 4/37 2/14 1/5 2/13	74.9 7.9 108.4 122.0 <b>76.8</b> <b>Rtg</b> 108.3 136.7 82.5 40.7 69.4 54.3 97.6 87.4 64.8 117.0 32.9 106.6 104.2
12/20* 12/28* 1/3*  Totals  2010 Ci Date 9/12* 9/12* 10/13* 10/10 10/17* 10/24* 11/18* 11/28* 12/12* 12/26* 1/2* Totals	L L W W W 7-9 HICAG W/L W W L L W W W L L W W L L W W L L W W W L L W W W L L W T10-5 EASON	GB at BAL MIN at DET  O BEARS Opp. DET at DAL GB at NYG at CAR SEA WAS SEA WAS HIN AT MIN AT MIN AT MIN AT MIN NE at DET NYG AT MIN AT MIN AT MIN NE AT MIN NYJ AT GB	36 27 35 36 555 Att 35 29 27 11 39 40 35 25 26 26 26 26 24 25 39 432	23 10 20 22 336 Cmp 23 21 16 8 17 26 16 14 21 12 14 13 21 261	143 209 94 273 276 3,666  Yds 372 277 221 42 290 281 188 237 156 247 234 152 194 215 168 3,274	63.9 37.0 57.1 61.1 60.5 Pct. 65.7 72.4 59.3 72.7 INACTIVE 43.6 65.0 65.0 64.0 66.7 80.8 46.2 58.3 52.0 53.8 60.4	2 0 4 4 27 TD 2 3 1 0 0 1 2 3 0 4 1 0 0 3 3 0 23	2 3 1 0 26 INT 1 0 1 1 0 2 1 0 0 2 1 1 0 2 6	28 30 39t 48 71 Lg 89t 59 35 9 67 48 29 16 39 33 33 67 40t 27 89t	3/14 2/4 2/15 2/8 35/204 Sk/Lst 4/10 1/7 3/22 9/55 6/44 4/25 1/10 2/7 3/23 4/29 4/37 2/14 1/5 2/13 6/51 52/352	74.9 7.9 108.4 122.0 <b>76.8</b> <b>Rty</b> 108.3 136.7 82.5 40.7 69.4 54.3 97.6 87.4 64.8 117.0 32.9 106.6 104.2 43.5 <b>86.3</b>
12/20* 12/28* 1/3* Totals 2010 Cl Date 9/12* 9/19* 10/3* 10/10 10/17* 10/24* 11/7* 11/18* 11/28* 12/20* 12/26* 1/2* Totals POSTAIS 1/16*	L L W W 7-9 HICAG W/L W W L W W U L W W W W U L W W W W U L W W W W	GB at BAL MIN at DET  O BEARS Opp. DET at DAL GB at NYG at CAR SEA WAS at BUF MIN at MIA PHI at DET NE at MIN NYJ at GB	36 27 35 36 555 Att 35 29 27 11 39 40 30 35 25 21 26 26 24 25 39 432 28	23 10 20 22 336 Cmp 23 21 16 8 17 26 17 22 16 14 12 12 14 13 21 261	143 209 94 273 276 3,666 Yds 372 277 221 42 290 281 188 237 156 247 234 152 194 215 168 3,274	63.9 37.0 57.1 61.1 60.5 Pct. 65.7 72.4 59.3 72.7 71.0 65.0 66.0 66.0 66.0 66.0 66.0 66.0 66	2 0 4 4 27 TD 2 3 1 0 0 1 2 3 0 4 1 1 0 3 3 3 0 23 2	2 3 1 0 26 INT 1 0 1 1 1 0 4 0 2 1 1 0 2 1 1 0 2 1 1 0 2 1 1 0 1 0 1	28 30 39t 48 71 Lg 89t 59 35 9 67 48 26 29 16 39 33 33 67 40t 27 89t	3/14 2/4 2/15 2/8 35/204 Sk/Lst 4/100 1/7 3/22 9/55 6/44 4/25 1/10 2/7 3/23 4/29 4/37 2/14 1/5 2/13 52/352	74.9 7.9 108.4 122.0 <b>76.8</b> Rtg 108.3 136.7 82.5 40.7 69.4 54.3 97.6 87.4 64.8 146.2 117.0 32.9 106.6 104.2 43.5 <b>86.3</b>
12/20* 12/28* 1/3*  Totals  2010 Ci Date 9/12* 9/12* 10/13* 10/10 10/17* 10/24* 11/18* 11/28* 12/12* 12/26* 1/2* Totals	L L W W W 7-9 HICAG W/L W W L L W W W L L W W L L W W L L W W W L L W W W L L W T10-5 EASON	GB at BAL MIN at DET  O BEARS Opp. DET at DAL GB at NYG at CAR SEA WAS SEA WAS HIN AT MIN AT MIN AT MIN AT MIN NE at DET NYG AT MIN AT MIN AT MIN NE AT MIN NYJ AT GB	36 27 35 36 555 Att 35 29 27 11 39 40 35 25 26 26 26 26 24 25 39 432	23 10 20 22 336 Cmp 23 21 16 8 17 26 16 14 21 12 14 13 21 261	143 209 94 273 276 3,666  Yds 372 277 221 42 290 281 188 237 156 247 234 152 194 215 168 3,274	63.9 37.0 57.1 61.1 60.5 Pct. 65.7 72.4 59.3 72.7 INACTIVE 43.6 65.0 65.0 64.0 66.7 80.8 46.2 58.3 52.0 53.8 60.4	2 0 4 4 27 TD 2 3 1 0 0 1 2 3 0 4 1 0 0 3 3 0 23	2 3 1 0 26 INT 1 0 1 1 0 2 1 0 0 2 1 1 0 2 6	28 30 39t 48 71 Lg 89t 59 35 9 67 48 29 16 39 33 33 67 40t 27 89t	3/14 2/4 2/15 2/8 35/204 Sk/Lst 4/10 1/7 3/22 9/55 6/44 4/25 1/10 2/7 3/23 4/29 4/37 2/14 1/5 2/13 6/51 52/352	74.9 7.9 108.4 122.0 <b>76.8</b> <b>Rty</b> 108.3 136.7 82.5 40.7 69.4 54.3 97.6 87.4 64.8 117.0 32.9 106.6 104.2 43.5 <b>86.3</b>



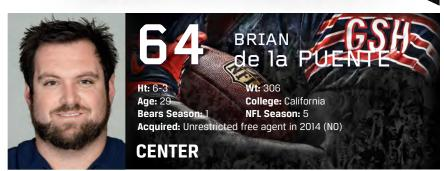
2011 CHICAG	O BEARS									
Date W/L	Opp.	Att	Cmp	Yds	Pct.	TD	INT	Lg	Sk/Lst	Rtg
9/11* W	ATL	32	22	312	68.8	2	1	56t	5/23	107.8
9/18* L	at NO	45	19	244	42.2	1	0	30	6/58	67.3
9/25* L	GB	37	21	302	56.8	2	2	40	3/24	78.9
10/2* W	CAR	17	9	102	52.9	0	1	22	1/9	46.7
10/10* L	at DET	38	28	249	73.7	1	0	28	3/12	99.6
10/16* W	MIN	31	21	267	67.7	2	0	48t	1/9	115.9
10/23* W	at TB	32	17	226	53.1	1	2	36	2/8	60.2
11/7* W	at PHI	32	18	208	56.3	2	0	28	0/0	96.9
11/13* W	DET	19	9	123	47.4	0	0	30	2/16	68.5
11/20* W	SD	31	18	286	58.1	2	1	42	0/0	97.0
Did not play	in Games i									
Totals 7-3		314	182	2,319	58.0	13	7	56t	23/159	85.7
2012 CHICAG	O BEARS									
Date W/L	Opp.	Att	Cmp	Yds	Pct.	TD	INT	Lg	Sk/Lst	Rtg
9/9* W	IND	35	21	333	60.0	2	1	42t	2/19	98.9
9/13* L	at GB	27	11	126	40.7	1	4	22	7/52	28.2
9/23* W	STL	31	17	183	54.8	0	1	34	2/12	58.9
10/1* W	at DAL	24	18	275	75.0	2	0	34t	2/8	140.1
10/7* W	at JAX	39	23	292	59.0	2	1	39	1/5	88.8
10/22* W	DET	31	16	150	51.6	1	0	23	5/25	76.0
10/28* W	CAR	28	19	186	67.9	1	1	24	6/55	83.3
11/4* W	at TEN	26	19	229	73.1	3	0	47	3/24	138.1
11/11* L	HOU	14	7	40	50.0	0	2	14	0/0	16.7
11/19 L	at SF				INACTIVE					
11/25* W	MIN	31	23	188	74.2	1	1	20	1/5	86.5
12/2* L	SEA	26	17	233	65.4	2	0	56	0/0	119.6
12/9* L	at MIN	44	22	260	50.0	1	2	39	2/4	57.0
12/16* L	GB	21	12	135	57.1	1	1	18	4/28	72.5
12/23* W	at ARZ	26	12	146	46.2	1	0	35	1/1	76.8
12/30* W	at DET	31	18	257	58.1	1	0	60t	2/12	95.8
Totals 10-5		434	255	3,033	58.8	19	14	60t	38/250	81.3
2013 CHICAG										
Date W/L	Opp.	Att	Cmp	Yds	Pct.	TD	INT	Lg	Sk/Lst	Rtg
9/8* W	CIN	33	21	242	63.6	2	1	38	0/0	93.2
9/15* W	MIN	38	27	292	71.1	3	2	34t	1/8	97.7
9/22* W	at PIT	30	20	159	66.7	1	0	41	2/8	90.8
9/29* L	at DET	47	27	317	57.4	2	3	44	3/31	65.6
10/6* L	NO	33	24	358	72.7	2	0	58	3/18	128.1
10/10* W	NYG	36	24	262	66.7	2	0	30	0/0	106.5
10/20* L	at WAS	8	3	28	37.5	0	1	13	1/6	8.3
11/10* L	DET	40	21	250	52.5	1	1	44	1/9	69.8
12/15* W	at CLE	31	22	265	71.0	3	2	45t	2/4	102.2
12/22* L	at PHI	35	20	222	57.1	1	1	30	5/46	73.8
12/29* L	GB	24	15	226	62.5	2	1	67	1/2	103.8
Did not play Totals 5-6	iii dames 8	355 355	ue to injury. <b>224</b>	2,621	63.1	19	12	67	19/132	89.2
13tais 3*0		333	<i></i>	2,021	03.1	13	12	0,	13/132	03.2

<sup>\*</sup>Denotes Game Started

## QBS TO THROW A TD ON FIRST POSTSEASON PASS ATTEMPT

	Since 1		
<u>Date</u>	<u>OB, Team</u>	<u>Opponent</u>	<u>Result</u>
1/6/1996	Alex Van Pelt, Buffalo Bills (2 yards)	vs. Pittsburgh Steelers	. L, 40-21
1/16/2000	Kurt Warner, St. Louis Rams (77 yards)	vs. Minnesota Vikings	. W, 49-37
1/4/2003	Chad Pennington, New York Jets (56 yards)	vs. Indianapolis Colts	. W, 41-0
	Jay Cutler, Chicago Bears (58 yards)	vs. Seattle Seahawks	
Information	provided by STATS		





PRO CAREER: Took over the New Orleans' starting center duties in 2011 and has since started 44-of-48 games, including all 16 in each of the previous two seasons (2012-13)... Started 4 postseason contests for the Saints (2 in 2011 and 2 in 2013)... Originally signed as an undrafted free agent by the San Francisco 49ers (2008)... Spent part of '08 on Kansas City's active roster and practice squad... Also served time on the practice squads of the Panthers (2009) and Seahawks (2009-10).

HONORS AND AWARDS: 2011 - Madden Most Valuable Protectors of the Year (Offensive Line Award): Madden Most Valuable Protectors Award (Week Nine, Offensive Line).

CAREER TRANSACTIONS: Signed by the San Francisco 49ers as an undrafted free agent (5/1/08)... Waived by the 49ers (8/30/08)... Claimed off of waivers by the Kansas City Chiefs (9/1/08)... Waived by the Chiefs (10/29/08)... Signed to Kansas City's practice squad (10/30/08)... Signed to the Chiefs active roster (12/30/08)... Waived by Kansas City (8/24/09)... Claimed off of waivers by the Seattle Seahawks (8/25/09)... Waived by Seattle (9/5/09)... Signed to the Seahawks practice squad (9/16/09)... Waived by Seattle (9/22/09)... Signed to the Seahawks practice squad (9/30/09)... Waived by Seattle (11/10/09)... Signed to the Carolina Panthers practice squad (11/17/09)... Signed by the San Francisco 49ers (1/22/10)... Waived by San Francisco (9/3/10)... Signed to the Seahawks practice squad (9/16/10)... Waived by Seattle (9/21/10)... Signed to the New Orleans Saints practice squad (10/15/10)... Signed by New Orleans (1/13/11)... Re-signed with the Saints (3/7/12)... Signed a one-year contract with New Orleans (4/9/13)... Signed a one-year contract with the Chicago Bears (4/6/14), SIGNED through 2014

2013 SEASON: Started all 16 regular season games for the second consecutive season with New Orleans and both postseason contests at center for New Orleans... Contributed to an offensive unit ranked fourth in the NFL in total net yards (6.391)... Blocked for a unit set an NFL-record 40 first downs vs. Dallas, Nov. 10. GAMES PLAYED-STARTED: 16-16

PREVIOUS SEASONS: 2012 - Started all 16 games at center for the first time in his NFL career with the Saints... Part of an offensive line that surrendered only 26 sacks, tied for third-lowest in the NFL... Contributed to an offense ranked second in the NFL in total net yards (6,575). 2011 - Played in 16 games and started 12 of the final 13 regular season games and both playoff contests at center for the Saints... Part of an offensive line that only relinquished 24 sacks, tied for the second-fewest in the NFL... Contributed to an offense that set an NFL single-season record with 7.474 net vards, finishing first in passing and sixth in rushing. 2010 - After going to training camp with 49ers, spent one week on Seattle practice squad before joining Saints practice squad. 2009 - After going to training camp with Chiefs, had stints on Seattle and Carolina practice squads. 2008 - After he was claimed off of waivers by the Chiefs from the 49ers following final roster cut-down, spent seven games on Chiefs roster, where he was inactive for each contest. Spent remaining nine games on practice squad.

COLLEGE: Played in 26 career games with 16 starts at California... Started all 13 games as a senior in 2007 and earned honorable mention All-Pac-10... Part of a 2007 unit that allowed a league-low 11 sacks and helped Justin Forsett rush for 1,546 yards to rank second in conference, second on Golden Bears' all-time single-season list and 15th nationally... Played in 10 games (three starts) as a junior in 2006 after seeing first action with spot duty in 2005... Majored in legal studies.



PERSONAL: Earned first-team All-South Coast League, All-CIF Southern Section and All-Orange County as a senior at San Clemente (Calif.) HS as he led team to CIF semifinals and played in 2002 Shrine All-Star Game... Learned sign language in high school to communicate better with his youngest sister, who is deaf... Super Bowl XLVII week, volunteered to fit underprivileged youth and adults with hearing aids... Hosted an event in July, 2013 in his hometown of San Clemente, Calif. to raise money for the Brain Trauma Foundation.

## **BRIAN DE LA PUENTE'S NFL STATISTICS**

REGULAR SEASON

GAMES PLAYED-STARTED - 48-44: 2011 NO (16-12); 2012 NO (16-16); 2013 NO (16-16)

GAMES PLAYED-STARTED - 4-4: 2011 NO (2-2); 2013 NO (2-2).

## **MANNELLY'S LONGEVITY**

Retired Chicago LS Patrick Mannelly played in 245 games in a Bears uniform, most in franchise history and tied for 43rd in NFL history (list below). He joined the Bears as a sixth-round selection (189th overall) in the 1998 NFL Draft

	Plaver	Games		Plaver	Games		Plaver	Games
_	Morten Andersen	382	29.	David Binn	256		Jerry Fontenot	239
1.			29.			58.		
2.	Gary Anderson	353		London Fletcher	256		Charlie Joiner	239
3.	Jeff Feagles	352	31.	Tim Brown	255		Chris Mohr	239
4.	George Blanda	340		Irving Fryar	255		Lorenzo Neal	239
5.	Jason Hanson	327		Earl Morrall	255	62.	Bryan Barker	238
6.	Jerry Rice	303	34.	Mike Kenn	251		Brad Maynard	238
7.	John Carney	302	35.	Pat Leahy	250		Reggie Roby	238
	Brett Favre	302		Eddie Murray	250		Rod Woodson	238
9.	John Kasay	301		Eugene Robinson	250	66.	David Akers	237
10.	Matt Stover	297	38.	Al Del Greco	248	67.	Ethan Albright	236
11.	Bruce Matthews	296	40.	Blair Bush	246		Clyde Simmons	236
12.	Darrell Green	295		Fran Tarkenton	246		Ted Washington	236
13.	Sean Landeta	284		Jeff Van Note	246	70.	Matt Bahr	235
14.	Jim Marshall	282	43.	Patrick Mannelly	245		Olindo Mare	235
15.	Trey Junkin	281		Mike Webster	245		Pete Metzelaars	235
16.	Bruce Smith	279	45.	Ray Donaldson	244	73.	Jim Bakken	234
17.	Clay Matthews	278		Chris Gardocki	244		Stan Brock	234
18.	Adam Vinatieri	274		Ricky Proehl	244		Cris Carter	234
19.	Norm Johnson	273		Matt Turk	244		John Elway	234
20.	Tony Gonzalez	270	48.	Bill Romanowski	243		Kendall Gammon	234
21.	Junior Seau	268	49.	Dan Marino	242		Lawyer Milloy	234
22.	Lomas Brown	263	50.	Ronde Barber	241		Andre Reed	234
	Jason Elam	263		Craig Hentrich	241		Tony Richardson	234
	Jan Stenerud	263		Kevin Mawae	241	81.	James Lofton	233
25.	Ray Brown	262		Ed White	241		Rohn Stark	233
26.	Nick Lowery	260	54	Ryan Longwell	240		Jason Taylor	233
27.	Lee Johnson	259		Peyton Manning	240		Vinny Testaverde	233
	Jackie Slater	259		Ron McDole	240	85	. Chris Doleman	232
	Jackie Glatei	200		Mick Tingelhoff	240	00	Reggie White	232
				Wick Hilgeinon	240		Reggie Wille	232





PRO CAREER: Enters second season with Chicago and fifth NFL season overall starting 24-of-50 games with the Carolina Panthers (2009-10), Dallas Cowboys (2011) and Chicago Bears (2013)... Totaled 26 rushing yards on 11 carries... Added 12 receptions for 130 yards... Helped pave way for three 1,000-yard rushers during his career: Matt Forte (1,339 yards in 2013), Jonathan Stewart (1,133 in 2009) and DeAngelo Williams (1,117 in 2009).

CAREER TRANSACTIONS: Drafted by the Carolina Panthers in the 4th round (128th overall) of the 2009 NFL draft... Waived by the Panthers (9/3/11)... Acquired from waivers by the Dallas Cowboys (9/5/11)... Waived by Dallas (9/8/11)... Signed by the Cowboys (9/13/11)... Signed with the New England Patriots (3/30/12)... Waived by the Patriots (4/29/13)... Signed 1-year contract with Chicago (6/10/13)... Signed 2-year extension with the Bears (12/27/2013). SIGNED through 2015

2013 SEASON: Appeared in all 16 games for the Chicago Bears, starting 7 at fullback... Caught 4 passes for a career-high 57 yards, including career-long 30-yard reception... Helped pave way for Pro Bowl RB Matt Forte's career-high 1,339 rushing yards, the ninth-most in franchise history and second-most in the NFL in 2013... Appeared in all 16 games for the first time in his career, GAMES PLAYED-STARTED: 16-7

PREVIOUS SEASONS: 2011 - Played in 10 contests, starting 6 for the Dallas Cowboys... Compiled 4 yards rushing on four attempts... Added 3 receptions for 39 yards. 2010 - Started 9-of-14 games for the Carolina Panthers... Recorded 7 rush attempts for 22 yards... Tacked on 5 receptions for 34 yards. 2009 - Played in 10 games with 2 starts.

COLLEGE: Played in 45 games with 18 starts at fullback for Syracuse... Completed career with 16 rushes for 89 yards and 28 receptions for 202 yards and 1 TD... Made 108 knockdown blocks and 11 touchdown-resulting blocks during final two seasons... As a senior, played in 12 games with 10 starts while serving as team captain, recording 16 catches for 127 yards and 1 TD... Responsible for touchdown-resulting block on seven of the Orange's 11 rushing scores... Produced a team-high 69 knockdown blocks... Played in 11 games his junior year with 8 starts, carrying 3 times for 8 yards with 12 receptions for 75 yards... Accounted for 39 knockdown blocks, including 4 that led to TDs... During his sophomore year, played in 12 games as a reserve fullback, tallying 15 yards on 8 attempts... As a redshirt freshman, played in 10 games on the punt coverage unit...Redshirted as a true freshman... Majored in history.

PERSONAL: Attended Walkersville (Md.) High School... Team captain as a senior... Four-year football letterwinner... Competed on Walkersville's wrestling team as a junior in the 215-pound weight class... A four-year letterwinner on the lacrosse team as a midfielder... Born in Hawai'i and raised in Walkersville, Md.

	TONY FIAMMETTA'S NFL STATISTICS											
REGUL	AR SEASON											
Year	Team	GP-GS	Rush	Yds	Avg	Lg	TD	Rec	Yds	Avg	Lg	TD
2009	Carolina	10 - 2	0	0	-	-	0	0	0	-	-	0
2010	Carolina	14 - 9	7	22	3.1	11	0	5	34	6.8	11	0
2011	Dallas	10 - 6	4	4	1.0	3	0	3	39	13	15	0
2013	Chicago	16 - 7	0	0	-	-	0	4	57	14.3	30	0
NFL tot	als	50 - 24	11	26	2.4	11	0	12	130	10.8	30	0





PRO CAREER: Two-time Pro Bowler (2011 and 2013) ranks second in Bears history in yards from scrimmage (9,585) and rushing yards (6,666 on 1,551 attempts) and fifth in rushing touchdowns (35)... Also ranks third in franchise history in catches (341) and 14th in receiving yards (2,919, which are second most by a running back in Bears annals)... Tied for second in franchise history with 20 contests gaining 100 yards rushing (Bears are 17-3 in those contests) and second with 17 games collecting 150 yards from scrimmage... Has added 3 100-yard receiving games in his career... Since entering the NFL in 2008, ranks third in the NFL overall in yards from scrimmage, rushing yards and receiving yards among running backs... Has 12 career receiving touchdowns... Started all 91 career games in which he has appeared during six seasons with Chicago... Six seasons with 1,400-plus yards from scrimmage are second most in franchise history, trailing Hall of Famer Walter Payton's 10... One-of-three players in NFL history to have 1,400-plus yards from scrimmage in each of his first six seasons (Curtis Martin and LaDainian Tomlinson)... First player in franchise history with 900 rushing yards in each of his first six NFL seasons and one of 12 in league history to do so; Of those 12, only Fortè, Corey Dillon and Curtis Martin were non-first round draft picks... One of three players in team history with 6,000 rushing yards and 2,500 receiving yards, joining Neal Anderson and Walter Payton... 205 rushing yards versus Carolina on October 2, 2011, are tied for second most in Bears single-game history... First Bears player to rush for 1,000 yards and post 500 receiving yards in the same season on miltiple occasions (2010 and 2013) with Walter Payton (1983) the only other player in franchise history to accomplish the feat once... Broke franchise records for rushing yards by a rookie (1,238) and scrimmage yards by a rookie (1,715) in 2008... Became just the eighth rookie since the 1970 NFL-AFL merger to lead his team in both rushing yards and receptions... Also one of just two rookies in NFL history to rush for over 1,000 yards and post more than 60 catches (Edgerrin James, 1999)... Third longest starting streak by a running back to begin a career (since 1982) with 60 consecutive starts before missing first game due to injury in 2011, trailing Eddie George (130) and LaDanian Tomlinson (63)... Was the first player in NFL history to compile 900 rushing yards and 400 receiving yards in each of his first four seasons... Ran for 150 yards on 42 carries (3.6 avg) and caught 13 passes for 144 yards (11.1 avg) while starting both career playoff games... Holds the franchise record for receptions in a playoff game with 10 catches vs. GB (1/23/11).

HONORS AND AWARDS: 2013 - Pro Bowl. 2011 - Pro Bowl, FedEx Ground Player of the Week vs. CAR (10/2). 2010 - All-Joe (USA Today), NFC Offensive Player of the Week vs. DET (9/12). 2008 - Brian Piccolo Award.

CAREER TRANSACTIONS: Entered the NFL as a second-round selection (44th overall) of the Bears in the 2008 NFL Draft... Signed to 4-year contract by Chicago (7/2/08)... Signed 4-year contract with Bears (7/16/12). SIGNED through 2015

2013 SEASON: Earned Pro Bowl nod after started all 16 games for fourth time in career, ranking second in the NFL in rushing yards (1,339) and third in yards from scrimmage (1,933) - both setting career highs... Also ranked fourth in NFL in receiving yards by a running back (594), third in first downs (97), tied for sixth in rushing touchdowns (9) and tied for eight in total touchdowns (12)... Ranked fifth in franchise single-season history in yards from scrimmage and ninth in rushing yards; both more than any Bears player other than Hall of Famer Walter Payton... Set franchise single-season record for receptions by a running back (74) and 594 receiving yards were second-most ever by a Bears RB. GAMES PLAYED-STARTED: 16-16

PREVIOUS SEASONS: 2012 - Finished with third 1,000-yard rushing season of career after compiling 1,094 yards on 248 carries (4.4 ypc) and 5 TDs... Second on team with 44 receptions and fourth with 340 receiving yards (7.7 ypr; 1 TD)... Started all 15 contests played... Missed Game 3 vs. STL (9/23) due to ankle injury. 2011 - Earned Pro Bowl nod after starting all 12 games in which he appeared, ranking 10th in the NFL with 1,487 yards from scimmage (997 rushing and 490 receiving)... Ranked



third in the NFL and fifth in Bears single-season annals in scrimmage yards per game (123.9)... 83.1 rushing yards per game were sixth in the NFL... Had 997 rushing yards on 203 carries for career-high 4.9 yards per carry with three touchdowns... Added 52 receptions for 490 receiving yards and a touchdown... 17 total plays of 20-plus yards were second among running backs... Was second in the NFL with 12 rushes of 20-plus yards and tied for sixth among running backs with five receptions of 20-plus yards... Had 205 rushing yards versus Carolina (10/2), tied for second most in Bears single-game history... Missed final four games due to knee injury. 2010 - Finished sixth in the NFC in rushing with 1,069 yards on 237 carries and 6 rushing TDs... Tied for the team lead in receptions (51) and ranked third in receiving yards (547), while hauling in 3 TD receptions... Led the team in total touchdowns (9)... Started all 16 regular season games and both postseason contests... Rushed for 150 yards on 42 carries and recorded 13 catches for 144 yards in the postseason. 2009 - Started all 16 games at RB, rushing for 929 yards on 258 carries (3.6 avg) and 4 TDs... Ranked second on the Bears in receptions, catching 57 passes for 471 yards (8.3 avg). 2008 - Broke the Chicago single-season rookie rushing mark with 1,238 yards on 316 carries (3.9 avg) to go along with 8 rushing TDs while starting all 16 games at RB... Also set the franchise rookie single-season record for yards from scrimmage (1,715)... Caught a team-high 63 passes for 477 yards, which set the team record for catches by a Chicago RB and receptions by a rookie, to go along with 4 receiving TDs... Tied for the NFL lead with 86 first downs and tied for 12th in the League with 12 TDs (8 rushing, 4 receiving).

COLLEGE: Finished career at Tulane (2004-07) as the school's all-time leader in rushing yards per game (99.2), rushing touchdowns (39), total touchdowns (44) and scoring among non-kickers (266 points)... Also finished career ranked second in school annals in all-purpose yards (5,261), rushing yards (4,265), rushing attempts (833) and 100-yard rushing games (16)... Just the 11th player in NCAA Division I (Bowl Subdivision) history to rush for 2,000 yards in a season with 2,127 in 2007 which ranks 7th all-time in NCAA history... Added 103 receptions for 985 yards and five touchdowns... Named MVP for the 2008 Under Armour Senior Bowl, rushing for a game-high 58 yards on 8 carries and a game-high 4 catches for 38 yards.

PERSONAL: District 5A Offensive MVP, all-Metro selection and second-team all-state performer at Slidell (LA) High School... Gathered 2,432 rushing yards and 31 TDs while adding 48 receptions for 618 yards and 5 TDs... Son of Gene and Gilda Forté... Father, Gene, played football at Tulane from 1975-77 and was a team captain in 1977... Married to the former Danielle Daniels... Brother, Bryan, played football at McNeese State... Majored in finance.

				T FOF								
REGUL	AR SEASON											
Year	Team	GP-GS	Rush	Yds	Avg	Lg	TD	Rec	Yds	Avg	Lg	TD
2008	Chicago	16-16	316	1,238	3.9	50t	8	63	477	7.6	19	4
2009	Chicago	16-16	258	929	3.6	61	4	57	471	8.3	37	0
2010	Chicago	16-16	237	1,069	4.5	68t	6	51	547	10.7	89t	3
2011	Chicago	12-12	203	997	4.9	46	3	52	490	9.4	56t	1
2012	Chicago	15-15	248	1,094	4.4	46	5	44	340	7.7	47	1
2013	Chicago	16-16	289	1,339	4.6	55	9	74	594	8.0	34	3
NFL to	tals	91-91	1,551	6,666	4.3	68t	35	341	2,919	8.6	89t	12
		CD CC	Duch	Vele	Arres	l m	TD	Dan	Vele	A	l m	TD
POSTS Year 2010	Team	GP-GS	Rush 42	Yds 150	Avg 3.6	<b>Lg</b>	<b>TD</b>	Rec 13	<b>Yds</b>	Avg	<b>Lg</b> 26	TD O
<b>Year</b> 2010	Team Chicago	2-2	42	<b>Yds</b> 150	<b>Avg</b> 3.6	<b>Lg</b> 14	<b>TD</b> 0	<b>Rec</b> 13	<b>Yds</b> 144	<b>Avg</b> 11.1	<b>Lg</b> 26	<b>TD</b>
<b>Year</b> 2010	Team	2-2	42 <b>S</b>		-	14	0			11.1	26	
Year 2010 SEASO	Team Chicago N / CAREER / P	2-2 LAYOFF HIGH	42 <b>S</b>	150	3.6	14 Care	0 er	13	144	11.1	26 <b>ff</b>	0
Year 2010 SEASO Rushe	Team Chicago N / CAREER / P	2-2  LAYOFF HIGH  20	42 <b>S</b> 13 , two tim	150 es	3.6	14 <b>Care</b> 27, v	0 <b>er</b> s. TB (9/	/21/08)	144	11.1 Playor	26 <b>Ff</b> . SEA (1)	/16/11
Year 2010 SEASO Rushe Rushir	Team Chicago N / CAREER / P s	2-2 LAYOFF HIGH 20 24	42 <b>S</b> 13 , two tim 7, at CLE	150 es	3.6	Care27, v205,	er s. TB (9/ vs. CAR	13 /21/08) (10/2/11).	144	11.1 Playof 25, vs 80, vs	26  Ff . SEA (1,	0 /16/11 /16/11
Year 2010 SEASO Rushe Rushir Longes	Team Chicago N / CAREER / P s	2-2 <b>LAYOFF HIGH 20</b> 2412:55	42 S 13 , two tim 7, at CLE , at PIT (§	es(12/15)	3.6	Care 27, v 205,	er s. TB (9/ vs. CAR at CAR (	/21/08) (10/2/11).	144	Playof 25, vs 80, vs	26  Ff . SEA (1,	0 /16/11 /16/11
Year 2010 SEASO Rushe Rushir Longes	Team Chicago N / CAREER / P s ng Yards st Run	2-2  *LAYOFF HIGH 202412:55	42 S 13 , two tim 7, at CLE , at PIT (Sat WAS (	es(12/15)	3.6	Care 27, v 205, 68t,	er s. TB (9/ vs. CAR at CAR (	/21/08) (10/2/11).	144	Playof 25, vs 80, vs 14, vs.	26  Ff . SEA (1, 5. SEA (1, 6. GB (1/2)	/16/11 /16/11 /16/11
Year 2010 SEASO Rushe Rushir Longes Rushir Recep	Team Chicago N / CAREER / P s	2-2  LAYOFF HIGH  20  24  12  55  3,  10,	42 S 13 , two tim 7, at CLE , at PIT (9 at WAS (1) vs. MIN	es(12/15) (12/15) (9/22) (9/15)	3.6	Care 27, v 205, 68t, Same	er s. TB (9/ vs. CAR at CAR (	13 /21/08) (10/2/11). 10/10/10)	144	Playor 25, vs 80, vs 14, vs. None 10, vs.	26  if . SEA (1, . SEA (1, . GB (1/2	/16/11 /16/11 /16/11 /3/11)
Year 2010 SEASO Rushe Rushir Longe: Rushir Recep Receiv	Team Chicago N / CAREER / P s ng Yards st Run	2-2  **LAYOFF HIGH  20	42 S 13 , two tim 7, at CLE , at PIT (9 at WAS (1) vs. MIN , two tim	es(12/15) (12/15) (10/20) (9/15)	3.6	Care27, v205,68t,5am10, tv151, v151, v	er s. TB (9/ vs. CAR at CAR (	13 /21/08) (10/2/11). 10/10/10) 3	144	Playof 25, vs 80, vs 14, vs None 10, vs 90, vs	26  if . SEA (1, . SEA (1, . GB (1/2 . GB (1/2 . GB (1/2)	0 /16/11 /16/11 (3/11) (3/11)



MATT FORTE'S GAME-BY-GAME RUSHING AND RECEIVING 43-32 Regular Season Starting Record (1-1 Postseason Record)

0000 0		DEADO										
2008 CI Date	W/L	Opp.	Rush	Yards	Avg.	Lg	TD	Rec.	Yards	Avg.	Lg	TD
9/7*	W	at IND	23	123	5.3	50t	1	3	18	6.0	9	0
9/14*	Ľ	at CAR	23	92	4.0	18	o o	3	21	7.0	9	0
9/21*	Ĺ	TB	27	89	3.3	11	0	7	66	9.4	19	1
9/28*	W	PHI	19	43	2.3	12	0	5	42	8.4	17	0
10/5*	W	at DET	15	36	2.4	10	1	4	25	6.3	9t	1
10/12*	L	at ATL	20	76	3.8	20	1	5	34	6.8	11	0
10/19*	W	MIN	20	56	2.8	8	1	2	17	8.5	9	0
11/2*	W	DET	22	126	5.7	20	0	1	5	5.0	5	0
11/9*	L	TEN	20	72	3.6	14	0	7	54	7.7	18	1
11/16*	L	at GB	16	64	4.0	10	0	6	40	6.7	18	0
11/23*	W	at STL	21	139	6.6	47t	2	1	7	7.0	7	0
11/30*	L	at MIN	22	96	4.4	26	0	4	29	7.3	12	1
12/7*	W	JAX	21	69	3.3	26	0	5	37	7.4	11	0
12/11*	W	NO	11	34	3.1	8	1	5	29	5.8	12	0
12/22*	W	GB	23	73	3.2	28	1	2	28	14.0	14	0
12/28*	L	at HOU	13	50	3.8	13	0	3	25	8.3	13	0
Totals	9-7		316	1,238	3.9	50t	8	63	477	7.6	19	4
2009 CI		BEARS										
Date	W/L	Opp.	Rush	Yards	Avg.	Lg	TD	Rec.	Yards	Avg.	Lg	TD
9/13*	L	at GB	25	55	2.2	10	0	0	0	0.0	0	0
9/20*	W	PIT	13	29	2.2	5	0	5	33	6.6	12	0
9/27*	W	at SEA	21	66	3.1	11	0	6	40	6.7	11	0
10/4*	W	DET	12	121	10.1	61	1	2	19	9.5	12	0
10/18*	L	at ATL	15	23	1.5	5	0	5	37	7.4	13	0
10/25*	L	at CIN	6	24	4.0	10	0	4	25	6.3	18	0
11/1*	W	CLE	26	90	3.5	12	2	2	31	15.5	28	0
11/8*	L	ARZ	5	33	6.6	16	0	6	74	12.3	28	0
11/12*	L	at SF	20	41	2.1	16	0	8	120	15.0	37	0
11/22*	L	PHI	14	34	2.4	8	0	4	20	5.0	9	0
11/29*	L	at MIN	8	27	3.4	.7	0	4	34	8.5	16	0
12/6*	W	STL	24	91	3.8	15	1	1	5	5.0	5	0
12/13*	L	GB	12	51	4.3	13	0	4	17	4.3	14	0
12/20*	L	at BAL	20	69	3.5	10	0	2	0	0.0	1	0
12/28*	W	MIN	21	74	3.5	8	0	1	-7	-7.0	-7	0
1/3*	W	at DET	16	101	6.3	53	0	3	23	7.7	12	0
Totals	7-9		258	929	3.6	61	4	57	471	8.3	37	0
2010 CF	uicaco	DEADC										
Date	W/L	Opp.	Rush	Yards	Ava	la.	TD	Rec.	Yards	Avg.	la.	TD
9/12*	W	DET	17	50	Avg. 2.9	<b>Lg</b> 17	0	<b>Rec.</b> 7	151	21.6	<b>Lg</b> 89t	2
9/19*	W	at DAI	10	29	2.9	13	0	5	37	7.4	17	1
9/27*	W	GB	11	29	2.6	12	0	2	14	7.0	15	Ó
10/3*	Ľ	at NYG	12	26	2.2	8	0	2	7	3.5	6	0
10/10*	w	at CAR	22	166	7.5	68t	2	2	22	11.0	14	0
10/17*	Ľ	SEA	8	11	1.4	6t	1	3	40	13.3	19	0
10/24*	ī	WAS	10	41	4.1	10	0	5	32	6.4	13	0
11/7*	w	at BUF	14	49	3.5	22	0	3	12	4.0	6	0
11/14*	W	MIN	21	69	3.3	11	0	1	9	9.0	9	0
11/18*	W	at MIA	25	97	3.9	21	1	2	7	3.5	4	0
11/28*	W	PHI	14	117	8.4	61	Ó	2	22	11.0	16	0
12/5*	W	at DET	13	64	4.9	17	1	2	36	18.0	20	0
12/12*	L	NE	9	25	2.8	9	0	2	36	18.0	30	0
12/20*	W	at MIN	17	92	5.4	14	0	1	6	6.0	6	0
12/26*	W	NYJ	19	113	5.9	32	1	4	56	14.0	24	0
1/2*	Ĺ	at GB	15	91	6.1	25	0	8	60	7.5	27	0
Totals	11-5		237	1,069	4.5	68t	6	51	547	10.7	89t	3
POSTSE	ASON											
1/16*	W	SEA	25	80	3.2	11	0	3	54	18.0	26	0
1/23*	L	GB	17	70	4.1	14	0	10	90	9.0	24	0
Totals	1-1		42	150	3.6	14	0	13	144	11.1	26	0
2011 CH												
Date	W/L	Opp.	Rush	Yards	Avg.	Lg	TD	Rec.	Yards	Avg.	Lg	TD
9/11*	W	ATL	16	68	4.3	27	0	5	90	18.0	56t	1
9/18*	L	at NO	10	49	4.9	42	0	10	117	11.7	21	0
9/25*	L	GB	9	2	0.2	5	0	7	80	11.4	28	0
10/2*	W	CAR	25	205	8.2	46	1	4	23	5.8	11	0
10/10*	L	at DET	22	116	5.3	23	0	4	35	8.8	17	0
10/16*	W	MIN	17	87	5.1	21	0	6	36	6.0	10	0
10/23*	W	at TB	25	145	5.8	32t	1	2	38	19.0	36	0
11/7*	W	at PHI	24	133	5.5	25	0	3	17	5.7	10	0
	W	DET	18	64	3.6	40	1	1	3	3.0	3	0
11/13*		SD	20	57	2.9	13	0	4	26	6.5	17	0
11/13* 11/20*	W						0	6	25	4.2		
11/13* 11/20* 11/27*	L	at OAK	12	59	4.9	33					12	0
11/13* 11/20* 11/27* 12/4*	L L	at OAK KC	5	12	2.4	33 5	0	0	0	0.0	12 0	0
11/13* 11/20* 11/27* 12/4* 12/11	L L L	at OAK KC at DEN	5 Inac	12 tive due to in	2.4 jury							
11/13* 11/20* 11/27* 12/4* 12/11 12/18	L L L	at OAK KC at DEN SEA	5 Inac Inac	12 tive due to in tive due to in	2.4 jury jury							
11/13* 11/20* 11/27* 12/4* 12/11 12/18 12/25	L L L	at OAK KC at DEN SEA at GB	5 Inac Inac Inac	12 tive due to in tive due to in tive due to in	2.4 jury jury jury							
11/13* 11/20* 11/27* 12/4* 12/11 12/18 12/25 1/1	L L L L	at OAK KC at DEN SEA	5 Inac Inac Inac Plac	12 tive due to in tive due to in tive due to in ed on Injured	2.4 jury jury jury Reserve	5	0	0	0	0.0	0	0
11/13* 11/20* 11/27* 12/4* 12/11 12/18 12/25	L L L	at OAK KC at DEN SEA at GB	5 Inac Inac Inac	12 tive due to in tive due to in tive due to in	2.4 jury jury jury							



2012 CH	ICAGO	BEARS										
Date	W/L	Opp.	Rush	Yards	Avg.	Lg	TD	Rec.	Yards	Avg.	Lg	TD
9/9*	W	IND	16	80	5.0	32	1	3	40	13.3	31	0
9/13*	L	at GB	7	31	4.4	8	0	4	49	12.3	22	0
9/23	W	STL	Inac	tive due to in	jury							
10/1*	W	at DAL	13	52	4.0	14	0	1	-3	-3.0	-3	0
10/7*	W	at JAX	22	107	4.9	14	0	2	20	10.0	12	0
10/22*	W	DET	22	96	4.4	39	0	3	4	1.3	2	0
10/28*	W	CAR	15	70	4.7	16	1	5	24	4.8	12	0
11/4*	W	at TEN	12	103	8.6	46	1	2	45	22.5	47	0
11/11*	L	HOU	16	39	2.4	8	0	2	-3	-1.5	0	0
11/19*	L	at SF	21	63	3.0	8	0	3	4	1.3	4	0
11/25*	W	MIN	14	42	3.0	6	0	2	4	2.0	4	0
12/2*	L	SEA	21	66	3.1	10	0	3	30	10.0	12t	1
12/9*	L	at MIN	13	85	6.5	36	0	6	34	5.7	18	0
12/16*	L	GB	20	69	3.5	22	0	5	64	12.8	18	0
12/23*	W	at ARZ	12	88	7.3	36	1	1	7	7.0	7	0
12/30*	W	at DET	24	103	4.3	13	1	2	21	10.5	18	0
Totals	9-6		248	1,094	4.4	46	5	44	340	7.7	47	1
2013 CH												
Date	W/L	Opp.	Rush	Yards	Avg.	Lg	TD	Rec.	Yards	Avg.	Lg	TD
9/8*	W	CIN	19	50	2.6	9	1	4	41	10.3	24	0
9/15*	W	MIN	20	88	4.4	24	0	10	73	7.3	13	0
9/22*	W	at PIT	16	87	5.4	55	1	4	24	6.0	11	0
9/29*	L	at DET	14	95	6.8	53t	1	5	22	4.4	8	0
10/6*	L	NO	12	55	4.6	14	0	4	40	10.0	15	0
10/10*	W	NYG	19	67	3.5	13	0	6	44	7.3	13	0
10/20*	L	at WAS	16	91	5.7	50t	3	2	18	9.0	11	0
11/4*	W	at GB	24	125	5.2	17	1	5	54	10.8	33	0
11/10*	L	DET	17	33	1.9	7	0	4	16	4.0	7	0
11/17*	W	BAL	18	83	4.6	20	0	5	42	8.4	14t	1
11/24*	L	at STL	16	77	4.8	26	0	7	40	5.7	13	0
12/1*	L	at MIN	23	120	5.2	41	0	2	31	15.5	26	0
12/9*	W	DAL	20	102	5.1	18	0	7	73	10.4	34	1
12/15*	W	at CLE	24	127	5.3	24	0	1	4	4.0	4	0
12/22*	L	at PHI	9	29	3.2	12	0	4	25	6.3	10	0
12/29*	L	GB	22	110	5.0	20	2	4	47	11.8	33	1
Totals	8-8		289	1,339	4.6	55	9	74	594	8.0	34	3

<sup>\*</sup>Denotes Game Started

## **ROOKIE STARTERS**

In 2013, several rookies made contributions on the field including G Kyle Long and T Jordan Mills who each started every game of the season (16). LB Jonathan Bostic made nine starts at middle linebacker, Khaseem Greene made four starts at weak-side linebacker and David Bass made one start at defensive end.

The following is a breakdown of the past 17 years of rookie starts for the Bears:

2013 (46): Kyle Long (16), Jordan Mills (16), Jonathan Bostic (9), Khaseem Greene (4), David Bass (1) 2012 (14): James Brown (3), Alshon Jeffery (6), Evan Rodriguez (5)

2011 (12): Gabe Carimi (2), Chris Conte (9), Dane Sanzenbacher (1)

2010 (12): J'Marcus Webb (12) 2009 (13): Al Afalava (13) 2008 (16): Matt Forté (16)

2007 (14): Trumaine McBride (9), Greg Olson (4), Kevin Payne (1)

2006 (15): Mark Anderson (1), Danieal Manning (14)

2005 (36): Cedric Benson (1), Mark Bradley (4), Chris Harris (13), Brandon McGowan (3), Kyle Orton (15)

2004 (30): Bernard Berrian (1), Tommie Harris (16), Tank Johnson (1), Craig Krenzel (5), Nathan Vasher (7)

2003 (37): Lance Briggs (13), Brock Forsey (1), Justin Gage (3), Rex Grossman (3), Joe Odom (3),

Charles Tillman (13), Bobby Wade (1)

2002 (20): Alex Brown (9), Marc Colombo (5), John Gilmore (4), Roosevelt Williams (2)

2001 (15): David Terrell (5), Anthony Thomas (10)

2000 (37): Mike Brown (16), Dustin Lyman (7), Brian Urlacher (14)

1999 (29): Jerry Azumah (2), D'Wayne Bates (1), Marty Booker (4), Russell Davis (8), Warrick Holdman (5),

Cade McNown (6), Khari Samuel (1), Rex Tucker (1), Jerry Wisne (1)

1998 (35): Curtis Enis (1), Olin Kreutz (1), Alonzo Mayes (16), Moses Moreno (1), Tony Parrish (16)

1997 (8): John Allred (4), Darnell Autry (3), Van Hines (1)





PRO CAREER: Has appeared in 16 games with 6 starts during NFL career (2012-13), registering 62 tackles (38 solo), 2 pass break-ups and 5 quarterback pressures... 6 starts came as a nickelback... Spent entire 2012 regular season on Bears practice squad as a rookie.

CAREER TRANSACTIONS: Drafted in the sixth round (184th overall) by the Bears in the 2012 NFL Draft (4/28/12)... Signed 4-year contract with Chicago (5/9/12)... Waived by Bears (8/31/12)... Signed to Chicago's practice squad (9/1/12)... Signed futures contract with Bears (12/31/12). SIGNED through 2014

2013 SEASON: Appeared in all 16 regular season contests for Chicago with 6 starts as a nickelback, collecting 62 tackles (38 solo), 2 pass break-ups and 5 quarterback pressure... Made NFL debut vs. CIN (9/8)... Made first NFL start at DET (9/29). GAMES PLAYED-GAMES STARTED: 16-6

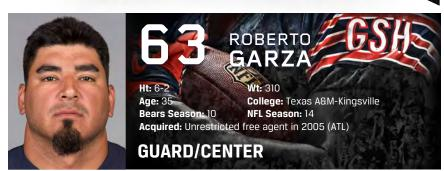
PREVIOUS SEASONS: 2012 - Spent entire 2012 regular season on Bears practice squad... During the preseason, played in all 4 contests, including 1 start, compiling 6 defensive tackles, 1 INT, 1 PBU and 3 special teams stops.

COLLEGE: Attended Nevada (2008-11) where he was a three-year starter for the Wolfpack... Two-time all-Big East first-team selection... Played in 52 career games, making 39 starts... Tallied 141 tackles (100 solo), 1.0 sacks and 7.0 TFLs... Added 7 INTs, 38 PDs and 2 FFs... First-team all-WAC as a senior... Second-team all-WAC as a junior... Started all 13 games as a senior in 2011. tallying 37 tackles (25 solo) 16 PDs and 5 INTs... Started all 13 games and bowl game as a junior, recording 52 tackles, including 3 TFLs... Added 1 INT, 14 pass break ups and a forced a fumble... Played in 13 games and started 11 as a sophomore, collecting 27 tackles, first collegiate interception, 5 PBUs and 1 FF... Played in every game as a true freshman, recorded 23 tackles and 3 PBUs on the season.

PERSONAL: A graduate of Jesuit High School (Carmichael, CA)... Was a National Scholar-Athlete... As a senior in 2007 was a first-team all-League, all-City (Sacramento Bee) and all-Section selection... Was named the team's most valuable player in 2006 and 2007... Had 3,200 all-purpose yards and 37 TDs during the 2006 and 2007 seasons... Recorded 76 tackles and 10 INTs during junior and senior seasons... Holds school record with 98-yard interception return for a touchdown... Was a member of the Black Student Union.

REGUL	AR SEASON																		
					Ta	ackle	S				Inter	cepti	ons		F	umble	es	Mis	c.
Year	Team	GP	GS	Tot	S	Α	Sk	Yds	1	No	Yds	Lg	TD	PD	FF	FR	Yds	TFL	STT
2013	Chicago	16	6	62	38	24	0.0	0.0		0	0	0	0	2	0	0	0	0	0
SEASC	N / CAREER /	PLAYOFF H	IGHS																
SEASO	ON / CAREER /	PLAYOFF H	IGHS 2013						are	er					Pla	yoff			
	ON / CAREER /		2013	GB (12	2/29)											-			
Tackle			<b>2013</b> . 11, vs.					5	am	ie					Nor	ne			





PRO CAREER: Has started 164-of-194 career games during his 13 NFL seasons with the Bears (2005-13) and Falcons (2001-04), making starts at each of the interior 0-line spots, while helping pave way for seven 1,000-yard rushers... In nine seasons with the Bears, has started 133-of-142 games, including all 16 games in seven of the last eight years... While in Chicago, has helped block for 1,000-yard rusher in six campaigns as Bears ground attack has totaled 15,941 yards in last nine seasons... Has started at both center and guard since coming to Chicago, including starting all 48 games at center over last three seasons... Over last ten seasons with Chicago and Atlanta, has helped his team to an 89-59 record (.601) in contests he has started... Appeared in all 16 games ten times during his career (2001, 2004-2009, 2011-13), including 101 consecutive regular season games from 2003-10... Played in 8 postseason contests, starting every game.

CAREER TRANSACTIONS: Entered NFL as a fourth-round selection (99th overall) by Atlanta in the 2001 NFL Draft... Signed 3-year contract with Falcons (5/21/01)... Received qualifying offer from Atlanta (3/1/04) and accepted tender offer from Falcons (3/25/04)... Contract expired with Atlanta (3/1/05)... Signed 1-year contract as an unrestricted free agent with Chicago (3/21/05)... Signed 6-year contract extension with the Bears (1/2/06)... Signed 2-year contract extension with the Bears (11/8/11)... Signed 1-year extension with Chicago (2/27/14) SIGNED through 2014

2013 SEASON: Started all 16 contests at center and team-captain for the third consecutive season... Helped the offensive line achieve its lowest sack total (30) since 2008 and its lowest sack percentage (4.9) since 1982... Paved the way for the NFL's second leading rusher, Matt Forte, with 1,339 yards... Was part of an offensive unit that set franchise records in total net yards and first downs gained in 2013... The 445 points scored by the Bears in 2013 was second only to the '85 Bears. GAMES PLAYED-STARTED: 16-16

PREVIOUS SEASONS: 2012 - Team-captain started all 16 contests at C... Helped RB Matt Forte eclipse 1,000-yard rushing mark (1.094), 2011 - Team-captain starting all 16 contests at C... Helped Bears offense eclipse 2.000-yard rushing mark (2,015) for the second time since 1990 (2005), while averaging 4.4 yards per carry, highest team total since 1990... Blocked for Forte as he rushed for 205 yards versus Carolina (October 2), tied for the second-highest total in single-game franchise history. 2010 - Appeared in 14 games, starting 5 at LG and the other 9 at RG... Helped block for 1,000-yard rusher as Forte finished with 1,069 yards on the ground... Inactive for two games because he had surgery on a torn meniscus... Started both postseason contests. 2009 - One of three Bears offensive linemen that started all 16 games, starting each game at RG... Part of offense that put up the second-most passing yards in franchise history. 2008 - Member of the Bears offensive line that had all five starters start 16 games, one of just six teams in the NFL to accomplish that feat... Started all 16 reqular season games for third consecutive year... Paved the way for Forte to rush for a franchise rookie-record 1,238 yards. 2007 - Helped anchor Bears offensive line by starting all 16 games for the second consecutive year... One of two offensive linemen (Olin Kreutz) to start every game. 2006 - Started all 16 games for the first time in his career, plus all three postseason contests at RG... Paved way for third-consecutive 1,000 yard rusher as Thomas Jones rushed for over 1,200 yards... Offensive line allowed just 25 sacks, tied for 6th fewest in NFL. 2005 - Started 7-of-16 games played, plus the postseason contest, during his first season in Chicago... Bears posted 6-1 record in games he started... Helped open holes for offense to gain 2,099 rushing yards (Bears most since 1990) including over 1,300 rushing yards by Jones... Started for first time as a Bear at LG vs. MIN (10/16). 2004 - Started 15 games and both postseason contests at LG helping lead Falcons to the No. 1 rushing offense in the NFL (2,672 yards)... Played all 16 regular season games as Falcons RB Warrick Dunn rushed for 1,106 yards, the first 1,000-yard rusher of his career... Member of Falcons offense had 327 rushing yards in Divisional Playoff vs. STL (1/15/05), fourth-highest postseason rushing mark in NFL history. 2003 - Played 14 games while making 8

starts for Falcons before being lost for the season with a torn ACL... Competed for starting center position in training camp before injuring his elbow... Made first start of season at LG vs. NO (10/19)... Suffered torn ACL at IND (12/14) which ended his season when he was placed on injured reserve (12/16). 2002 - Began season as Atlanta's starting RG but was hampered with a broken foot and sprained knee that limited him to 4 starts in 6 games played... Start at GB (9/8) was his first in a season-opener... Broke bone in his foot vs. CHI (9/15) on first series and played entire game... Missed next 7 games after undergoing foot surgery (9/17)... Started vs. SEA (12/15), but suffered season-ending knee sprain. 2001 - Played all 16 games during rookie campaign with Falcons, starting 3 at LG and 1 at center... Made his first NFL start at IND (12/16) at LG.

COLLEGE: Full-time starter for 3 seasons at Texas A&M-Kingsville (1997-2000)... Earned 3 straight all-conference nods while starting 30 of the team's last 40 games... Named a little college All-America first-team selection and an all-Lone Star Conference performer at center as a senior... Started every contest over his final 2 seasons, averaging 66 knockdown blocks per year... Started 14 games as a sophomore and registered 102 knockdowns to help the team average 297.3 yards rushing per game... Garnered spot on conference all-freshman team despite moving into a starting spot late in the season... Finished third in the shot put at the 1999 NCAA Championships and won the NCAA title in 2000 with a toss of 57'0"... Also captured the conference crown in the discus in 1999.

PERSONAL: Lettered in football and track at Rio Hondo (TX) High School where he was a member of the National Honor Society... Every December 2 is the official 'Roberto Garza Day' in his hometown of Rio Hondo, TX, where many of the 2,000 residents are of Hispanic descent... Speaks fluent Spanish... Held a football camp for Hispanic boys and girls in Atlanta while playing for the Falcons... He and wife, Ashley, provided monetary donations to the Empty Stocking Fund, the Falcons Feed the Homeless campaign... Also mentored boys from the Hall County Boys & Girls Club through the Falcons Ball Boy Mentoring Program.

## **ROBERTO GARZA'S NFL STATISTICS**

#### REGULAR SEASON

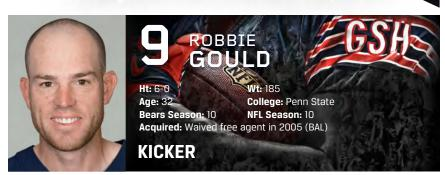
GAMES PLAYED-STARTED - 194-164; BEARS CAREER - 142-133: 2001 ATL (16-4); 2002 ATL (6-4); 2003 ATL (14-8); 2004 ATL (16-15); 2005 CHI (16-7); 2006 CHI (16-16); 2007 CHI (16-16); 2008 CHI (16-16); 2009 CHI (16-16); 2010 CHI (14-14); 2011 CHI (16-16); 2012 CHI (16-16): 2013 CHI (16-16)

#### POSTSEASON

GAMES PLAYED-STARTED - 8-8: 2002 ATL (0-0); 2004 ATL (2-2); 2005 CHI (1-1); 2006 CHI (3-3); 2010 CHI (2-2).

		AL	L-T	IME N		OR'		STAN	DIN	GS	
		Overall	recor	d	Div	ision r	ecord				
	<u>w</u>	L	I	Pct.	<u>w</u>	L	I	Pct.	Divis	ion Titl	les
Green Bay	118	73		.617	50	21		.701	02, 0	03, 04, 0	07, 11, 12, 13
Minnesota	92	99		.482	37	34		.521	08, 0	9	
Detroit	58	134	0	.302	18	54	0	.250			
				2013 N	FC NORTH	DIVIS	ION ST	ANDINGS			
		Ov	erall :	record				Di	vision :	record	
		<u>w</u>	ļ	LI	Pct.			<u>w</u>	Ŀ	I	Pct.
Green Bay		8		7 1	.531			3	2		.583
Detroit		7	9	9 0	.438			4	2	0	.667
Minnesota		5	10	) 1	.344			2	3		.417





PRO CAREER: Most accurate kicker in team history and third most accurate in NFL history, making 234-of-272 (86.60%) field goals in his career... Ranks second in franchise history in career scoring (1,025 points; trailing Kevin Butler by 91 points), career field goals made, career field goals attempted and extra points made (323-of-325)... Led the Bears in scoring in each of his first nine NFL seasons (2005-13)... Occupies the top seven highest single-season field goal percentages in team history, including a franchise best mark of 89.7 percent (26-of-29) reached in both 2008 and 2013... Holds the franchise record for FGs made in a season (32 in 2006) and is tied for second on that list with 31 FGs made in 2007... Set franchise record for longest field goal made with 58-yard conversion on 9/8/13 vs. CIN, breaking his own-mark of 57 yards which he converted on 12/11/11 at DEN... Owns four of the top six single-season point totals in Bears history (2nd, 143 points in 2006; 4th, 126 points in 2007; 5th, 123 points in 2013 and 6th, 121 points in 2011)... Was the first placekicker in Bears history to be selected to the Pro Bowl after leading all kickers with 143 points during the 2006 season, one point shy of the franchise record (Kevin Butler, 144, 1985)... Became first Bears kicker to lead the NFC in scoring since 1986 (Butler, 120)... First player in franchise history to record 100 or more points in six straight seasons (2006-11)... Set franchise records with nine seasons of 20+ FGs (2005-13) and six seasons of 25+ FGs (2006-08, '10-11 and '13)... One of 12 kickers in NFL history. and first Chicago Bear, to make 30 or more field goals in back-to-back seasons (2006-07)... Connected on franchise record 26-straight field goals from 12/25/05 to 11/19/06... Also holds franchise record with 22 consecutive games with a field goal (10/23/05-11/6/06)... Knocked home three or more field goals in a franchise-record four straight games (Weeks 11-14) in 2007... Hit team-record six field goals of 50-plus yards (6-for-6) in 2011... 16-of-21 (76.2%) on field goals of 50-plus yards, fourth-highest average in NFL history among kickers with 10-plus 50-yard attempts... Tied NFL record with 12 consecutive field goals made of 50 yards or longer... 16 field goals made of 50 yards or longer is tied for most in team history... Is 49-of-58 for his career on field goals attempts during the final two minutes of a half or in overtime with 11 game winners, which includes a 49-yard field goal in overtime of the 2006 NFC Divisional Playoff vs. SEA (1/14/07) - the 17th overtime field goal in NFL playoff history and 1st in Bears playoff history.

HONORS AND AWARDS: 2008 - NFC Special Teams Player of the Month (December, 2008), 2006 - Pro Bowl: All-Pro (AP. USA Today, The Sporting News and ESPN.com); All-NFL and All-NFC (Pro Football Weekly); NFC Special Teams Player of the Month (October, 2006); NFC Special Teams Player of the Week (at DET, 12/24/06). 2005 - NFC Special Teams Player of the Week (at NO. 11/6/05).

CAREER TRANSACTIONS: Entered NFL as an undrafted free agent by New England (4/29/05)... Waived by New England (8/30/05)... Signed to Baltimore practice squad (9/7/05)... Waived by Baltimore (9/27/05)... Signed by Chicago (10/8/05)... Signed 5-year extension (5/12/08)... Signed 4-year extension (12/27/13). SIGNED through 2017

2013 SEASON: Tied own franchise single-season record connecting on 89.7 percent of his field goals (26-of-29) in 16 games played... Added 45-of-46 PATs for 123 points scored... Connected on 3-of-4 FG attempts of 50+ yards including franchise-record 58-yarder vs. CIN (9/18)... Hit game-winning 38-yard FG in overtime versus Baltimore (11/17). GAMES PLAYED-STARTED: 16-0

PREVIOUS SEASONS: 2012 - Connected on 21-of-25 FG attempts (84.0 percent) and all 33 extra point attempts for a teamhigh 96 points in 13 games played... Missed final 3 games of season after being placed on Injured Reserve due to a calf injury... Hit game-winning 41-yard field goal as time expired in 23-22 victory over Carolina in Week 8 (10/28)... Connected on both 50+ FG attempts. 2011 - Led Bears in scoring with 121 points after connecting on 28-of-32 FG attempts and all 37 extra point attempts... 87.5 field goal percentage was seventh best in the NFL in 2011... 28 field goals made were tied for

fourth most in franchise history... Set franchise record after connecting on all six FG attempts of 50-plus yards, including 57-yarder at DEN (12/11), which set team record for longest field goal made (later broken by Gould in 2013). 2010 - Finished with 110 points, leading the Bears in scoring... Made 25-of-30 FG attempts and all 35 extra point attempts... Knocked home three 50+ FG attempts... Added a game-winning FG vs. GB (9/27). 2009 - Made 24-of-28 FG attempts (85.7 percent) and all 33 extra point attempts to lead the Bears in scoring with 105 points. 2008 - Connected on a franchise-best 89.7% (26of-29) of field goals attempted, breaking a record he previously set in 2006... Led the Bears in scoring (119)... Became the fourth player in NFL history to make game-winning field goals in OT in consecutive games (12/11 vs. NO, 12/22 vs. GB). 2007 - Led the Bears and ranked fourth in the NFC in scoring (126)... Tied for the NFC lead and tied for second in the NFL with 31 field goals made... Ranked fourth in the NFL with 12 field goals of 40-plus yards. 2006 - Earned first Pro Bowl selection and was a first-team All-Pro after finishing 2nd overall in the NFL in scoring with 143 points - converting 32-of-36 (88.9%) field goal attempts and all 47 PATs... Tied for NFL lead with 32 field goals made...Connected on franchise record 24-consecutive field goals to start the season. 2005 - Signed by Bears in Week 5 and converted 21-of-27 field goal attempts (77.8%) and 19-of-20 PATs... Led team in scoring with 82 points, becoming the first Bears rookie to do so since Paul Edinger in 2000.

COLLEGE: Finished career ranked 5th on Penn State's all-time scoring list with 232 career points after connecting on 39-of-61 FGs and 115-of-121 PATs... Named one of two recipients of the Frank Patrick Memorial Total Commitment Award, annually presented to junior class members who follow through with their responsibilities in all facets of the football program and do so in an exemplary manner... Majored in management.

PERSONAL: Founded The Goulden Touch in 2011, to provide noticeable impacts amongst Chicago organizations; Since its inception, The Goulden Touch has partnered with several key organizations to Education, Social Services, Health and Wellness, and Medical Research... Won 3 letters each in soccer, football and basketball and another in track at Central Mountain High School (Lock Haven, PA)... Brother, Christopher, was a punter/placekicker at the University of Virginia and played for the Iowa Barnstormers of the AFL... Born Robert Paul Gould, III and is the son of Cheryl and Robert Gould... Father, Robert, played professional soccer for the St. Louis Steamers (1980-83)... Gould and wife, the former Lauren Cozzi, have a son.

			ROBB	IE GC	ULD'S	NFL	STAT	IS'	TICS				
REGUL	AR SEASON												
Year	Team	GP	FG-F	GA	Pct	Lg	Blk	Х	P-XPA	Pct	Blk	Po	ints
2005	Chicago	13	21-2	7	77.8	45	0	1	9-20	95.0	0		82
2006	Chicago	16	32-3	6	88.9	49	1	4	7-47	100.0	0	1	43
2007	Chicago	16	31-3	6	86.1	49	2	3	3-33	100.0	0	1	26
2008	Chicago	16	26-2	9	89.7	48	2	4	1-41	100.0	0		119
2009	Chicago	16	24-2	8	85.7	52	2	3	3-33	100.0	0	1	05
2010	Chicago	16	25-3	0	83.3	54	1	3	5-35	100.0	0		110
2011	Chicago	16	28-3	2	87.5	57	0	3	7-37	100.0	0		121
2012	Chicago	13	21-2	5	84.0	54	2	3	3-33	100.0	0		96
2013	Chicago	16	26-2	9	89.7	58	0	4	5-46	97.8	- 1	1	23
NFL To	tals	138	234-2	72	86.0	58	10	32	3-325	99.4	1	1,0	25
Year	Team	1-19	Pct	20-29	Pct	30-39	Pct	- 1	40-49	Pct	1	50+	Pct
2005	Chicago	0-0	-	9-9	100.0	9-10	90.0		3-8	37.5		0-0	0.0
2006	Chicago	0-0	-	6-6	100.0	14-16	87.5		12-14	85.7		0-0	0.0
2007	Chicago	0-0	-	7-7	100.0	12-13	92.3		12-14	85.7		0-2	0.0
2008	Chicago	0-0	-	6-6	100.0	12-12	100.0		8-11	72.7		0-0	0.0
2009	Chicago	0-0	-	9-9	100.0	6-6	100.0		7-10	70.0		2-3	66.7
2010	Chicago	1-1	100.0	9-9	100.0	8-9	88.9		4-7	57.1		3-4	75.0
2011	Chicago	0-0	-	10-10	100.0	6-6	100.0		6-10	60.0		6-6	100.0
2012	Chicago	0-0	-	7-7	100.0	5-7	71.4		7-9	77.8		2-2	100.0
2013	Chicago	0-0	-	11-11	100.0	6-7	85.7		6-7	85.7		3-4	75.0
NFL To	tals	1-1	100.0	74-74	100.0	78-86	90.7		65-90	72.2		16-21	76.2
ADDITI	ONAL STATS: S	pecial Tean	ns Tackles	<b>14;</b> 200	05 (2), 2006	6 (2), 2007 (	(1), 2008	(2),	2009 (3)	2010 (3);	2013	(1). <b>Pur</b>	ting 3

for 86 yards; 2005 (1 for 28 yards), 2007 (2 for 58 yards).



## ROBBIE GOULD'S NFL STATISTICS (continued)

POSTS	EASON										
Year	Team	GP	FG-F0	ìΑ	Pct	Lg	Blk	XP-XPA	Pct	Blk	Points
2005	Chicago	1	0-0		-	-	0	3-3	100.0	0	3
2006	Chicago	3	6-6		100.0	49	0	9-9	100.0	0	27
2010	Chicago	2	0-0		-	-	0	7-7	100.0	0	7
Postse	Postseason		6-6		100.0	49	0	19-19	100.0	0	37
Year	Team	1-19	Pct	20-29	Pct	30-39	Pct	40-49	Pct	50+	Pct
2005	Chicago	0-0	-	0-0	-	0-0	-	0-0	-	0-0	-
2006	Chicago	1-1	100.0	1-1	100.0	0-0	-	4-4	100.0	0-0	-
2010	Chicago	0-0	-	0-0	-	0-0	-	0-0	-	0-0	-
Postse	eason	1-1	100.0	1-1	100.0	0-0	-	4-4	100.0	0-0	-

ADDITIONAL STATS: Special Teams Tackles -- 1; 2010 (1).

#### SEASON / CAREER / PLAYOFF HIGHS

	2013	Career	Playoff
FG Attempts	4, at MIN (12/1)	5, three times	3, vs. NO (1/21/07)
Made FGs	3, three times	4, seven times	3, vs. NO (1/21/07)
Longest FG	58, vs. CIN (9/8)	57, at DEN (12/11/11)	49, vs. SEA (1/14/07)
PAT Attempts	5, three times	6, four times	5, vs. SEA (1/16/11)
Made PATs	5, two times	6, four times	5, vs. SEA (1/16/11)
Points	13, vs. DAL (12/9)	16, two times	13, vs. NO (1/21/07)

#### ROBBIE GOULD'S GAME-WINNING KICKS AND GAME-BY-GAME KICKING STATS

KODDIL GOOLD C	CAME WINNING KICKO	AND GAME DI GAME KICKIN	UUIAIU		
Date	Opponent	Site	Distance	Time On Clock	Final
Nov. 6, 2005	New Orleans	LSU Tiger Stadium	28	0:06	20-17
Dec. 17, 2006	Tampa Bay	Soldier Field	25	3:37	34-31 ot
Dec. 24, 2006	Detroit	Ford Field	44	5:13	26-21
Jan. 14, 2007	Seattle	Soldier Field	49	10:07	27-24 ot
Nov. 25, 2007	Denver	Soldier Field	39	11:19	37-34 ot
Dec. 11, 2008	New Orleans	Soldier Field	35	12:14	27-24 ot
Dec. 22, 2008	Green Bay	Soldier Field	38	11:28	20-17 ot
Sept. 20, 2009	Pittsburgh	Soldier Field	44	0:15	17-14
Sept. 27, 2010	Green Bay	Soldier Field	19	3:59	20-17
Oct. 28, 2012	Carolina	Soldier Field	41	0:00	23-22
Nov. 17, 2013	Baltimore	Soldier Field	38	8:41	23-20 ot

#### ROBBIE GOULD'S GAME-BY-GAME KICKING STATISTICS

2005 C	HICAGO	BEARS				
Date	W/L	Opp.	PAT	FG	PTS	FGs (Missed)
10/9	L	at CLE	1-1	1-2	4	44, (48)
10/16	W	MIN	4-4	0-0	4	
10/23	W	BALT	1-1	1-2	4	23, (47)
10/30	W	at DET	1-1	2-2	7	38, 20
11/6	W	at NO	2-2	2-3	8	35, (47), 28
11/13	W	SF	2-2	1-2	5	(39), 37
11/20	W	CAR	1-1	2-2	7	33, 39
11/27	W	at TB	1-1	2-2	7	25, 36
12/4	W	GB	1-1	4-5	13	21, 30, 25, 35, (43)
12/11	L	at PIT	0-1	1-1	3	29
12/18	W	ATL	1-1	3-4	10	35, 29, 39, (44)
12/25	W	at GB	3-3	1-1	6	45
1/1	L	at MIN	1-1	1-1	4	22
Totals			19-20	21-27	82	
POSTSE	ASON					
1/15	1	CAR	3-3	0-0	3	

2006 CHICAGO BEARS										
DATE	W/L	Opp.	PAT	FG	PTS	FGs (Missed)				
9/10	W	at GB	2-2	4-4	14	40, 39, 28, 30				
9/17	W	DET	4-4	2-2	10	32, 45				
9/24	W	at MIN	1-1	4-4	13	41, 24, 31, 49				
10/1	W	SEA	4-4	3-3	13	36, 20, 41				
10/8	W	BUF	4-4	4-4	16	42, 43, 32, 41				
10/16	W	at ARZ	3-3	1-1	6	23				
10/29	W	SF	5-5	2-2	11	43, 36				
11/5	L	MIA	1-1	2-2	7	38, 38				
11/12	W	at NYG	5-5	1-1	8	49				
11/19	W	at NYJ	1-1	1-1	4	20				
11/26	L	at NE	1-1	2-3	7	(45), 46, 32				
12/3	W	MIN	3-3	0-0	3					
12/11	W	at STL	6-6	0-2	6	(37), (49)				
12/17	W	TB	4-4	2-3	10	38, (37), 25				
12/24	W	at DET	2-2	4-4	14	36, 36, 39, 44				
12/31	L	GB	1-1	0-0	1					
Totals			47-47	32-36	143					
POSTSE/	ASON									
1/14	W	SEA	3-3	2-2	9	41, 49				
1/21	W	NO	4-4	3-3	13	19, 43, 24				
2/4	L	IND	2-2	1-1	5	44				
Totals			9-9	6-6	27					



2007 CH	IICAGO	BEARS				
Date	W/L	Opp.	PAT	FG	PTS	FGs (Missed)
9/9	L W	at SD	0-0	1-1	3 8	27
9/16 9/23	ı	KC DAL	2-2 1-1	2-2	4	47, 38
9/23	L		3-3	1-1	9	20
10/7	W	at DET at GB		2-3 2-2	-	(52), 49, 41 44, 36
10/14	ı	MIN	3-3 4-4	1-1	7	32
10/14	W	at PHI	1-1	4-5	13	(39), 31, 22, 41, 45
10/28	i	DET	1-1	0-1	1	(40)
11/11	w	at OAK	2-2	1-2	5	32, (53)
11/18	Ĺ	at SEA	2-2	3-3	11	31, 47, 48
11/25	w	DEN	4-4	3-3	13	24, 44, 39
12/2	L	NYG	1-1	3-3	10	35, 46, 41
12/6	L	at WAS	1-1	3-4	10	(48), 30, 22, 21
12/17	L	at MIN	1-1	2-2	7	29, 47
12/23	W	GB	3-3	2-2	9	31, 35
12/30	W	NO	4-4	1-1	7	39
Totals			33-33	31-36	126	
2008 CH	HICAGO	BEARS				
Date	W/L	Орр.	PAT	FG	PTS	FGs (Missed)
9/7	W	at IND	3-3	2-2	9	41, 25
9/14	L	at CAR	2-2	1-1	5	26
9/21	L	TB	1-1	3-4	10	40, 43, 28, (49)
9/28	W	PHI	3-3	1-1	6	41
10/5	W	at DET	4-4	2-2	10	37, 45
10/12	L	at ATL	2-2	2-2	8	36, 32
10/19	W	MIN	6-6	2-3	12	26, (42), 38
11/2	W	DET	3-3	2-2	9	36, 41
11/9	L	TEN et CD	2-2	0-1	2	(48) 35
11/16 11/23	W	at GB	0-0	1-1	3 9	
11/23	I	at STL at MIN	3-3 2-2	2-2 0-0	2	43, 38
12/7	W	JAX	2-2		11	22, 36, 35
12/11	W	NO NO	3-3	3-3 2-2	9	28, 35
12/22	W	GB	2-2	2-2	8	31, 38
12/28	Ľ	at HOU	3-3	1-1	6	37
Totals	-		41-41	26-29	119	-
2009 CI	IICACO	DEADC				
2009 Cr Date	W/L	Opp.	PAT	FG	PTS	FGs (Missed)
9/13	L	at GB	1-1	2-2	7	47, 21
9/20	W	PIT	2-2	1-1	5	44
9/27	W	at SEA	2-2	1-2	5	(53), 37
10/4	W	DET	6-6	2-2	12	52, 22
10/18	L	at ATL	2-2	0-0	2	
10/25	L	at CIN	1-1	1-1	4	22
11/1	W	CLE	3-3	3-3	12	37, 29, 32
11/8	L	ARZ	3-3	0-1	3	(48)
11/12	L	at SF	0-0	2-2	6	50, 38
11/22	L	PHI	0-0	4-5	12	45, 28, 28, 49, (48)
11/29	L	at MIN	1-1	1-1	4	38
12/6	W	STL	2-2	1-1	5	27
12/13	L	GB	2-2	0-0	2	
12/20	L	at BAL	1-1	0-0	1	00 40 41 (45)
12/28	W	MIN	3-3	3-4	12	22, 42, 41, (45)
1/3 <b>Totals</b>	0-0	at DET	4-4 <b>33-33</b>	3-3 <b>24-28</b>	13 <b>105</b>	44, 28, 34
			-5 00			
2010 CH	IICAGO W/L		DAT	FC	PTS	ECo (Missad)
<b>Date</b> 9/12	W/L W	Opp. DET	<b>PAT</b> 1-1	<b>FG</b> 2-2	7 7	FGs (Missed)
9/12	W	at DAL	3-3	2-2	9	20, 31 38, 40
9/19	W	GB GB	3-3 2-2	2-2	8	(49), 25, 19
10/3	I	at NYG	0-0	1-1	3	40
10/10	W	at CAR	2-2	3-3	11	28, 53, 43
10/17	Ľ	SEA	2-2	2-3	8	34, 24, (54)
10/24	Ĺ	WAS	2-2	0-0	2	
11/7	W	at BUF	2-2	0-1	2	(42)
11/14	W	MIN	3-3	2-3		(43), 34, 37
11/18	W	at MIA	1-1	3-3	10	47, 24, 50
11/28	W	PHI	4-4	1-1	7	23
12/5	W	at DET	3-3	1-1	6	54
	Ĺ	NE	1-1	0-0	1	
	W	at MIN	4-4	4-4	16	29, 23, 34, 20
12/12		NYJ	5-5	1-2	8	37, (35)
12/12 12/20	W					
12/12 12/20 12/26	W L	at GB	0-0	1-1	3	30
12/12 12/20 12/26 1/2 <b>Totals</b>	L <b>0-0</b>		0-0 <b>35-35</b>	1-1 <b>25-30</b>		30
12/12 12/20 12/26 1/2 Fotals	U-O ASON	at GB	35-35	25-30	110	
12/12 12/20 12/26 1/2 Totals POSTSE 1/16	L <b>0-0</b>					30  

2011 CH	W/L		PAT	FG	PTS	FGs (Missed)				
<b>Date</b> 9/11	W/L	Opp. ATL	3-3	3-3	12					
9/11			3-3 1-1	3-3 2-2	7	41, 23, 26 42, 38				
	L	at NO								
9/25	L	GB	2-2	1-1	5	25				
10/2	W	CAR	4-4	2-2	10	20, 24				
10/10	L	at DET	1-1	2-2	7	44, 49				
10/16	W	MIN	4-4	3-3	13	51, 26, 22				
10/23	W	at TB	3-3	1-2	6	(41), 25				
11/7	W	at PHI	3-3	3-3	12	51, 38, 22				
11/13	W	DET	4-4	3-4	13	43, 35, (43), 50				
11/20	W	SD	4-4	1-1	7	42				
11/27	L	at OAK	2-2	2-2	8	50, 53				
12/4	L	KC	0-0	1-2	3	32, (41)				
12/11	L	at DEN	1-1	1-1	4	57				
12/18	L	SEA	2-2	0-0	2					
12/25	L	at GB	1-1	2-3	7	(49), 35, 30				
1/1	W	at MIN	2-2	1-1	5	27				
Totals	0-0		37-37	28-32	121					
2012 CHICAGO BEARS										
Date	W/L	Opp.	PAT	FG	PTS	FGs (Missed)				
9/9	W	IND	5-5	2-2	11	35. 26				
9/13	L	at GB	1-1	1-1	4	45				
9/23	W	STL	2-2	3-3	11	54, 22, 37				
10/1	W	at DAL	4-4	2-2	10	43, 21				
10/7	W	at JAX	5-5	2-2	11	32, 31				
10/22	W	DET	1-1	2-3	7	39, (47), 21				
10/28	W	CAR	2-2	1-2	5	(33), 41				
11/4	W	at TEN	6-6	3-3	15	40, 25, 22				
11/11	L	HOU	0-0	2-3	6	51, 24, (48)				
11/19	L	at SF	1-1	0-0	1					
11/25	W	MIN	2-2	2-3	8	47, (39), 46				
12/2	L	SEA	2-2	1-1	5	46				
12/9	L	at MIN	2-2	0-0	2					
	Misse	ed Games 14		peina pla	ced or	n IR				
Totals	0-0		33-33	21-25	96					
2013 CH	IICVGU	DEADS								
Date	W/L	Opp.	PAT	FG	PTS	FGs (Missed)				
9/8	W	CIN	3-3	1-1	6	58				
9/15	W	MIN	4-4	1-1	7	20				
9/22	W	at PIT	4-5	2-2	10	47, 32				
9/29	Ľ	at DET	1-1	3-3	10	34, 28, 25				
10/6	Ĺ	NO NO	1-1	1-1	4	27				
10/10	W	NYG	3-3	2-2	9	40, 52				
10/10	Ľ	at WAS	5-5	2-3	11	37, (34), 49				
11/4	W	at GB	3-3	2-2	9	24, 27				

2013 CF	2013 CHICAGO BEARS										
Date	W/L	Opp.	PAT	FG	PTS	FGs (Missed)					
9/8	W	CIN	3-3	1-1	6	58					
9/15	W	MIN	4-4	1-1	7	20					
9/22	W	at PIT	4-5	2-2	10	47, 32					
9/29	L	at DET	1-1	3-3	10	34, 28, 25					
10/6	L	NO	1-1	1-1	4	27					
10/10	W	NYG	3-3	2-2	9	40, 52					
10/20	L	at WAS	5-5	2-3	11	37, (34), 49					
11/4	W	at GB	3-3	2-2	9	24, 27					
11/10	L	DET	1-1	2-2	7	25, 32					
11/17	W	BAL	2-2	3-3	11	20, 46, 38					
11/24	L	at STL	3-3	0-0	3						
12/1	L	at MIN	2-2	2-4	8	30, 40, (66), (47)					
12/9	W	DAL	4-4	3-3	13	27, 34, 23					
12/15	W	at CLE	5-5	1-1	8	23					
12/22	L	at PHI	0-0	1-1	3	50					
12/29	L	GB	4-4	0-0	4						
Totals	0-0		45-46	26-29	123						





PRO CAREER: Appeared in 15 games with 4 starts at WLB during 2013 rookie season, collecting 39 tackles (26 solos), 1 interception, 1 forced fumble and 0.5 TFL... Added 2 special teams stops... Made NFL debut versus Cincinnati on September 8, 2013... Made first NFL start on November 24, 2013 at STL.

CAREER TRANSACTIONS: Selected in the fourth round (117th overall) of the 2012 NFL Draft by Chicago... Signed a four-year contract with the Bears (5/2/13), SIGNED through 2016

2013 SEASON: Made 4 starts at WLB over 15 games with Chicago during rookie season... Collected 39 tackles (26 solos), 1 interception, 1 forced fumble and 0.5 TFL... On special teams added 2 tackles... DNP vs. GB (12/29)... Started Games 11-14 at WLB... Made NFL debut vs. CIN (9/8) and first NFL start at STL (11/24). GAMES PLAYED-STARTED 15-4

COLLEGE CAREER: Started 39 of the 51 games he appeared in for the Scarlet Knights; one at nickel back/outside linebacker in 2009; 12 at free safety in 2010; 26 at weak-side outside linebacker from 2011-12... Recorded 387 tackles (211 solos) with 11.5 sacks for minus 86 yards and 30.5 TFLs, in addition to posting 35 quarterback pressures... Deflected 16 passes and gained 117 yards on 7 INT returns (16.71 avg)... Caused 12 fumbles and recovered 5 others, advancing one 20 yards for a TD... Added 34 tackles (26 solos), 4 FFs and a pair of fumble recoveries and 42 first-downfield plays as a member of the punt and kickoff coverage units... Earned BIG EAST Defensive Player of the Year honor as a senior after earning a share of the award in 2011, becoming the second player in conference history to win to claim the honor in consecutive seasons... Named Associated Press All-America Third Team, Unanimous All-BIG EAST First Team selection at linebacker and honored with the Homer Hazel Trophy (Team MVP) as a senior.... Also named a semifinalist for the Chuck Bednarik Award, selected as a nominee for the Allstate AFCA Good Works Team and won the Maxwell Club's Brian Westbrook Tri-State Player of the Year.

PERSONAL: Standout safety at Elizabeth High School for coach Chet Parlavecchio... Played one year of football at Avon Old Farms following his high school career... Finished season with 5 INTs and posted 315 yards receiving... Star-Ledger Third-Team All-State in 2006 at Elizabeth... Part of an 11-1 Minutemen squad that won the New Jersey North II, Group IV State Championship in 2006... Star-Ledger All-Union First Team selection at outside linebacker after totaling 117 tackles, including 68 solo stops, and 2 fumble recoveries for TDs in 2006... Wears #52 in honor of former Rutgers teammate and good friend Eric Le Grand, who was paralyzed after suffering a spinal cord injury during a game in 2010.

	KHASEEM GREENE'S NFL STATISTICS																	
REGUL	AR SEASON																	
					Ta	ackle	s			Inter	cepti	ons		F	ımble	es	Mis	sc.
Year	Team	GP	GS	Tot	s	Α	Sk	Yds	No	Yds	Lg	TD	PD	FF	FR	Yds	TFL	STT
2013	Chicago	15	4	39	26	13	0.0	0.0	1	49	0	0	0	1	0	0	0.5	2
SEASO	N / CAREER / I	PLAYOFF H	IGHS															
			2013					C	areer					Pla	yoff			
Tackle	es		. 9, at	CLE (12	/15)			S	ame					Nor	ne			
Solos.							S	SameNone										
Intere	eptions		1 of I	MINI (12	/1)			c	ama					Nor				





PRO CAREER: Has appeared in 101 games (49 starts) in nine seasons with the Indianapolis Colts (2005-10), Atlanta Falcons (2011) and Chicago Bears (2012-13)... Possesses 345 tackles (269 solo), 12 INTs, 44 PBUs, 4 FFs, 6 FRs and 28 special teams stops... Has 4 regular season defensive return TDs (3 INT and 1 fumble)... Missed the entire 2013 season after injuring his hamstring in training camp... In 10 postseason contests with 5 starts, has gathered 29 tackles, 3 INTs, 4 PBUs, 1 FF, 4 special teams stops and a 56-yard INT-return TD in Super Bowl XLI... 3 postseason INTs (all with Indianapolis, which are tied for 4th in franchise history) are tied for fifth in the NFL since 2005.

CAREER TRANSACTIONS: Selected in the second round (60th overall) of the 2005 NFL Draft by Indianapolis... Signed a four-year contract with the Colts (7/28/05)... Signed a 5-year contract with Indianapolis (2/18/09)... Released by the Colts (7/31/11)... Signed 1-year contract with Atlanta (9/1/11)... Singed 1-year contract with Chicago (4/9/12)... Signed 1-year contract with Chicago (3/26/13)... Signed a 1-year contract with Chicago (2/28/14). SIGNED through 2014

2013 SEASON: Was placed on IR prior to the start of the season with a hamstring injury. GAMES PLAYED-STARTED 0-0

PREVIOUS SEASONS: 2012 - Played in 16 contests with 2 starts for Chicago... Recorded 40 tackles, 1 INT, 3 PBUs, 4 opponent fumble recoveries and 3 special teams stops... 4 opponent fumble recoveries were tied for most in the NFL... Started Games 13-14. 2011 - Played in 8 contests with 1 start for the Atlanta Falcons... Recorded 20 tackles, 2 INTs, 4 PBUs, 1 TFL and 3 special teams stops... Inactive Weeks 12-16 due to toe injury before being placed on IR (12/27/11). 2010 - Started all 11 games played for Indianapolis, gathering 61 tackles, 2 INTs, 8 PBUs, 1 FF and 2 INT return TDs... Missed final 5 games and playoffs due to neck injury. 2009 - Started 8 of 9 games played, recording 50 tackles, 1 INT and 5 PBUs... Started all 3 postseason contests, finishing second on the team with 18 tackles, adding 1 INT, 1 FF and 2 PBUs. 2008 - Started all 10 games played, collecting 42 tackles, 3 interceptions, a career-high 12 pass break ups, 1 forced fumble and 1 INT return TD... 3 INTs tied a career-high, established a year earlier... Started Colts Ione postseason contest, recording 2 tackles. 2007 -Set a career-high in games played (16), contests started (16), tackles (83) and forced fumbles (2), while adding 3 INTs, 10 PBUs and 1 FR... Colts pass defense was second in the NFL allowing 172.8 ypg... Led team in PBUs and solo tackles and finished third in total tackles... Started Indy's lone playoff contest, registering 3 tackles, 1 INT and a PBU. 2006 - Appeared in 15 contests with 1 start, registering 31 tackles, 1 PBU, a fumble return TD and 8 special teams tackles... Appeared in all four of Colts postseason contests, racking up 6 tackles, a PBU, and an INT... Also added 3 special teams stops... Had 56-yard INT-return TD in Super Bowl XLI. 2005 - Saw action in all 16 contests, gathering 18 defensive stops and 1 PBU... Added a career-high 14 special teams tackles... Appeared in Colts Divisional playoff game, recording 1 special teams tackle.

COLLEGE: Two-year letterwinner at Illinois (2003-04), starting 19 of 21 contests... Moved to cornerback from wide receiver as a senior... Had 71 tackles (41 solo), 4 INTs (tied for most in Big Ten), 6 PBUs, 1 FF, 1 blocked kick... Had 52 receptions for 592 yards, 3 TDs as a junior... Majored in speech communications... Two-time all-conference and all-region choice at Joliet Junior College... First-Team All-America honors, NJCAA National Offensive Player of the Year, conference Player of the Year and MVP of 2002 Junior College National Championship Game.

PERSONAL: Attended Hubbard High School in Chicago... Four-year all-conference selection... Had 792 total yards despite missing 7 games as a senior... Totaled 2,315 yards and 33 TDs rushing as a junior.... Played QB as a sophomore and had 21 TD passes and 7 TDs rushing... Led team and finished second in state with 10 INTs as freshman DB... Two-time city league track champion in 55- and 200-meters indoors and 100- and 200-meters outdoors.



## KELVIN HAYDEN'S NFL STATISTICS

REGUL	AR SEASON																	
					Ta	ackle	s			Inte	rcepti	ons		F	umble	s	Mis	c.
Year	Team	GP	GS	Tot	S	Α	Sk	Yds	No	Yds	Lg	TD	PD	FF	FR	Yds	TFL	STT
2005	Indianapolis	16	0	18	14	4	0	0	0	0	-	0	1	0	0	0	n/a	14
2006	Indianapolis	15	1	31	24	7	0	0	0	0	-	0	1	0	1	26	n/a	8
2007	Indianapolis	16	16	83	71	12	0	0	3	17	20	0	10	2	1	0	n/a	0
2008	Indianapolis	10	10	42	36	6	0	0	3	135	85t	1	12	1	0	0	n/a	0
2009	Indianapolis	9	8	50	42	8	0	0	1	6	6	0	5	0	0	0	n/a	0
2010	Indianapolis	11	11	61	43	18	0	0	2	56	31t	2	8	1	0	0	n/a	0
2011	Atlanta	8	1	20	13	7	0	0	2	3	2	0	4	0	0	0	n/a	3
2012	Chicago	16	2	40	26	14	0	0	1	39	39	0	3	0	4	15	0	3
2013	Chicago								IN.	JURED	RESE	RVE						
NFL to	tals	101	49	345	269	76	0	0	12	256	85t	3	44	4	6	41	n/a	28

ADDITIONAL STATS: Touchdowns - 4: 31-yard INT return vs. CIN (11/14/10), 25-yard INT return vs. HOU (11/1/10), 85-yard INT return vs. CIN (12/7/08), 26-yard fumble return vs. PHI (11/26/08). Kickoff Returns - 1 for 1 yard: 2006 (1 for 1 yard).

POSTS	EASON																	
					Ta	ackle	s			Inter	rcepti	ons		F	umble	s	Mis	C.
Year	Team	GP	GS	Tot	s	Α	Sk	Yds	No	Yds	Lg	TD	PD	FF	FR	Yds	TFL	STT
2005	Indianapolis	1	0	0	0	0	0	0	0	0	0	0	0	0	0	0	n/a	2
2006	Indianapolis	4	0	6	5	1	0	0	1	56	56t	1	1	0	0	0	n/a	3
2007	Indianapolis	1	1	3	2	1	0	0	1	1	1	0	1	0	0	0	n/a	0
2008	Indianapolis	1	1	2	2	0	0	0	0	0	0	0	0	0	0	0	n/a	0
2009	Indianapolis	3	3	18	16	2	0	0	1	3	3	0	2	1	0	0	n/a	0
2010	Indianapolis									II.	VACTI\	/E						
2011	Atlanta								IN.	JURED	RESE	RVE						
Posts	eason	10	5	29	25	4	0	0	3	60	56t	1	4	1	0	0	n/a	5

ADDITIONAL STATS: Touchdowns - 1: 56-yard INT return vs. CHI (Super Bowl XLI).

CEACON	/ CADEED	/ DIAVOEE	HIGHE

	2013	Career	Playoff
Tackles	None	10, two times	6, three times
Solos	None	10, at DEN (9/26/10)	6, vs. BAL (1/16/10)
Interceptions	None	2, vs. CIN (12/7/08)	1, three times
Longest INT return	None	85t, vs. CIN (12/7/08)	56t, vs. CHI (SB XLI)
Pass Defenses	None	4, two times	2, vs. NYJ (1/24/10)

	BEARS HEAD CO	DACHES		
				Post-season
	Seasons	W-L-T	W-L-T	W-L
George Halas	1920-29; 33-42; 46-55; 58-67	324-151-31	318-148-31	6-3
Ralph Jones	1930-32	24-10-7	24-10-7	None
"Hunk" Anderson / Luke Johnso	s 1942-45	24-12-2	23-11-2	1-1
John "Paddy" Driscoll	1956-57	14-10-1	14-9-1	0-1
Jim Dooley	1968-71	20-36-0	20-36-0	None
Abe Gibron	1972-74	11-30-1	11-30-1	None
Jack Pardee	1975-77	20-23-0	20-22-0	0-1
Neill Armstrong	1978-81	30-35-0	30-34-0	0-1
Mike Ditka	1982-92	112-68-0	106-62-0	6-6
Dave Wannstedt	1993-98	41-57-0	40-56-0	1-1
Dick Jauron	1999-2003	35-46-0	35-45-0	0-1
Lovie Smith	2004-12	84-66-0	81-63-0	3-3
Marc Trestman	2013-Present	8-8-0	8-8-0	None



KELVIN HAYDEN'S GAME-BY-GAME DEFENSIVE STATS 35-14 Regular Season Starting Record (2-3 Postseason Record)

2005 II	IDIANA	APOLIS CO	LTS							2009 IN	DIAN	APOLIS CO	LTS						
Date	W/L	Opp.		Sk-YL	INT-Yds	PD	FF	FR	TFL		W/L	Opp.	Tkls-S		INT-Yds	PD	FF	FR	TFL
9/11	W	at BAL	0-0	0-0	0-0	0	0	0	n/a	9/13*	W	JAX	5-3	0-0	0-0	2	0	0	n/a
9/18	W	JAX	0-0	0-0	0-0	0	0	0	n/a	9/21*	W	at MIA	5-5	0-0	0-0	0	0	0	n/a
9/25	W	CLE	0-0	0-0	0-0	0	0	0	n/a	10/25*	W	at STL	4-4	0-0	1-6	1	0	0	n/a
10/2	W	at TEN	0-0	0-0	0-0	0	0	0	n/a	11/1*	W	SF	4-4	0-0	0-0	0	0	0	n/a
10/9	W	at SF	0-0	0-0	0-0	0	0	0	n/a	12/6	W	TEN	2-2	0-0	0-0	1	0	0	n/a
10/17 10/23	W	STL at HOU	0-0 0-0	0-0 0-0	0-0 0-0	0	0	0	n/a n/a	12/13* 12/17*	W	DEN at JAX	7-5 9-8	0-0 0-0	0-0 0-0	1 0	0	0	n/a
11/7	W	at NE	0-0	0-0	0-0	0	0	0	n/a	12/17*	L	NY]	7-4	0-0	0-0	0	0	0	n/a n/a
11/13	W	HOU	0-0	0-0	0-0	0	0	0	n/a	1/3*	L	at BUF	7-7	0-0	0-0	0	0	0	n/a
11/20	W	at CIN	0-0	0-0	0-0	0	0	0	n/a		6-2	at but	50-42	0-0	1-6	5	0	n	n/a
11/28	w	PIT	1-1	0-0	0-0	n	n	n	n/a	POSTSE	-		30 4L	0.0	1.0	•	٠	٠	11/4
12/4	w	TEN	4-2	0-0	0-0	0	0	0	n/a	1/16*	w	BAL	6-6	0-0	0-0	0	1	0	n/a
12/11	W	at JAX	0-0	0-0	0-0	0	0	0	n/a	1/24*	w	NYJ	6-5	0-0	1-3	2	'n	0	n/a
12/18	ï	SD	0-0	0-0	0-0	0	0	0	n/a	2/7*	Ĺ	vs. NO	6-5	0-0	0-0	0	0	0	n/a
12/24	Ĺ	at SEA	6-4	0-0	0-0	Ō	Ō	Ō	n/a	Totals	2-1		18-16	0-0	1-3	2	1	ō	n/a
Totals	0-0		11-7	0-0	0-0	0	0	0	n/a										
POSTSE												APOLIS CO							
1/1	W	ARZ	7-7	0-0	0-0	1	0	0	n/a		W/L	Opp.	Tkls-S		INT-Yds	PD	FF	FR	TFL
1/15	L	PIT	0-0	0-0	0-0	0	0	0	n/a	9/12*	L	at HOU	6-4	0-0	0-0	1	0	0	n/a
Totals	0-0		7-7	0-0	0-0	1	0	0	n/a	9/19*	W	NYG	8-6	0-0	0-0	1	0	0	n/a
			. = 0							9/26*	W	at DEN	10-10	0-0	0-0	1	1	0	n/a
	W/L	APOLIS CO		Sk-YL	INT-Yds	PΠ	FF	FR	TFL	10/3*	L W	at JAX	1-0 4-3	0-0 0-0	0-0 0-0	2	0	0	n/a
Date	,-	Opp.						• • • •		10/10*	•••	KC		0 0		0	0	-	n/a
9/10	W	at NYG HOU	0-0 0-0	0-0 0-0	0-0 0-0	0	0	0	n/a	10/17*	W	at WAS HOU	6-4 5-4	0-0 0-0	0-0	0	0	0	n/a
9/17 10/1*	W	at NYJ	8-5	0-0	0-0	1	0	0	n/a n/a	11/1*	L	at PHI	2-2	0-0	1-25 0-0	i	0	0	n/a n/a
10/1"	W	TEN	2-1	0-0	0-0	n	0	0	n/a	11/14*	W	CIN	9-5	0-0	1-31	i	n	n	n/a
10/22	W	WAS	0-0	0-0	0-0	0	0	0	n/a	11/21*	L	at NE	5-2	0-0	0-0	0	0	n	n/a
10/29	W	at DEN	0-0	0-0	0-0	0	0	0	n/a	11/28*	Ĺ	SD	5-3	0-0	0-0	0	n	0	n/a
11/5	W	at NE	0-0	0-0	0-0	0	Ö	0	n/a		6-5	OD.	61-43	0-0	2-56	8	Õ	o	n/a
11/12	W	BUF	0-0	0-0	0-0	0	0	0	n/a										
11/19	L	at DAL	2-1	0-0	0-0	0	0	0	n/a	2011 AT	LANTA	FALCONS	;						
11/26	W	PHI	4-4	0-0	0-0	0	0	1	n/a		W/L	Opp.	Tkls-S	Sk-YL	INT-Yds	PD	FF	FR	TFL
12/3	L	at TEN	3-3	0-0	0-0	0	0	0	n/a	9/18*	W	PHI	2-2	0-0	1-2	1	0	0	n/a
12/10	L	at JAX	2-2	0-0	0-0	0	0	0	n/a	10/2	W	at SEA	2-0	0-0	0-0	0	0	0	n/a
12/18	W	CIN	5-3	0-0	0-0	0	0	0	n/a	10/9	L	GB	0-0	0-0	0-0	2	0	0	n/a
12/24	L	at HOU	1-1	0-0	0-0	0	0	0	n/a	10/16	W	CAR	4-2	0-0	0-0	0	0	0	n/a
12/31	W	MIA	4-4	0-0	0-0	0	0	0	n/a	10/23	W	at DET	1-1	0-0	0-0	0	0	0	n/a
Totals			31-24	0-0	0-0	1	0	1	n/a	11/6	W	at IND	6-5	0-0	1-1	1	0	0	n/a
POSTSE		1/0	0.0	0.0	0.0				-1-	11/13	L	NO	3-2	0-0	0-0	0	0	0	n/a
1/6 1/13	W	KC at BAL	0-0 0-0	0-0 0-0	0-0 0-0	0	0	0	n/a n/a	11/20 Totals	W 1-0	TEN	2-1 <b>20-13</b>	0-0 <b>0-0</b>	0-0 <b>2-3</b>	0 <b>4</b>	0	0	n/a n/a
1/13	W	NF NF	2-2	0-0	0-0	0	0	0	n/a	Iotais	1-0		20-13	0-0	2-3	4	U	U	II/a
2/4	W	vs. CHI	4-3	0-0	1-56	1	0	0	n/a	2012 CF	IICVGI	O BEARS							
Totals		V3. UIII	6-5	0-0	1-56	i	o	o	n/a		W/L	Opp.	Tkls-S	Sk-YL	INT-Yds	PD	FF	FR	TFL
							-	-	,-	9/9	W	IND	6-5	0-0	0-0	1	0	1	0
2007 IN	IDIANA	POLIS CO	LTS							9/13	L	at GB	0-0	0-0	0-0	0	0	0	0
Date	W/L	Opp.	Tkls-S	Sk-YL	INT-Yds	PD	FF	FR	TFL	9/23	W	STL	0-0	0-0	0-0	0	0	0	0
9/6*	W	NO	9-6	0-0	0-0	0	0	0	n/a	10/1	W	at DAL	0-0	0-0	0-0	0	0	0	0
9/16*	W	at TEN	10-9	0-0	0-0	0	- 1	0	n/a	10/7	W	at JAX	1-0	0-0	0-0	0	0	0	0
9/23*	W	at HOU	3-3	0-0	0-0	2	0	0	n/a	10/22	W	DET	1-1	0-0	0-0	0	0	0	0
9/30*	W	DEN	5-5	0-0	0-0	0	0	0	n/a	10/28	W	CAR	0-0	0-0	0-0	0	0	0	0
10/7*	W	TB	6-5	0-0	0-0	0	0	0	n/a	11/4	W	at TEN	1-1	0-0	0-0	0	0	2	0
10/22*	W	at JAX	8-8	0-0	1-0	4	0	0	n/a	11/11	L	HOU	3-1	0-0	0-0	0	0	0	0
10/28*	W	at CAR	5-5	0-0	0-0	0	0	1	n/a	11/19	L	at SF	1-1 4-4	0-0	0-0	0	0	0	0
11/4*	L	NE -t CD	3-3	0-0	0-0	2	0	0	n/a	11/25	W	MIN		0-0	0-0		0	0	0
11/11* 11/18*	L W	at SD KC	4-4 8-6	0-0 0-0	0-0 0-0	0	0	0	n/a n/a	12/2 12/9*	L	SEA at MIN	5-3 6-3	0-0 0-0	0-0 0-0	0	0	1 0	0
11/18*	W	at ATL	2-2	0-0	1-(-3)	1	0	0	n/a n/a	12/9*	L	GR MIN	8-4	0-0	0-0	0	n	0	0
12/2*	W	JAX	6-6	0-0	0-0	n	n	n	n/a n/a	12/16*	W	at ARZ	2-1	0-0	1-39	0	n	0	0
12/2"	W	at BAL	4-4	0-0	1-20	1	0	0	n/a	12/23	W	at DET	2-1	0-0	0-0	0	0	0	0
12/16*	W	at OAK	4-3	0-0	0-0	0	1	0	n/a		0-2	JU DET	40-26	0-0	1-39	3	0	4	0
12/23*	W	HOU	3-2	0-0	0-0	0	0	0	n/a	. Julia			-10-20	5.0	1-00	,	3	-	-
12/30*	Ľ	TEN	3-0	0-0	0-0	0	Ö	0	n/a	2013 CF	IICAG	O BEARS							
Totals	13-3		83-71	0-0	2-17	10	2	1	n/a		W/L	Opp.	Tkls-S	Sk-YL	INT-Yds	PD	FF	FR	TFL
POSTSE												ason on Ir							
1/13*	L	SD	3-2	0-0	1-1	1	0	0	n/a	'									
										*Denote	es Gai	me Starte	d						

TFL

n/a

1/3\*

Date 9/7\*

9/14\* W at MIN

9/21\* L

10/5\*

11/23\* W

11/30\* W at CLE

12/7\* W CIN

12/14\*

12/18\* W at JAX

12/28\* W

Totals 8-2 POSTSEASON

2008 INDIANAPOLIS COLTS

L CHI

W

Орр.

JAX

at HOU

at SD

DET

TEN

L at SD

2-2 0-0

7-5 0-0

4-3 4-4 0-0 0-0 0-0

6-3

4-4 0-0

4-4 0-0

6-6 0-0

4-4 0-0

1-1 0-0

42-36 0-0

2-2 0-0

INT-Yds

0-0

0-0 2 0 0 n/a

1-28

0-0

0-0 0

0-0

0-0 0

0-0

0-0 0 0 0 n/a

0-0 0

3-135 12 1 0 n/a

2-107 4 0 0 n/a

0 0 n/a

0 0 n/a

0

0

0 0

0 0 n/a

0 0 n/a

0 n/a

0 n/a

0 n/a





PRO CAREER: Enters first season with Chicago after spending the previous four years with the Oakland Raiders (2010-13), tying for the team lead during that time in sacks (16) and forced fumbles (4)... Served as a team captain in his final year in Oakland... Also owns 6 opponent fumble recoveries, which are tied for 7th most in the NFL since 2010... According to STATS, led Raiders with 20.5 stuffs - a tackle of a rusher for negative yards - in four seasons with the team... Started 60-of-64 career contests, collecting 238 tackles (179 solo), 37 TFLs, and 1 INT... Has not missed a game in his 4-year career... Led the Raiders in sacks in 2013 (six) after tying for the team lead in 2012 (four).

HONORS & AWARDS: 2013 - AFC Defensive Player of the Week vs. JAX (10/21). 2010 - All-Rookie Team (The Sporting News)

CAREER TRANSACTIONS: Selected by the Oakland Raiders in the 2nd round (44th overall) of the 2010 NFL Draft... Signed with the Raiders (7/26/10)... Signed a 5-year contract with the Chicago Bears (3/11/14). SIGNED through 2018

2013 SEASON: Moved to the right side of the Raiders defensive line prior to the season and started all 16 games for the second consecutive year... Served as defensive captain... Led team with a career-high 6 sacks for 52 yards in losses... Led Raiders defensive linemen with 71 tackles (55 solo), forced a career-high 2 fumbles, tallied 10 TFLs and recovered 1 fumble. GAMES PLAYED-STARTED: 16-16

PREVIOUS SEASONS: 2012 - Registered 77 tackles (58 solo), 2 PBUs, 1 FF, 1 FR and a team-leading 4.5 sacks for Oakland... Led the team in both QB hits (31) and TFLs (13) and finished second with 17 pressures... Was part of a Raiders defense that held the Kansas City Chiefs (12/16) to 119 total yards, the fewest by a Raiders defense since 1975. 2011 - Played in all 16 games with 13 starts for Oakland... Totaled 51 tackles (36), 6 TFLs, 1 sack, 3 PBUs and 1 INT... Also tied for fifth in the AFC with 2 FRs. 2010 - Saw action in all 16 games and made 15 starts in first NFL season with Oakland... Named to The Sporting News' All-Rookie Team... Tied for 5th on the team with 5 sacks ... Added 39 tackles (30 solo), 8 TFLs, 1 FF and 2 FRs.

COLLEGE: Played in 50 games with 33 starts at Texas... Started 20 games at defensive tackle and 13 at defensive end... Totaled 160 stops, 14 sacks, 41 TFLs, 13 PBUs, 2 FRs and a FF... Started 13 games at defensive tackle as a senior... Named second-team All-Big 12 by the Associated Press, conference coaches, Dallas Morning News and Fort Worth Star-Telegram... Helped Texas rank eighth nationally in scoring defense (15.2 points per game), third in total defense (251.1 yards per game), first in rushing defense (62.2), 11th in pass-efficiency defense (101.3 rating) and 23rd in pass defense (188.9)... In 2009, posted 58 stops, 20 TFLs, 28 hurries, 7 sacks, 4 PBUs and 2 FRs... Appeared in 12 games as a junior, making 8 starts at defensive tackle... Also garnered second-team academic All-Big 12 recognition... Helped Texas lead the Big 12 in scoring defense (18.8) and total defense (342.9), in addition to rushing defense (83.5), which also ranked third in the nation... Tallied 22 stops, 1½ sacks, 7 TFLs, 11 hurries and 5 PBUs ... As a sophomore, appeared in all 13 games, starting 11 at defensive end ... Helped Longhorns give up just 93.4 rushing yards per game, sixth in the nation... Led the team in 2007 with 12 TFLs and 24 hurries, to go along with 66 tackles, 4.5 sacks, 5 PBUs and a FF... Appeared in 11 games at defensive end and on special teams as a true freshman... Posted 14 tackles, 2 TFLs, a sack and two 2... Was a three-time member of UT's Athletics Director's Honor Roll... Corporate communications major.



PERSONAL: Attended Thomas B. Doherty High School in Colorado Springs, Colo.... A prep All-American and two-time all-state selection as a running back and linebacker... Earned Parade All-America honors as a linebacker... Also named second-team All-American by EA Sports... Finished career with 3,325 yards rushing and 49 TDs, along with 239 tackles and 13 sacks in three seasons... Posted more than 100 tackles in each of his final two prep campaigns... Averaged 8.1 yards on 411 carries during his career... Named the Rocky Mountain News Colorado Defensive Player of the Year as a senior... Also earned Gatorade's Player of the Year in Colorado... Named first-team all-state as a junior, one of only three juniors to earn that distinction... As a sophomore, earned first-team all-conference, second-team all-area and first-team all-city honors while playing fullback and defensive end... Also competed in basketball and track and field... Born in San Francisco and lived in Sacramento until he was 5... Cousin, Stan Gill, played tailback at Stanford... Represented team at Madden-Marriucci Battle of the Bay in June 2012... Spent time volunteering with the children of Frick Middle School of Oakland in December 2011... Volunteered at the November 2011 G-Fit Gatorade Clinic at the Google campus in San Francisco.

## LAMARR HOUSTON'S NFL STATISTICS

					Ta	ackle	s			Inter	cepti	ons		F	umble	es	
Year	Team	GP	GS	Tot	s	Α	Sk	Yds	No	Yds	Lg	TD	PD	FF	FR	Yds	TFL
2010	Oakland	16	15	39	30	9	5.0	27	0	-	-	0	0	1	2	n/a	8
2011	Oakland	16	13	51	36	15	1.0	2	1	15	15	0	3	0	2	n/a	6
2012	Oakland	16	16	77	58	19	4.0	34	0	-	-	0	2	1	1	n/a	13
2013	Oakland	16	16	71	55	16	6.0	52	0	-	-	0	0	2	1	n/a	10
NFL to	tals	64	60	238	179	59	16.0	115	1	15	15	0	5	4	6	n/a	37

ADDITIONAL STATS: Touchdowns - 3: 46-yd INT return vs. TB (11/28/04); 60-yd fumble return at ATL (12/18/04); 13-yd INT return at ARZ (11/1/09). Blocked Kicks - 1.

#### SEASON / CAREER / PLAYOFF HIGHS

	2013	Career	Playoff
Tackles	7, twice	11, at SD (12/30/12)	None
Solos	7, vs. DEN (12/29/13)	8, at SD (12/3012)	None
Sacks	1, six times	1, sixteen times	None

LAMARR HOUSTON GAME-BY-GAME DEFENSIVE STATS 22-38 Regular Season Starting Record

2010 0	AKLAN	D RAIDERS	S							2012 0	AKLAN	D RAIDERS	S						
Date	W/L	Opp.	Tkls-S	Sk-YL	INT-Yds	PD	FF	FR	TFL	Date	W/L	Opp.	Tkls-S	Sk-YL	INT-Yds	PD	FF	FR	TFL
9/12*	L	at TEN	3-2	0-0	0-0	0	0	0	n/a	9/10*	L	SD	3-3	0-0	0-0	0	0	0	n/a
9/19*	W	STL	2-2	1-13	0-0	0	0	0	n/a	9/16*	L	at MIA	3-2	0-0	0-0	0	0	0	n/a
9/26*	L	at ARZ	1-1	0-0	0-0	0	0	0	n/a	9/23*	W	PIT	6-5	0-0	0-0	0	0	0	n/a
10/3*	L	HOU	1-1	0-0	0-0	0	0	0	n/a	9/30*	L	at DEN	6-5	0-0	0-0	0	0	- 1	n/a
10/10*	W	SD	1-1	0-0	0-0	0	0	1	n/a	10/14*	L	at ATL	3-1	0-0	0-0	0	0	0	n/a
10/17*	L	at SF	1-0	0-0	0-0	0	0	0	n/a	10/21*	W	JAX	7-6	1-6	0-0	0	1	0	n/a
10/24	W	at DEN	0-0	0-0	0-0	0	0	1	n/a	10/28*	W	at KC	2-2	0-0	0-0	1	0	0	n/a
10/31*	W	SEA	2-2	1-1	0-0	0	- 1	0	n/a	11/4*	L	TB	5-3	0-0	0-0	0	0	0	n/a
11/7*	W	KC	1-1	0-0	0-0	0	0	0	n/a	11/11*	L	at BAL	4-3	0-0	0-0	0	0	0	n/a
11/21*	L	at PIT	7-5	1-5	0-0	0	0	0	n/a	11/18*	L	NO	4-2	0-0	0-0	0	0	0	n/a
11/28*	L	MIA	4-3	0-0	0-0	0	0	0	n/a	11/25*	L	at CIN	4-3	0-0	0-0	0	0	0	n/a
12/5*	W	at SD	2-2	1-6	0-0	0	0	0	n/a	12/2*	L	CLE	6-4	1-11	0-0	1	0	0	n/a
12/12*	L	at JAX	4-4	0-0	0-0	0	0	0	n/a	12/6*	L	DEN	6-5	1-11	0-0	0	0	0	n/a
12/19*	W	DEN	1-0	0-0	0-0	0	0	0	n/a	12/16*	W	KC	3-3	0-0	0-0	0	0	0	n/a
12/26*	L	IND	4-2	0-0	0-0	0	0	0	n/a	12/23*	L	at CAR	4-3	0-0	0-0	0	0	0	n/a
1/2*	W	at KC	5-4	1-2	0-0	0	0	0	n/a	12/30*	L	at SD	11-8	1-6	0-0	0	0	0	n/a
Totals	7-8		39-30	5-27	0-0	0	1	2	8	Totals	4-12		77-58	4-34	0-0	2	1	1	13
2011 0	AKI AN	n RAINERS	:							2013 0	ΔΚΙ ΔΝ	N RAINERS	s						
	AKLAN W/L	D RAIDERS		Sk-YL	INT-Yds	PD	FF	FR	TFL	2013 O		D RAIDER:		Sk-YL	INT-Yds	PD	FF	FR	TFL
2011 0/ Date 9/12*		O RAIDERS Opp. at DEN	Tkis-S	<b>Sk-YL</b> 0-0	INT-Yds 0-0	<b>PD</b> 0	<b>FF</b> 0	FR 1	TFL n/a		AKLAN W/L	D RAIDER: Opp. at IND	S Tkls-S 7-6	<b>Sk-YL</b> 1-8	INT-Yds 0-0	<b>PD</b>	<b>FF</b> 0	<b>FR</b> 0	TFL n/a
Date	W/L	Opp.	Tkls-S							Date	W/L	Opp.	Tkls-S						
<b>Date</b> 9/12*	W/L W	Opp. at DEN	Tkls-S 2-1	0-0	0-0	0	0	1	n/a	<b>Date</b> 9/8*	W/L L	Opp. at IND	<b>Tkls-S</b> 7-6	1-8	0-0	0	0	0	n/a
<b>Date</b> 9/12* 9/18	W/L W L	Opp. at DEN at BUF	<b>Tkis-S</b> 2-1 3-1	0-0 0-0	0-0 0-0	0	0	1 0	n/a n/a	9/8* 9/15*	W/L L W	Opp. at IND JAX	<b>Tkls-S</b> 7-6 2-1	1-8 0-0	0-0 0-0	0	0	0	n/a n/a
9/12* 9/18 9/25	W/L W L W	Opp. at DEN at BUF NYJ	7kls-S 2-1 3-1 3-1	0-0 0-0 0-0	0-0 0-0 0-0	0	0	1 0 0	n/a n/a n/a	9/8* 9/15* 9/23*	W/L L W L	Opp. at IND JAX at DEN	7-6 2-1 3-3	1-8 0-0 1-2	0-0 0-0 0-0	0 0	0	0	n/a n/a n/a
9/12* 9/18 9/25 10/2	W/L W L W L	Opp. at DEN at BUF NYJ NE	7kls-S 2-1 3-1 3-1 5-3	0-0 0-0 0-0 0-0	0-0 0-0 0-0 0-0	0 0 1 0	0 0 0	1 0 0 0	n/a n/a n/a n/a	9/8* 9/15* 9/23* 9/29*	W/L L W L L	Opp. at IND JAX at DEN WAS	7-6 2-1 3-3 4-3	1-8 0-0 1-2 0-0	0-0 0-0 0-0 0-0	0 0 0	0 0 1 0	0 0 0	n/a n/a n/a n/a
9/12* 9/18 9/25 10/2 10/9*	W/L W L W L	Opp. at DEN at BUF NYJ NE at HOU	7kls-S 2-1 3-1 3-1 5-3 3-2	0-0 0-0 0-0 0-0 0-0	0-0 0-0 0-0 0-0 1-15	0 0 1 0 2	0 0 0 0	1 0 0 0	n/a n/a n/a n/a n/a	9/8* 9/15* 9/23* 9/29* 10/6*	W/L U W L L W	Opp. at IND JAX at DEN WAS SD	7-6 2-1 3-3 4-3 6-5	1-8 0-0 1-2 0-0 1-9	0-0 0-0 0-0 0-0	0 0 0 0	0 0 1 0	0 0 0 0	n/a n/a n/a n/a n/a
9/12* 9/18 9/25 10/2 10/9* 10/16*	W/L W L W L W	Opp. at DEN at BUF NYJ NE at HOU CLE	7kls-S 2-1 3-1 3-1 5-3 3-2 1-1	0-0 0-0 0-0 0-0 0-0 1-2	0-0 0-0 0-0 0-0 1-15 0-0	0 0 1 0 2	0 0 0 0 0	1 0 0 0 0	n/a n/a n/a n/a n/a n/a	9/8* 9/15* 9/23* 9/29* 10/6* 10/13*	W/L L W L L W L	Opp. at IND JAX at DEN WAS SD at KC	7-6 2-1 3-3 4-3 6-5 3-2	1-8 0-0 1-2 0-0 1-9 0-0	0-0 0-0 0-0 0-0 0-0 0-0	0 0 0 0 0 0	0 0 1 0 0 0	0 0 0 0 0	n/a n/a n/a n/a n/a n/a
9/12* 9/18 9/25 10/2 10/9* 10/16* 10/23*	W/L W L W L W	opp. at DEN at BUF NYJ NE at HOU CLE KC	7kis-S 2-1 3-1 3-1 5-3 3-2 1-1 2-2	0-0 0-0 0-0 0-0 0-0 1-2 0-0	0-0 0-0 0-0 0-0 1-15 0-0	0 0 1 0 2 0	0 0 0 0 0 0 0	1 0 0 0 0 0	n/a n/a n/a n/a n/a n/a n/a	9/8* 9/15* 9/23* 9/29* 10/6* 10/13* 10/27*	W/L W L L W L W	opp. at IND JAX at DEN WAS SD at KC PIT	7-6 2-1 3-3 4-3 6-5 3-2 5-4	1-8 0-0 1-2 0-0 1-9 0-0 1-9	0-0 0-0 0-0 0-0 0-0 0-0	0 0 0 0 0 0 0	0 0 1 0 0 0 0	0 0 0 0 0 0	n/a n/a n/a n/a n/a n/a n/a
9/12* 9/18 9/25 10/2 10/9* 10/16* 10/23* 11/6*	W/L W L W L W U	Opp. at DEN at BUF NYJ NE at HOU CLE KC DEN	Tkis-S 2-1 3-1 3-1 5-3 3-2 1-1 2-2 7-6	0-0 0-0 0-0 0-0 0-0 1-2 0-0	0-0 0-0 0-0 0-0 1-15 0-0 0-0	0 0 1 0 2 0 0	0 0 0 0 0 0	1 0 0 0 0 0	n/a n/a n/a n/a n/a n/a n/a n/a	9/8* 9/15* 9/23* 9/29* 10/6* 10/13* 10/27* 11/3*	W/L  W  L  W  L  W  L  W  L	Opp. at IND JAX at DEN WAS SD at KC PIT PHI	7-6 2-1 3-3 4-3 6-5 3-2 5-4 3-1	1-8 0-0 1-2 0-0 1-9 0-0 1-9 0-0	0-0 0-0 0-0 0-0 0-0 0-0 0-0	0 0 0 0 0 0	0 0 1 0 0 0	0 0 0 0 0 0	n/a n/a n/a n/a n/a n/a n/a n/a
9/12* 9/18 9/25 10/2 10/9* 10/16* 10/23* 11/6* 11/10*	W/L W L W L W L U	Opp. at DEN at BUF NYJ NE at HOU CLE KC DEN at SD	7 Tkis-S 2-1 3-1 3-1 5-3 3-2 1-1 2-2 7-6 2-0	0-0 0-0 0-0 0-0 0-0 1-2 0-0 0-0	0-0 0-0 0-0 0-0 1-15 0-0 0-0	0 0 1 0 2 0 0	0 0 0 0 0 0	1 0 0 0 0 0 0 0	n/a n/a n/a n/a n/a n/a n/a n/a n/a	9/8* 9/15* 9/23* 9/29* 10/6* 10/13* 10/27* 11/3*	W/L L W L W L W L L	Opp. at IND JAX at DEN WAS SD at KC PIT PHI at NYG	7-6 2-1 3-3 4-3 6-5 3-2 5-4 3-1 4-3	1-8 0-0 1-2 0-0 1-9 0-0 1-9 0-0	0-0 0-0 0-0 0-0 0-0 0-0 0-0 0-0	0 0 0 0 0 0 0 0 0	0 0 1 0 0 0 0	0 0 0 0 0 0 0	n/a n/a n/a n/a n/a n/a n/a n/a
Date 9/12* 9/18 9/25 10/2 10/9* 10/16* 10/23* 11/6* 11/10*	W/L W L W L W U L W W	at DEN at BUF NYJ NE at HOU CLE KC DEN at SD at MIN	7 Tkis-S 2-1 3-1 3-1 5-3 3-2 1-1 2-2 7-6 2-0 2-1	0-0 0-0 0-0 0-0 1-2 0-0 0-0 0-0	0-0 0-0 0-0 0-0 1-15 0-0 0-0 0-0	0 0 1 0 2 0 0 0	0 0 0 0 0 0	1 0 0 0 0 0 0 0	n/a	9/8* 9/15* 9/23* 9/29* 10/6* 10/13* 10/27* 11/3* 11/10*	W/L	at IND JAX at DEN WAS SD at KC PIT PHI at NYG at HOU	7-6 2-1 3-3 4-3 6-5 3-2 5-4 3-1 4-3 4-2	1-8 0-0 1-2 0-0 1-9 0-0 1-9 0-0 0-0	0-0 0-0 0-0 0-0 0-0 0-0 0-0 0-0 0-0	0 0 0 0 0 0 0 0 0 0	0 0 1 0 0 0 0	0 0 0 0 0 0 0	n/a n/a n/a n/a n/a n/a n/a n/a n/a n/a
Date 9/12* 9/18 9/25 10/2 10/9* 10/16* 10/23* 11/6* 11/10* 11/20*	W/L W L W U W U L U W	at DEN at BUF NYJ NE at HOU CLE KC DEN at SD at MIN CHI	Tkls-S 2-1 3-1 3-1 5-3 3-2 1-1 2-2 7-6 2-0 2-1 5-5	0-0 0-0 0-0 0-0 1-2 0-0 0-0 0-0 0-0	0-0 0-0 0-0 1-15 0-0 0-0 0-0 0-0	0 0 1 0 2 0 0 0	0 0 0 0 0 0 0 0 0 0	1 0 0 0 0 0 0 0	n/a	Date 9/8* 9/15* 9/23* 9/29* 10/6* 10/13* 10/27* 11/13* 11/10* 11/17* 11/24*	W/L	at IND JAX at DEN WAS SD at KC PIT PHI at NYG at HOU TEN	Tkis-S 7-6 2-1 3-3 4-3 6-5 3-2 5-4 3-1 4-3 4-2 6-5	1-8 0-0 1-2 0-0 1-9 0-0 1-9 0-0 0-0 1-15 0-0	0-0 0-0 0-0 0-0 0-0 0-0 0-0 0-0 0-0		0 0 1 0 0 0 0	0 0 0 0 0 0 0 0	n/a n/a n/a n/a n/a n/a n/a n/a n/a n/a
Date 9/12* 9/18 9/25 10/2 10/9* 10/16* 11/6* 11/10* 11/20* 11/27* 12/4*	W/L W L W W L L W W U L	at DEN at BUF NYJ NE at HOU CLE KC DEN at SD at MIN CHI at MIA	Tkls-S 2-1 3-1 3-1 5-3 3-2 1-1 2-2 7-6 2-0 2-1 5-5 4-3	0-0 0-0 0-0 0-0 0-0 1-2 0-0 0-0 0-0 0-0	0-0 0-0 0-0 1-15 0-0 0-0 0-0 0-0 0-0	0 0 1 0 2 0 0 0 0	0 0 0 0 0 0 0 0 0 0 0 0	1 0 0 0 0 0 0 0 0	n/a	Date 9/8* 9/15* 9/23* 9/29* 10/6* 10/13* 10/27* 11/13* 11/10* 11/17* 11/24* 11/28*	W/L W L W L W L W L L	at IND JAX at DEN WAS SD at KC PIT PHI at NYG at HOU TEN at DAL	Tkls-S 7-6 2-1 3-3 4-3 6-5 3-2 5-4 3-1 4-3 4-2 6-5 2-2	1-8 0-0 1-2 0-0 1-9 0-0 1-9 0-0 0-0 1-15 0-0	0-0 0-0 0-0 0-0 0-0 0-0 0-0 0-0 0-0 0-0		0 0 1 0 0 0 0 0	0 0 0 0 0 0 0 0	n/a
9/12* 9/18 9/25 10/2 10/9* 10/16* 10/23* 11/6* 11/10* 11/27* 12/4* 12/11*	W/L W L W W L L W W U L L	at DEN at BUF NYJ NE at HOU CLE KC DEN at SD at MIN CHI at MIA at GB	Tkls-S 2-1 3-1 3-1 5-3 3-2 1-1 2-2 7-6 2-0 2-1 5-5 4-3 4-3	0-0 0-0 0-0 0-0 0-0 1-2 0-0 0-0 0-0 0-0	0-0 0-0 0-0 1-15 0-0 0-0 0-0 0-0 0-0 0-0	0 0 1 0 2 0 0 0 0	0 0 0 0 0 0 0 0 0 0 0 0	1 0 0 0 0 0 0 0 0 0	n/a	Date 9/8* 9/15* 9/23* 9/29* 10/6* 10/13* 10/27* 11/10* 11/17* 11/24* 11/28* 12/8*	W/L  U  U  U  U  U  U  U  U  U  U  U  U  U	at IND JAX at DEN WAS SD at KC PIT PHI at NYG at HOU TEN at DAL at NYJ	Tkls-S 7-6 2-1 3-3 4-3 6-5 3-2 5-4 3-1 4-3 4-2 6-5 2-2 4-2	1-8 0-0 1-2 0-0 1-9 0-0 1-9 0-0 0-0 1-15 0-0	0-0 0-0 0-0 0-0 0-0 0-0 0-0 0-0 0-0 0-0		0 0 1 0 0 0 0 0	0 0 0 0 0 0 0 0	n/a n/a n/a n/a n/a n/a n/a n/a n/a n/a
9/12* 9/18 9/25 10/2 10/9* 10/16* 11/20* 11/20* 11/27* 12/11* 12/18*	W/L W L W W L L W W U L L	at DEN at BUF NYJ NE at HOU CLE KC DEN at SD at MIN CHI at GB DET	Tkls-S 2-1 3-1 3-1 5-3 3-2 1-1 2-2 7-6 2-0 2-1 5-5 4-3 4-3 2-2	0-0 0-0 0-0 0-0 0-0 1-2 0-0 0-0 0-0 0-0 0-0	0-0 0-0 0-0 1-15 0-0 0-0 0-0 0-0 0-0 0-0	0 0 1 0 2 0 0 0 0 0		1 0 0 0 0 0 0 0 0 0	n/a	9/8* 9/15* 9/23* 9/29* 10/6* 10/13* 11/10* 11/17* 11/24* 12/8* 12/15*	W/L  W  L  W  L  W  L  W  L  L  L	at IND JAX at DEN WAS SD at KC PIT PHI at NYG at HOU TEN at DAL at NYJ KC	Tkls-S 7-6 2-1 3-3 4-3 6-5 3-2 5-4 3-1 4-3 4-2 6-5 2-2 4-2 5-5	1-8 0-0 1-2 0-0 1-9 0-0 1-9 0-0 0-0 1-15 0-0 0-0	0-0 0-0 0-0 0-0 0-0 0-0 0-0 0-0 0-0 0-0		0 0 0 0 0 0 0 0 0 0 0 0 0	0 0 0 0 0 0 0 0	n/a n/a n/a n/a n/a n/a n/a n/a n/a n/a

\*Denotes Game Started





PRO CAREER: Earned his first Pro Bowl nod in 2013... Accumulated 113 receptions for 1,788 yards (15.8 ypc) and 10 TDs in his career (2012-13)... 1,788 receiving yards ranks 3rd all-time for a Bear in his first two seasons... Twice set the Bears singlegame receiving yards mark in 2013 with 218 vs. NO (10/6) and 249 at MIN (12/1), en route to being named the PFWA's Most Improved player... Holds the second spot in Bears annals for receiving yards in a single season with 1,421 (2013) and sixth in receptions in a single season with 89 (2013)... As a rookie, averaged 36.7 receiving yards per game which ranks eighth in Bears single-season history among rookies... Led Bears receiving corps in yards per reception in 2012 (15.3) and 2013 (16.0).

HONORS & AWARDS: 2013 - Pro Bowl; PFWA Most Improved Player

CAREER TRANSACTIONS: Drafted in the second round (50th overall) of the 2012 NFL Draft (4/27/12)... Signed a 4-year contract with Chicago (5/2/12). SIGNED through 2015

2013 SEASON: Earned his first trip to the Pro Bowl and was Named PFWA's Most Improved Player after recording 89 catches for 1,421 yards (16.0 ypc) and 7 TDs... 1,421 receiving yards in a single season ranks 2nd all-time in team history... 89 receptions ranks 6th in franchise history... Set the top two marks for receiving yards in a game with 218 vs. NO (10/6/13) and 249 at MIN (12/1/13)... One-of-eight players in NFL history to record two 200 yard receiving games in one season... Was 1/3 of a Bears trio that became the 7th in NFL history to be composed of one 1,200 yard rusher (Matt Forte - 1,339) and two 1,200 yard receivers (Alshon Jeffery - 1,421; Brandon Marshall - 1,295) from the same team in a single season and the first trio in franchise history to accomplish the feat... Combined with Brandon Marshall to become the second set of Bears receivers to enjoy 1,000 yard seasons in franchise annals, while their 2,716 combined receiving yards became the most by a duo in team history... Five 100-yard receiving games in 2013 ranks tied for 6th in team history... His 12 receptions at MIN (12/1/13) ranks tied for fourth in team history... 105 rushing yards in 2013 are the most by a Bears receiver in a single season. GAMES PLAYED-STARTED: 16-14

PREVIOUS SEASONS: 2012 - Appeared in 10 games for Chicago with 6 starts, catching 24 passes for 367 yards and 3 touchdowns... 15.3 yards per catch was highest on the team... Ranked third on the team in receiving yards... Finished 10th among NFL rookies in receiving yards, tied for sixth in TD receptions and fourth in yards per catch (among rookies with at least 20-plus catches)... Eighth in franchise history among rookies in receiving yards per game (36.7)... Made first career start on September 23 vs. STL... Missed Weeks 7-10 with hand injury and Weeks 12-13 with knee injury.

COLLEGE: Played in 39 games at South Carolina (2009-11), making 32 starts for the Gamecocks... Finished with 183 catches (second in school history) for 3,042 yards (first in school history and second most in SEC history) and 23 TDs (tied for first in school history)... Returned 1 kickoff for 35 yards... Team captain and 2nd team all-SEC as a junior... Biletnikoff finalist, All-American and unanimous first-team all-SEC as a sophomore... First-team Freshman All-American, first-team SEC all-freshman and fourth-team all-SEC as a true freshman.

PERSONAL: Attended Calhoun County High School (St. Matthews, SC)... Named first-team all-state by The State as a defensive back... Caught 35 passes for 740 yards and 14 TDs as a senior... Averaged 65 yards on kickoff returns and 35 yards on punt returns with three touchdowns... Totaled 50 tackles on defense... Selected to the Shrine Bowl of the Carolinas and the Under Armour All-American Game... Logged 910 yards receiving and 14 touchdowns as a junior in 2007... Also was a standout on the basketball court... Helped Calhoun County win four state titles.



		AL	SHO	N JEF	FER	ľS N	IFL S	STATI	STIC	5			
REGUL	AR SEASON												
Year	Team	GP-GS	Rec	Yds	Avg	Lg	TD	Rush	Yds	Avg	Lg	TD	
2012	Chicago	10-6	24	367	15.3	55	3	0	0	-	-	0	
2013	Chicago	16-14	89	1,421	16.0	80t	7	16	105	6.6	38	0	
NFL tot	als	26-20	113	1,788	15.8	80t	10	16	105	6.6	38	0	
SEASO	N / CAREER / P	LAYOFF HIGH	s										
		20	13			Care	er			PI	ayoff		
Recept	ions	12,	at MIN (	12/1)		Same	2			No	ne		
Receiv	ing Yards	24	9, at MIN	(12/1)		Same	2			No	ne		
Longes	t Reception	80	t, at MIN	(12/1)		Same	2			No	ne		
Receiv	ing TDs	2, 8	at MIN (12	2/1)		Same	2			No	ne		

ALSHON JEFFERY'S GAME-BY-GAME OFFENSIVE STATS	S 11-9 Regular Season Starting Record
---	---------------------------------------

2012 CH	IICAGO	BEARS					
Date	W/L	Opp.	Rec	Yds	Avg	Long	TD
9/9	W	IND	3	80	26.7	42t	- 1
9/13	L	at GB	1	7	7.0	7	0
9/23*	W	STL	5	45	9.0	10	0
10/1	W	at DAL	3	32	10.7	16	0
10/7*	W	at JAX	2	20	10.0	10t	- 1
		Inactive VI	leeks 7-1	0 due to	injury		
11/19	L	at SF	2	15	7.5	9	0
		Inactive VI	leeks 12-	13 due t	o injury		
12/9*	L	at MIN	3	57	19.0	30	- 1
12/16*	L	GB	0	0	-	-	0
12/23*	W	at ARZ	1	35	35.0	35	0
12/30*	W	at DET	4	76	19.0	55	0
Totals	4-2		24	367	15.3	55	3

2013 CH	IICAGO	BEARS					
Date	W/L	Opp.	Rec	Yds	Avg	Long	TD
9/8	W	CIN	5	42	8.4	18	0
9/15*	W	MIN	1	- 11	11.0	11	0
9/22*	W	at PIT	7	51	7.3	9	0
9/29*	L	at DET	5	107	21.4	44	1
10/6*	L	NO	10	218	21.8	58	1
10/10*	W	NYG	1	27	27.0	27	0
10/20*	L	at WAS	4	105	26.3	35	0
11/4*	W	at GB	5	60	12.0	16	1
11/10*	L	DET	9	114	12.7	18	0
11/17*	W	BAL	7	83	11.9	18	0
11/24	L	at STL	4	42	10.5	18	0
12/1*	L	at MIN	12	249	20.8	80t	2
12/9*	W	DAL	5	84	16.8	26	1
12/15*	W	at CLE	5	72	14.4	45t	1
12/22*	L	at PHI	6	76	12.7	21	0
12/29*	L	GB	3	80	26.7	67	0
Totals	7-7		89	1,421	16.0	80t	7

<sup>\*</sup>Denotes Game Started

## **BEARS TEAM CAPTAINS**

Since 2007, at the recommendation of the NFL's six-member player advisory council, NFL teams could name up to six season-long captains. Captains are designated with a square patch with the letter "C" and four gold stars across the bottom. A player receives a gold star for each year he is a team captain. Teams are allowed to determine how they want to select their captains, some opting for weekly captains which do not wear the "C" patch, while others elect up to six.

In 2013 the offense was led by C Roberto Garza and QB Jay Cutler, the defense was directed by LB Lance Briggs and DE Julius Peppers while LS Patrick Mannelly captained the special teams. The following is the Chicago Bears captains since 2007.

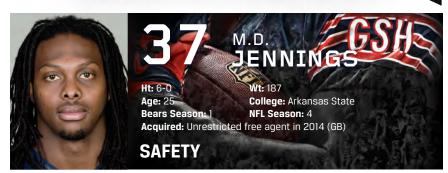
#### CHICAGO BEARS CAPTAINS

Since 2007

					Special
Year	Offe	ense	Defe	nse	<u>Teams</u>
2007	0. Kreutz	M. Muhammad	B. Urlacher	M. Brown*	B. Ayanbadejo
2008	0. Kreutz	K. Orton	B. Urlacher	M. Brown	P. Mannelly
2009	0. Kreutz	J. Cutler	B. Urlacher^	A. Ogunleye#	P. Mannelly
2010	0. Kreutz	J. Cutler	B. Urlacher	J. Peppers	P. Mannelly
2011	R. Garza	J. Cutler	B. Urlacher	J. Peppers	P. Mannelly%
2012	R. Garza	J. Cutler	B. Urlacher	J. Peppers	P. Mannelly
2013	R. Garza	J. Cutler	L. Briggs	J. Peppers	P. Mannelly

- \* Adewale Ogunleye was named captain after Mike Brown was placed on IR in Week 2 (2007)
- ^ Lance Briggs was named captain after Brian Urlacher was placed on IR in Week 2 (2009)
- # Alex Brown was named captain after Adewale Ogunleye was placed on IR in Week 16 (2009)
- % Corey Graham was named captain after Patrick Mannelly was placed on IR in Week 11 (2011)





PRO CAREER: Joins the Chicago Bears coming off of career highs in tackles (79), sacks (1), and FRs (1) with Green Bay... Has started 26-of-47 career games for the Packers (2011-13), accumulating 125 tackles (101 solo), 1 sack, 1 INT returned for a 72-yard TD, 8 PBUs and 1 FR... Owns 8 postseason tackles in 4 games with 1 start with Green Bay... Has added 24 special teams tackles Was 1-of-3 undrafted rookies to make the Packers' opening-day roster in 2011.

CAREER TRANSACTIONS: Entered the NFL as an undrafted free agent with the Green Bay Packers (7/28/11)... Signed a oneyear contract with the Chicago Bears (3/12/14). SIGNED through 2014.

2013 SEASON: Started all 16 games for the first time in his career, setting career-highs in tackles (79), sacks (1), and FRs (1)... Also, turned in 2 PBUs... Collected 5 STTs... Started the Green Bay's lone playoff game, tallying 3 tackles. GAMES PLAYED-STARTED: 16-16

PREVIOUS SEASONS: 2012 - Saw increased action with the Packers due to an injury sustained by Charles Woodson... Played in 16 games with 10 starts, collecting 46 tackles (41 solo), 6 PBUs, and 1 INT returned for a TD... Set a career-high and ranked third on the team in STTs with 10... Was at the center of the controversial play that decided the game in Seattle's favor when he jumped to intercept a ball in the end zone as time expired... Made an appearence in both playoff games, totaling 5 tackles. 2011 - Was 1-of-3 undrafted rookies to make the Packers opening day roster... Appeared primarily on special teams, recording 9 STTs... Competed in Packers playoff loss to eventual Super Bowl Champion, New York Giants.

COLLEGE: A four-year letterman (2007-10) and three-year starter who finished his career with 241 tackles, including 71/2 TFLs, 8 INTs and 15 PDs from the safety position at Arkansas State... Named first-team All-Sun Belt Conference following his senior season in 2010 when he set or tied career highs in almost every statistical category... Earned his degree in physical education... Tallied a career-high 84 tackles (38 solo) as a senior... Matched his career-best interception total with three... Was named the Sun Belt Conference Defensive Player of the Week for his efforts in the team's loss at eventual national champion Auburn (Sept. 4)... Led the team with 11 tackles against the Tigers, including 11/2 for loss and was the lone Red Wolf to sack eventual Heisman Trophy winner Cam Newton, also adding a FF and a FR in the game... Finished the season ranked No. 10 in the conference in tackles and tied for fourth in INTs... In his junior campaign, started the first 11 games as part of a unit that ranked first in the conference in both yards allowed and scoring defense... Finished with 64 tackles (37 solo), an INT, 6 PBUs and a team-high 3 FRs... Was named to the Athletic Director's Honor Roll and the SBC Academic Honor Roll... Opened all 12 games in his first season as a starter his sophomore year... Made 67 tackles, including 3 TFLs, a team-high 3 INTs and 5 PBUs... Registered a career-high 13 tackles vs. Southern Miss (Sept. 13)... As a redshirt freshman, saw action in 12 games as a reserve... Recorded 26 tackles (12 solo), a sack and an interception on the season.

PERSONAL: Given name Melvin Delaine Jennings...Born in Grenada, Miss. ...Has a 1-year old daughter, Malia...High school: Played CB, S and WR at Calhoun City (Miss.) High School...Was named first-team all-state after totaling 70 tackles, five INTs and 15 passes defensed his senior year for a team that went 12-1 and reached the third round of the state playoffs for Class 2A...Had 16 receptions for 363 yards (22.7 avg.) and four TDs on offense, while also returning two punts for TDs...Received second-team all-state honors as a junior after making 70 tackles and eight interceptions on the season... Lettered six times in baseball, having made the varsity team in seventh grade and also lettered twice in track, competing in a number of events...Excelled in academics, ranking No. 5 in his graduating class and receiving the United States National Minority Leadership Award in 2005.



			M	.D. 3	JEN	ΝI	NG:	s' N	FL	ST	ΑTI	ST:	ICS					
REGU	LAR SEASON																	
					Tac	ckles				Inter	cepti	ons		F	umble	es	Mis	sc.
Year	Team	GP	GS	Tot	s	Α	Sk	Yds	No	Yds	Lg	TD	PD	FF	FR	Yds	TFL	STT
2011	Green Bay	15	0	0	0	0	0.0	0.0	0	0	0	0	0	0	0	0	0	5
2012	Green Bay	16	10	46	41	5	0.0	0.0	1	72	72t	1	6	0	0	0	0	10
2013	Green Bay	16	16	79	60	19	1.0	4.0	0	0	0	0	2	0	1	24	4	9
NFL to	otals	47	26	125	101	24	1.0	4.0	1	72	72t	1	8	0	1	24	4	24
ADDIT	IONAL STATS: To	uchdow	ns - 1:	72-yard	i INT re	eturn	at DE	T (11/18	(12)									
POSTS	SEASON																	
	_					kles				Inter	•				umble		Mis	
Year	Team	GP	GS	Tot	S	A		Yds	No	Yds	Lg	TD	PD	FF		Yds		STT
2011	Green Bay	1	0	0	0	0		0.0	0	0	0	0	0	0	0	0	0	0
2012	Green Bay	2	0	5	3	2		0.0	0	0	0	0	0	0	0	0	0	0
2013	Green Bay	!	1	3	3	0		0.0	0	0	0	0	0	0	0	0	0	1
PUSIS	SEASON	4	1	8	6	2	0.0	0.0	0	0	0	0	0	0	0	0	0	1
		I AVOEE II	IIGHG															
SEAS	ON / CAREER / P	LATUFF	iiuiio															
SEAS	ON / CAREER / P		013						Ca	reer						Play	off	
	ON / CAREER / P	2	013	times							mes							
Tackl		<b>2</b> 8	<b>013</b> , three						8,	four ti						3, tv	rice	/5/14
Tackl Solos	es	<b>2</b> 8	013 , three , twice	2					8, 8,	four ti three	times					3, tw	rice s. SF (1	/5/14

M.D. JENNINGS' GAME-BY-GAME DEFENSIVE STATS 16-9-1 Regular Season Starting Record (0-1 Postseason Record)

M.D. JE									J
2011 GI	REEN E	BAY PACKE	RS						
Date	W/L	Opp.	Tkls-S	Sk-YL	INT-Yds	PD	FF	FR	TFL
9/18	W	at CAR	0-0	0-0	0-0	0	0	0	0
9/25	W	at CHI	0-0	0-0	0-0	0	0	0	0
10/2	W	DEN	0-0	0-0	0-0	0	0	0	0
10/9	W	at ATL	0-0	0-0	0-0	0	0	0	0
10/16	W	STL	0-0	0-0	0-0	0	0	0	0
10/23	W	at MIN	0-0	0-0	0-0	0	0	0	0
11/6	W	at SD	0-0	0-0	0-0	0	0	0	0
11/14	W	MIN	0-0	0-0	0-0	0	0	0	0
11/20	W	TB	0-0	0-0	0-0	0	0	0	0
11/24	W	at DET	0-0	0-0	0-0	0	0	0	0
12/4	W	at NYG	0-0	0-0	0-0	0	0	0	0
12/11	W	OAK	0-0	0-0	0-0	0	0	0	0
12/18	L	at KC	0-0	0-0	0-0	0	0	0	0
12/25	W	CHI	0-0	0-0	0-0	0	0	0	0
1/1	W	DET	0-0	0-0	0-0	0	0	0	0
Totals	0-0		0-0	0-0	0-0	0	0	0	0
POSTSI	ASON								
1/15	W		0-0	0-0	0-0	0	0	0	0
2012 G	REEN	BAY PACK	ERS						
Date	W/L	Орр.	Tkls-S	Sk-YL	INT-Yds	PD	FF	FR	TFL
9/9	Ĺ	SF	0-0	0-0	0-0	0	0	0	0
9/9 9/13	L W	SF CHI	0-0 0-0	0-0 0-0	0-0 0-0	0	0	0	0
9/9 9/13 9/24	L W L	SF CHI at SEA	0-0 0-0 0-0	0-0 0-0 0-0	0-0 0-0 0-0	0 0 0	0 0 0	0 0 0	0 0 0
9/9 9/13 9/24 9/30	L W L W	SF CHI at SEA NO	0-0 0-0 0-0 2-2	0-0 0-0 0-0 0-0	0-0 0-0 0-0 0-0	0 0 0	0 0 0	0 0 0	0 0 0
9/9 9/13 9/24 9/30 10/7	L W L W	SF CHI at SEA NO at IND	0-0 0-0 0-0 2-2 0-0	0-0 0-0 0-0 0-0 0-0	0-0 0-0 0-0 0-0 0-0	0 0 0 0	0 0 0 0	0 0 0 0	0 0 0 0
9/9 9/13 9/24 9/30 10/7 10/14	L W L W L	SF CHI at SEA NO at IND at HOU	0-0 0-0 0-0 2-2 0-0 8-8	0-0 0-0 0-0 0-0 0-0	0-0 0-0 0-0 0-0 0-0 0-0	0 0 0 0 0	0 0 0 0 0	0 0 0 0	0 0 0 0 0
9/9 9/13 9/24 9/30 10/7 10/14 10/21*	L W L W L W	SF CHI at SEA NO at IND at HOU at STL	0-0 0-0 0-0 2-2 0-0 8-8 3-3	0-0 0-0 0-0 0-0 0-0 0-0	0-0 0-0 0-0 0-0 0-0 0-0	0 0 0 0 0	0 0 0 0 0	0 0 0 0 0	0 0 0 0 0
9/9 9/13 9/24 9/30 10/7 10/14 10/21* 10/28*	W L W L W W	SF CHI at SEA NO at IND at HOU at STL JAX	0-0 0-0 0-0 2-2 0-0 8-8 3-3 7-6	0-0 0-0 0-0 0-0 0-0 0-0 0-0	0-0 0-0 0-0 0-0 0-0 0-0 0-0	0 0 0 0 0 0	0 0 0 0 0 0	0 0 0 0 0 0	0 0 0 0 0 0
9/9 9/13 9/24 9/30 10/7 10/14 10/21* 10/28* 11/4*	L W L W L W W W	SF CHI at SEA NO at IND at HOU at STL JAX ARZ	0-0 0-0 0-0 2-2 0-0 8-8 3-3 7-6 3-1	0-0 0-0 0-0 0-0 0-0 0-0 0-0	0-0 0-0 0-0 0-0 0-0 0-0 0-0 0-0	0 0 0 0 0 0 0 2 2	0 0 0 0 0 0	0 0 0 0 0 0	0 0 0 0 0 0
9/9 9/13 9/24 9/30 10/7 10/14 10/21* 10/28* 11/4* 11/18*	W L W L W W W W	SF CHI at SEA NO at IND at HOU at STL JAX ARZ at DET	0-0 0-0 0-0 2-2 0-0 8-8 3-3 7-6 3-1 2-2	0-0 0-0 0-0 0-0 0-0 0-0 0-0 0-0	0-0 0-0 0-0 0-0 0-0 0-0 0-0 0-0 1-72	0 0 0 0 0 0 0 2 2	0 0 0 0 0 0 0	0 0 0 0 0 0 0	0 0 0 0 0 0 0
9/9 9/13 9/24 9/30 10/7 10/14 10/21* 10/28* 11/4* 11/18* 11/25*	W L W L W W W W	SF CHI at SEA NO at IND at HOU at STL JAX ARZ at DET at NYG	0-0 0-0 0-0 2-2 0-0 8-8 3-3 7-6 3-1 2-2 5-4	0-0 0-0 0-0 0-0 0-0 0-0 0-0 0-0 0-0	0-0 0-0 0-0 0-0 0-0 0-0 0-0 0-0 1-72 0-0	0 0 0 0 0 0 0 2 2 1	0 0 0 0 0 0 0	0 0 0 0 0 0 0	0 0 0 0 0 0 0
9/9 9/13 9/24 9/30 10/7 10/14 10/21* 10/28* 11/4* 11/18* 11/25* 12/2*	W L W L W W W W W	SF CHI at SEA NO at IND at HOU at STL JAX ARZ at DET at NYG MIN	0-0 0-0 0-0 2-2 0-0 8-8 3-3 7-6 3-1 2-2 5-4	0-0 0-0 0-0 0-0 0-0 0-0 0-0 0-0 0-0 0-0	0-0 0-0 0-0 0-0 0-0 0-0 0-0 0-0 1-72 0-0	0 0 0 0 0 0 0 2 2 1 0	0 0 0 0 0 0 0	0 0 0 0 0 0 0	0 0 0 0 0 0 0 0
9/9 9/13 9/24 9/30 10/7 10/14 10/21* 10/28* 11/4* 11/18* 11/25* 12/2* 12/9*	W L W L W W W W W	SF CHI at SEA NO at IND at HOU at STL JAX ARZ at DET at NYG MIN DET	0-0 0-0 0-0 2-2 0-0 8-8 3-3 7-6 3-1 2-2 5-4 4-4	0-0 0-0 0-0 0-0 0-0 0-0 0-0 0-0 0-0 0-0	0-0 0-0 0-0 0-0 0-0 0-0 0-0 0-0 1-72 0-0 0-0	0 0 0 0 0 0 0 2 2 1 0	0 0 0 0 0 0 0 0	0 0 0 0 0 0 0 0	0 0 0 0 0 0 0 0
9/9 9/13 9/24 9/30 10/7 10/14 10/21* 10/28* 11/4* 11/18* 11/25* 12/2* 12/9* 12/16*	W L W W W W W W W	SF CHI at SEA NO at IND at HOU at STL JAX ARZ at DET at NYG MIN DET at CHI	0-0 0-0 0-0 2-2 0-0 8-8 3-3 7-6 3-1 2-2 5-4 4-4 4-4 3-2	0-0 0-0 0-0 0-0 0-0 0-0 0-0 0-0 0-0 0-0	0-0 0-0 0-0 0-0 0-0 0-0 0-0 0-0 1-72 0-0 0-0 0-0	0 0 0 0 0 0 0 2 2 1 0 0			
9/9 9/13 9/24 9/30 10/7 10/14 10/21* 11/4* 11/18* 11/25* 12/2* 12/9* 12/16* 12/23*	W L W W W W W W W W	SF CHI at SEA NO at IND at HOU at STL JAX ARZ at DET at NYG MIN DET at CHI TEN	0-0 0-0 0-0 2-2 0-0 8-8 3-3 7-6 3-1 2-2 5-4 4-4 4-4 3-2 2-2	0-0 0-0 0-0 0-0 0-0 0-0 0-0 0-0 0-0 0-0	0-0 0-0 0-0 0-0 0-0 0-0 0-0 0-0 1-72 0-0 0-0 0-0	0 0 0 0 0 0 0 2 2 1 0 0 0			
9/9 9/13 9/24 9/30 10/7 10/14 10/21* 11/4* 11/18* 11/25* 12/2* 12/9* 12/16* 12/23* 12/30*	W L W W W L W W W L	SF CHI at SEA NO at IND at HOU at STL JAX ARZ at DET at NYG MIN DET at CHI	0-0 0-0 0-0 2-2 0-0 8-8 3-3 7-6 3-1 2-2 5-4 4-4 4-4 3-2 2-2 3-3	0-0 0-0 0-0 0-0 0-0 0-0 0-0 0-0 0-0 0-0	0-0 0-0 0-0 0-0 0-0 0-0 0-0 0-0 0-0 0-0	0 0 0 0 0 0 0 2 2 1 0 0 0			
9/9 9/13 9/24 9/30 10/7 10/14 10/21* 11/25* 12/2* 12/9* 12/16* 12/30* <b>Totals</b>	W L W W W W L W W W L 8-2	SF CHI at SEA NO at IND at HOU at STL JAX ARZ at DET at NYG MIN DET at CHI TEN at MIN	0-0 0-0 0-0 2-2 0-0 8-8 3-3 7-6 3-1 2-2 5-4 4-4 4-4 3-2 2-2	0-0 0-0 0-0 0-0 0-0 0-0 0-0 0-0 0-0 0-0	0-0 0-0 0-0 0-0 0-0 0-0 0-0 0-0 1-72 0-0 0-0 0-0	0 0 0 0 0 0 0 2 2 1 0 0 0			
9/9 9/13 9/24 9/30 10/7 10/14 10/21* 10/28* 11/4* 11/25* 12/2* 12/9* 12/16* 12/23* 12/30* Totals POSTSI	W L W W W L W W L 8-2	SF CHI at SEA NO at IND at HOU at STL JAX ARZ at DET at NYG MIN DET at CHI TEN at MIN	0-0 0-0 0-0 2-2 0-0 8-8 3-3 7-6 3-1 2-2 5-4 4-4 4-4 3-2 2-2 3-4 6-41	0-0 0-0 0-0 0-0 0-0 0-0 0-0 0-0 0-0 0-0	0-0 0-0 0-0 0-0 0-0 0-0 0-0 0-0 1-72 0-0 0-0 0-0 0-0	0 0 0 0 0 0 0 0 0 2 2 1 0 0 0 0 0	0 0 0 0 0 0 0 0 0	0 0 0 0 0 0 0 0 0 0 0 0 0 0 0 0	0 0 0 0 0 0 0 0 0 0 0 0 0
9/9 9/13 9/24 9/30 10/7 10/14 10/21* 10/28* 11/4* 11/18* 12/2* 12/9* 12/16* 12/30* Totals POSTSI 1/5	W L W W W W W W W L 8-2 EASON W	SF CHI at SEA NO at IND at HOU at STL JAX ARZ at DET at NYG MIN DET at CHI TEN at MIN	0-0 0-0 0-0 2-2 0-0 8-8 3-3 7-6 3-1 2-2 5-4 4-4 4-4 4-2 2-2 3-3 46-41	0-0 0-0 0-0 0-0 0-0 0-0 0-0 0-0 0-0 0-0	0-0 0-0 0-0 0-0 0-0 0-0 0-0 0-0 1-72 0-0 0-0 0-0 0-0 1-72	0 0 0 0 0 0 0 0 2 2 1 0 0 0 0 0 0 0 0 0	0 0 0 0 0 0 0 0 0	0 0 0 0 0 0 0 0 0 0 0 0 0 0 0 0 0 0 0	0 0 0 0 0 0 0 0 0 0 0 0 0 0 0 0 0 0 0
9/9 9/13 9/24 9/30 10/7 10/14 10/21* 10/28* 11/4* 11/25* 12/2* 12/9* 12/16* 12/23* 12/30* Totals POSTSI	W L W W W L W W L 8-2	SF CHI at SEA NO at IND at HOU at STL JAX ARZ at DET at NYG MIN DET at CHI TEN at MIN	0-0 0-0 0-0 2-2 0-0 8-8 3-3 7-6 3-1 2-2 5-4 4-4 4-4 3-2 2-2 3-4 6-41	0-0 0-0 0-0 0-0 0-0 0-0 0-0 0-0 0-0 0-0	0-0 0-0 0-0 0-0 0-0 0-0 0-0 0-0 1-72 0-0 0-0 0-0 0-0	0 0 0 0 0 0 0 0 0 2 2 1 0 0 0 0 0	0 0 0 0 0 0 0 0 0	0 0 0 0 0 0 0 0 0 0 0 0 0 0 0 0	0 0 0 0 0 0 0 0 0 0 0 0 0

2013 G	REEN E	BAY PACK	ERS						
Date	W/L	Орр.	Tkls-S	Sk-YL	INT-Yds	PD	FF	FR	TFL
9/8*	L	at SF	8-8	0-0	0-0	0	0	0	n/a
9/15*	W	WAS	6-5	0-0	0-0	0	0	0	n/a
9/22*	L	at CIN	5-4	1-4	0-0	0	0	1	n/a
10/6*	W	DET	3-3	0-0	0-0	2	0	0	n/a
10/13*	W	at BAL	6-4	0-0	0-0	0	0	0	n/a
10/20*	W	CLE	3-2	0-0	0-0	0	0	0	n/a
10/27*	W	at MIN	3-2	0-0	0-0	0	0	0	n/a
11/4*	L	CHI	5-5	0-0	0-0	0	0	0	n/a
11/10*	L	PHI	5-5	0-0	0-0	0	0	0	n/a
11/17*	L	at NYG	7-5	0-0	0-0	0	0	0	n/a
11/24*	T	MIN	8-8	0-0	0-0	0	0	0	n/a
11/28*	L	at DET	8-5	0-0	0-0	0	0	0	n/a
12/8*	W	ATL	1-0	0-0	0-0	0	0	0	n/a
12/15*	W	at DAL	4-1	0-0	0-0	0	0	0	n/a
12/22*	L	PIT	2-0	0-0	0-0	0	0	0	n/a
12/29*	W	at CHI	5-3	0-0	0-0	0	0	0	n/a
Totals	8-7-1		79-60	1-4	0-0	2	0	1	4
POSTS	EASON								
1/5*	L	SF	3-3	0-0	0-0	0	0	0	n/a

\*Denotes Game Started





PRO CAREER: Named to his second consecutive Pro Bowl in 2013... Has played in 115 games at cornerback (79 starts) in eight seasons with Indianapolis (2006-09) and Chicago (2010-13), collecting 444 tackles (330 solo), 20 interceptions with 3 returned for a touchdown, 70 pass break ups, 8 forced fumbles and 5 fumble recoveries... Led NFL in 2012 with 9 INTs, tied for second most in Bears single-season history... Is the fourth player in Bears franchise history to lead the NFL in interceptions in a single-season joining Mark Carrier (10 in 1990), Roosevelt Taylor (9 in 1963) and Clyde "Bulldog" Turner (8 in 1942)... 15 interceptions since 2011 are second most in the NFL to Seattle's Richard Sherman... 3 interception return touchdowns since 2012 are tied for second in the NFL with Charles Tillman... Has 33 career special teams tackles... In three seasons with Chicago has appeared in 62 games with 58 starts, recording 16 INTs, 45 PBUs, 287 tackles, 8 TFLs, 5 forced fumbles, 3 fumble recoveries and 4 special teams stops... Super Bowl Champion with the Colts in 2006... Has appeared in seven postseason contests (3 starts), collecting 23 tackles, 5 PBUs, a forced fumble and 2 special teams stops.

HONORS & AWARDS: 2013 - Pro Bowl. 2012 - Pro Bowl; Second-team All-Pro (AP); NFC Defensive Player of the Month (September).

CAREER TRANSACTIONS: Drafted by Indianapolis in the second round (68th overall) of the 2006 NFL Draft... Signed by Chicago to a 2-year contract (3/16/10)... Signed 2-year contract with Bears (3/16/12)... Signed 4-year contract with Bears (1/2/14). SIGNED through 2017

2013 SEASON: Earned his second straight trip to the Pro Bowl after recording 4 interceptions, returning a league and career-high 2 for touchdowns... Added a career-high 3 forced fumbles, 12 pass deflections, 1 fumble recovery and 66 tackles (54 solo)... His 8 combined takeaways (4 INTs, 3 FFs, 1 FR) ranked tied for fourth in the NFL... Started all 16 games for first time in his career. GAMES PLAYED-STARTED: 16-16

PREVIOUS SEASONS: 2012: Earned first career Pro Bowl nod after leading the NFL with a career-high 9 interceptions, which are tied for second most in Bears single-season history... Returned INT 25 yards for first career TD in Week 8 vs. Carolina (10/28)... Added 68 tackles, team-high 16 pass break ups and 1 TFL in 14 starts... Inactive Weeks 14-15 due to shoulder injury. 2011 - Played in all 16 games for the Bears, making career-high 15 starts... Credited with career-high 87 tackles (62) solo), 2 INTs, 1 forced fumble, 1 fumble recovery and 4 TFLs... Finished tied for second on Chicago with 8 PBUs... Added 2 special teams stops. 2010 - Played in all 16 games for Chicago, making 13 starts... Credited with 66 tackles, 1 INT, 9 PBUs, 1 forced fumble, 1 fumble recovery and 2 TFLs... Added 2 special teams stops... Started both postseason games, posting 10 tackles and 2 PBUs. 2009 - Appeared in 15 games (5 starts) for the Colts... Credited with 56 tackles, 2 INTs and 10 PBUs. 2008 - Appeared in 16 games, starting the final 12 at CB for the Colts... Posted 74 tackles, 2 INTs, 8 PBUs, 2 forced fumbles and 2 fumble recoveries... Started at RCB in Wild Card Playoffs at SD (1/3), posting 7 tackles and a forced fumble. 2007 -Started 4 of 11 games played at DB for the Colts... Credited with 23 tackles, 3 PBUs and a forced fumble. 2006 - Appeared in 11 games as reserve DB and special teams player with Indianapolis... Recorded 3 tackles and 4 special teams stops.

COLLEGE: Three-year starter at Georgia who started 34-of-50 games played... Finished career with 170 tackles (127 solo), 10 TFLs, 1.0 sack, 1 FF, 2 FRs, 27 PBUs and 10 INTs... Was named all-SEC first-team by AP and The NFL Draft Report as a senior.



PERSONAL: Born in Orangeburg, S.C... Attended Orangeburg-Wilkinson High School (Orangeburg, SC)... Posted 65 tackles and 8 INTs as senior... Also scored 3 TDs receiving, 4 kickoff returns and 2 punt returns for TDs... All-state selection by Associated Press and was all-region defensive player-of-the-year... Selected to play in Shrine Bowl... Cousin of former New York Jets DB Donnie Abraham.

			1.	IM J														
REGUI	AR SEASON																	
					Tac	ckles				Inter	cepti	ons		F	umble	es .	Mis	c.
Year	Team	GP	GS	Tot	S	Α	Sk	Yds	No	Yds	Lg	TD	PD	FF	FR	Yds	TFL	STT
2006	Indianapolis	11	0	3	3	0	0.0	0.0	0	0	-	-	0	0	0	0	0.0	4
2007	Indianapolis	11	4	23	12	11	0.0	0.0	0	0	-	-	3	1	0	0	1.0	13
2008	Indianapolis	16	12	74	56	18	0.0	0.0	2	9	6	0	8	2	2	0	0.0	4
2009	Indianapolis	15	5	56	41	15	0.0	0.0	2	13	13	0	10	0	0	0	0.0	8
2010	Chicago	16	13	66	41	25	0.0	0.0	1	39	39	0	9	1	1	0	2.0	2
2011	Chicago	16	15	87	62	25	0.0	0.0	2	2	1	0	8	1	1	0	4.0	2
2012	Chicago	14	14	68	53	15	0.0	0.0	9	105	31	1	16	0	0	0	1.0	0
2013	Chicago	16	16	66.0	54	12	0.0	0.0	4	111	44t	2	12	3	1	0	0.0	0
Bears	toatals	62	58	287.0	210	77	0.0	0.0	16	257	44t	3	45	5	3	0	8.0	4
	IONAL STATS: Tou		79 ns - 3:	<b>444.0</b> 25-yard		114 eturn			<b>20</b> /28/12	<b>279</b> 2); 44-	<b>44t</b> yard I	<b>3</b> NT re	70 turn vs	8 . MIN (	<b>5</b> (9/15/	<b>0</b> 13); 48	<b>8.0</b> -yard I	<b>33</b> NT
<b>ADDIT</b> return		chdow			d INT r		vs. C			2); 44-		NT re		. MIN (	_	13); 48		NT
<b>ADDIT</b> return	IONAL STATS: Tou vs. NYG (10/10/13	chdow			d INT r	eturn	ı vs. C			2); 44-	yard I	NT re		. MIN (	(9/15/	13); 48	-yard I	NT
return POSTS	IONAL STATS: Tou vs. NYG (10/10/13 SEASON	ichdowi	ns - 3:	25-yard	INT r	eturn ckles	ı vs. C	AR (10	/28/12	2); 44- Inter	yard I	NT re	turn vs	. MIN (	(9/15/ umble	13); 48	-yard I	NT sc.
ADDIT return POSTS	IONAL STATS: Tou I vs. NYG (10/10/13 BEASON Team	GP	ns - 3:	25-yard	Tac S	eturn ckles A	sk	'AR (10	/28/12 No	?); 44- Inter Yds	yard I	NT re	turn vs	FI FF	(9/15/ umble	13); 48	-yard I	NT sc. STT
ADDIT return POSTS  Year 2007	IONAL STATS: Tou ovs. NYG (10/10/13 SEASON Team Indianapolis	GP	<b>GS</b>	25-yard	Tac S 2	ckles A 0	sk 0.0	Yds 0.0	/28/12 <b>No</b> 0	!nter Yds	yard I	NT re	PD 1	FI FF 0	umble FR	13); 48 es Yds	-yard I  Mis  TFL  0	NT sc. stt
ADDIT return POSTS  Year 2007 2008	IONAL STATS: Tou vs. NYG (10/10/13 SEASON  Team Indianapolis Indianapolis	<b>GP</b> 1	GS 0 1	25-yard	Tac S 2 6	ckles A 0	<b>Sk</b> 0.0 0.0	Yds 0.0 0.0	No 0 0	Inter Yds 0	yard I	ons TD	PD 1 2	Fr   FF   0   1	(9/15/ umble FR 0 0	13); 48 es Yds 0	-yard I	SC. STT 0
ADDIT return POSTS  Year 2007 2008 2009 2010	IONAL STATS: Tou I vs. NYG (10/10/13 SEASON Team Indianapolis Indianapolis Indianapolis	GP 1 1 3	GS 0 1 0	25-yard	Tac S 2 6 4	ckles A 0 1	<b>Sk</b> 0.0 0.0 0.0	Yds 0.0 0.0 0.0	No 0 0 0	Inter Yds 0 0	yard I	ons TD	<b>PD</b> 1 2 0	Ft   FF   0   1   0	(9/15/ umble FR 0 0	13); 48 <b>Yds</b> 0 0	-yard I  Mis  TFL  0  0	SC. STT 0 0
ADDIT return POSTS  Year 2007 2008 2009 2010 POSTS	IONAL STATS: Tou I vs. NYG (10/10/13 SEASON Team Indianapolis Indianapolis Indianapolis Chicago	GP 1 1 3 2 7	GS 0 1 0 2 3	25-yard  Tot 2 7 4 10	Tao S 2 6 4 7	ckles A 0 1 0 3	<b>Sk</b> 0.0 0.0 0.0 0.0	Yds 0.0 0.0 0.0 0.0	No 0 0 0 0	Inter Yds 0 0 0	yard I	ons TD	PD 1 2 0 2	Fr 0 1 0 0	(9/15/ umble FR 0 0 0	13); 48 <b>Yds</b> 0  0  0	-yard I  Mis  TFL  0  0  0	SC. STT 0 0 2
ADDIT return POSTS  Year 2007 2008 2009 2010 POSTS	IONAL STATS: Tou vs. NYG (10/10/13 SEASON  Team Indianapolis Indianapolis Indianapolis Chicago	GP 1 3 2 7 AYOFF H	GS 0 1 0 2 3	25-yard  Tot 2 7 4 10	Tao S 2 6 4 7	ckles A 0 1 0 3	<b>Sk</b> 0.0 0.0 0.0 0.0	Yds 0.0 0.0 0.0 0.0	No 0 0 0 0	Inter Yds 0 0 0	yard I	ons TD	PD 1 2 0 2	Fr 0 1 0 0	(9/15/ umble FR 0 0 0	13); 48 <b>Yds</b> 0  0  0	Mis TFL 0 0 0 0	SC. STT 0 0 2
POSTS Year 2007 2008 2009 2010 POSTS SEASO	IONAL STATS: Tou vs. NYG (10/10/13 SEASON  Team Indianapolis Indianapolis Indianapolis Chicago	GP 1 3 2 7 AYOFF H	GS 0 1 0 2 3 IIGHS	25-yard	Tac S 2 6 4 7 19	ckles A 0 1 0 3 4	Sk 0.0 0.0 0.0 0.0	Yds 0.0 0.0 0.0 0.0 0.0	No 0 0 0 0 0 Ca	Inter Yds 0 0 0 0	yard I	ons TD	PD 1 2 0 2 5	Fr 0 1 0 0 1	(9/15/ umble FR 0 0 0 0	13); 48  Yds  0  0  0  Play	-yard    Mis  TFL  0  0  0  0	SC. STT 0 0 2 0 2
ADDIT return POSTS  Year 2007 2008 2009 2010 POSTS SEASO	IONAL STATS: Tou vs. NYG (10/10/13 SEASON  Team Indianapolis Indianapolis Indianapolis Chicago SEASON NY CARREER / PL	GP 1 3 2 7 AYOFF H 20	GS 0 1 0 2 3 IIGHS 013	25-yard 2 2 7 4 10 23 times	Tac S 2 6 4 7 19	ckles A 0 1 0 3 4	Sk 0.0 0.0 0.0 0.0	Yds 0.0 0.0 0.0 0.0 0.0	No 0 0 0 0 0 Ca 10,	Inter Yds 0 0 0 0 reer twice	ceptic Lg - - - -	ons TD - - -	PD 1 2 0 2 5	Ft FF 0 1 0 0 1 1	(9/15/ umble FR 0 0 0 0	13); 48  Yds  0  0  0  Play7, at	-yard    Mis  TFL  0  0  0  0  0  0  0  17	SC. STT 0 0 2 0 2
ADDIT return POSTS  Year 2007 2008 2009 2010 POSTS SEASO Tackle Solos	IONAL STATS: Tou VS. NYG (10/10/13 SEASON  Team Indianapolis Indianapolis Indianapolis Chicago SEASON DN / CAREER / PL	GP 1 3 2 7 AYOFF H 21	GS 0 1 0 2 3 IIGHS D13 three	Tot   2   7   4   10   23	Tao S 2 6 4 7 19	ckles A 0 1 0 3 4	Sk 0.0 0.0 0.0 0.0	Yds 0.0 0.0 0.0 0.0 0.0	No 0 0 0 0 0 Ca 10, 10,	Inter Yds 0 0 0 0 0 reer twice	ceptic Lg - - - - -	Ons TD 112/08	PD 1 2 0 2 5 5	Fr 0 1 0 0 1	(9/15/ umble FR 0 0 0 0	13); 48  Yds 0 0 0  Play7, at6, at	-yard    Mis  TFL  0  0  0  0  SD (1/3  SD (1/3)	SC. STT 0 0 2 0 2

	TOP INTERCEPTORS														
мо	OST INTERCEPTIONS IN THE NFL (Since 2003)														
	Player	Team	G	Int	Yds	Avg	Long	TD							
1.	Ed Reed	BAL-HOU-NYJ	158	59	1423	24.1	107t	7							
2.	Asante Samuel	NE-PHI-ATL	157	51	728	14.3	79t	6							
3.	Charles Woodson	OAK-GB	150	44	673	15.3	62t	9							
4.	DeAngelo Hall	ATL-OAK-WAS	149	43	838	19.5	92t	5							
	Champ Bailey	WAS-DEN	151	36	342	9.5	70t	3							
	Terence Newman	DAL-CIN	161	36	353	9.8	70	3							
	Darren Sharper	GB-MIN-NO	114	36	910	25.3	99t	8							
9.	Troy Polamalu	PIT	146	32	398	12.4	49	3							
10.	Rashean Mathis	JAX	152	30	512	17.1	72t	3							



0 4 TFL

FR

0

#### TIM JENNINGS' GAME-BY-GAME DEFENSIVE STATS 52-27 Regular Season Starting Record (1-1 Postseason Record)

		uo uniii	. D. un	WIL DEI	LINGIVE 3	IAIS			,		ecord (1-1 Pos	itacaaui	i iteeora)		
2006 II	NDIAN	APOLIS CO	ILTS							2010 CHICAGO I	BEARS				
Date	W/L	Opp.	Tkls-S	Sk-YL	INT-Yds	PD	FF	FR	TFL	Date W/L (	Opp. Tkls-S	Sk-YL	INT-Yds	PD	FF
9/24	W	JAX	0-0	0-0	0-0	0	0	0	N/A		DET 0-0		0-0	0	0
10/1	W	at NYJ	2-2	0-0	0-0	0	0	0	N/A		at DAL 0-0		0-0	0	0
10/22	W	WAS	0-0	0-0	0-0	0	0	0	N/A	0,2,	GB 7-6		0-0	0	0
10/29	W	at DEN	0-0	0-0	0-0	0	0	0	N/A		at NYG 2-2		0-0	2	0
11/5	W	at NE	0-0	0-0	0-0	0	0	0	N/A		at CAR 4-		0-0	0	0
11/12	W	BUF	0-0	0-0	0-0	0	0	0	N/A		SEA 4-3		0-0	1	0
11/19	L	at DAL	0-0	0-0	0-0	0	0	0	N/A		WAS 6-4		0-0	0	0
11/26	W	PHI	1-1	0-0	0-0	0	0	0	N/A		at BUF 9-7		1-39	2	0
12/3	L	at TEN	0-0	0-0	0-0	0	0	0	N/A		ИIN 5-4		0-0	0	0
12/10	L	at JAX	0-0	0-0	0-0	0	0	0	N/A	,	at MIA 1-		0-0	0	0
12/18	W	CIN	0-0	0-0	0-0	0	0	0	N/A		PHI 5-3		0-0	0	0
Totals			3-3	0-0	0-0	0	0	0	N/A		at DET 0-0		0-0	0	0
POSTS			,							,	VE 2-2		0-0	0	0
inactiv	e for e	each of th	e four pos	stseasor	i games						at MIN 0-0 NYJ 5-4		0-0 0-0	1 0	0 1
2007 11	MDIAN	APOLIS CO	II TC								at GB 4-2		0-0	1	0
Date	W/L	Opp.	Tkls-S	Sk-YL	INT-Yds	PD	FF	FR	TFL	Totals 8-5	66-4		1-39	9	1
9/16	W	at TEN	5-5	0-0	0-0	0	0	0	N/A	POSTSEASON				-	-
9/23*	W	at HOU	1-1	0-0	0-0	0	0	0	N/A		SEA 5-3	0-0	0-0	2	0
9/30	W	DEN	0-0	0-0	0-0	0	0	0	N/A	1/23* L (	3B 5-4	0-0	0-0	0	0
10/7*	W	TB	1-1	0-0	0-0	1	0	0	N/A	Totals 1-1	10-7	0-0	0-0	2	0
10/22	W	at JAX	2-2	0-0	0-0	0	0	0	N/A						
10/28	W	at CAR	1-1	0-0	0-0	0	1	0	N/A	2011 CHICAGO E	BEARS				
11/4*	L	NE	2-2	0-0	0-0	0	0	0	N/A	Date W/L (	Opp. Tkls-9	Sk-YL	INT-Yds	PD	FF
11/11	L	at SD	2-2	0-0	0-0	0	0	0	N/A	9/11* W A	ATL 8-1	0-0	0-0	0	0
12/9	W	at BAL	3-3	0-0	0-0	1	0	0	N/A		at NO 9-1		0-0	1	0
12/16*	W	at OAK	2-2	0-0	0-0	0	0	0	N/A		GB 8-6		0-0	1	0
12/23	W	HOU	2-2	0-0	0-0	1	0	0	N/A	10/2 **	CAR 2-2		0-0	2	0
Totals	3-1		23-12	0-0	0-0	3	1	0	N/A		at DET 5-5		0-0	0	0
POSTS	EASON										ИIN 4-3		0-0	0	0
1/13	L	SD	2-2	0-0	0-0	1	0	0	0		at TB 3-3		0-0	0	0
											at PHI 3-3		0-0	1	0
		APOLIS CO									DET 10-9		1-1	1	1
Date	W/L	Opp.	Tkls-S		INT-Yds	PD	FF	FR	TFL		SD 4-4		0-0	0	0
9/7	L	CHI	1-1	0-0	0-0	0	0	0	N/A		at OAK 3-3		0-0	3	0
9/14	W	at MIN	1-1 4-3	0-0	0-0	0	0	0	N/A		(C 4-4		0-0	0	0
9/21	L	JAX		0-0	0-0	0	0	0	N/A		at DEN 5-5		0-0	0	0
10/5	W	at HOU	0-0	0-0	0-0	0	0	0	N/A		SEA 2-2		0-0	0	0
10/12* 10/19*	W	BAL at GB	10-10 5-4	0-0 0-0	1-3 0-0	2	1 0	0	N/A N/A		at GB 0-0 at MIN 6-6		0-0 1-1	0	0
	L													8	1
10/27*	L W	at TEN NF	4-3 4-4	0-0 0-0	0-0 0-0	0	0	0	N/A N/A	Totals 8-7	87-62	0-0	2-2	8	'
11/2"	W	at PIT	7-4	0-0	1-6	i	0	0	N/A	2012 CHICAGO I	DEADS				
11/16*	W	HOU	5-3	0-0	0-0	Ö	0	0	N/A		oeans Opp. Tkis-S	Sk-VI	INT-Yds	PD	FF
11/23*	W	at SD	4-2	0-0	0-0	0	0	0	N/A		nd 4-2		2-28	2	0
11/30*	w	at CLE	3-1	0-0	0-0	1	0	0	N/A	-,	at GB 5-4		1-20	1	0
12/7*	w	CIN	2-2	0-0	0-0	Ö	0	1	N/A		STL 3-2		1-(-11)	3	Ö
12/14*	W	DET	5-4	0-0	0-0	0	0	0	N/A		at DAL 6-4		0-0	0	0
12/18*	W	at 1AX	5-5	0-0	0-0	1	0	0	N/A		at IAX 6-6		0-0	3	n n
12/28*	W	TEN	3-2	0-0	0-0	0	0	0	N/A						0
Totals			74-56	0-0						10/7* W a		0-0	0-0	U	
POSTS	EASON	ı			2-9	8	2	2	N/A	10/7* W a 10/22* W [			0-0 2-27	0	0
1/3*					2-9	8	2	2		10/7* W a 10/22* W I 10/28* W ( 11/4* W a	DET 11-1	0-0			0
	L	at SD	7-6	0-0	<b>2-9</b> 0-0	<b>8</b> 2	2	<b>2</b> 0		10/7* W a 10/22* W I 10/28* W I 11/4* W a	DET 11-1 CAR 8-8	0-0 0-0	2-27	1	
	L	at SD	7-6			-	_		N/A	10/7* W & 10/22* W I 10/28* W I 11/4* W & 11/11* L H	DET 11-1 CAR 8-8 at TEN 3-3	0-0 0-0 0-0	2-27 0-0	1	0
	NDIAN	APOLIS CO	ILTS	0-0	0-0	2	1	0	<b>N/A</b> 0	10/7* W 2 10/22* W 1 10/28* W 0 11/4* W 2 11/11* L 1 11/19* L 2 11/25* W 1	DET 11-7 CAR 8-8 at TEN 3-3 HOU 3-2 at SF 5-4 MIN 6-8	0-0 0-0 0-0 0-0 0-0	2-27 0-0 2-10 0-0 0-0	1 2 1 0	0 0 0
Date	NDIAN W/L	APOLIS CO	OLTS Tkls-S	0-0 <b>Sk-YL</b>	0-0	2 PD	l FF	0 <b>FR</b>	N/A 0 TFL	10/7* W a 10/22* W [1 10/28* W [1 11/4* W a 11/11* L 11/19* L 11/25* W 11/25* U 11/25* L 5	DET 11-7 CAR 8-8 at TEN 3-3 HOU 3-2 at SF 5-4 MIN 6-8 BEA 0-0	0-0 0-0 0-0 0-0 0-0 0-0	2-27 0-0 2-10 0-0 0-0 0-0	1 2 1 0	0
<b>Date</b> 9/13	NDIAN W/L W	APOLIS CO Opp. JAX	ILTS Tkls-S 0-0	0-0 <b>Sk-YL</b> 0-0	0-0 INT-Yds 0-0	2 PD 0	1 <b>FF</b> 0	0 <b>FR</b> 0	N/A  0  TFL  N/A	10/7* W a 10/22* W I 10/28* W I 11/4* W a 11/11* L H 11/19* L a 11/25* W I 12/2* L S	DET 11- CAR 8-8 at TEN 3-5 HOU 3-2 at SF 5-4 MIN 6-8 GEA 0-0 mactive Weeks	0-0 0-0 0-0 0-0 0-0 0-0	2-27 0-0 2-10 0-0 0-0 0-0 e to injury	1 2 1 0 1	0 0 0 0
<b>Date</b> 9/13 9/21*	NDIAN W/L W W	APOLIS CO Opp. JAX at MIA	OLTS Tkls-S 0-0 8-6	0-0 <b>Sk-YL</b> 0-0 0-0	0-0 INT-Yds 0-0 0-0	2 <b>PD</b> 0 0	1 <b>FF</b> 0 0	0 FR 0 0	N/A  O  TFL  N/A  N/A	10/7* W a 10/22* W I 10/28* W I 11/4* W a 11/11* L i 11/19* L a 11/25* W i 12/2* L S 12/23* W a 12/23* W a 12/23* W a 10/22* L 12/22*	DET 11- CAR 8-8 at TEN 3-5 HOU 3-2 at SF 5-4 MIN 6-8 GEA 0-0 nactive Weeks at ARZ 6-4	0-0 0-0 0-0 0-0 0-0 0-0 14-15 due	2-27 0-0 2-10 0-0 0-0 0-0 e to injury 0-0	1 2 1 0 1 1	0 0 0 0 0
9/13 9/21* 9/27*	NDIAN W/L W W	APOLIS CO Opp. JAX at MIA ar ARZ	OLTS Tkls-S 0-0 8-6 7-6	0-0 <b>Sk-YL</b> 0-0 0-0 0-0	0-0 INT-Yds 0-0 0-0 0-0	2 <b>PD</b> 0 0 0 3	1 <b>FF</b> 0 0 0	0 FR 0 0	N/A  O  TFL  N/A  N/A  N/A	10/7* W a 10/22* W 10/28* W 01/4* W 11/11* L 11/19* L 11/25* W 12/2* L 51/23* W 12/30* W 21/30* W 21/3	DET 11- CAR 8-8 at TEN 3-3 HOU 3-2 at SF 5-4 MIN 6-8 DEA 0-0 nactive Weeks at ARZ 6-4 at DET 2-2	0-0 0-0 0-0 0-0 0-0 0-0 14-15 due	2-27 0-0 2-10 0-0 0-0 0-0 e to injury 0-0 1-31	1 2 1 0 1 1	0 0 0 0 0 0 0 0
9/13 9/21* 9/27* 10/4*	NDIAN W/L W W W	APOLIS CO Opp. JAX at MIA ar ARZ SEA	0LTS Tkls-S 0-0 8-6 7-6 6-4	0-0 <b>Sk-YL</b> 0-0 0-0 0-0	0-0  INT-Yds  0-0  0-0  0-0  0-0  0-0	2 PD 0 0 0 3 0	1 <b>FF</b> 0 0 0 0 0	0 FR 0 0	N/A  O  TFL  N/A  N/A  N/A  N/A	10/7* W a 10/22* W I 10/28* W I 11/4* W a 11/11* L i 11/19* L a 11/25* W i 12/2* L S 12/23* W a 12/23* W a 12/23* W a 10/22* L 12/22*	DET 11- CAR 8-8 at TEN 3-5 HOU 3-2 at SF 5-4 MIN 6-8 GEA 0-0 nactive Weeks at ARZ 6-4	0-0 0-0 0-0 0-0 0-0 0-0 14-15 due	2-27 0-0 2-10 0-0 0-0 0-0 e to injury 0-0	1 2 1 0 1 1	0 0 0 0 0
9/13 9/21* 9/27* 10/4* 10/11	NDIAN W/L W W W W	APOLIS CO Opp. JAX at MIA ar ARZ SEA at TEN	0LTS Tkis-S 0-0 8-6 7-6 6-4 3-1	0-0 <b>Sk-YL</b> 0-0  0-0  0-0  0-0  0-0	0-0 INT-Yds 0-0 0-0 0-0 0-0 1-0	2 PD 0 0 0 3 0 2	FF 0 0 0 0 0 0	0 FR 0 0 0	N/A  O  TFL  N/A  N/A  N/A  N/A  N/A	10/7* W a 10/22* W 10/22* W 11/4* W a 11/11* L 11/195* W 11/25* W 11/25* U 12/23* W 212/30* W 2 Totals 10-4	DET 11-1 CAR 8-8 at TEN 3-5 HOU 3-6 MIN 6-5 MIN 6-5 MIN 6-5 MIN 6-5 MIN 6-6 MI	0-0 0-0 0-0 0-0 0-0 0-0 14-15 due	2-27 0-0 2-10 0-0 0-0 0-0 e to injury 0-0 1-31	1 2 1 0 1 1	0 0 0 0 0 0 0 0
9/13 9/21* 9/27* 10/4* 10/11 11/1	NDIAN W/L W W W W W	APOLIS CO Opp. JAX at MIA ar ARZ SEA at TEN SF	0LTS Tkis-S 0-0 8-6 7-6 6-4 3-1 2-2	0-0 <b>Sk-YL</b> 0-0  0-0  0-0  0-0  0-0  0-0	0-0  INT-Yds  0-0  0-0  0-0  1-0  0-0	2 PD 0 0 3 0 2 0	FF 0 0 0 0 0 0 0 0	0 FR 0 0 0 0	N/A  O  TFL  N/A  N/A  N/A  N/A  N/A  N/A	10/7* W 6 10/22* W 10 10/22* W 11 10/28* W 11 11/14* W 6 11/17* L 6 11/25* W 12/22* L 5 12/23* W 6 12/30* W 6 12/30* W 7 12/23* U 6 12/30* W 7 12/23* U 7	DET 11-1 AR 8-6 at TEN 3-7 10U 3-7 at SF 5-4 MIN 6-6 SEA 0-1 mactive Weeks at ARZ 6-7 at DET 2-7 68-53	6 0-0 6 0-0 7 0-0 8 0-0 6 0-0 10-0 14-15 due 8 0-0 9 0-0	2-27 0-0 2-10 0-0 0-0 0-0 e to injury 0-0 1-31 9-105	1 2 1 0 1 1 0 1 1	0 0 0 0 0 0 0 0 0 0
9/13 9/21* 9/27* 10/4* 10/11 11/1	NDIAN W/L W W W W W W W	APOLIS CO Opp. JAX at MIA ar ARZ SEA at TEN SF HOU	DLTS Tkls-S 0-0 8-6 7-6 6-4 3-1 2-2 2-2	0-0  Sk-YL  0-0  0-0  0-0  0-0  0-0  0-0  0-0	0-0  INT-Yds  0-0 0-0 0-0 1-0 0-0 0-0	2 PD 0 0 3 0 2 0 1	FF 0 0 0 0 0 0 0 0 0 0	0 FR 0 0 0 0	N/A  O  TFL  N/A  N/A  N/A  N/A  N/A  N/A  N/A	10/7* W a 10/22* W 10/22* W 10/28* W 10/28* W 10/28* W 11/4* W a 11/14* L a 11/25* W 1/2/2* L 5 1/2/23* W a 12/23* W a 12/30* W a 12	DET 11-1 AR 8-6 at TEN 3-7 010U 3-7 010	3 0-0 3 0-0 5 0-0 6 0-0 6 0-0 10-0 14-15 due 6 0-0 7 0-0 8 0-0 8 0-0 9 0-0	2-27 0-0 2-10 0-0 0-0 0-0 e to injury 0-0 1-31 9-105	1 2 1 0 1 1 0 1 1 1 16	0 0 0 0 0
9/13 9/21* 9/27* 10/4* 10/11 11/1 11/8* 11/15*	NDIAN W/L W W W W W W	APOLIS CO Opp. JAX at MIA ar ARZ SEA at TEN SF HOU NE	DLTS Tkls-S 0-0 8-6 7-6 6-4 3-1 2-2 2-2 3-2	0-0  Sk-YL  0-0  0-0  0-0  0-0  0-0  0-0  0-0	0-0  INT-Yds 0-0 0-0 0-0 1-0 0-0 0-0 0-0 0-0	2 PD 0 0 0 3 0 2 0 1 0	FF 0 0 0 0 0 0 0 0 0 0 0	0 FR 0 0 0 0	N/A  O  TFL  N/A  N/A  N/A  N/A  N/A  N/A  N/A  N/	10/7* W 2 10/22* W 10/22* W 10/28* W 10/28* W 11/4* W 2 11/11* L 4 11/125* W 1 12/22* L 5 12/23* W 2 12/30* W 2 12/30* W 2 12/30* W 2 12/30* W 4 2013 CHICAGO I Date WIL ( 9/8* W 0	DET 11-1 AR 8-6 at TEN 3-6 d10U 3-2 at SF 5-4 MIN 6-5 BEAR 0-6 at DET 2-6 68-5 DPP. Tkls-5 DIN 6-5	3 0-0 3 0-0 2 0-0 4 0-0 6 0-0 0 0-0 14-15 due 4 0-0 2 0-0 3 0	2-27 0-0 2-10 0-0 0-0 0-0 1-31 9-105	1 2 1 0 1 1 1 0 1 1 16	0 0 0 0 0 0 0
9/13 9/21* 9/27* 10/4* 10/11 11/1 11/8* 11/15*	NDIAN W/L W W W W W W W W W W	APOLIS CO Opp. JAX at MIA ar ARZ SEA at TEN SF HOU NE at BAL	0LTS Tkls-S 0-0 8-6 7-6 6-4 3-1 2-2 2-2 3-2 7-7	0-0  Sk-YL  0-0  0-0  0-0  0-0  0-0  0-0  0-0	0-0  INT-Yds 0-0 0-0 0-0 0-0 1-0 0-0 0-0 0-0 0-0	2 PD 0 0 0 3 0 2 0 1 0 1	FF 0 0 0 0 0 0 0 0 0 0 0 0 0 0 0	0 FR 0 0 0 0 0	N/A  O  TFL  N/A  N/A  N/A  N/A  N/A  N/A  N/A  N/	10/7* W is 10/22* W II 10/22* W II 10/28* W II 10/28* W II 11/4* W is 11/25* W II 11/25* W	DET 11-1 AR 8-8 AT TEN 3-0 HOU 3-2 AT SF 5-4 HOU 3-2 AT SF 5-4 HOU 3-2 AT SF 5-4 BEAR 0-6 BEARS BEARS DIP. TKIS-5 HIMIN 6-6 HIMIN 4-6 HI	3 0-0 3 0-0 5 0-0 6 0-0 6 0-0 6 0-0 7 0-0 8 0-0 9	2-27 0-0 2-10 0-0 0-0 0-0 2-to injury 0-0 1-31 9-105 INT-Yds 0-0 1-44	1 2 1 0 1 1 1 1 1 1 1 1 1 1 1 1 1 1 1 1	0 0 0 0 0 0 0 0
9/13 9/21* 9/27* 10/4* 10/11 11/18* 11/15* 11/22 11/29	NDIAN W/L W W W W W W W W W W W	APOLIS CO Opp. JAX at MIA ar ARZ SEA at TEN SF HOU NE at BAL at HOU	DLTS Tkls-S 0-0 8-6 7-6 6-4 3-1 2-2 2-2 3-2 7-7 3-2	0-0  Sk-YL 0-0 0-0 0-0 0-0 0-0 0-0 0-0 0-0 0-0 0-	0-0  INT-Yds  0-0 0-0 0-0 0-0 0-0 0-0 0-0 0-0 0-0 0	2 PD 0 0 3 0 2 0 1 0 1 0 0	1 <b>FF</b> 0 0 0 0 0 0 0 0 0 0 0 0 0 0	0 FR 0 0 0 0 0 0	N/A  O  TFL  N/A  N/A  N/A  N/A  N/A  N/A  N/A  N/	10/7* W 2 10/22* W 10/22* W 10/28* W 10/28* W 11/4* W 2 11/4* W 2 11/19* L 4 11/19* L 2 11/19* L 5 12/23* W 2 12/30* W 2 12/30* W 4 2013 CHICAGO Date W/L 0 9/8* W 0 9/15* W 1 9/22* W 2	DET 11-1 2AR 8-6 3-1 40U 3-2 41 TEN 3-2 40U 3-2 41 SEA 0-1 MIN 6-5 MIN 4-2 41 PIT 2-2	3 0-0 3 0-0 5 0-0 6 0-0 6 0-0 6 0-0 7 0-0 8 0-0 8 Sk-YL 6 0-0 8 0-0 9 0-0 9 0-0 9 0-0 9 0-0 9 0-0 9 0-0 9 0-0	2-27 0-0 2-10 0-0 0-0 0-0 1-31 9-105 INT-Yds 0-0 1-44 0-0	1 2 1 0 1 1 1 1 1 1 1 1 1 1 1 1 1 1 1 1	0 0 0 0 0 0 0 0
Date 9/13 9/21* 9/27* 10/4* 10/11 11/1 11/8* 11/15* 11/22 11/29 12/6	NDIAN W/L W W W W W W W W W W W W W W W W W W	APOLIS CO Opp. JAX at MIA ar ARZ SEA at TEN SF HOU NE at BAL at HOU TEN	Tkls-S 0-0 8-6 7-6 6-4 3-1 2-2 2-2 3-2 7-7 3-2 1-1	0-0  Sk-YL 0-0 0-0 0-0 0-0 0-0 0-0 0-0 0-0 0-0 0-	0-0  INT-Yds 0-0 0-0 0-0 0-0 0-0 0-0 0-0 0-0 0-0 0-	2 PD 0 0 3 0 2 0 1 0 0 0 0 0	FF 0 0 0 0 0 0 0 0 0 0 0 0 0 0 0 0 0 0	0 FR 0 0 0 0 0 0	N/A  O  TFL  N/A  N/A  N/A  N/A  N/A  N/A  N/A  N/	10/22* W 10/28* W 10/28* W 10/28* W 10/28* W 11/4* W 6 1	11-1	3	2-27 0-0 2-10 0-0 0-0 e to injury 0-0 1-31 9-105 INT-Yds 0-0 1-44 0-0	1 2 1 0 1 1 1 1 1 1 1 1 1 1 1 1 1 1 1 1	0 0 0 0 0 0 0 0 0 0
9/13 9/21* 9/27* 10/4* 10/11 11/18* 11/15* 11/22 11/29	NDIAN W/L W W W W W W W W W W W	APOLIS CO Opp. JAX at MIA ar ARZ SEA at TEN SF HOU NE at BAL at HOU	DLTS Tkls-S 0-0 8-6 7-6 6-4 3-1 2-2 2-2 3-2 7-7 3-2	0-0  Sk-YL 0-0 0-0 0-0 0-0 0-0 0-0 0-0 0-0 0-0 0-	0-0  INT-Yds  0-0 0-0 0-0 0-0 0-0 0-0 0-0 0-0 0-0 0	2 PD 0 0 0 3 0 2 0 1 0 0 1 0 0 2	1 <b>FF</b> 0 0 0 0 0 0 0 0 0 0 0 0 0 0	0 FR 0 0 0 0 0 0	N/A  O  TFL  N/A  N/A  N/A  N/A  N/A  N/A  N/A  N/	10/7* W 10/22* W 10/22* W 10/22* W 10/28* W 10/28* W 11/4* W 21/2* L 21/22* L 21/23* W 21/23*	DET 11-1 2AR 8-6 3-1 40U 3-2 41 TEN 3-2 40U 3-2 41 SEA 0-1 MIN 6-5 MIN 4-2 41 PIT 2-2	3	2-27 0-0 2-10 0-0 0-0 1-0 0-0 1-31 9-105 INT-Yds 0-0 1-44 0-0 0-0	1 2 1 0 1 1 1 1 1 1 1 1 1 1 1 1 1 1 1 1	0 0 0 0 0 0 0 0 0 0 0
9/13 9/21* 9/27* 10/4* 10/11 11/1 11/8* 11/15* 11/22 11/29 12/6 12/13	NDIAN W/L W W W W W W W W W W W W W W W W W W	APOLIS CO Opp. JAX at MIA ar ARZ SEA at TEN SF HOU NE at BAL at HOU TEN DEN	DLTS Tkls-S 0-0 8-6 7-6 6-4 3-1 2-2 2-2 3-2 7-7 3-2 1-1 2-1	0-0  Sk-YL 0-0 0-0 0-0 0-0 0-0 0-0 0-0 0-0 0-0 0-	0-0  INT-Yds 0-0 0-0 0-0 0-0 0-0 0-0 0-0 0-0 0-0 0-	2 PD 0 0 3 0 2 0 1 0 0 0 0 0	FF 0 0 0 0 0 0 0 0 0 0 0 0 0 0 0 0 0 0	0 FR 0 0 0 0 0 0 0	N/A  O  TFL  N/A  N/A  N/A  N/A  N/A  N/A  N/A  N/	10/7* W 2 10/22* W 1 10/22* W 1 10/28* W 1 11/4* W 2 11/11* L 1 11/15* W 1 11/12* L 2 12/23* W 2 12/30* W 3 12/30* W 3 12/30* W 4 12/30* W 6 12/30* W 7 12	DET 11-1 DET	3	2-27 0-0 2-10 0-0 0-0 e to injury 0-0 1-31 9-105 INT-Yds 0-0 1-44 0-0	1 2 1 0 1 1 1 1 1 1 1 1 1 1 1 1 1 1 1 1	0 0 0 0 0 0 0 0 0 0 0
9/13 9/21* 9/27* 10/4* 10/11 11/1 11/8* 11/15* 11/29 12/6 12/13 12/17 12/27	NDIAN W/L W W W W W W W W W W W W W W L	APOLIS CO Opp. JAX at MIA ar ARZ SEA at TEN SF HOU NE at BAL at HOU TEN DEN at JAX	DITS Tkis-S 0-0 8-6 7-6 6-4 3-1 2-2 2-2 2-2 3-2 7-7 3-2 1-1 1-1 1-0	0-0  Sk-YL 0-0 0-0 0-0 0-0 0-0 0-0 0-0 0-0 0-0 0-	0-0  INT-Yds 0-0 0-0 0-0 0-0 0-0 0-0 0-0 0-0 0-0 0-	2 PD 0 0 0 3 0 2 0 1 0 0 0 2 0 1	FFF 0 0 0 0 0 0 0 0 0 0 0 0 0 0 0 0 0 0	FR 0 0 0 0 0 0 0 0 0 0 0 0 0 0 0 0 0 0 0	N/A  O  TFL  N/A  N/A  N/A  N/A  N/A  N/A  N/A  N/	10/7* W = 10/22* W = 10/22* W = 10/28* W = 11/4* W = 11/25* W = 11/25* W = 12/23* W = 12/30* W = 12/30* W = 10/40* W = 10/40* W = 10/6* L = 10/10* W = 10/20* W = 10/6* L = 10/10* W = 10/20* L	DET 11-12  TET 11-12  TET 11-12  DET 11-12	3	2-27 0-0 2-10 0-0 0-0 0-0 1-31 9-105  INT-Yds 0-0 1-44 0-0 0-0 2-64 0-0	1 2 1 0 1 1 1 1 1 1 1 1 1 1 1 1 1 1 1 1	0 0 0 0 0 0 0 0 0 0 0
9/13 9/21* 9/27* 10/4* 10/11 11/1 11/5* 11/22 11/29 12/6 12/13 12/17 12/27 1/3	NDIAN W/L W W W W W W W W W W W L L	APOLIS CO Opp. JAX at MIA ar ARZ SEA at TEN SF HOU NE at BAL at HOU TEN DEN at JAX NYJ	DITS  Tkis-S  0-0  8-6  7-6  6-4  3-1  2-2  2-2  3-2  7-7  3-2  1-1  1-0  5-4	0-0  Sk-YL 0-0 0-0 0-0 0-0 0-0 0-0 0-0 0-0 0-0 0-	0-0  INT-Yds 0-0 0-0 0-0 0-0 0-0 0-0 0-0 0-0 0-0 0-	2 PD 0 0 3 0 2 0 1 0 0 0 2 0 0	FF 0 0 0 0 0 0 0 0 0 0 0 0 0 0 0 0 0 0	FR 0 0 0 0 0 0 0 0 0 0 0 0 0 0 0 0 0 0 0	N/A  O  TFL  N/A  N/A  N/A  N/A  N/A  N/A  N/A  N/	10/7* W 2 10/22* W 1 10/22* W 1 10/28* W 1 11/4* W 2 11/14* U 1 11/19* L 1 11/19* L 2 11/19* L 3 11/22* U 1 12/23* W 2 12/30* W 2 12/30* W 3 12/30* W 4 12/30* W 4 10/10* W 1 10/10* U 1 10/10* W 1 10	DET 11-1 DET	S 0-0 0-0 0-0 0-0 0-0 0-0 0-0 0-0 0-0 0-	2-27 0-0 2-10 0-0 0-0 0-0 0-0 1-31 9-105  INT-Yds 0-0 1-44 0-0 0-0 2-64 0-0 0-0	1 2 1 0 1 1 1 0 1 1 1 1 1 1 1 1 1 1 1 1	0 0 0 0 0 0 0 0 0 0 0
9/13 9/21* 9/27* 10/4* 10/11 11/1 11/8* 11/15* 11/29 12/6 12/13 12/17 12/27	W W W W W W W W W W W W W W W W W W W	APOLIS CO Opp. JAX at MIA ar ARZ SEA at TEN SF HOU NE at BAL at HOU TEN DEN at JAX NYJ at BUF	DITS Tkis-S 0-0 8-6 7-6 6-4 3-1 2-2 2-2 2-2 3-2 7-7 3-2 1-1 1-1 1-0	0-0  Sk-YL 0-0 0-0 0-0 0-0 0-0 0-0 0-0 0-0 0-0 0-	0-0  INT-Yds 0-0 0-0 0-0 0-0 0-0 0-0 0-0 0-0 0-0 0-	2 PD 0 0 0 3 0 2 0 1 0 0 0 2 0 1 0 0 1 0 0 0 0 1 0 0 0 0	FFF 0 0 0 0 0 0 0 0 0 0 0 0 0 0 0 0 0 0	FR 0 0 0 0 0 0 0 0 0 0 0 0 0 0 0 0 0 0 0	N/A  O  TFL  N/A  N/A  N/A  N/A  N/A  N/A  N/A  N/	10/7* W = 10/2* W = 10/28* W = 10/28* W = 11/4* W = 11/25* W = 11/25* W = 12/29* W = 12/	DET 11-1 DET	S O-0	2-27 0-0 2-10 0-0 0-0 0-0 1-31 9-105  INT-Yds 0-0 1-44 0-0 0-0 2-64 0-0	1 2 1 0 1 1 1 1 1 1 1 1 1 1 1 1 1 1 1 1	0 0 0 0 0 0 0 0 0 0 0
9/13 9/21* 9/27* 10/4* 10/11 11/1 11/5* 11/15* 11/29 12/6 12/13 12/17 12/27 1/3	W W W W W W W W W W W W W W W W W W W	APOLIS CO Opp. JAX at MIA ar ARZ SEA at TEN SF HOU NE at BAL at HOU TEN DEN at JAX NYJ at BUF	DITS  Tkis-S  0-0  8-6  7-6  6-4  3-1  2-2  2-2  3-2  7-7  3-2  1-1  1-0  5-4	0-0  Sk-YL 0-0 0-0 0-0 0-0 0-0 0-0 0-0 0-0 0-0 0-	0-0  INT-Yds 0-0 0-0 0-0 0-0 0-0 0-0 0-0 0-0 0-0 0-	2 PD 0 0 0 3 0 2 0 1 0 0 0 2 0 1 0 0 1 0 0 0 0 1 0 0 0 0	FF 0 0 0 0 0 0 0 0 0 0 0 0 0 0 0 0 0 0	FR 0 0 0 0 0 0 0 0 0 0 0 0 0 0 0 0 0 0 0	N/A  O  TFL  N/A  N/A  N/A  N/A  N/A  N/A  N/A  N/	10/7* W 6 10/22* W 10 10/28* W 10 10/28* W 10 11/4* W 2 11/19* L 2 11/19* L 2 11/19* L 3 11/22* L 5 12/23* W 2 12/30* W 2 10/10* W 10 10/10* W 10 10/10* L 1 10/10* L 1 11/10* L 1	DET 11-1 DET	0-0   0-0	2-27 0-0 2-10 0-0 0-0 0-0 e to injury 0-0 1-31 9-105 INT-Yds 0-0 1-44 0-0 0-0 0-0 0-0 0-0	1 2 1 0 1 1 1 1 1 1 1 1 1 1 1 1 1 1 1 1	0 0 0 0 0 0 0 0 0 0 0 0 0 0 0 0 0 0 0
9/13 9/21* 9/27* 10/4* 10/11 11/1 11/8* 11/15* 11/22 11/29 12/6 12/13 12/17 12/27 1/3 Totals POSTSI	WILL WWW WWW WWW WWW WWW WWW WWW	APOLIS CC Opp. JAX at MIA ar ARZ SEA at TEN SF HOU NE at BAL at HOU TEN DEN at JAX NYJ at BUF	DITS Tkls-S 0-0 8-6 7-6 6-4 3-1 2-2 2-2 3-2 7-7 3-2 1-1 1-0 5-4 56-41	0-0  Sk-YL 0-0 0-0 0-0 0-0 0-0 0-0 0-0 0-0 0-0 0-	0-0  INT-Yds 0-0 0-0 0-0 0-0 0-0 0-0 0-0 0-0 0-0 0-	2 PD 0 0 3 0 2 0 1 0 0 2 0 1 0 1 0 1 0 10	FF 0 0 0 0 0 0 0 0 0 0 0 0 0 0 0 0 0 0	FR 0 0 0 0 0 0 0 0 0 0 0 0 0 0 0 0 0 0 0	N/A  O  TFL  N/A  N/A  N/A  N/A  N/A  N/A  N/A  N/	10/2* W 10/2* L 2/2* L 2/2* W 12/2* U 2/2* W 20/2* W 10/2* W 10/2* U 10/2* L 10/2* L 10/10/2* L 11/4* W 20/2* L 11/4* W 20/2* L 11/4* W 20/2* L 11/17* W 11/	11-25ET	0-0   0-0	2-27 0-0 2-10 0-0 0-0 0-0 0-0 0-0 0-0 1-31 9-105  INT-Yds 0-0 1-44 0-0 0-0 2-64 0-0 0-0 0-0 0-0 0-0	1 2 1 0 1 1 1 1 1 1 1 1 1 1 1 1 1 1 1 1	0 0 0 0 0 0 0 0 0 0 0 0 0 0 0 0 0 0 0
Date 9/13 9/21* 9/27* 10/4* 10/11 11/1 11/8* 11/22 11/29 12/6 12/13 12/17 12/27 1/3 Totals POSTSI 1/16	WILL WWW WWW WWW WWW WWW WWW WWW WWW WWW	APOLIS CC Opp. JAX at MIA ar ARZ SEA at TEN SF HOU NE at BAL at HOU TEN DEN at JAX NYJ at BUF	DITS Tkls-S 0-0 8-6 7-6 6-4 3-1 2-2 2-2 3-2 7-7 3-2 1-1 1-0 5-4 56-41	Sk-YL 0-0 0-0 0-0 0-0 0-0 0-0 0-0 0-0 0-0 0-	0-0  INT-Yds 0-0 0-0 0-0 0-0 1-0 0-0 0-0 0-0 0-0 0-0	2 PD 0 0 0 3 0 2 0 1 0 0 1 0 1 0 1 0 0 0 0 1 0 0 0 0	FF 0 0 0 0 0 0 0 0 0 0 0 0 0 0 0 0 0 0	FR 0 0 0 0 0 0 0 0 0 0 0 0 0 0 0 0 0 0 0	N/A  0  TFL  N/A  N/A  N/A  N/A  N/A  N/A  N/A  N/	10/7* W 6 10/22* W 1 10/22* W 1 10/28* W 1 11/4* W 6 11/19* L 6 11/19* L 6 11/25* W 7 12/2* L 5 12/30* W 6 11/44* W 6 11/17* W 6 11/17* W 6 11/17* W 6 11/17* W 6	DET 11-1  TAGAR 8-8  R-8  R-8  R-9  R-9  R-9  R-9  R-9	S	2-27 0-0 2-10 0-0 0-0 0-0 0-0 1-31 9-105  INT-Yds 0-0 1-44 0-0 0-0 2-64 0-0 0-0 0-0 0-0 0-0	1 2 1 0 1 1 1 1 1 1 1 1 1 1 1 1 1 1 1 1	0 0 0 0 0 0 0 0 0 0 0 0 0 0 0 0 0 0 0
Date 9/13 9/21* 9/27* 10/4* 10/11 11/1 11/15* 11/129 12/6 12/13 12/17 12/27 1/3 Totals POSTSI 1/16 1/24	W/L W W W W W W W W W W W W W W W W W W	APOLIS CC Opp. JAX at MIA ar ARZ SEA at TEN SF HOU NE at BAL at HOU TEN DEN at JAX NYJ at BUF	Tkls-S 0-0 8-6 7-6 6-4 3-1 2-2 2-2 3-2 7-7 3-2 1-1 1-0 5-4 56-41 0-0	Sk-YL 0-0 0-0 0-0 0-0 0-0 0-0 0-0 0-0 0-0 0-	0-0  INT-Yds 0-0 0-0 0-0 0-0 0-0 0-0 0-0 0-0 0-0 0-	2 PD 0 0 3 0 2 0 1 0 0 1 0 0 1 0 0 1 0 0 0	FF 0 0 0 0 0 0 0 0 0 0 0 0 0 0 0 0 0 0	FR 0 0 0 0 0 0 0 0 0 0 0 0 0 0 0 0 0 0 0	0  TFL N/A	10/7* W 2 10/22* W 10/22* W 10/22* W 11/4* W 2 11/19* L 2 11/19* L 2 11/19* L 2 12/23* W 2 12/30* W 10/20* L 2 11/10* W 11/10* L	DET 11-10ET 8-EARA 8-EARA 8-EARA 8-EARA 8-EARA 8-EARA 8-EARA 8-EARA 9-EARA 9-EA	0-0   0-0	2-27 0-0 2-10 0-0 0-0 0-0 0-0 1-31 9-105  INT-Yds 0-0 1-44 0-0 0-0 2-64 0-0 0-0 0-0 0-0 0-0 0-0 0-0 0-0	1 2 1 0 1 1 1 1 1 1 1 1 1 1 1 1 1 1 1 1	0 0 0 0 0 0 0 0 0 0 0 0 0 0 0 0 0 0 0
Date 9/13 9/21* 9/27* 10/4* 10/11 11/1 11/5* 11/22 11/29 12/6 12/13 12/17 12/27 Totals POSTSI 1/16 1/24	W/L W W W W W W W W W W W W W W W W W W	APOLIS CC Opp. JAX at MIA ar ARZ SEA at TEN SF HOU NE at BAL at HOU TEN DEN at JAX NYJ at BUF	Tkls-S 0-0 8-6 7-6 6-4 3-1 2-2 2-2 3-2 7-7 3-2 1-1 1-0 5-4 56-41 0-0 1-1 3-3	0-0  Sk-YL 0-0 0-0 0-0 0-0 0-0 0-0 0-0 0-0 0-0 0-	0-0  INT-Yds 0-0 0-0 0-0 0-0 0-0 0-0 0-0 0-0 0-0 0-	2 PD 0 0 3 0 2 0 1 0 0 1 0 0 1 0 0 0 10 0 0 0 0	FF 0 0 0 0 0 0 0 0 0 0 0 0 0 0 0 0 0 0	FR 0 0 0 0 0 0 0 0 0 0 0 0 0 0 0 0 0 0 0	N/A  O  TFL N/A	10/7* W   10/22* W   10/22* W   10/28* W   10/28* W   11/4* W   21/2*   11/19* L   21/2* L   21/2* L   21/2* L   21/2* W   21/2* L   21/	11-25   11-2	0-0   0-0	2-27 0-0 2-10 0-0 0-0 0-0 1-31 9-105  INT-Yds 0-0 1-44 0-0 0-0 2-64 0-0 0-0 0-0 0-0 0-0 0-0 0-0 0-0 0-0 0-	1 2 1 0 1 1 1 1 1 1 1 1 1 1 1 1 1 1 1 1	0 0 0 0 0 0 0 0 0 0 0 0 0 0 0 0 0 0 0
Date 9/13 9/21* 9/27* 10/4* 10/11 11/1 11/5* 11/22 11/29 12/6 12/13 12/17 12/27 Totals POSTSI 1/16 1/24	W/L W W W W W W W W W W W W W W W W W W	APOLIS CC Opp. JAX at MIA ar ARZ SEA at TEN SF HOU NE at BAL at HOU TEN DEN at JAX NYJ at BUF	Tkls-S 0-0 8-6 7-6 6-4 3-1 2-2 2-2 3-2 7-7 3-2 1-1 1-0 5-4 56-41 0-0 1-1 3-3	0-0  Sk-YL 0-0 0-0 0-0 0-0 0-0 0-0 0-0 0-0 0-0 0-	0-0  INT-Yds 0-0 0-0 0-0 0-0 0-0 0-0 0-0 0-0 0-0 0-	2 PD 0 0 3 0 2 0 1 0 0 1 0 0 1 0 0 0 10 0 0 0 0	FF 0 0 0 0 0 0 0 0 0 0 0 0 0 0 0 0 0 0	FR 0 0 0 0 0 0 0 0 0 0 0 0 0 0 0 0 0 0 0	N/A  O  TFL N/A	10/7* W   10/22* W   10/22* W   10/28* W   10/28* W   11/4* W   21/2* L   21/2* L   21/2* L   21/2* W   21/2/2* L   21/2* L   21/2/2* L   21	DET 11-1  TAGAR 8-8  TAGAR 8-8  TET 11-1  TET	0-00   0-00	2-27 0-0 2-10 0-0 0-0 0-0 0-0 1-31 9-105 INT-Yds 0-0 1-44 0-0 0-0 0-0 0-0 0-0 0-0 0-0 0-0 0-0	1 2 1 0 1 1 1 1 1 1 1 1 1 1 1 1 1 1 1 1	FFF 2 0 0 0 0 0 0 0 0 0 0 0 0 0 0 0 0 0
Date 9/13 9/21* 9/27* 10/4* 10/11 11/1 11/5* 11/22 11/29 12/6 12/13 12/17 12/27 Totals POSTSI 1/16 1/24	W/L W W W W W W W W W W W W W W W W W W	APOLIS CC Opp. JAX at MIA ar ARZ SEA at TEN SF HOU NE at BAL at HOU TEN DEN at JAX NYJ at BUF	Tkls-S 0-0 8-6 7-6 6-4 3-1 2-2 2-2 3-2 7-7 3-2 1-1 1-0 5-4 56-41 0-0 1-1 3-3	0-0  Sk-YL 0-0 0-0 0-0 0-0 0-0 0-0 0-0 0-0 0-0 0-	0-0  INT-Yds 0-0 0-0 0-0 0-0 0-0 0-0 0-0 0-0 0-0 0-	2 PD 0 0 3 0 2 0 1 0 0 1 0 0 1 0 0 0 10 0 0 0 0	FF 0 0 0 0 0 0 0 0 0 0 0 0 0 0 0 0 0 0	FR 0 0 0 0 0 0 0 0 0 0 0 0 0 0 0 0 0 0 0	N/A  O  TFL N/A	10/7* W   10/22* W   10/22* W   10/28* W   10/28* W   11/4* W   21/2*   11/19* L   21/2* L   21/2* L   21/2* L   21/2* W   21/2* L   21/	11-25   11-2	0-00   0-00	2-27 0-0 2-10 0-0 0-0 0-0 1-31 9-105  INT-Yds 0-0 1-44 0-0 0-0 2-64 0-0 0-0 0-0 0-0 0-0 0-0 0-0 0-0 0-0 0-	1 2 1 0 1 1 1 1 1 1 1 1 1 1 1 1 1 1 1 1	0 0 0 0 0 0 0 0 0 0 0 0 0 0 0 0 0 0 0

<sup>\*</sup>Denotes Game Started





PRO CAREER: Fifth-year defensive end begins his first season with the Bears in 2014, accumulating 64 tackles (46 solo). 3.0 sacks and 1 FF over the course of his career.... Appeared in 30 games (17 starts) in four NFL seasons for the Jacksonville Jaguars (2010-12) and Detroit Lions (2013)... Spent training camp with the Kansas City Chiefs in 2013 before being waived prior to the start of the season.

CAREER TRANSACTIONS: Selected by the Jacksonville Jaguars in the 5th round (153rd overall) of the 2010 NFL Draft... Signed with the Jaguars (7/14/10)... Waived by Jacksonville (6/13/13)... Acquired from waivers by the Kansas City Chiefs (6/14/13)... Waived by Kansas City (8/31/13)... Signed by the Detroit Lions (11/5/13)... Waived by the Lions (11/27/13)... Signed by the Chicago Bears (2/17/14) SIGNED through 2014

2013 SEASON: Appeared in 2 contests for the Detroit Lions with 1 QB hurry... Spent training camp with the Kansas City Chiefs after being waived by Jacksonville in June.

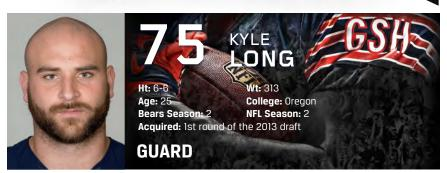
PREVIOUS SEASONS: 2012 - Appeared in 11 games (7 starts) for the Jaquars, recording career-highs in tackles (32; 10 solo), sacks (2.0) and FFs (1). 2011 - Played in 6 games, starting 1 with Jacksonville... Posted 12 tackles (7 solo) and 1 sack (-6.0 yards). 2010 - Played in 11 contests with 9 starts as a rookie in Jacksonville... Registered 20 tackles (17 solo).

COLLEGE: Appeared in 43 games (40 starts) at Murray State (2006-09), recording 211 tackles, 42 QB pressures, 7 FFs, 3 FRs, 5 PBUs, 1 INT, 4 blocked kicks and set school records with 29.0 sacks and 55 TFLs... Started all 11 games as a senior team captain in 2009, finishing with a career-high 65 tackles, 11.0 sacks, 20.5 TFLs and 19 QB pressures... Played in 12 games (10 starts) as a junior in 2008, posting 12.0 sacks, 22.0 TFLs, 11 QB pressures, 3 FRs, 3 FFs and 1 blocked kick... Made 10 starts as a sophomore in 2007, producing 49 tackles, 6 QB pressures, 1 PBUs and 1 blocked kick... Appeared in 10 games (9 starts) as a true freshman in 2006, posting 34 tackles, 2.5 sacks, 2 blocked extra point attempts and added 6 STTs... Majored in journalism at Murray State.

PERSONAL: Prepped at Iola-Scandinavia High School in Iola, WI, where he totaled 14.5 sacks, 134 tackles, 4 FFs and blocked 5 kicks as a senior... Added 31 receptions for 717 yards (23.1 avg.) and 13 TDs as a tight end... Earned all-conference and all-region honors as both a defensive end and tight end... Also lettered for two seasons in basketball.

REGUL	AR SEASON																	
	Tackles Interceptions Fumbles Misc.																	
Year	Team	GP	GS	Tot	S	Α	Sk	Yds	No	Yds	Lg	TD	PD	FF	FR	Yds	TFL	STT
2010	Jacksonville	11	9	20	17	3	0.0	0.0	0	0	-	0	0	0	0	0	0.0	0
2011	Jacksonville	6	1	12	7	5	1.0	6.0	0	0	-	0	0	0	0	0	0.0	0
2012	Jacksonville	11	7	32	22	10	2.0	5.0	0	0	-	0	0	1	0	0	0.0	0
2013	Detroit	2	0	0	0	0	0.0	0.0	0	0	-	0	0	0	0	0	0.0	0
NFL to	tals	30	17	64	46	18	3.0	11.0	0	0	-	0	0	1	0	0	0.0	0
SEASO	ON / CAREER / PL	AYOFF H	IIGHS															
	2013							C	areer					Pla	yoff			
Tackle	es		. None					6	@ CA	R (9/2	5/11).			Nor	ne			
Colon			None					1	ര വ	K (10/5	1/12\			Nor	10			





PRO CAREER: Was named to the Pro Bowl and the PFWA's All-Rookie team after starting all 16 games in his inaugural NFL campaign... First Bears offensive lineman to reach the Pro Bowl since 2006 (R.Brown/O.Kreutz), the first Bears rookie to make the Pro Bowl squad since 2009 (J.Knox) and the first Bears rookie to make the Pro Bowl as a non-specialist since 2000 (B.Urlacher)... Was part of an offensive unit that set franchise records in total net yards and first downs gained in 2013... The 445 points scored by the Bears in 2013 was second only to the '85 Bears... Was part of an offensive line that allowed its lowest sack total (30) since 2008 and its lowest sack percentage (4.9) since 1982... Helped pave the way for Matt Forte's 1,339 rushing yards which was good enough for second in the NFL.

HONORS AND AWARDS: 2013 - Pro Bowl: All-Rookie (PFWA, Gil Brandt & Mel Kiper).

CAREER TRANSACTIONS: Selected by the Chicago Bears in the 1st round of the 2013 NFL Draft... Signed 4-year contract with a 5th year option with the Bears (5/18/13)... SIGNED through 2017

2013 SEASON: Earned his first trip to the Pro Bowl after anchoring the right side of the line with fellow rookie Jordan Mills... Was named to multiple All-Rookie teams (PFWA, Gil Brandt & Mel Kiper)... Started all 16 games to help the Bears offense set numerous franchise marks including total net yards and first downs gained... Helped the offensive line achieve its lowest sack total since 2008 with 30 sacks allowed... Paved the way for the league's second leading rusher, Matt Forte, with 1,339 rushing yards. GAMES PLAYED-STARTED: 16-16

COLLEGE: Played in 11 games at Oregon, starting his final 5 contests at left guard in 2012... He was a left offensive tackle for 11 games in 2011 and a reserve defensive end for 11 other contests in 2010 at Saddleback College... Appeared in 11 games in his lone season with the Oregon Ducks, starting his final 5 contests as a left offensive guard... In 5 games as a starter, he recorded 6 TD-resulting blocks and 36 knockdowns to help the team average of 315.23 yards per game... Was charged with just 1 sack in his 5 games as a starter at Oregon... Ducks gained at least 570 yards in 3 of his 4 regular season starts... Switched to the offensive line his junior season, taking over left tackle duties at Saddleback (Mission Viejo, Cal.) Community College Gauchos... Helped the team average 470.4 yards in total offense per game... Started 7 games and also recorded a solo tackle and attempted 1 pass... In his first season at Saddleback College, appearing in 11 games as a defensive end... Recorded 16 tackles (6 solos) with a 4-yard sack, 2 TFLs of 7 yards and 3 quarterback pressures... Also caused a fumble and deflected 2 passes... Redshirted as a freshman at Florida State after accepting a baseball scholarship from the university.

PERSONAL: Attended St. Anne's-Belfield (Ivv. Va.) High School, playing football for head coach John Blake... Competed as a twoway lineman in football and as a left-handed pitcher and first baseman for the baseball team... Earned All-state honors in both sports as a sophomore, junior and senior... His best season on the gridiron came during his junior campaign, as he recorded 45 tackles and was named to the Division II All-State team as both a defensive and offensive lineman... In his last two seasons, he led the football team to back-to-back state championships... After his senior year, he participated in the U.S. Army All-American Game... In baseball, he was selected in the 23rd round of the 2008 Major League Baseball Draft by the Chicago White Sox, but decided to accept a baseball scholarship to Florida State instead... Brother, Chris, plays defensive end for the St. Louis Rams and father, Howie, was an all-pro defensive end for the Oakland/Los Angeles Raiders and is a member of the NFL Hall of Fame.

## **KYLE LONG'S NFL STATISTICS**

GAMES PLAYED-STARTED - 16-16: 2013 CHI (16-16)





PRO CAREER: A five-time Pro Bowler (2008, 2009, 2011, 2012 and 2013) and 2013 PFWA All-NFC team member who has hauled in 712 receptions for 9.050 yards (12.7 ypc) with 57 touchdowns in eight seasons with the Denver Broncos (2006-09), Miami Dolphins (2010-11) and Chicago Bears (2012-13)... In his first year in Chicago (2012), set franchise single-season records in receptions (118) and receiving yards (1,508)... In two season has recorded 23 touchdown receptions for Chicago which ranks tied for tenth in franchise history... His 712 career receptions are third in the NFL since 2006 and his 9,050 receiving yards are fifth... Only player in the NFL to have over 1,000 yards receiving in each of the last seven years (2007-13)... Five seasons with 100-plus receptions (2007-09 and 2012-13) ranks tied for first in NFL history with Andre Johnson and Wes Welker... First player in NFL history with 100-reception season with two different teams (Denver and Chicago)... One of five players in NFL history with 1,000-receiving yard season with three different teams (Irving Fryar, Tony Martin, Randy Moss and Terrell Owens)... 1,325 receiving yards in 2007 rank fifth in Broncos single-season history and 1,265 in 2008 are seventh... Holds three of Broncos top-five marks for single-season receptions with 104 in 2008 (second), 102 in 2007 (third) and 101 in 2009 (tied for fourth)... 1,214 receiving yards in 2011 rank fifth in Dolphins single-season annals... Owns two of Dolphins top-five single-season receptions marks with 86 in 2010 (tied for second) and 81 in 2009 (fifth)... Set an NFL single-game record with 21 receptions at IND (12/13/09)... Set an NFL record for catches (55) in a five-game period (12/9/07 - 9/14/08)... 32 games of 100 or more receiving yards (10 in Denver, 9 in Miami and 13 in Chicago)... Has had at least one reception in his last 115 consecutive games... Set Pro Bowl record with four touchdowns catches to go along with 176 receiving yards on six receptions, en route to being named Pro Bowl MVP following 2011 season.

HONORS AND AWARDS: 2013 - Pro Bowl: All-NFC (PFWA), 2012 - Pro Bowl: All-Pro (AP & PFW/PFWA), 2011 - Pro Bowl (MVP), 2009 - Pro Bowl; Second-Team All-Pro (Sporting News); AFC Offensive Player of the Week (Week 14). 2008 - Pro Bowl; AFC Offensive Player of the Week (Week 2).

CAREER TRANSACTIONS: Entered NFL as a fourth-round selection (119th overall) by Denver in the 2006 NFL Draft... Resigned by Broncos to 1-year deal (4/13/10)... Traded by Broncos to Dolphins (4/14/10)... Signed 4-year extension with Dolphins (4/14/10)... Traded by Dolphins to Bears (3/13/12)... Signed 3-year extension with Chicago (5/19/14). SIGNED through 2017

2013 SEASON: Named to his third consecutive Pro Bowl after accumulating a career-high 12 touchdowns with Chicago to go along with 100 receptions and 1,295 receiving yards... Placed first in the league with 70 catches for first downs... 12 touchdown catches in a single season are tied for 3rd in franchise annals... 100 catches trail only his 118 receptions (2012) in Bears history... Along with teammates Matt Forte and Alshon Jeffery, became the 7th trio in NFL history to each have over 1,200 yards in a single season... He and Alshon Jeffery became the 2nd pair of Bears receivers to record 1,000 yards in the same season... The 2,716 receiving yards recorded by the two finished tied for second by an NFL duo in 2013 and rank first in franchise history... Six 100-yard receiving games ranks tied for fourth in the Bears record books. GAMES PLAYED-STARTED: 16-16

PREVIOUS SEASONS: 2012 - Set Bears single-season records for receiving yards (1,508) and receptions (118), while being named to fourth career Pro Bowl and first-team All-Pro by Associated Press and Pro Football Weekly/Pro Football Writers Association... Receiving yards and receptions were both career-highs... Added a then career-high 11 touchdown receptions, which rank tied for seventh most in Bears single-season history... Had seven 100-yard receiving games, tied for most in Bears single-season annals with Harlon Hill (1954) and Jeff Graham (1995)... Third in the NFL in receiving yards, tied for second in the league in receptions and tied for fourth in TD catches... First player in franchise history with 150-



plus receiving yards in back-to-back contests (165 in Week 13 vs. SEA and 160 in Week 14 at MIN). 2011 - Led Dolphins with 81 receptions for 1,214 receiving yards (10.0 ypc) with six touchdowns while starting all 16 contests... 81 receptions ranked tied for 10th in NFL and tied for third in AFC... 1,214 receiving yards ranked 10th in the NFL and third in the AFC... Led the team in receptions ten times and in reception yardage 12 times... Posted five 100-yard receiving games... Added a 13-yard run. 2010 - Finished first on the Dolphins in receptions (86) and in receiving yardage (1,014 yards) with three touchdowns... Ranked tied for second in the AFC and tied for sixth in the NFL in receptions and was seventh in the AFC in reception yardage... Posted four 100-yard receiving games... Led the Dolphins in receptions nine times and in receiving yardage eight times... Started 14 games and was inactive twice vs. CLE (12/5) and at OAK (11/28) due to a hamstring injury. 2009 - Tied for third in the NFL with 101 receptions, ranked 14th with 1,120 receiving yards and tied for seventh with 10 touchdown catches... Posted three 100-yard receiving games... Added 39 rushing yards on seven carries... Appeared in 15 games with 13 starts; Inactive vs. KC (1/3). 2008 - Started all 15 games for Denver in which he appeared, finishing third in the NFL in receptions (104) and seventh in receiving yards (1,265) along with six touchdown catches... Posted three 100yard receiving games... Suspended by the NFL for the season opener at OAK (9/8). 2007 - Started all 16 games and finished fifth in the NFL in receptions (102 receptions) and sixth in receiving yards (1,325) with seven touchdown catches...102 receptions marked the third most by a second-year player in NFL history... Posted four 100-yard receiving games... Added career-high 57 rushing yards on five carries. 2006 - Saw action in 15 games including one start, totaling 20 catches for 309 yards (15.5 avg) with two touchdowns... Rushed twice for 12 yards and contributed six special-teams stops... Inactive for the season opener at STL with knee injury.

COLLEGE: Started 21 career games at wide receiver for the University of Central Florida (2002-05) and added seven starts at safety for the school during his junior year... Played 44 career games at UCF, posting 112 receptions for 1,674 yards (14.9 avg.) with 13 touchdowns... Recorded 52 tackles (31 solo), one interception, 0.5 sacks, two pass breakups and one forced fumble defensively as a member of the Golden Knights defense... Led UCF with career highs in receptions (74), receiving yards (1,195, which ranks second in school history) and receiving touchdowns (11) in 13 games (12 starts) as a senior to earn second-team all-Conference USA honors.

PERSONAL: Prepped at Lake Howell High School (Winter Park, FL) where he was an all-state selection and named Seminole County utility player-of-the-year... Accounted for 1,506 yards of total offense as a senior, gaining 1,056 yards through the air and 450 on the ground... Threw 11 touchdowns and also scored four defensively (two interception returns and two fumble returns)... Named MVP of the all-Central Florida game... Lettered in basketball and track three times... Won the Class 3A state triple-jump championship with a jump of 48-feet, six-and-three-quarter inches as a senior... Had another 48-foot jump to win the triple jump at the Golden South track and field event... Started the Brandon Marshall Foundation to educate and advocate for borderline personality disorder (projectborderline.com)... Hosts youth football camps geared to help kids develop individual and team football skills along with life skills... Majored in liberal studies at Central Florida... Married to wife Michi

		BRA	NDO	N MAF	RSHA	LL'S	NF	L STA	TIST	cs			
REGUL	AR SEASON												
Year	Team	GP-GS	Rec	Yds	Avg	Lg	TD	Rush	Yds	Avg	Lg	TD	STT
2006	Denver	15-1	20	309	15.5	71t	2	2	12	6.0	6	0	6
2007	Denver	16-16	102	1,325	13.0	68t	7	5	57	11.4	24	0	0
2008	Denver	15-15	104	1,265	12.2	47	6	2	-4	-2.0	7	0	0
2009	Denver	15-13	101	1,120	11.1	75t	10	7	39	5.6	14	0	0
2010	Miami	14-14	86	1,014	11.8	46	3	2	3	1.5	4	0	0
2011	Miami	16-16	81	1,214	15.0	65t	6	1	13	13.0	13	0	0
2012	Chicago	16-16	118	1,508	12.8	56	11	1	-2	-2.0	-2	0	0
2013	Chicago	16-16	100	1,295	13.0	44	12	0	0	-	-	0	0
Bears	totals	32-32	218	2,803	12.9	20	23	1	-2	-2.0	-2	0	0
NFL To	tals	123-107	712	9,050	12.7	75t	57	20	118	5.9	24	0	6
ΔΠΠΙΤΙ	ONAL STATS: PS	eeinn: Caree	r (O for 1	2 earke f	or 9 vard	le)							

SEASON	/ CARFER	/ PLAYOFF	HIGHS

	2013	Career	Playoff
Receptions	10, at STL (11/24)	21, at IND (12/13/09)	None
Receiving Yards	139, vs. DET (11/10)	200, at IND (12/13/09)	None
Longest Reception	44, vs. DET (11/10)	75t, at WAS (11/15/09)	None
Receiving TDs	2, twice	3, at TEN (11/4/12)	None



BRANDON MARSHALL'S GAME-BY-GAME OFFENSIVE STATS 51-56 Regular Season Starting Record (0-0 Postseason)

2006 0	FNVFR	BRONCOS						2010 1	IIAMI DO	LPHINS					
Date	W/L	Opp.	Rec	Yds	Avg	Long	TD	Date	W/L	Opp.	Rec	Yds	Avg	Long	TD
9/17	W	KC	0	0	-		0	9/12*	W	at BUF	8	53	6.6	13	0
9/24	W	at NE	ō	0	-	-	0	9/19*	W	at MIN	4	71	17.8	46	ō
10/9	W	BAL	0	0	-	-	0	9/26*	L	NYJ	10	166	16.6	40	1
10/15	W	OAK	0	0	-	-	0	10/4*	L	NE	5	50	10.0	19	0
10/22	W	at CLE	2	22	11.0	13	1	10/17*	W	at GB	10	127	12.7	23	0
10/29	L	IND	0	0	-	-	0	10/24*	L	PIT	5	57	11.4	19	0
11/5	w	at PIT	ō	ō	-	-	Ō	10/31*	W	at CIN	5	64	12.8	25	Ō
11/12	W	at OAK	0	0	-	-	0	11/7*	L	at BAL	5	30	6.0	21	0
11/19	Ĺ	SD	1	33	33.0	33	Ō	11/14*	w	TEN	3	34	11.3	16	Ō
11/23	ī	at KC	3	21	7.0	9	0	11/18*	Ĺ	CHI	3	41	13.7	18	ō
12/3	Ĺ	SEA	1	71	71.0	71t	1	12/12*	w	at NYJ	2	16	8.0	10	1
12/10	Ĺ	at SD	2	19	9.5	13	o o	12/19*	Ĺ	BUF	11	106	9.6	16	i
12/17	w	at AR7	5	58	11.6	17	0	12/26*	· i	DET	10	102	10.2	14	o o
12/24*	W	CIN	4	65	16.3	36	0	1/2*	i	at NF	5	97	19.4	35	0
12/31	L	SF	2	20	10.0	19	0	Totals	6-8	OL IVE	86	1,014	11.8	46	3
Totals	1-0	JI .	20	309	15.5	71t	2	Totals	0.0		00	1,014	11.0	40	•
iotais			20	505	10.0	710	-	2011 N	IAMI DO	LPHINS					
2007 DI	ENVER	BRONCOS						Date	W/L	Opp.	Rec	Yds	Avg	Long	TD
Date	W/L	Opp.	Rec	Yds	Ava	Lona	TD	9/12*	Ĺ	NE	7	139	19.9	31	0
9/9*	W	at BUF	5	52	10.4	19	1	9/18*	L	HOU	6	79	13.2	29	1
9/16*	W	OAK	5	82	16.4	22	0	9/25*	L	at CLE	4	43	10.8	15	0
9/23*	Ĺ	1AX	7	133	19.0	49	0	10/2*	Ĺ	at SD	5	52	10.4	14	ō
9/30*	Ĺ	at IND	3	23	7.7	12	1	10/17*	Ĺ	at NYJ	6	109	18.2	46	ō
10/7*	ĩ	SD	7	72	10.3	26	o.	10/23*		DFN	6	61	10.2	16	0
10/21*	W	PIT	6	77	12.8	22	0	10/20*		at NYG	4	55	13.8	20	0
10/29*	ï	GB	3	74	24.7	35	0	11/6*	W	at KC	8	106	13.3	30	1
11/4*	Ĺ	at DET	9	96	10.7	16	0	11/13*	w	WAS	7	98	14.0	26	o
11/11*	W	at KC	6	85	14.2	38	0	11/20*	w	BUF	1	5	5.0	5	0
11/11"	W	TEN	4	56	14.2	36 41t	1	11/24*	I	at DAI	5	103	20.6	39	1
11/25*	L	at CHI	4	97	24.3	68t	1	12/4*	W	OAK	4	60	15.0	38	0
12/2*	L	at OAK	6	67	11.2	32	0	12/11*	L	PHI	4	27	6.8	16t	1
12/9*	W	KC	10	115	11.5	22	2	12/18*	W	at BUF	3	84	28.0	65t	1
12/13*	L	at HOU	11	107	9.7	17	0	12/24*	L	at NE	6	143	23.8	47	1
12/24*	L	at SD	6	75	12.5	27	0	1/1*	W	NYJ	5	50	10.0	19	0
12/30*	W	MIN	10	114	11.4	17	1	Totals	6-10		81	1,214	15.0	65t	6
Totals	7-9		102	1,325	13.0	68t	7	2012.0	HICAGO	DEADC					
anno n	EMVED	PRONCOC									Poo	Vdc	Ava	Long	TD
		BRONCOS	Boo	Vde	Ava	Long	TD	Date	W/L	Орр.	Rec	Yds	Avg	Long	TD
Date	W/L	Opp.	Rec	Yds 166	Avg	Long	TD 1	<b>Date</b> 9/9*	W/L W	Opp. IND	9	119	13.2	24	1
<b>Date</b> 9/14*	W/L W	Opp. SD	18	166	9.2	34	1	<b>Date</b> 9/9* 9/13*	W/L W L	Opp. IND at GB	9	119 24	13.2 12.0	24 14	1 0
<b>Date</b> 9/14* 9/21*	W/L W W	Opp. SD NO	18 6	166 155	9.2 25.8	34 35t	1	9/9* 9/13* 9/23*	W/L W L W	Opp. IND at GB STL	9 2 5	119 24 71	13.2 12.0 14.2	24 14 34	1 0 0
9/14* 9/21* 9/28*	W/L W W L	Opp. SD NO at KC	18 6 7	166 155 77	9.2 25.8 11.0	34 35t 21	1 1	9/9* 9/13* 9/23* 10/1*	W/L W L W	Opp. IND at GB STL at DAL	9 2 5 7	119 24 71 138	13.2 12.0 14.2 19.7	24 14 34 31t	1 0 0 1
9/14* 9/21* 9/28* 10/5*	W/L W W L W	Opp. SD NO at KC TB	18 6 7 3	166 155 77 25	9.2 25.8 11.0 8.3	34 35t 21 13	1 1 1 0	9/9* 9/13* 9/23* 10/1*	W/L W L W W	Opp. IND at GB STL at DAL at JAX	9 2 5 7 12	119 24 71 138 144	13.2 12.0 14.2 19.7 12.0	24 14 34 31t 24t	1 0 0 1
9/14* 9/21* 9/28* 10/5* 10/12*	W/L W W L W	Opp. SD NO at KC TB JAX	18 6 7 3 9	166 155 77 25 98	9.2 25.8 11.0 8.3 10.9	34 35t 21 13 21	1 1 1 0	9/9* 9/13* 9/23* 10/1* 10/22*	W/L W L W W W	Opp. IND at GB STL at DAL at JAX DET	9 2 5 7 12 6	119 24 71 138 144 81	13.2 12.0 14.2 19.7 12.0 13.5	24 14 34 31t 24t 20	1 0 0 1 1
9/14* 9/21* 9/28* 10/5* 10/12* 10/20*	W/L W U L U L	Opp. SD NO at KC TB JAX at NE	18 6 7 3 9	166 155 77 25 98 77	9.2 25.8 11.0 8.3 10.9 12.8	34 35t 21 13 21 20	1 1 1 0 0	9/9* 9/13* 9/23* 10/1* 10/7* 10/22*	W/L W L W W W	Opp. IND at GB STL at DAL at JAX DET CAR	9 2 5 7 12 6	119 24 71 138 144 81 98	13.2 12.0 14.2 19.7 12.0 13.5 10.9	24 14 34 31t 24t 20 18	1 0 0 1 1 1
9/14* 9/21* 9/28* 10/5* 10/12* 10/20* 11/2*	W/L W W L W L L	Opp. SD NO at KC TB JAX at NE MIA	18 6 7 3 9 6 2	166 155 77 25 98 77 27	9.2 25.8 11.0 8.3 10.9 12.8 13.5	34 35t 21 13 21 20 14	1 1 1 0 0	9/9* 9/13* 9/23* 10/1* 10/7* 10/22* 10/28*	W/L W L W W W W	Opp. IND at GB STL at DAL at JAX DET CAR at TEN	9 2 5 7 12 6 9	119 24 71 138 144 81 98 122	13.2 12.0 14.2 19.7 12.0 13.5 10.9 13.6	24 14 34 31t 24t 20 18 39t	1 0 0 1 1 1 0 3
9/14* 9/21* 9/28* 10/5* 10/12* 10/20* 11/2* 11/6*	W/L W L W L L L	Opp. SD NO at KC TB JAX at NE MIA at CLE	18 6 7 3 9 6 2 6	166 155 77 25 98 77 27	9.2 25.8 11.0 8.3 10.9 12.8 13.5 14.8	34 35t 21 13 21 20 14 34	1 1 1 0 0 0	9/9* 9/13* 9/23* 10/1* 10/7* 10/22* 10/28* 11/4*	W/L W L W W W W W	Opp. IND at GB STL at DAL at JAX DET CAR at TEN HOU	9 2 5 7 12 6 9 9	119 24 71 138 144 81 98 122 107	13.2 12.0 14.2 19.7 12.0 13.5 10.9 13.6 13.4	24 14 34 31t 24t 20 18 39t 45	1 0 0 1 1 1 0 3
9/14* 9/21* 9/28* 10/5* 10/12* 10/20* 11/2* 11/6* 11/16*	W/L W W L W L L W	Opp. SD NO at KC TB JAX at NE MIA at CLE at ATL	18 6 7 3 9 6 2 6 6	166 155 77 25 98 77 27 89	9.2 25.8 11.0 8.3 10.9 12.8 13.5 14.8	34 35t 21 13 21 20 14 34 47	1 1 1 0 0 0	9/9* 9/13* 9/23* 10/1* 10/7* 10/22* 10/28* 11/4* 11/11*	W/L W L W W W W W W	Opp. IND at GB STL at DAL at JAX DET CAR at TEN HOU at SF	9 2 5 7 12 6 9 9 8	119 24 71 138 144 81 98 122 107 21	13.2 12.0 14.2 19.7 12.0 13.5 10.9 13.6 13.4 10.5	24 14 34 31t 24t 20 18 39t 45	1 0 0 1 1 1 0 3 0
9/14* 9/21* 9/28* 10/5* 10/12* 10/20* 11/2* 11/6* 11/16* 11/23*	W/L W U U L L U W	Opp. SD NO at KC TB JAX at NE MIA at CLE at ATL OAK	18 6 7 3 9 6 2 6 4	166 155 77 25 98 77 27 89 89	9.2 25.8 11.0 8.3 10.9 12.8 13.5 14.8 21.0	34 35t 21 13 21 20 14 34 47 32	1 1 1 0 0 0 0	9/9* 9/13* 9/23* 9/23* 10/1* 10/7* 10/22* 10/28* 11/4* 11/11* 11/19*	W/L W L W W W W W L W W	Opp. IND at GB STL at DAL at JAX DET CAR at TEN HOU at SF MIN	9 2 5 7 12 6 9 9 8 2	119 24 71 138 144 81 98 122 107 21	13.2 12.0 14.2 19.7 12.0 13.5 10.9 13.6 13.4 10.5 7.7	24 14 34 31t 24t 20 18 39t 45 13t	1 0 0 1 1 0 3 0
9/14* 9/21* 9/28* 10/5* 10/12* 10/20* 11/2* 11/6* 11/16* 11/23* 11/30*	W/L W U U L L L W W W	Opp. SD NO at KC TB JAX at NE MIA at CLE at ATL OAK at NYJ	18 6 7 3 9 6 2 6 4 5	166 155 77 25 98 77 27 89 89 89	9.2 25.8 11.0 8.3 10.9 12.8 13.5 14.8 14.8 21.0	34 35t 21 13 21 20 14 34 47 32 20	1 1 1 0 0 0 0	9/9* 9/13* 9/13* 9/23* 10/1* 10/7* 10/22* 10/28* 11/4* 11/11* 11/19* 11/25*	W/L W L W W W W W L L W L	Opp. IND at GB STL at DAL at JAX DET CAR at TEN HOU at SF MIN SEA	9 2 5 7 12 6 9 9 8 2 12	119 24 71 138 144 81 98 122 107 21 92 165	13.2 12.0 14.2 19.7 12.0 13.5 10.9 13.6 13.4 10.5 7.7 16.5	24 14 34 31t 24t 20 18 39t 45 13t 17 56	1 0 0 1 1 1 0 3 0
9/14* 9/21* 9/28* 10/5* 10/12* 10/20* 11/2* 11/6* 11/16* 11/23* 11/30* 12/7*	W/L W U L W L W W U W W W W	Opp. SD NO at KC TB JAX at NE MIA at CLE at ATL OAK AT NYJ KC	18 6 7 3 9 6 2 6 4 5	166 155 77 25 98 77 27 89 89 89 84 55	9.2 25.8 11.0 8.3 10.9 12.8 13.5 14.8 21.0 11.0 8.3	34 35t 21 13 21 20 14 34 47 32 20 21	1 1 1 0 0 0 0 0 1 0	Date 9/9* 9/13* 9/23* 10/1* 10/7* 10/22* 11/4* 11/11* 11/19* 11/25* 12/2*	W/L W W W W W L L W U L L	Opp. IND at GB STL at DAL at JAX DET CAR at TEN HOU at SF MIN SEA at MIN	9 2 5 7 12 6 9 9 8 2 12 10	119 24 71 138 144 81 98 122 107 21 92 165 160	13.2 12.0 14.2 19.7 12.0 13.5 10.9 13.6 13.4 10.5 7.7 16.5 16.0	24 14 34 31t 24t 20 18 39t 45 13t 17 56 39	1 0 0 1 1 1 0 3 0 1 0
9/14* 9/21* 9/28* 10/5* 10/12* 10/20* 11/2* 11/16* 11/16* 11/23* 11/30* 12/7* 12/14*	W/L W L L L W W W L L W W L	Opp. SD NO at KC TB JAX at NE MIA at CLE at ATL OAK at NYJ KC at CAR	18 6 7 3 9 6 2 6 6 4 5 11 5	166 155 77 25 98 77 27 89 89 89 84 55 91	9.2 25.8 11.0 8.3 10.9 12.8 13.5 14.8 21.0 11.0 8.3 9.6	34 35t 21 13 21 20 14 34 47 32 20 21	1 1 0 0 0 0 0 1 0 0	9/9* 9/13* 9/13* 9/23* 10/1* 10/7* 10/22* 10/28* 11/11* 11/19* 11/25* 12/2* 12/9*	W/L W W W W W U W W U U U U U U U U U U U	Opp. IND at GB STL at DAL at JAX DET CAR at TEN HOU at SF MIN SEA at MIN GB	9 2 5 7 12 6 9 9 8 2 12 10 10 6	119 24 71 138 144 81 98 122 107 21 92 165 160 56	13.2 12.0 14.2 19.7 12.0 13.5 10.9 13.6 13.4 10.5 7.7 16.5 16.0 9.3	24 14 34 31t 24t 20 18 39t 45 13t 17 56 39 15t	1 0 0 1 1 1 0 3 0 1 0 0
9/14* 9/21* 9/28* 10/5* 10/12* 10/20* 11/2* 11/6* 11/16* 11/23* 11/30* 12/7* 12/14* 12/21*	W/L W L L W W L W U L L L W L L L W L L L W L L W L L W R L L L W R L L L R R R R	Opp. SD NO at KC TB JAX at NE MIA at CLE at ATL OAK at NYJ KC at CAR BUF	18 6 7 3 9 6 2 6 4 5 11 5	166 155 77 25 98 77 27 89 89 84 55 91 48	9.2 25.8 11.0 8.3 10.9 12.8 13.5 14.8 21.0 11.0 8.3 9.6 12.9	34 35t 21 13 21 20 14 34 47 32 20 21 19	1 1 1 0 0 0 0 0 1 0 0 0 0 0 0	Date 9/9* 9/13* 9/23* 10/1* 10/7* 10/22* 10/28* 11/4* 11/11* 11/19* 12/2* 12/9* 12/16*	W/L W W W W U L L W W W W U L L W U U U W	Opp. IND at GB STL at DAL at JAX DET CAR at TEN HOU at SF MIN SEA at MIN GB at ARZ	9 2 5 7 12 6 9 9 8 2 12 10 10 6 6	119 24 71 138 144 81 98 122 107 21 92 165 160 56 68	13.2 12.0 14.2 19.7 12.0 13.5 10.9 13.6 13.4 10.5 7.7 16.5 16.0 9.3 11.3	24 14 34 31t 24t 20 18 39t 45 13t 17 56 39 15t 30	1 0 0 1 1 1 0 3 0 1 0 0
9/14* 9/21* 9/28* 10/5* 10/12* 11/2* 11/6* 11/16* 11/23* 11/30* 12/7* 12/14* 12/21*	W/L W L L W W L W L L L L W L L L L W L	Opp. SD NO at KC TB JAX at NE MIA at CLE at ATL OAK at NYJ KC at CAR	18 6 7 3 9 6 2 6 6 4 5 11 5	166 155 77 25 98 77 27 89 89 84 55 91 48 129	9.2 25.8 11.0 8.3 10.9 12.8 13.5 14.8 21.0 11.0 8.3 9.6 12.9	34 35t 21 13 21 20 14 34 47 32 20 21 19 24	1 1 1 0 0 0 0 0 1 0 0 0 0 0 0 0	Date 9/9* 9/13* 9/23* 10/1* 10/7* 10/22* 10/28* 11/4* 11/19* 11/25* 12/2* 12/9* 12/16* 12/23* 12/30*	W/L W W W W W L L W U W W W W W W W W W W	Opp. IND at GB STL at DAL at JAX DET CAR at TEN HOU at SF MIN SEA at MIN GB	9 2 5 7 12 6 9 9 8 2 10 10 6 6 5	119 24 71 138 144 81 98 122 107 21 92 165 160 56 68 42	13.2 12.0 14.2 19.7 12.0 13.5 10.9 13.6 13.4 10.5 7.7 16.5 16.0 9.3 11.3 8.4	24 14 34 31t 24t 20 18 39t 45 13t 17 56 39 15t 30 19	1 0 0 1 1 1 0 3 0 1 0 0
9/14* 9/21* 9/28* 10/5* 10/12* 10/20* 11/2* 11/6* 11/16* 11/23* 11/30* 12/7* 12/14* 12/21*	W/L W L L W W L W U L L L W L L L W L L L W L L W L L W R L L L W W L L L L	Opp. SD NO at KC TB JAX at NE MIA at CLE at ATL OAK at NYJ KC at CAR BUF	18 6 7 3 9 6 2 6 4 5 11 5	166 155 77 25 98 77 27 89 89 84 55 91 48	9.2 25.8 11.0 8.3 10.9 12.8 13.5 14.8 21.0 11.0 8.3 9.6 12.9	34 35t 21 13 21 20 14 34 47 32 20 21 19	1 1 1 0 0 0 0 0 1 0 0 0 0 0 0	Date 9/9* 9/13* 9/23* 10/1* 10/7* 10/22* 10/28* 11/4* 11/11* 11/19* 12/2* 12/9* 12/16*	W/L W W W W U L L W W W W U L L W U U U W	Opp. IND at GB STL at DAL at JAX DET CAR at TEN HOU at SF MIN SEA at MIN GB at ARZ	9 2 5 7 12 6 9 9 8 2 12 10 10 6 6	119 24 71 138 144 81 98 122 107 21 92 165 160 56 68	13.2 12.0 14.2 19.7 12.0 13.5 10.9 13.6 13.4 10.5 7.7 16.5 16.0 9.3 11.3	24 14 34 31t 24t 20 18 39t 45 13t 17 56 39 15t 30	1 0 0 1 1 1 0 3 0 1 0 0
9/14* 9/21* 9/28* 10/5* 10/12* 10/20* 11/2* 11/6* 11/16* 11/23* 11/30* 12/7* 12/14* 12/21* Totals	W/L W L U L U W W U L U W T-8	Opp. SD NO at KC TB JAX at NE MIA at CLE at ATL OAK at NYJ KC at CAR BUF at SD	18 6 7 3 9 6 2 6 6 4 5 11 5	166 155 77 25 98 77 27 89 89 84 55 91 48 129	9.2 25.8 11.0 8.3 10.9 12.8 13.5 14.8 21.0 11.0 8.3 9.6 12.9	34 35t 21 13 21 20 14 34 47 32 20 21 19 24	1 1 1 0 0 0 0 0 1 0 0 0 0 0 0 0	Date 9/9* 9/13* 9/23* 10/1* 10/7* 10/22* 10/28* 11/4* 11/11* 11/25* 12/2* 12/9* 12/16* 12/23* 12/30*	W/L W U W W W W U L L W L L U T0-6	Opp. IND at GB STL at DAL at JAX DET CAR at TEN HOU at SF MIN SEA at MIN GB at ARZ at DET	9 2 5 7 12 6 9 9 8 2 10 10 6 6 5	119 24 71 138 144 81 98 122 107 21 92 165 160 56 68 42	13.2 12.0 14.2 19.7 12.0 13.5 10.9 13.6 13.4 10.5 7.7 16.5 16.0 9.3 11.3 8.4	24 14 34 31t 24t 20 18 39t 45 13t 17 56 39 15t 30 19	1 0 0 1 1 1 0 3 0 1 0 0
9/14* 9/21* 9/28* 10/5* 10/12* 10/20* 11/6* 11/6* 11/33* 11/30* 12/14* 12/21* 12/28* Totals	W/L W L L W W L W W L T-8	Opp. SD NO at KC TB JAX at NE MIA at CLE at ATL OAK at NYJ KC at CAR BUF at SD	18 6 7 3 9 6 2 6 4 5 11 5 10 6 <b>104</b>	166 155 77 25 98 77 27 89 89 84 55 91 48 129 55 1,265	9.2 25.8 11.0 8.3 10.9 12.8 13.5 14.8 21.0 11.0 8.3 9.6 12.9 9.2	34 35t 21 32 20 14 34 47 32 20 21 19 24 17	1 1 1 0 0 0 0 0 1 1 0 0 0 0 0 0 0 0 0 0	Date 9/9* 9/13* 9/23* 10/1* 10/7* 10/22* 10/28* 11/4* 11/11* 11/19* 11/25* 12/2* 12/93* 12/30* Totals	W/L W U W W W W L L U W U L L U W T0-6	Opp. IND at GB STL at DAL at JAX DET CAR at TEN HOU at SF MIN GB at ARZ at DET	9 2 5 7 12 6 9 9 8 2 12 10 10 6 6 5 <b>118</b>	119 24 71 138 144 81 98 122 107 21 92 165 160 56 68 42 1,508	13.2 12.0 14.2 19.7 12.0 13.5 10.9 13.6 13.4 10.5 16.0 9.3 11.3 8.4 12.8	24 14 34 31t 24t 20 18 39t 45 13t 17 56 39 15t 30 19 56	1 0 0 1 1 1 0 3 0 1 0 0 1 1 1 0 0 1 1 1 0 0 1
9/14* 9/21* 9/21* 10/5* 10/12* 11/2* 11/6* 11/16* 11/30* 12/14* 12/21* 12/28* Totals	W/L W L L W W L W T T S W W U U U U U U U U U U U U U U U U U	Opp. SD NO at KC TB JAX at NE MIA at CLE at ATL OAK at NYJ KC at CAR BUF at SD BRONCOS Opp.	18 6 7 3 9 6 2 6 6 4 5 11 5 10 6 <b>104</b>	166 155 77 25 98 77 27 89 89 84 55 91 48 129 55 <b>1,265</b>	9.2 25.8 11.0 8.3 10.9 12.8 13.5 14.8 21.0 11.0 8.3 9.6 12.9 9.2 12.2	34 35t 21 13 20 14 34 47 32 20 21 19 24 17 47	1 1 1 0 0 0 0 0 0 0 0 0 0 0 0 0 0 0 0 0	9/9** 9/13* 9/23* 9/13* 9/23* 10/1** 10/7* 10/22* 10/28* 11/4* 11/11* 11/125* 12/2* 12/9* 12/16* 12/30* Totals 2013 C Date	W/L W U W W W U L L W U U U U U U U U U U	Opp. IND at GB STL at DAL at JAX DET CAR at TEN HOU at SF MIN GB at ANZ at DET BEARS Opp.	9 2 5 7 12 6 9 9 8 2 12 10 10 6 6 5 118	119 24 71 138 144 81 98 122 107 21 92 165 160 56 68 42 1,508	13.2 12.0 14.2 19.7 12.0 13.5 10.9 13.6 13.4 10.5 7.7 16.5 16.0 9.3 11.3 8.4 12.8	24 14 34 31t 24t 20 18 39t 45 13t 17 56 39 15t 30 19 56	1 0 0 1 1 1 0 3 0 0 1 0 0 1 1 1 0 0
9/14* 9/21* 9/28* 10/5* 10/12* 10/20* 11/2* 11/6* 11/23* 12/7* 12/14* 12/218*  Totals  2009 Diate 9/13	W/L W L L W W L W W L L T-8	Opp. SD NO at KC TB JAX at NE MIA at CLE at ATL OAK at NYJ KC at CAR BUF at SD  BRONCOS Opp. at CIN	18 6 7 3 9 6 2 6 6 4 5 10 6 104	166 155 77 25 98 77 27 89 89 84 55 91 48 129 55 1,265	9.2 25.8 11.0 8.3 10.9 12.8 13.5 14.8 21.0 11.0 8.3 9.6 12.9 9.2 12.2	34 35t 21 13 20 14 34 47 32 20 21 19 24 17 47	1 1 1 0 0 0 0 0 0 0 0 0 0 0 0 0 0 0 0 0	Date 9/9* 9/13* 9/23* 9/23* 10/1* 10/7* 10/22* 10/28* 11/4* 11/11* 11/19* 12/29* 12/29* 12/30* Totals 2013 C Date 9/8/*	W/L W U W W W W L L U W L U W T0-6	Opp. IND at GB STL at DAL at JAX DET CAR at TEN HOU at SF MIN SEA at MIN GB at ARZ at DET	9 2 5 7 12 6 9 9 8 2 12 10 10 6 6 5 <b>118</b>	119 24 71 138 144 81 98 122 107 21 92 165 160 56 42 1,508	13.2 12.0 14.2 19.7 12.0 13.5 10.9 13.6 13.4 10.5 7.7 16.5 16.0 9.3 11.3 8.4 12.8	24 14 34 31t 24t 20 18 39t 45 13t 17 56 39 15t 30 19 56	1 0 0 1 1 1 0 3 0 1 0 0 1 1 1 0 0 1 1 1 0 0 1 1 1 0 0 1
9/14* 9/21* 9/28* 10/5* 10/12* 11/16* 11/16* 11/130* 12/17* 12/128* Totals  2009 Di Date 9/13 9/20*	W/L W U L U W W L U W W L L U W W U U W W U U W W W U U W W W W	Opp. SD NO at KC TB JAX at NE MIA at CLE at ATL OAK at NY KC at CAR BUF at SD  BRONCOS Opp. at CIN CLE	18 6 7 3 9 6 2 6 6 4 5 10 6 104 Rec 4 3	166 155 77 25 98 77 27 89 89 84 55 91 48 129 55 55 51,265	9.2 25.8 11.0 8.3 10.9 12.8 13.5 14.8 21.0 11.0 8.3 9.6 12.9 9.2 12.2 Avg 6.8 11.3	34 35t 21 13 20 14 34 47 32 20 21 19 24 17 47	1 1 1 0 0 0 0 0 0 0 0 0 0 0 0 0 0 0 0 0	9/9** 9/13* 9/23* 9/23* 10/1** 10/7* 10/22* 10/28* 11/4* 11/19* 11/26* 12/28* 12/30* 7talsia Date 9/8* 9/15*	W/L W W W W W U L L W 10-6 HICAGO W/L W W	Opp. IND at GB STL at DAL at JAX DET CAR at TEN HOU at SF MIN SEA at MIN GB at ARZ at DET  BEARS Opp. CIN MIN	9 2 5 7 12 6 9 9 8 2 12 10 10 6 5 118 <b>Rec</b> 8 7	119 24 71 138 144 81 98 122 107 21 92 165 160 56 68 42 1,508	13.2 12.0 14.2 19.7 12.0 13.5 10.9 13.4 10.5 7.7 16.5 16.0 9.3 11.3 8.4 12.8	24 14 34 31t 24t 20 18 39t 45 13t 17 56 39 15t 30 19 56  Long 38 34t	1 0 0 1 1 1 0 3 0 0 1 1 0 0 1 1 1 0 1 1 0 1 1 1 0 1
9/14* 9/21* 9/28* 10/5* 10/12* 11/6* 11/16* 11/16* 11/13* 12/14* 12/21* 12/28* Totals  2009 Di Date 9/13 9/20*	W/L W W L L W W L W W L L U W W W W W W W	Opp. SD NO at KC TB JAX at NE MIA at CLE at ATL OAK at NYJ KC at CAR BUF at SD  BRONCOS Opp. at CIN CLE at OAK	18 6 7 3 9 6 2 6 6 4 5 10 6 104 Rec 4 3 5	166 155 77 25 98 77 27 89 89 84 55 91 48 129 55 <b>1,265</b> <b>Yds</b> 27 34	9.2 25.8 11.0 8.3 10.9 12.8 14.8 21.0 11.0 8.3 9.6 12.9 9.2 12.2 Avg 6.8 11.3 13.4	34 35t 21 13 21 20 14 34 47 32 20 21 19 24 17 47	1 1 1 1 0 0 0 0 0 0 0 0 0 0 0 0 0 0 0 0	Date 9/9* 9/13* 9/23* 9/23* 10/1* 10/7* 10/22* 10/28* 11/4* 11/11* 11/19* 12/2* 12/2* 12/16* 12/23* 12/30* Totals 2013 C	W/L W W W W W W L L W W 10-6 W/L W W W W W W W W W W W W W W W W W W	Opp. IND at GB STL at DAL at JAX DET CAR HOU at SF MIN SEA at MIN GB at ARZ at DET BEARS Opp. CIN MIN MIN MIN MIN MIN BEARS Opp. CIN MIN At PIT	9 2 5 7 12 6 9 9 8 2 12 10 10 6 6 5 5 118 Rec 8 7 5	119 24 71 138 144 81 98 122 107 21 92 165 160 56 68 42 <b>1,508</b> <b>Yds</b> 104 113 52	13.2 12.0 14.2 19.7 12.0 13.6 13.4 10.5 7.7 16.5 16.0 9.3 11.3 8.4 12.8	24 14 34 31t 24t 20 18 39t 45 13t 17 56 39 15t 30 19 56  Long 38 34t 41	1 0 0 1 1 1 0 3 0 0 1 1 0 0 1 1 1 0 1 1 1 1
9/14* 9/21* 9/28* 10/5* 10/12* 11/6* 11/6* 11/13* 11/30* 12/14* 12/21* <b>Totals</b> 2009 Di Date 9/13 9/20* 9/12*	W/L W U L W W L W W L U W W L U W W W U U W W W W	Opp. SD NO at KC TB JAX at NE MIA at CLE at ATL OAK at NYJ KC at CAR BUF at SD Opp. at CDK CLE at OAK DAL	18 6 7 7 3 3 9 6 2 2 6 6 6 4 5 5 10 0 6 104 Rec 4 3 3 5 4	166 155 77 25 98 77 27 89 89 84 55 91 48 129 55 <b>1,265</b> <b>Yds</b> 27 34 67 91	9.2 25.8 11.0 8.3 10.9 12.8 13.5 14.8 21.0 11.0 8.3 9.6 12.9 9.2 <b>12.2</b> <b>Avg</b> 6.8 11.3 13.4 22.8	34 35t 21 20 14 34 47 32 20 21 19 24 17 47 Long 9 25 23 51t	1 1 1 0 0 0 0 0 1 0 0 0 0 0 0 0 0 0 0 0	Date 9/9** 9/13* 9/23* 9/23* 10/1** 10/7* 10/22* 11/4* 11/13* 11/25* 12/26* 12/26* 12/16* 2013 C Date 9/8* 9/15* 9/12*	W/L W W W W W U L L W W 10-6	Opp. IND at GB STL at DAL at JAX DET CAR at TEN HOU at SEA at MIN GB at ARZ at DET BEARS Opp. CIN MIN at PIT at DET	9 2 5 7 12 6 9 9 8 2 12 10 10 6 6 5 118 Rec 8 7 5 7	119 24 71 138 144 81 98 122 107 21 92 165 160 56 68 42 1,508	13.2 12.0 14.2 19.7 12.5 10.9 13.6 10.5 7.7 16.5 16.0 9.3 11.3 8.4 12.8 Avg 13.0 16.1 10.4	24 14 34 31t 24t 20 18 39t 45 13t 17 56 39 15t 30 19 56  Long 38 34t 41 24	1 0 0 1 1 1 0 3 0 1 0 0 1 1 0 1 1 1 1 0 0 1 1 1 1
Date 9/14* 9/28* 10/52* 10/12* 11/6* 11/23* 11/30* 12/28* Totals 2009 Diate 9/13 9/20* 9/27 10/4*	W/L W U U U U U U U U U U U U U U U U U U	Opp. SD NO at KC TB JAX at NE MIA at CLE at ATL OAK at NYJ KC at CAR BUF at SD  BRONCOS Opp. at CIN CLE at OAK DAL NE	18 6 6 7 7 3 9 9 6 2 2 6 6 6 4 4 5 5 11 1 5 100 6 104 Recc 4 3 3 5 4 4 8 8	166 155 77 25 98 77 27 89 89 84 55 91 48 129 55 <b>1,265</b> <b>Yds</b> 27 34 67	9.2 25.8 11.0 8.3 10.9 12.8 13.5 14.8 21.0 11.0 8.3 9.6 12.9 9.2 12.2 <b>Avg</b> 6.8 11.3 13.4 22.8	34 35t 21 13 21 20 14 34 47 32 20 21 19 24 17 47 Long 9 25 23 51t	1 1 1 0 0 0 0 0 0 1 0 0 0 0 0 0 0 0 0 0	Date 9/9* 9/13* 9/23* 9/23* 10/1* 10/7* 10/22* 10/28* 11/4* 11/19* 11/25* 12/2* 12/16* 12/30* Totals  2013 C  Date 9/8* 9/15* 9/15* 9/15* 9/15* 9/15* 10/6*	W/L W W W W W W W U L U W U U U U U U U U	Opp. IND at GB STL at DAL at JAX DET CAR at TEN HOU at SF MIN SEA at MIN GB at ARZ at DET  BEARS Opp. CIN MIN at PIT at DET NO	9 2 2 5 7 7 12 6 6 9 9 8 2 2 12 10 10 6 6 5 <b>118 Rec</b> 8 7 7 5 7 4	119 24 17 11 138 144 81 198 122 107 21 155 160 68 42 1,508 104 113 52 79 30	13.2 12.0 14.2 19.7 12.0 13.5 10.9 13.6 13.4 10.5 7.7 16.5 16.0 9.3 11.3 8.4 12.8	24 14 34 31t 24t 20 18 39t 45 13t 17 56 39 15t 30 19 56  Long 38 34t 41 24 41 24	1 0 0 1 1 1 0 3 0 0 0 1 1 1 0 0 1 1 1 1
9/14* 9/21* 9/28* 10/5* 10/12* 11/6* 11/6* 11/13* 11/30* 12/14* 12/21* Totals  2009 Di Date 9/13 9/20* 9/27 10/14* 10/11*	W/L W U L U U U W W L L U W W U U W W W W	Opp. SD NO at KC TB JAX at NE MIA at CLE at ATL OAK at NYJ KC at CAR BUF at SD BRONCOS Opp. at CIN CLE at OAK DAL NE DAL NE DAL NE at SD	18 6 6 7 7 3 3 9 6 6 2 2 6 6 6 4 4 5 10 10 4 10 4 4 3 3 5 5 4 4 8 8 5	166 155 77 25 98 77 27 89 89 84 55 91 48 129 55 1,265 <b>Yds</b> 27 34 67 91 64	9.2 25.8 11.0 8.3 10.9 12.8 13.5 14.8 21.0 11.0 8.3 9.6 12.9 9.2 12.2 <b>Avg</b> 6.8 11.3 13.4 22.8 8 9.8	34 35t 21 13 21 20 14 34 47 32 20 21 19 24 17 47  Long 9 25 23 51t 13 15	1 1 1 0 0 0 0 0 0 1 0 0 0 0 0 0 0 0 0 0	Date 9/9** 9/13* 9/23* 9/23* 10/1** 10/7* 10/22* 10/28* 11/4* 11/11* 11/19* 12/25* 12/26* 12/16* 2013 C Date 9/8* 9/15* 9/15* 9/22*	W/L W W W W W W U L U U U U U U U U U U U	Opp. IND at GB STL at JAX DET CAR at TEN HOU at SEA at MIN GB at AT DET CIN MIN BEARS Opp. CIN MIN AT PIT at DET NO NYG	9 2 2 5 7 7 12 6 6 9 9 8 8 2 12 10 10 6 6 5 <b>118 Rec</b> 8 7 7 5 7 4 9 9	119 24 71 138 144 81 198 122 107 21 155 160 56 68 42 1,508 104 113 52 79 30 087	13.2 12.0 14.2 19.7 12.0 13.5 10.9 13.6 10.5 7.7 16.5 16.0 9.3 11.3 8.4 12.8 Avg 13.0 16.1 10.4 11.3 7.5 9.7	24 14 34 31t 24t 20 18 39t 45 13t 17 56 39 15t 30 19 56  Long 38 34t 41 24 12 20	1 0 0 0 1 1 0 0 0 1 1 0 0 1 1 1 1 0 0 0 1 1 1 0 0 0 1 1 1 1 2 2
Date 9/14* 9/28* 10/5* 10/12* 11/6* 11/23* 11/27* 12/14* 12/28* Totals 2009 Diate 9/13 9/20* 9/27* 10/11* 10/11* 11/15*	W/L W U U U U U U W U U U V W U U U V W W W W	Opp. SD NO at KC TB JAX at NE MIA at CLE at ATL OAK at NY KC at CAR BUF at SD  BRONCOS Opp. at CIN CLE at OAK DAL NE at SD	18 6 6 7 7 3 9 6 6 2 2 6 6 6 4 4 5 5 10 6 6 104 Recc 4 3 3 5 4 4 8 8 5 5 4	166 155 77 25 98 77 27 89 89 89 84 55 91 129 55 1,265 1,265	9,2 25,8 11,0 8,3 10,9 12,8 13,5 14,8 21,0 8,3 9,6 12,9 9,2 12,2 <b>Avg</b> 6,8 11,3 13,4 22,8 8 9,8	34 35t 21 13 20 14 34 47 32 20 21 19 24 17 47  Long 9 25 23 51t 13 15 9	1 1 1 0 0 0 0 0 0 0 0 0 0 0 0 0 0 0 0 0	9/9** 9/13* 9/23* 9/23* 10/1** 10/7* 10/22* 10/28* 11/4* 11/19* 11/26* 12/28* 12/30* 7otals Date 9/8* 9/15* 9/12* 9/10* 10/10*	W/L W W W W W W U L U W 10-6 W/L W W U L L W U 10-6 W/L W W W U L L W W U L L W U L L W W U L L W W U L L W W L L L W W L L L W W L L L W W L L L W W L L L W W L L L W W L L L W W L L L W W L L L W W L L L W W L L L W W L L L W W L L L W W L L L W W W L L L W W W L L L W W W L L L W W W W L L L W W W W L L L W W W W W L L L W W W W L L L W W W W L L L W W W W L L L W W W W L L L W W W W W L L L W W W W L L L W W W W W L L L W W W W W L L L W W W W L L L W W W W L L L W W W W L L L W W W W L L L W W W W L L L W W W W L L L W W W L L L W W L L W W L L W W L L W W L L W W L L W W L L W W L L W W L L W W L L W W L L W W L L W W L L W W L L W W L L W W L L W W L L W W L L W W L W W L L W W W L L W W W L L W W W L L W W W W L L W W W W L L W W W W L L W W W W L L W W W W W L L W W W W W L L W W W W W W L L W W W W W L L W	Opp. IND at GB STL at DAL at JAX DET CAR at TEN HOU at SF MIN SEA at MIN GB at ARZ at DET  BEARS Opp. CIN MIN at PIT at DET NO NYG	9 2 2 5 5 7 7 12 6 6 9 9 8 2 2 12 10 0 6 6 5 5 118 8 7 7 5 7 4 4 9 9 6	119 24 481 138 1444 81 98 122 1077 21 92 165 56 68 42 1,508 104 113 52 79 30 87 75	13.2 12.0 14.2 19.7 12.0 13.5 10.9 13.6 13.4 10.5 7.7 16.5 16.0 9.3 11.3 8.4 12.8 Avg 13.0 16.1 10.4 11.3 7.5 9.7 12.5	24 14 34 31t 24t 20 18 39t 45 13t 17 56 39 15t 30 19 56  Long 38 34t 41 12 20 28	1 0 0 1 1 1 0 0 1 1 1 1 0 0 1 1 1 1 2 0 0 0 1 2 0 0
Date 9/14* 9/28* 10/52* 10/12* 10/12* 11/6* 11/6* 11/6* 12/14* 12/21* 12/28* Totals 2009 Diate 9/13 9/20* 10/14* 10/19* 11/1*	W/L W U L W U U W W U U W W W W W U U T-8	Opp. SD NO at KC TB JAX at NE MIA at CLE at ATL OAK at NYJ KC at CAR BUF at SD  BRONCOS Opp. at CIN CLE at OAK DAL NE at SD at BAL PIT	18 66 7 7 3 3 9 66 2 2 66 66 4 4 5 5 10 6 6 10 4 3 5 5 4 8 8 5 5 4 11 11	166 155 77 25 98 77 27 89 84 55 91 48 129 55 1,265 Yds 27 34 67 91 64 49 24	9,2 25,8 11,0 8,3 10,9 12,8 13,5 14,8 21,0 11,0 11,0 9,6 12,9 9,2 12,2 <b>Avg</b> 6,8 11,3 13,4 22,8 9,8 6	34 35t 13 21 13 20 14 34 47 32 20 21 19 24 17 47  Long 9 25 23 51t 13 15 9 18	1 1 1 0 0 0 0 0 0 0 0 0 0 0 0 0 0 0 0 0	Date 9/9** 9/13* 9/23* 10/1** 10/7* 10/22* 10/28* 11/4* 11/11* 11/19* 12/2* 12/9* 12/16* 12/23* 12/30* Totals 2013 C Date 9/8* 9/15* 9/22* 9/29* 10/6* 10/10*	W/L W W W W W U L L W W 10-6 W/L W W U L W W W W U U U W W W W W W W W	Opp. IND at GB STL at DAL at JAX DET CAR at TEN HOU at SF MIN GB at ARZ at DET BEARS Opp. CIN MIN MIN MIN MIN MIN MIN MIN MIN MIN M	9 2 2 5 5 7 7 12 6 6 9 9 8 8 2 12 10 10 6 6 5 118    Rec	119 24 481 138 1444 81 192 165 66 68 42 1,508 104 113 52 79 30 87 75 157 107	13.2 12.0 14.2 19.7 12.0 13.5 10.9 13.6 10.5 7.7 16.5 16.0 9.3 11.3 8.4 12.8 Avg 13.0 16.1 10.4 10.5 5 9.7 12.8	24 14 31t 24t 18 39t 45 13t 17 56 39 15t 19 56 Long 38 34t 41 24 20 28 23t 23t 24t 14t 15t 15t 15t 15t 15t 15t 15t 15t 15t 15	1 0 0 1 1 1 0 0 1 1 1 0 0 1 1 1 0 0 1 1 2 0 0 1 1 1
Date 9/13* 9/20* 10/19* 10/19* 10/19* 11/2* 11/2* 11/2* 11/2* 11/2* 12/21* 12/21* 12/28* 7 totals 9/10* 10/19* 10/19* 10/19* 10/19* 11/	W/L W U L U W U L W W U L U W W W U L U W W U L L L L	Opp. SD NO at KC TB JAX At NE MIA at CLE at ATL OAK at NY KC at CAR BUF at SD OPp. at CIN CLE at OAK DAL NE at SD	18 66 7 7 3 3 9 6 6 6 4 4 5 11 1 5 10 0 6 10 4 8 8 5 5 4 4 11 1 5 5	166 155 77 77 25 98 89 89 89 44 55 91 1,265 27 34 48 129 64 47 91 64 49 24 112 134	9,2 25,8 11,0 8,3 10,9 12,8 13,5 14,8 21,0 11,0 8,3 9,6 12,9 9,2 12,2 12,2 Avg 6,8 11,3 13,4 22,8 8 9,8 6 10,9 10,9 10,9 10,9 10,9 10,9 10,9 10,9	34 35t 21 13 21 20 14 47 32 20 21 19 24 17 47  Long 9 25 23 51t 13 15 9 18 8 75t	1 1 1 0 0 0 0 0 0 0 0 0 0 0 0 0 0 0 0 0	9/9** 9/13* 9/23* 9/23* 10/1** 10/7* 10/22* 11/4* 11/19* 11/25* 12/26* 12/26* 12/26* 12/16* 2013 C Date 9/8** 9/15* 9/15* 9/15* 10/10* 10/10*	W/L W W W W W W U L L W W 10-6 W/L W W L L W W U L L W W U L U W W U U U U	Opp. IND at GB STL at DAL at JAX DET CAR at TEN HOU at SF MIN SEA at MIN GB at ARZ at DET CIN MIN at PIT NO NYG at WAS at WAS at GB DET	9 2 5 5 7 7 12 6 6 9 9 8 2 2 12 10 6 6 6 5 118 8 7 7 4 4 9 6 6 7 7 7	119 244 81 138 1444 81 198 122 1077 21 165 66 88 42 1,508 104 113 30 0 87 75 107 139	13.2 12.0 14.2 19.7 12.0 13.5 10.9 13.6 13.4 10.5 16.5 16.0 9.3 11.3 8.4 12.8 Avg 13.0 16.1 10.4 11.3 7.5 9.7 7 12.5 15.5 16.5	24 14 31 24 18 20 18 391 45 131 17 56 39 19 56 Long 38 341 41 24 12 0 28 23 44	1 0 0 0 1 1 1 0 0 0 1 1 1 1 0 0 0 1 1 1 1 1 0 0 0 1 1 2 0 0 1 1 2 2 0 1 1 2 2
Date 9/14* 9/14* 9/21* 9/28* 10/5* 10/20* 11/2* 11/6* 11/2* 11/6* 11/27* 12/14* 12/21* Totals 9/20* 10/4* 10/11* 10/11* 11/92* 11/93* 1	W/L W U L W U L W W U L U W W W W W U L L U 7-8	Opp. SD NO at KC TB JAX at NE MIA at CLE at ATIL OAK at NYJ KC at CAR BUF at SD BRONCOS Opp. at CIN CLE at OAK DAL NE at SD SD AT SD	18 66 7 7 3 3 9 9 66 2 2 6 6 6 4 4 5 5 100 6 104 11 5 5 100 4 8 8 5 5 4 4 11 1 5 5 3 3	166 155 77 725 98 89 84 455 91 48 129 27 34 467 91 64 49 24 112 134 26	9.2 25.8 11.0 8.3 10.9 12.8 13.5 14.8 21.0 8.3 9.6 12.9 9.2 12.2 12.2 13.4 22.8 9.8 6 10.2 26.8 8.7	34 35t 21 13 21 20 14 34 47 32 20 21 19 24 17 47  Long 9 5 23 51t 13 15 9 18 75t 22	1 1 1 0 0 0 0 0 0 0 0 0 0 0 0 0 0 0 0 0	Date 9/9* 9/13* 9/23* 9/23* 10/1* 10/7* 10/22* 10/28* 11/4* 11/11* 11/19* 12/2* 12/16* 12/23* 12/30* Totals 2013 C Date 9/8* 9/15* 9/22* 9/29* 10/16* 10/16*	W/L W W W W W W W W U L L W W W HICAGO W/L W W U L U W W W W W W W W W W W W W W	Opp. IND at GB STL at DAL at JAX DET CAR at TEN HOU at SF MIN SEA at MIN GB at ARZ at DET CIN MIN MIN MIN MIN MIN MIN MIN MIN MIN M	9 2 2 5 7 7 12 6 6 9 9 8 8 2 2 12 110 10 6 6 6 5 7 7 4 4 9 9 6 6 7 7 7 4 4	119 244 71 138 144 81 82 122 107 21 165 160 566 82 42 1,508 152 79 30 87 75 107 139 42	13.2 12.0 14.2 19.7 12.0 13.5 10.9 13.6 13.4 10.5 7.7 16.5 16.0 9.3 11.3 8.4 12.8 13.0 16.1 10.4 11.3 7.5 9.7 12.5 15.9 10.9	24 14 31 20 18 39 45 13 17 56 39 15 30 19 56 Long 38 44 41 12 20 22 23 44 41 12 44 12 44 41 41 41 41 41 41 41 41 41 41 41 41	1 0 0 0 1 1 1 0 0 0 1 1 1 0 0 1 1 1 1 0 0 1 1 2 0 0 0 1 1 2 0 0 0 1 1 2 0 0 0 0
Date 9/12* 9/12* 9/12* 10/5* 10/5* 10/5* 10/5* 10/5* 10/5* 10/5* 10/5* 11/2* 11/6* 11/23* 11/30* 11/21* 12/12* 12/12* 12/12* 12/12* 12/12* 12/12* 10/13* 10/10* 11/15* 11/12* 11/	W/L W L L W L W L L W W L L W W L L L W W L L L W W L L W	Opp. SD NO at KC TB JAX at NE MIA at CLE at ATL OAK at NY KC at CAR BUF at SD  BRONCOS Opp. at CIN CLE at OAK DAL NE at SD at BAL PIT at WAS SD NYG	18 66 7 7 3 9 9 6 6 6 4 4 5 110 6 6 104    Rec 4 4 3 3 5 4 4 8 8 5 5 4 111 5 3 3 6 6	1866 1555 98 777 227 89 89 84 48 129 55 51 565 1,265 1,265 1,265 1,265	9:2 25.8 11.0 8.3 10.9 12.8 13.5 14.8 14.8 21.0 12.9 9.2 12.2 22.2 Avg 6.8 11.3 4 22.8 8 9.8 6 10.2 26.8 8.7 14.3 14.9 15.0 15.0 15.0 15.0 15.0 15.0 15.0 15.0	34 35t 21 13 21 20 14 47 32 20 21 19 9 24 17 47  Long 9 25 51t 13 15 9 18 75t 22 33	1 1 1 0 0 0 0 0 0 0 0 0 0 0 0 0 0 0 0 0	Date 9/9* 9/13* 9/23* 10/1* 10/7* 10/28* 11/4* 11/11* 11/19* 12/2* 12/2* 12/28* 12/30* Totals 2013 C Date 9/8* 9/15* 9/12* 10/6* 10/10* 10/10* 11/17*	W/L W W W W W U L U W 10-6 W/L W U U U U U U U U U U U U U U U U U U	Opp. IND at GB STL at DAL at JAX DET CAR at TEN HOU at SF MIN SEA at MIN GB at ARZ at DET BEARS Opp. CIN MIN at PIT NO NYG at WAS at GB DET BAL	9 2 2 5 5 7 7 12 6 6 9 9 8 8 2 12 10 0 6 6 6 5 118 Rec 8 7 7 4 4 9 9 6 7 7 7 4 4 10	119 244 71 138 1444 81 198 81 122 107 21 195 165 160 42 1,508 104 113 30 87 75 107 139 42 117	13.2 12.0 14.2 19.7 12.0 13.5 10.9 13.6 13.4 10.5 16.0 9.3 11.3 8.4 12.8 Avg 13.0 16.1 10.4 11.3 7.5 9.7 7 12.5 15.3 19.9 10.9	24 14 34 31t 24t 20 18 39t 45 131 17 566 39 15t 30 19 56  Long 38 34t 41 24 42 20 28 23 44 16 23	1 0 0 0 1 1 1 0 0 0 1 1 1 0 0 0 1 1 1 1
Date 9/14* 9/14* 9/21* 10/25* 10/20* 11/2* 11/2* 11/20* 11/2/20* 2009 DI Date 9/27 10/4* 10/11* 10/15* 11/20* 11/15* 11/20* 11/2	W/L W L L W U L W U U W U U U U U U U U U	Opp. SD NO at KC TB JAX at NE BIAX at NE at ATL OAK at NY KC at CAR BUF at SD BRONCOS Opp. at CIN CLE at OAK DAL NE at SD AL NE at SD NYG at WAS SD NYG at KC	18 66 7 7 3 3 9 9 6 6 6 4 4 5 110 6 6 1004 Recc 4 3 5 5 4 4 111 5 5 3 3 6 6 7 7	166 155 77 25 98 87 77 27 89 84 48 129 155 91 48 129 125 27 34 67 91 64 44 112 21 42 41 112 41 41 41 41 41 41 41 41 41 41 41 41 41	9:2 25.8 11.0 8.3 10.9 12.8 13.5 14.8 14.8 21.0 11.0 8.3 9.9 2.1 2.2 12.2 12.2 26.8 8.7 14.3 13.4 14.8 13.4 14.8 14.8 14.8 14.8 14.8 14.8 14.8 14	34 35t 21 13 22 20 14 47 22 20 21 19 24 47 47 47 47 47 48 58 58 58 58 58 58 58 58 58 5	1 1 1 0 0 0 0 0 0 0 0 0 0 0 0 0 0 0 0 0	Date 9/9* 9/13* 9/23* 9/23* 10/1* 10/7* 10/22* 10/28* 11/4* 11/11* 11/19* 12/2* 12/16* 12/2* 12/30* Totals  2013 C  Date 9/8* 9/15* 9/22* 9/29* 10/6* 10/10* 11/14* 11/17* 11/24*	W/L W W W W W U L L W 10-6 W/L W W U U U U U U U U U U U U U U U U U	Opp. IND at GB STL at DAL at JAX DET CAR at TEN HOU at SF MIN SEA at MIN GB at ARZ at DET SEARS Opp. CIN MIN AT PIT at DET NO NYG at WAS at GB DET BAL at SIL at SIL at SIL	9 2 2 5 7 7 12 6 6 9 9 8 8 2 2 12 10 10 6 6 5 5 118 8 7 7 4 4 9 9 6 6 7 7 7 4 4 10 4 4	119 244 71 138 1444 81 198 122 165 160 56 68 42 1,508 104 113 30 75 107 139 422 117 45	13.2 12.0 14.2 19.7 12.0 13.5 10.9 13.6 13.4 10.5 7.7 16.5 16.0 9.3 11.3 8.4 12.8 Avg 13.0 16.1 10.4 11.3 15.5 15.3 19.7 12.5 15.3 19.7 10.5 10.9 10.6 10.6 10.6 10.6 10.6 10.6 10.6 10.6	24 14 31t 24t 20 18 39t 45 13t 17 566 39 19 56 Long 38 34t 41 12 20 28 23t 44 16 23 15	1 0 0 1 1 1 0 0 1 1 1 1 0 0 1 1 2 2 0 1 1 0 0 1 1 2 2 0 1 1 0 0 1 1 1 2 2 0 0 1 1 0 0 0 1 1 1 1
Date 9/13* 9/12* 9/12* 10/5* 10/12* 10/5* 10/12* 11/2* 11/5* 11/5* 12/14* 12/21* 12/21* 12/21* 12/21* 12/21* 10/11* 10/11* 10/11* 10/11* 10/11* 10/11* 10/11* 10/11* 10/11* 10/11* 10/11* 11/22* 11/26* 11/26* 12/13*	W/L W L L W L W L V W L L V W L L L L W U L L U W U U U U U U U U U	Opp. SD NO at KC TB JAX at NE MIA at CLE at ATL OAK at NY KC at CAR BUF at SD  BRONCOS Opp. at CIN CLE at ATL OAK DAL NE at SD at BAL PIT at WAS SD NYG at KIND	18 66 7 7 3 9 9 6 6 6 4 4 5 5 10 10 6 6 10 4 8 8 5 5 4 4 11 11 5 3 6 6 7 7 21	186 185 777 25 98 89 87 89 84 48 129 55 55 51 52 74 48 27 49 49 49 49 41 41 41 41 42 43 44 49 49 40 41 41 41 41 41 41 41 41 41 41 41 41 41	9 2 25.8 11.0 8.3 10.9 12.8 8.1 13.5 14.8 14.8 21.0 11.0 9.6 6.8 11.3 13.4 22.8 8 6 10.2 26.8 8.7 14.3 13.4 9.5 9.5	344 35tt 21 13 21 20 14 447 32 20 21 19 244 17 47  Long 9 25 51t 13 51t 9 18 75t 22 33 49 23	1 1 1 0 0 0 0 0 0 0 0 0 0 0 0 0 0 0 0 0	Date 9/9** 9/13* 9/23* 10/1* 10/7* 10/22* 10/28* 11/4* 11/11* 11/15* 12/2* 12/9* 12/3* 12/30* Totals 2013 C Date 9/8* 9/15* 9/12* 10/10* 10/20* 10/10* 11/17* 11/24* 12/1*	W/L W W W W W W L L W 10-6 HICAGO W/L W W L L W U L W W L W W W U L W W W W	Opp. IND at GB STL at DAL at JAX DET CAR at TEN HOU at SF MIN SEA at MIN GB at ARZ at DET BEARS Opp. CIN MIN AT PIT at DET NO NYG ST AGS AT AG	9 2 2 5 7 7 12 2 6 6 9 9 8 8 2 2 110 10 6 6 6 5 118 8 7 7 7 5 5 7 7 4 4 10 4 6 6 6 6 7 7 7 7 4 4 10 4 6 6 6 6 7 7 7 7 7 8 8 7 7 7 7 8 8 8 7 7 7 7	119 244 71 138 144 149 165 165 160 165 167 179 179 179 179 179 179 179 179 179 17	13.2 12.0 14.2 19.7 12.0 13.5 10.9 13.6 13.4 10.5 7.7 16.5 16.0 9.3 11.3 8.4 12.8 Avg 13.0 16.1 10.4 11.3 7.5 9.7 12.5 12.5 12.5 12.5 12.5 12.5 12.5 12.5	24 14 34 31t 24t 20 18 39t 45 56 15t 117 56 39 15t 15 30 19 56 <b>Long</b> 38 34t 41 12 20 28 45 21 21 21 21 21 21 21 21 21 21 21 21 21	1 0 0 1 1 1 0 0 0 1 1 1 1 0 0 1 1 1 1 0 0 1 1 1 2 0 0 1 1 2 0 0 0 0
Date 9/12/1* 10/12/* 11/2* 11/6* 11/2* 11/6* 11/2* 11/6* 11/2* 11/6* 12/1*	W/L W L W U U W W U U W W W W U U U U U U	Opp. SD NO at KC TB JAX at NE MIA at CLE at ATL OAK at NY Cat CAR BUF at SD SOPP. at CIN CLE at OAK DAL NE at SD AT SD NYG at KC at INS SD NYG at KC at INS CIN CLE at OAK DAL NE at SD AT	18 6 6 7 7 3 3 9 9 6 6 4 4 5 5 10 0 6 6 10 4 4 3 5 5 4 4 11 11 5 5 3 6 6 7 7 21 7 7	166 155 777 25 89 89 89 44 48 129 55 1,265 27 34 49 24 112 26 86 89 42 200 73 73	9:2 25.8 11.0 8.3 10.9 12.8 13.5 14.8 12.0 11.0 8.3 9.6 12.9 9:2 12.2 4 4 22.8 8 9.8 10.2 11.3 13.4 22.8 8 9.8 10.9 10.9 10.9 10.9 10.9 10.9 10.9 10.9	34 35t 21 13 22 20 14 47 47 24 19 24 47 47 47 47 Long 9 25 23 31 15 9 18 18 29 20 20 21 21 21 20 20 21 21 21 21 21 21 21 21 21 21	1 1 1 0 0 0 0 0 0 0 0 0 0 0 0 0 0 0 0 0	9/9** 9/13* 9/23* 9/23* 10/1** 10/7* 10/22* 11/4* 11/19* 11/29* 12/26*	W/L W W W W W W L L U W W U L L U W U U U U	Opp. IND at GB STL at DAL at JAX DET CAR at TEN HOU at SF MIN SEA at MIN GB at ARZ at DET CIN MIN SEA at DET BAL AT DET NO NYG at WAS at GB DET BAL at MIN DAL at STL at MIN DAL at CLE	9 2 2 5 7 7 12 2 6 6 9 9 8 8 2 2 110 110 6 6 6 5 5 118 8 7 7 7 4 4 1 110 1 4 4 6 6 6 6 6 6 6 6 6 6 6 6 6 6 6 6 6	119 24 171 138 8 144 81 92 107 21 155 66 88 42 1,508 104 113 52 2 107 75 107 75 107 45 100 95	13.2 12.0 14.2 19.7 12.0 13.5 10.9 13.6 13.4 10.5 16.0 9.3 11.3 8.4 12.8 Avg 13.0 16.1 10.4 11.3 7.5 9.7 12.5 15.3 19.9 10.5 11.7 12.5 11.7 12.5 11.7 12.5 11.7 12.5 11.7 12.5 13.6 13.6 13.6 13.6 13.6 13.6 13.6 13.6	241 14 34 31t 20 18 39t 45 56 39 15t 30 19 56 Long 38 44 41 22 20 28 23t 44 16 23 15 22 41	1 0 0 1 1 1 0 0 0 1 1 1 1 0 0 0 1 1 1 2 2 0 0 0 1 1 0 0 0 0
Date 9/27 Totals 1/2/2*	W/L W L U U U U U U U U W W U L L U W W U L L U W W U L L U W W U U U U	Opp. SD NO at KC TB JAX at NE MIA at CLE at ATL OAK at NY KC at CAR BUF at SD  BRONCOS Opp. at CIN CLE at ATL OAK DAL NE at SD at BAL PIT at WAS SD NYG at KIND	18 6 6 7 7 3 9 9 6 6 6 4 4 5 5 10 10 4 8 8 5 4 4 11 11 5 3 3 6 6 7 7 21 7 8	1866 1555 777 225 98 89 89 89 84 45 129 555 911 48 129 555 1,265 73 44 49 94 49 24 49 112 134 49 112 134 49 126 86 86 89 94 200 73 39	9:2 25.8 11.0 8.3 10.9 12.8 13.5 14.8 14.8 10.0 11.0 10.0 12.9 9:2 12.2 12.2 26.8 11.3 9.8 6 10.2 26.8 11.3 13.4 42.8 11.3 13.5 13.4 13.5 13.5 13.5 13.5 13.5 13.5 13.5 13.5	34t 35t 21 32 21 220 32 34 39 9	TD 0 0 0 0 0 0 0 0 0 0 0 0 0 0 0 0 0 0 0	Date 9/9* 9/13* 9/23* 10/1* 10/7* 10/22* 10/28* 11/4* 11/11* 11/19* 12/26* 12/16* 12/23* 12/30* Totals  2013 1 Date 9/8* 9/15* 9/12* 9/29* 10/10* 10/20* 11/4* 11/10* 11/7* 11/24* 12/15*	W/L W W W W W W L L W 10-6 W/L W W U L U W W U L U W W U L U W W U L U W W U L U W U U U U	Opp. IND at GB STL at DAL at JAX DET CAR at TEN HOU at SF MIN SEA at MIN SEA at AT AT AT AT BEARS OPP. CIN MIN MIN SEA BEARS OPP. CIN MIN AT	9 2 2 5 7 7 12 2 6 9 9 8 8 2 2 10 10 6 6 5 5 118 8 Rec 8 7 7 4 4 9 9 6 6 7 7 7 4 4 10 0 4 6 6 6 4 4	119 244 71 138 8144 81 98 8122 107 21 165 160 56 68 842 1,508 104 113 52 79 75 107 139 42 117 45 100 95 36	13.2 12.0 14.2 19.7 12.0 13.5 10.9 13.6 13.4 10.5 7.7 16.5 16.0 9.3 11.3 8.4 12.8 13.0 16.1 10.4 11.3 7.5 9.7 12.5 15.3 19.9 10.5 11.7 11.3 10.5 11.3 10.4 11.3 11.3 11.3 11.3 11.3 11.3 11.3 11	241 3431 311 241 201 88 151 17 566 39 151 30 19 56 Long 38 341 41 22 02 28 231 44 16 23 15 24 41 16 23 15 24 41 16 24 41 17 25 26 27 28 28 29 41 41 41 41 41 41 41 41 41 41 41 41 41	1 0 0 1 1 1 0 0 0 1 1 1 1 0 0 0 1 1 1 2 0 0 1 1 2 0 0 1 1 0 0 0 1 1 1 0 0 0 1 1 1 0 0 0 1 1 1 0 0 0 1 1 1 0 0 0 0 1 1 1 0 0 0 0 1 1 1 0 0 0 0 0 1 1 1 0 0 0 0 0 1 1 1 0 0 0 0 0 0 1 1 1 0
Date 9/12/1* 10/12/* 11/2* 11/6* 11/2* 11/6* 11/2* 11/6* 11/2* 11/6* 12/1*	W/L W L W U U W W U U W W W W U U U U U U	Opp. SD NO at KC TB JAX at NE MIA at CLE at ATL OAK at NY Cat CAR BUF at SD SOPP. at CIN CLE at OAK DAL NE at SD AT SD NYG at KC at INS SD NYG at KC at INS CIN CLE at OAK DAL NE at SD AT	18 6 6 7 7 3 3 9 9 6 6 4 4 5 5 10 0 6 6 10 4 4 3 5 5 4 4 11 11 5 5 3 6 6 7 7 21 7 7	166 155 777 25 89 89 89 44 48 129 55 1,265 27 34 49 24 112 26 86 89 42 200 73 73	9:2 25.8 11.0 8.3 10.9 12.8 13.5 14.8 12.0 11.0 8.3 9.6 12.9 9:2 12.2 4 4 22.8 8 9.8 10.2 11.3 13.4 22.8 8 9.8 10.9 10.9 10.9 10.9 10.9 10.9 10.9 10.9	34 35t 21 13 22 20 14 47 47 24 19 24 47 47 47 47 Long 9 25 23 31 15 9 18 18 29 20 20 21 21 21 20 20 21 21 21 21 21 21 21 21 21 21	1 1 1 0 0 0 0 0 0 0 0 0 0 0 0 0 0 0 0 0	Date 9/9* 9/13* 9/23* 10/1* 10/7* 10/22* 10/28* 11/4* 11/11* 11/19* 12/2* 12/2* 12/28* 12/30* Totals  2013 C Date 9/8* 9/15* 9/12* 10/10* 10/10* 10/10* 11/14* 11/17* 11/12* 12/18* 12/18* 12/18* 12/18* 12/18*	W/L W W W W W U L U W W W U L U W U U U U	Opp. IND at GB STL at DAL at JAX DET CAR at TEN HOU at SF MIN SEA at MIN GB at ARZ at DET CIN MIN SEA at DET BAL AT DET NO NYG at WAS at GB DET BAL at MIN DAL at STL at MIN DAL at CLE	9 2 2 5 5 7 7 12 6 6 9 9 8 8 2 2 12 10 0 6 6 5 5 118 8 7 7 7 7 4 4 9 6 6 7 7 7 7 4 4 6 6 6 4 4 6 6 4 4 6 6 4 4 6 6 6 4 4 6 6 6 4 6	119 244 71 138 81 144 81 122 1077 21 155 160 566 842 1,508 104 113 55 107 139 42 2 107 45 100 95 366 74	13.2 12.0 14.2 19.7 12.0 13.5 10.9 13.6 13.4 10.5 7.7 16.5 16.0 9.3 11.3 8.4 12.8 Avg 13.0 16.1 10.4 11.3 7.5 15.3 19.9 10.5 11.7 12.5 15.3 19.9 10.5 11.7 12.5 15.3 19.9 10.5 10.9 10.9 10.9 10.9 10.9 10.9 10.9 10.9	241 14 34 31t 20 18 39t 45 56 39 155 56 56 41 24 12 20 28 23 14 16 23 15 22 41 14 17 37	1 0 0 1 1 1 0 0 0 1 1 1 1 0 0 0 1 1 2 2 0 0 0 1 1 0 0 0 1 1 1 1
Date 9/27 Totals 1/2/2*	W/L W L U U U U U U U U W W U L L U W W U L L U W W U L L U W W U U U U	Opp. SD NO at KC TB JAX at NE MIA at CLE at ATL OAK at NY Cat CAR BUF at SD SOPP. at CIN CLE at OAK DAL NE at SD AT SD NYG at KC at INS SD NYG at KC at INS CIN CLE at OAK DAL NE at SD AT	18 6 6 7 7 3 9 9 6 6 6 4 4 5 5 10 10 4 8 8 5 4 4 11 11 5 3 3 6 6 7 7 21 7 8	1866 1555 777 225 98 89 89 89 84 45 129 555 911 48 129 555 1,265 73 44 49 94 49 24 49 112 134 49 112 134 49 126 86 86 89 94 200 73 39	9:2 25.8 11.0 8.3 10.9 12.8 13.5 14.8 14.8 14.8 14.8 19.6 12.9 9.2 12.2 26.8 8.9 8.8 10.2 26.8 8.9 13.4 13.4 13.4 13.4 13.4 13.5 10.4 4.9	34t 35t 21 32 21 220 32 34 39 9	TD 0 0 0 0 0 0 0 0 0 0 0 0 0 0 0 0 0 0 0	Date 9/9* 9/13* 9/23* 10/1* 10/7* 10/22* 10/28* 11/4* 11/11* 11/19* 12/26* 12/16* 12/23* 12/30* Totals  2013 1 Date 9/8* 9/15* 9/12* 9/29* 10/10* 10/20* 11/4* 11/10* 11/7* 11/24* 12/15*	W/L W W W W W W L L W 10-6 W/L W W U L U W W U L U W W U L U W W U L U W W U L U W U U U U	Opp. IND at GB STL at DAL at JAX DET CAR at TEN HOU at SF MIN SEA at MIN SEA at AT AT AT AT BEARS OPP. CIN MIN MIN SEA BEARS OPP. CIN MIN AT	9 2 2 5 7 7 12 2 5 6 9 9 8 8 2 2 10 10 6 6 6 5 5 118 8 Rec 8 7 7 4 4 9 9 6 6 7 7 7 4 4 10 0 4 6 6 6 4 4	119 244 71 138 81 144 81 122 1077 21 155 160 566 842 1,508 104 113 55 107 139 42 2 107 45 100 95 366 74	13.2 12.0 14.2 19.7 12.0 13.5 10.9 13.6 13.4 10.5 7.7 16.5 16.0 9.3 11.3 8.4 12.8 13.0 16.1 10.4 11.3 7.5 9.7 12.5 15.3 19.9 10.5 11.7 11.3 10.5 11.3 10.4 11.3 11.3 11.3 11.3 11.3 11.3 11.3 11	241 3431 311 241 201 88 151 17 566 39 151 30 19 56 Long 38 341 41 22 02 28 231 44 16 23 15 24 41 16 23 15 24 41 16 24 41 17 25 26 27 28 28 29 41 41 41 41 41 41 41 41 41 41 41 41 41	1 0 0 1 1 1 0 0 0 1 1 1 1 0 0 0 1 1 1 2 0 0 1 1 2 0 0 1 1 0 0 0 1 1 1 0 0 0 1 1 1 0 0 0 1 1 1 0 0 0 1 1 1 0 0 0 0 1 1 1 0 0 0 0 1 1 1 0 0 0 0 0 1 1 1 0 0 0 0 0 1 1 1 0 0 0 0 0 0 1 1 1 0

<sup>\*</sup>Denotes Game Started





PRO CAREER: Is scheduled to move to linebacker after appearing in 28 games with 10 starts at defensive end through two seasons with Chicago, accumulating 36 tackles (13 solo), 6.5 sacks, 1 fumble recovery and 5 tackles for a loss... Earned his first Defensive Player of the Week award for his efforts at GB (11/4) where he set career highs in tackles (5), sacks (3) and tackles for a loss (2)... Has recorded 4.5 sacks against Green Bay since entering the league in 2012, only Julius Peppers has recorded more sacks (5.5) against the Packers in that time frame.

HONORS AND AWARDS: 2013 - NFC Defensive Player of the Week at GB (11/4).

CAREER TRANSACTIONS: Entered NFL as a first-round pick (19th overall) by Chicago in the 2012 NFL Draft... Signed by Bears to 4-year contract with 5th-year option (5/11/12). SIGNED through 2016

2013 SEASON: Started 10-of-14 games played in his sophomore outing totaling career-highs in tackles (29), sacks (4), fumble recoveries (1) and tackles for a loss (3)... Recorded 3 sacks and 2 tackles for a loss en route to his first NFC Defensive Player of the Week award at GB (11/4)... Missed games vs. DET (11/10) and vs. BAL (11/17) with an injured hamstring, GAMES PLAYED-STARTED: 14-10

PREVIOUS SEASONS: 2012 - Recorded 2.5 sacks, 2 TFLs and 7 tackles during 14 contests in rookie season with Chicago... Registered first career sack during 1.5 sack performance in Week 2 at GB (9/13)... Missed Week 11 at SF (11/19) due to concussion sustained during opening minutes of Week 10 contest vs. HOU (11/11)... Missed Week 15 contest vs. GB due to knee injury.

COLLEGE: Started 37-of-49 games played at Boise State (2008-11)... Totaled 130 tackles (64 solo), 20.5 sacks, 33.0 TFLs and 4 INTs with 2 defensive touchdowns... 2nd team All-American and 1st-team all-Mountain West as a senior... Named Boise State's defensive most-valuable-player in senior year and team's outstanding defensive lineman as a junior... 1st-team all-Western Athletic Conference as a junior.

PERSONAL: Idaho Statesman first-team all-state at RB and LB for Marsing (ID) High School... Named the Western Idaho Conference offensive player-of-the-year and defensive player-of-the-year... For the Huskies basketball team, the small forward averaged 16.7 points and 11.6 rebounds per game in 2006-07... On the baseball diamond, hit .453 with 21 runs batted in and 10 stolen bases as a junior.



	SHEA McCLELLIN'S NFL STATISTICS																	
REGUL	AR SEASON																	
					T	ackle	s			Inter	cepti	ions		F	umble	es	Mis	sc.
Year	Team	GP	GS	Tot	s	Α	Sk	Yds	No	Yds	Lg	TD	PD	FF	FR	Yds	TFL	STT
2012	Chicago	14	0	7	3	4	2.5	11.5	0	0	0	0	0	0	0	0	2.0	0
2013	Chicago	14	10	29.0	10	12	4.0	12.5	0	0	0	0	0	0	1	0	3.0	0
NFL to	tals	28	10	36.0	13	16	6.5	24.0	0	0	0	0	0	0	1	0	5.0	0
SEASO	N / CAREER / F	LAYOFF H	IIGHS											<u>'</u>				
			2013					C	areer					Pla	yoff			
Tackle	es		5, @	GB (11/4	l)			S	ame					Nor	ne			
Solos														Nor	ne			
Sacks			3, @	GB (11/4	1)			S	ame					Nor	ne			
Tackle	s For Loss		2. a	GB (11/4	I)(			2	twice					Nor	ne .			

SHEA McCLELLIN'S GAME-BY-GAME DEFENSIVE STATS 4-6 Regular Season Starting Record

2012 C	HICAGO	BEARS							
Date	W/L	Opp.	Tkls-S	Sk-YL	INT-Yds	PD	FF	FR	TFL
9/9	W	IND	0-0	0-0	0-0	0	0	0	0
9/13	L	at GB	1-0	1.5-6	0-0	0	0	0	0
9/23	W	STL	0-0	0.5-5	0-0	0	0	0	0
10/1	W	at DAL	0-0	0-0	0-0	0	0	0	0
10/7	W	at JAX	0-0	0-0	0-0	0	0	0	0
10/22	W	DET	1-1 0	.5-0.5	0-0	0	0	0	1
10/28	W	CAR	0-0	0-0	0-0	0	0	0	1
11/4	W	at TEN	1-0	0-0	0-0	0	0	0	0
11/11	L	HOU	0-0	0-0	0-0	0	0	0	0
11/19	L	at SF		11	VACTIVE				
11/25	W	MIN	1-0	0-0	0-0	0	0	0	0
12/2	L	SEA	2-1	0-0	0-0	0	0	0	1
12/9	L	at MIN	0-0	0-0	0-0	0	0	0	0
12/16	L	GB		11	VACTIVE				
12/23	W	at ARZ	0-0	0-0	0-0	0	0	0	0
12/30	W	at DET	1-1	0-0	0-0	0	0	0	0
Totals	0-0		7-3	2.5-11	0-0	0	0	0	2

		-							
2013 CI	HICAG	O BEARS							
Date	W/L	Opp.	Tkls-S	Sk-YL	INT-Yds	PD	FF	FR	TFL
9/8	W	CIN	2.5-2	0.5-2.5	0-0	0	0	0	0
9/15*	W	MIN	2-0	0-0	0-0	0	0	0	0
9/22	W	at PIT	2-1	0-0	0-0	0	0	0	0
9/29	L	at DET	0-0	0-0	0-0	0	0	- 1	0
10/6*	L	NO	4-3	0-0	0-0	0	0	0	- 1
10/10*	W	NYG	2-1	0-0	0-0	0	0	0	- 1
10/20*	L	at WAS	2-0	0-0	0-0	0	0	0	- 1
11/4*	W	at GB	5-0	3-8	0-0	0	0	0	0
11/10	L	DET			INACTIVE				
11/17	W	BAL			INACTIVE				
11/24*	L	at STL	2-1	0-0	0-0	0	0	0	0
12/1*	L	at MIN	1-0	0-0	0-0	0	0	0	0
12/9	W	DAL	2-0	0-0	0-0	0	0	0	0
12/15*	W	at CLE	0-0	0-0	0-0	0	0	0	0
12/22*	L	at PHI	1.5-1	0.5-2	0-0	0	0	0	0
12/29*	L	GB	3-1	0-0	0-0	0	0	0	0
Totals	4-6		29.0-10	4-12.5	0-0	0	0	1	3

<sup>\*</sup>Denotes Game Started

## 1,000-YARD RECEIVERS

In 2013, Alshon Jeffery and Brandon Marshall became the second set of wide receivers to each have 1,000 receiving yards in a single season. Jeffery's 1,421 receiving yards in 2013 were second in single-season franchise history to Marshall's club-record 1,508 in 2012. Marshall's 1,295 receiving yards in 2013 are fifth. The franchise now has 14 1,000-yard receiving seasons in team history.

#### CHICAGO BEARS 1,000-YARD RECEIVING SEASONS

			Receiving				Receiving	Ì			Receiving
	Player S	Season	<u>Yards</u>		Player	Season	<u>Yards</u>	_	Player	Season	<u>Yards</u>
	Brandon Marshal	2012	1,508	6.	Johnny Morris	1964	1,200	11.	Marty Booker	2001	1,071
2.	Alshon Jeffery	2013	1,421	7.	Marty Booker	2002	1,189	12.	Curtis Conway	1996	1,049
3.	Marcus Robinson	1999	1,400	8.	Harlon Hill	1956	1,128	13.	. Curtis Conway	1995	1,037
4.	Jeff Graham	1995	1,301	9.	Harlon Hill	1954	1,124	14	. Dick Gordon	1970	1,026
5.	Brandon Marshal	2013	1,295	10	. Mike Ditka	1961	1,076				

Number of 1,000-yard receiving seasons: Marty Booker-2, (2001 & '02); Curtis Conway-2, (1995 & '96); Harlon Hill-2, (1954 & '56); Brandon Marshall-2, (2012 & '13); Mike Ditka-1, (1961); Dick Gordon-1, (1970); Jeff Graham-1, (1995); Alshon Jeffery-1, (2013); Johnny Morris-1, (1964); Marcus Robinson-1, (1999).





PRO CAREER: Joins the Chicago Bears after spending the previous four seasons with the Dallas Cowboys (2010-13), accumulating 96 tackles (57 solo), 1 sack, 2 INTs, 3 PBUs, 2 TFLs and 1 FF in 60 games with 10 starts... Owns 74 STTs and finished in the top two in that category for the Cowboys three times (10-12)... Ranks 3rd in Cowboys single-season annals with 28 STTs in 2010... Was 1-of-4 undrafted rookies to make the Cowboys roster in 2010.

CAREER TRANSACTIONS: Entered the NFL as an undrafted free agent with the Dallas Cowboys (4/25/10)... Re-signed with Dallas (4/19/13)... Signed a one-year contract with the Chicago Bears (3/12/14). SIGNED through 2014

2013 SEASON: Saw action in 15 games in his final season as a Cowboy, tallying 9 STTs with Dallas... Appeared mostly on special teams but saw brief defensive action in 3 contests as well. GAMES PLAYED-STARTED: 15-0

PREVIOUS SEASONS: 2012 - Started a career high 10 games for Dallas, finishing second on the team with a career-high 87 tackles... Also set a personal best with 5 PBU... Added 1 TFL, 1 INT and placed second on the squad with 18 STTs. 2011 - In 14 contests with Dallas, tallied 1 PBU, 1 FF and 5 tackles, including 1 TFL and 1 sack... Added a team-high 19 tackles on special teams. 2010 - Compiled 28 STTs which ranks 3rd in Cowboys history since 1988... On defense, accounted for 4 tackles, 1 PBU and 1 INT... Played in all 16 games... Was 1-of-4 undrafted rookies to make the Cowboys roster in 2010.

COLLEGE: Played in 52 games with 13 starts at LSU and recorded 196 tackles, including 7 TFLs and 3 sacks... Added 3 INTs, 3 FFs and 4 FRs... Played linebacker and safety during his career... Had 2 starts at strong safety in 13 games as a senior, recording 49 tackles and 2 FRs... Finished fourth on the team as a junior with 53 tackles playing in 12 games with 8 starts... Added 2 TFLs and 5 PBUs... Earned 3 starts in 14 games as a sophomore to post a career-best 64 tackles, 4.0 sacks and 3 TFLs... Added 2 INTs and a FR... Played in all 13 games as a true freshman to record 30 tackles, 3 FFs and 1 INT.

PERSONAL: Member of the Westfield High School (Houston, Texas) Class 5A state championship team in 2004... Earned first-team all-district honors in 2005... Ranked 22nd in the nation by Rivals.com in a listing of safeties... Recorded 96 tackles and 2 INTs as a junior in high school... Maintained a 4.0 GPA in high school.

REGUI	AR SEASON																	
					Tac	kles				Inter	cepti	ons		Fi	umble	es	Mis	sc.
Year	Team	GP	GS	Tot	S	Α	Sk	Yds	No	Yds	Lg	TD	PD	FF	FR	Yds	TFL	STT
2010	Dallas	16	0	4	3	1	0.0	0.0	1	0	0	0	1	0	0	0	0	28
2011	Dallas	14	0	5	4	1	1.0	7.0	0	0	0	0	1	1	0	0	1	19
2012	Dallas	15	10	87	50	37	0.0	0.0	1	0	0	0	5	0	0	0	1	18
2013	Dallas	15	0	0	0	0	0.0	0.0	0	0	0	0	0	0	0	0	0	9
NFL to	tals	60	10	96	57	39	1.0	7.0	2	0	0	0	7	1	0	0	2	74
SEASO	ON / CAREER / I		IGHS 013						Ca	reer						Play	off	
Tackle	es	N	one						11,	twice						None		
	Defenses																	
Interc	eptions	Ne	nne						1 +	wice						None	,	





PRO CAREER: Has appeared in 50 games over four seasons with Houston (2010-11) and Chicago (2012-13), tallying 41 special teams tackles and 11 kickoff returns for 230 yards (20.9 ypr)... Has 1 FF and 1 FR on special teams... Owns 2 tackles (1 solo), 1 INT, and 2 PBUs on defense... His 25 special teams tackles rank 3rd on the Bears squad since 2012... Has 1 blocked punt on special teams.

HONOR AND AWARDS: 2012 - NFC Special Teams Player of the Week (11/15/12).

CAREER TRANSACTIONS: Selected by the Houston Texans in the fifth round (144th overall) of the 2010 NFL Draft (5/28/10)... Traded to the Chicago Bears (8/31/12)... Signed a one-year contract with the Bears (3/19/14). SIGNED THROUGH 2014

2013 SEASON: Played in 15 games with 1 start, the first of his career... Finished second on the team with 15 STTs... Pickedup 1 tackle and 1 PBU on defense. GAMES PLAYED-STARTED: 15-1

PREVIOUS SEASONS: 2012 - Finished tied for third on the team with 10 STTs in 12 games played... Helped the Bears set a franchise record in punt coverage allowing 3.4 ypr... Recovered 1 fumble... Named NFC Special Teams Player of the Week after blocking a punt week 9 at TEN (11/4/12), which was returned for a Bears touchdown... Placed on IR with a knee injury 12/I1. 2011 - Recorded 5 STTs in 9 games played... Returned 10 kickoffs for 205 yards (20.5 avg). 2010 - Saw action in 14 games... Made 11 STTs, 2 defensive tackles (1 solo) and intercepted 1 pass.

COLLEGE: Sixth on Northwestern's career interceptions list with 9 and third on NU's career pass breakups list with 30... 2009 first-team all-Big Ten selection by media and second-team all-league choice by coaches... Team's 2009 defensive most valuable player... Ranked first in Big Ten and eighth nationally in INTs... Earned a postseason all-star invite to the 2010 East-West Shrine Game... Named to the Sporting News' 2006 Freshman all-Big Ten team and was the team's special teams newcomer-of-the-year recipient.

PERSONAL: Attended Richwoods High School (Peoria, IL) where he earned team MVP and all-state honors (played eight different positions his senior year)... Earned all-state honors from the Champaign-Urbana News-Gazette and Illinois Football Coaches Association... First-team Peoria Journal Star all-area and all-conference selection in 2005... Won the Illinois state long jump his junior year.

		S	ΗE	RRIC	K I	Mc1	IAN	VIS'	N	FL S	ST <i>F</i>	ATI!	STI	cs				
REGUL	AR SEASON																	
					Tac	kles				Inter	cept	ions		F	umble	es	Mis	sc.
Year	Team	GP	GS	Tot	s	Α	Sk	Yds	No	Yds	Lg	TD	PD	FF	FR	Yds	TFL	STT
2010	Houston	14	0	2	1	1	0.0	0.0	1	1	1	0	1	0	0	0	0	11
2011	Houston	9	0	0	0	0	0.0	0.0	0	0	0	0	0	1	0	0	0	5
2012	Chicago	12	0	0	0	0	0.0	0.0	0	0	0	0	0	0	1	0	0	10
2013	Chicago	15	1	1.0	1	0	0.0	0.0	0	0	-	0	1	0	0	0	0.0	15
Bears	totals	27	1	1.0	1	0	0.0	0.0	0	0	0	0	1	0	1	0	0.0	25
NFL to	tals	50	1	3.0	2	1	0.0	0.0	1	1	1	0	2	1	1	0	0.0	41
ADDIT	IONAL STATS: BI	ocked Pu	nts - 1	: 1 at TE	N (1/4	/12)												





PRO CAREER: Played in 33 career games with five starts, recording 45 receptions for 470 yards (10.4 avg) and 4 TDs for Jacksonville (2009-11)... Has also contributed 23 career special teams tackles... Made his first career start against Houston (11/14/10), catching four passes for 79 yards and 1 touchdown... Also spent 2013 offseason with Tampa Bay before being waived prior to the start of the regular season.

CAREER TRANSACTIONS: Originally selected by the Jacksonville Jaguars in the sixth round (180th overall) of the 2009 NFL Draft... Signed with the Jaguars (6/29/09)... Waived by Jacksonville (10/16/12)... Signed with the Tampa Bay Buccaneers (1/12/13)... Waived by the Bucs (8/27/13)... Signed with the Chicago Bears (12/30/13). SIGNED through 2014

2013 SEASON: Spent offseason with Tampa Bay but was waived prior to the start of the regular season. GAMES PLAYED-STARTED: 0-0

PREVIOUS SEASONS: 2012 - Placed on injured reserve on September 1, 2012 by the Jaguars. 2011 - Was hampered by injuries and played in only 4 games in his final season in a Jags uniform... Was placed on injured reserve on Oct. 18... Made four receptions for 42 yards with 1 TD... Added 2 special teams tackles. 2010 - Played in first 15 games before sitting out season finale with concussion for Jacksonville... Made first five starts of career, all in second half of season in two-TE set... Finished sixth on team with 20 receptions for 216 yards, 1 TD which was 52-yarder, and made 12 tackles on special teams... Caught passes in eight games including multiple receptions in seven, **2009 -** Played in final 14 games as a rookie in Jacksonville. finishing with 21 receptions for 212 yards and 2 TDs... Added 9 special teams tackles.

COLLEGE: Four-year letterman as QB... Began career at Nebraska as walk-on before transferring to Nebraska-Omaha... Served as team captain for final three seasons... Played TE for the first time at the 2009 Valero Cactus Bowl in Kingsville, Texas, a Division II all-star game held each January... Finished with 5 receptions for 116 yards and one TD in that game... Had at least 10 TDs in each of his final three seasons... Career passing totals included 305 of 501 for 4,096 yards with 26 TDs... Finished with 3,122 career rushing yards with school-record 50 TDs.

PERSONAL: Married (Kristen) with daughter, Izabella, and son Kashton Xavier... Attended Bishop Neumann (Neb.) High... Was a three-sport standout, competing in basketball, baseball and football... Set school record as a senior with 1,200 passing yards and 980 rushing yards... Earned first-team all-state honors as a senior.

		7	ZACH	MIL	LER'S	NF	LST	ATIS	TICS
REGUL!	AR SEASON								
Year	Team	GP-GS	Rec	Yds	Avg	Lg	TD	STT	
2009	Jacksonville	14-0	15	159	10.6	21	0	9	
2010	Jacksonville	15-5	33	260	7.9	32	0	12	
2011	Jacksonville	4-0	17	144	8.5	15	0	2	
2012	Jacksonville			IN	JURED RES	SERVE			
NFL tot	tals	33-5	45	470	10.4	62	4	23	
ADDITIO	ONAL STATS: Rus	hing - 3 fo	r 12: 200	9 (1 for 3	3); 2010 (2	for 9). I	(ickoff I	Returns -	· 3 for 41: 2009 (2 for 19); 2010 (1 for 22).





PRO CAREER: In his first season as a pro, started all 16 games at RT... Was one of two rookies (Kyle Long) to start along the offensive line for the Bears on opening day since 1983 when Jim Covert started at LT and Rob Fada started at LG... Helped the offensive line achieve its lowest sack total since 2008 (30) and its lowest sack percentage (4.9) since the 1982 season... Was part of an offensive unit that set franchise records in total net yards and first downs gained in 2013... The 445 points scored by the Bears in 2013 was second only to the '85 Bears... Helped pave the way for Matt Forte's 1,339 rushing yards which was good enough for second in the NFL.

CAREER TRANSACTIONS: Selected by the Chicago Bears in the 5th round of the 2013 NFL Draft... Signed 4-year contract with the Bears (5/1/13)... SIGNED through 2016

2013 SEASON: Started all 16 games at RT to help the Bears offensive unit set a series of franchise marks including total net yards and first downs gained... Accounted for 2.5 of the 30 sacks allowed by the offensive line, which is the lowest sack total allowed by a Bears front since 2008... Also helped the Bears enjoy its lowest sack percentage since 1982 with 4.9... Paved the way for the league's second leading rusher, Matt Forte, with 1,339 rushing yards. GAMES PLAYED-STARTED: 16-16

COLLEGE: Mills appeared in 37 games at Louisiana Tech (2009-12), starting 34 contests - 29 at right offensive tackle and 5 at left guard... In two full seasons starting at right tackle (2011-12), combined for 199 knockdowns and 32 touchdown-resulting blocks... Also recorded 3 tackles (2 solos) during his Bulldogs career... As a senior, received All-American third-team and WAC Offensive Lineman of the Year honors from The NFL Draft Report... Was named All-Western Athletic Conference first-team by the league's coaches... Started all 12 games at right offensive tackle, as he led a front wall that allowed the fewest sacks in the conference and seventh-lowest in the major college ranks... 21 touchdown-resulting blocks were the most since Willie Roaf recorded 24 in 1991... Paved the way for a rushing attack that led the WAC with an average of 227.17 ypg,... Aided an offensive unit that led the nation in both total yardage (6,935; 577.92 ppg) and scoring (618; 51.50 ppg) and ranked third in passing (4,209 yards; 350.75 ypg)... Named All-Western Athletic Conference first-team by The NFL Draft Report in his junior campaign... Lined up with the first unit at right tackle for all 13 games, for an offense that averaged 394.62 ypg... The ground attack ran for 1,291 of its 1,901 yards over the right side of the line... Allowed 1 sack all season... Planned to redshirt as a sophomore but a season-ending knee injury to a teammate forced Tech to pull the redshirt... Played in 5 games, started in 4 at right tackle... True freshman that saw action in 7 games, starting at left guard in the last 5.

PERSONAL: Lettered four years for coach Shawn Preston at Assumption High School in Louisiana... Two-time all-district selection for District 8-5A... Named honorable mention all-state as a senior... Named all-region and all-tri-parish by the Thibodaux Daily Comet... Ranked as a three-star recruit by Rivals.com and Scout.com... Ranked as the 24th best player in the state of Louisiana and the 53rd best offensive tackle in the country by Rivals.com... Ranked as the 84th best offensive tackle in the country by Scout.com... Also lettered in basketball for three years and threw the shot put on the track team for three years... Helped lead the track team to regionals as a junior... His cousin Tramon Williams played football at Louisiana Tech and now plays for the Green Bay Packers.

## JORDAN MILLS' NFL STATISTICS

GAMES PLAYED-STARTED - 16-16: 2013 CHI (16-16)





PRO CAREER: Enters his first season as a Bear having appeared in 79 games with 54 starts over six seasons with San Francisco (2008-11) and Washington (2012-13)... Amassed 199 receptions for 2,488 yards (12.5 avg) and 11 receiving touchdowns, as well as 12 rushes for 116 yards (9.7 avg)... Also has returned 27 kicks for 625 yards (253.1 avg) and 8 punts for 59 yards (7.4 avg)... Caught 1 postseason reception for 0 yards in his lone playoff appearence.

HONORS AND AWARDS: 2012 - Redskins Walter Payton Man of the Year.

CAREER TRANSACTIONS: Entered NFL as a 6th round pick (174th overall) by the San Francisco 49ers... Signed with San Francisco (6/19/08)... Signed with the Washington Redskins (3/13/12)... Signed with the Chicago Bears (4/21/14). SIGNED through 2014

2013 SEASON: Started 7-of-14 games for Washington, catching 20 passes for 214 yards (10.7 avg) through the air, and 13 yards on 2 carries (6.5 avg) on the ground... Added 12 kick returns for 239 yards (19.9 avg) and a career-high 8 punt returns for 59 yards (7.4 avg) on special teams. GAMES PLAYED-STARTED: 14-7

PREVIOUS SEASONS: 2012 - Played in 16 games with 15 starts in his first season in Washington, leading the Redskins with 48 catches on the season... Amassed 510 receiving yards (10.6 avg.) and had 2 receiving TDs and a FR for a TD... Played in his first postseason game of his career, netting 1 reception for 0 yards... Named the team's Walter Payton Man of the Year. 2011 - Played in 5 games with 5 starts before being placed on Injured Reserve... Caught 15 passes for 220 yards and 1 TD. 2010 - In 16 games (11 starts) with the 49ers, notched 44 receptions for a career-high 698 yards (15.9 ypc) and 2 TDs... Added 2 rushes for 17 yards (8.5 ypr)... On special teams, returned 2 kicks for 19 yards (9.5 avg). 2009 - Competed in 16 games with 15 starts in his second season with San Francisco... Recorded 527 receiving yards on career-high 52 receptions and tied his career high in TDs (3)... Established a career long with a 61-yard reception from QB Shaun Hill in the first quarter vs.ATL (10/11)... Also established career-highs in rushes (5) and rushing yards (61) (12.2 ypc). 2008 - Started 1-of-12 contests in his inaugeral NFL campaign with the 49ers... Tallied 20 receptions for 319 yards (16.0 avg) and 3 TDs... All 3 of his receiving TDs came from over 30 yards.

COLLEGE: Played in 51 games (24 starts) for the Hokies, notching 122 receptions for 1,817 yards and 16 TDs... Also added 26 kickoff returns for 450 yards and 6 carries for 20 yds... Finished career ranked second in school history with 122 receptions (WR Ernest Wilford - 126) and fourth with 1,817 receiving yards and 16 TDs... In 2007, played in 14 games (11 starts) and led the Hokies with a career-high 46 receptions for 552 yards and five TDs, while adding 16 kickoff returns for 276 yards... As a junior, played in 12 games (11 starts), registering 33 receptions for 448 yards and 4 TDs... In 2005, played in 13 games, recording 28 receptions for 471 yards and four TDs... As a freshman, played in 12 games, hauling in 15 receptions for 346 yards and three TDs.



PERSONAL: Attended Howard D. Woodson HS in Washington, D.C., and earned All-DCIAA honors as a senior... Spent the 2003 fall semester at Fork Union Military Academy, catching 33 passes for 845 yds. with 8 TDs... Also excelled in basketball, earning MVP honors in two tournaments... Born Joshua Lewis Morgan in Washington, D.C. on June 20, 1985... Dedicated a lot of his time as a youth to writing poems. Eventually wants to write books, including a book of poetry and his autobiography... Credits his godparents, Patrick Gaither, who was his AAU basketball coach, and Sonja Strickland-Gaither, as having the biggest influence on him growing up... Has a tattoo on his bicep of a breast cancer ribbon with angels' wings... On the ribbon it has Sonja's name and the date of her diagnosis.

DECIII A	AR SEASON												
KEGULA Year	Team	GP-GS	Rec	Yds	Ava	Lq	TD	Rush	Yds	Ava	Lq	TD	STT
2008	San Francisco	12-1	20	319	16.0	48t	3	0	0	-	-	0	3
2009	San Francisco	16-15	52	527	10.1	61	3	5	61	12.2	20	0	3
2010	San Francisco	16-11	44	698	159	65	2	2	17	8.5	13	0	0
2011	San Francisco	5-5	15	220	14.7	30t	1	0	0	-	-	0	0
2012	Washington	16-15	48	510	10.6	32	2	3	25	8.3	9	0	0
2013	Washington	14-7	20	214	10.7	21	0	2	13	6.5	9	0	0
NFL tot Additio		79-54 uchdown	199 s: 1, vs. l	<b>2,488</b> NYG (12/3/1	<b>12.5</b> 12)	65	11	12	116	9.7	20	0	6
	als DNAL STATS: FR To					65 Lq	11 TD	12 Rush	116 Yds	9.7 Avq	20 Lq	O TD	
ADDITIO POSTSE Year	als DNAL STATS: FR To EASON	uchdown	<b>s</b> : 1, vs. I	NYG (12/3/1	12)								
ADDITION POSTSE Year 2012	als DNAL STATS: FR To EASON Team	GP-GS	<b>s</b> : 1, vs. 1 <b>Rec</b> q	Yds 0	Avg	Lg	<b>TD</b> 0	Rush O	Yds		Lg -	<b>TD</b> 0	<b>STT</b> 0
ADDITION POSTSE Year 2012	als  DNAL STATS: FR To  EASON  Team  Washington  N / CAREER / PLAY	GP-GS 1-1 /OFF HIGH	Rec q S	Yds 0	Avg 0.0	<b>Lg</b> 0	<b>TD</b> 0	Rush O	<b>Yds</b> 0	Avg -	Lg -	TD O	<b>STT</b> 0
POSTSE Year 2012 SEASON	als  DNAL STATS: FR To  EASON  Team  Washington  N / CAREER / PLAY	GP-GS 1-1 70FF HIGH	Rec q S 2013	Yds 0	Avg 0.0	<b>Lg</b> 0	<b>TD</b> 0	Rush 0 areer twice	Yds 0	Avg -	Lg - Pi	TD 0 ayoff vs SEA	<b>STT</b> 0
POSTSE Year 2012 SEASON Recept Receivi	als  DNAL STATS: FR To  EASON  Team  Washington  N / CAREER / PLAY	GP-GS 1-1 /OFF HIGH	Rec q S 20134, tw	Yds 0	Avg 0.0	<b>Lg</b> 0	<b>TD</b> 0	Rush 0 areer , twice	<b>Yds</b> 0	Avg	Lg - Pi 1, 0,	TD 0 ayoff vs SEA vs. SEA	STT 0 (1/6/13

## AND THE AWARD GOES TO ...

The Bears earned three NFC Player of the Week honors in 2013, one each on offense, defense and special teams. 2013 BEARS AWARD WINNERS

## NFC OFFENSIVE PLAYER OF THE WEEK

Josh McCown - Week 14 vs. DAL: Totaled five touchdowns (four passing and one rushing). Completed 27 of 36 passes for 348 yards, four TDs and no interceptions for a career-high 141.9 passer rating. Added 16 rush yards and a score.

## NFC DEFENSIVE PLAYER OF THE WEEK

Shea McClellin - Week 9 at GB: McClellin recorded three sacks among five tackles. Became the first player in Bears history to record three or more sacks at Lambeau Field.

## NFC SPECIAL TEAMS PLAYER OF THE WEEK

Devin Hester - Week 2 vs. MIN: Recorded a franchise single-game record 249 yards on five kickoff returns in the Bears 31-30 victory, including returns of 80, 76, 42 and 31 yards.





PRO CAREER: In 65 games with the Jets (2009-11), Rams (2012) and Patriots (2013), recorded 24 starts with 16 catches for 160 yards (10.0 avg) and 2 TDs... Also owns 2 kick returns for 28 yards... Competed in postseason play 6 times with 1 start - owns 1 catch for 6 yards.

CAREER TRANSACTIONS: Signed by the Miami Dolphins as an undrafted free agent (5/2/08)... Waived by the Dolphins (9/2/08)... Signed to Miami's practice squad (9/3/08)... Waived by the Dolphins (11/5/08)... Signed to the Tennessee Titans practice squad (11/19/08)... Signed by the Titans (1/12/09)... Waived by Tennessee (9/5/09)... Acquired from waivers by the New York Jets (9/6/09)... Waived by the Jets (9/22/09)... Signed to New York's practice squad (9/24/09)... Signed to the Jets active roster (12/2/09)... Signed a two-year contract with the St. Louis Rams (3/26/12)... Waived by the Rams (3/22/13)... Signed a one-year contract with the Green Bay Packers (4/9/13)... Waived by the Packers (8/31/13)... Signed with the New England Patriots (9/3/13)... Waived by the Patriots (9/5/13)... Signed by New England (9/10/13)... Signed a one-year contract with the Chicago Bears (4/8/14). SIGNED through 2014

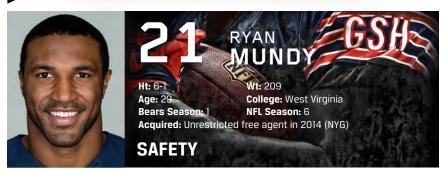
2013 SEASON: Played in 15 games with 4 starts for the Patriots, finishing with 2 receptions for 16 yards and 1 TD... Appeared in both playoff games, tallying 1 start and 1 reception for 6 yards... Went to training camp with the Packers but was waived prior to the start of the regular season. GAMES PLAYED-STARTED: 15-4

PREVIOUS SEASONS: 2012 - Competed in all 16 games for the second consecutive season... Started 9 games for the Rams. tallying career-highs in receptions (8) and receiving yards (84), as well as recording 1 receiving TD. 2011 - Started 9-of-16 games for the Jets, amassing 5 receptions for 58 yards (11.6 ypc)... Added 1 kick return for 20 yards. 2010 - Played in 13 games with 1 start for the Jets... Tallied one kick return for 8 yards... Played in 1 postseason game. 2009 - Started 1-of-5 games for New York, notching 1 catch for 2 yards... Also appeared in 3 playoff games... Went to training camp with the Titans but was waived before the start of the regular season. 2008 - Spent parts of the season on the practice squads of the Miami Dolphins and Tennessee Titans.

COLLEGE: Was a two-year starter and letterman at Maine, finishing his career with 21 games played and 18 starts... Caught 23 passes for 268 yards and 2 TDs... Started all 11 games as a senior and caught 13 passes for 157 yards and 2 TDs.

PERSONAL: Played four years of basketball, two years of soccer and one year of baseball, tennis and track and field at Penobscot Valley High School in Howland, Maine... Did not play football in high school, as his school did not field a football team... Was an honorable mention all-state selection in both basketball and soccer.

DEGIII /	AR SEASON							
Year	Team	GP-GS	Rec	Yds	Avg	Lg	TD	STT
2009	NY Jets	5-1	1	2	2.0	2	0	0
2010	NY Jets	13-1	0	0	-	-	0	0
2011	NY Jets	16-9	5	58	11.6	41	0	0
2012	St. Louis	16-9	8	84	10.5	18	1	0
2013	New England	15-4	2	16	8.0	15	1	0
NFL tot	tals	65-24	16	160	10.0	41	2	0



PRO CAREER: The 6th year safety joins the Bears collecting 143 tackles - including 1 sack and 5 TFLs - 2 INTs, 10 PBUs ,3 FRs and 64 STTs after playing in 80 games with 14 starts for the Pittsburgh Steelers (2008-12) and the New York Giants (2013)... According to press box stats, his 64 STTs ranks tied for 10th since entering the league in 2008... Coming off of career-highs in tackles (70), sacks (1) and TFLs (4).

CAREER TRANSACTIONS: Selected by the Pittsburgh Steelers in the 6th round (194th overall) of the 2008 NFL Draft... Signed with the Steelers (7/14/08)... Waived by Pittsburgh (8/31/08)... Signed to the Steelers practice squad (11/10/08)... Signed with Pittsburgh (2/12/09)... Re-signed with the Steelers (4/17/12)... Signed with the New York Giants (3/14/13)... Signed with the Chicago Bears (3/11/14). SIGNED through 2015

2013 SEASON: Started 9-of-16 games, placing 4th on the Giants in tackles with a career-high 70 tackles... Also set careerhighs in sacks (1) and TFLs (4), while collecting 2 PBUs, 1 FR, 1 INT and 7 STTs... His 91-yard INT return was the 3rd longest in Giants history since 1941. GAMES PLAYED-STARTED: 16-9

PREVIOUS SEASONS: 2012 - Played in 16 games with 3 starts for Pittsburgh, accounting for 25 tackles - including 1 TFL - 2 PBUs and 1 FR... Collected 14 STTs, which placed second on the squad. 2011 - Appeared in 16 contests with the Steelers, racking up 24 tackles, his first career INT, 1 PBU and placed second on the team with 13 STTs... Recorded a 33-yard reception on a fake punt vs. TEN (10/9/11). 2010 - Started a pair of games in Pittsburgh while appearing in all 16... Credited with 18 tackles, 4 PBUs and 11 STTs. 2009 - Played in 16 contests for the Steelers after spending the majority of his rookie season on the Steelers practice squad... Accounted for 6 tackles, 1 PBU, 1 FR, and a career and team-high 19 STTs. 2008 - Spent final 2 months of regular season on Pittsburgh's practice squad after being released prior to the start of the season.

COLLEGE: Spent his first three years at the University of Michigan (2004-06) before transferring to West Virginia (2007) as a post-graduate transfer... Following his redshirt-junior year at Michigan (2006), used an NCAA rule to transfer to West Virginia that allowed seniors to transfer to another school and participate in athletics without sitting out a year due to their previous school not having a certain field in which they want to study... Started 18-of-35 career games for Michigan at safety and finished with 86 career tackles and 3 INTs... Earned a bachelor's degree in sport management from Michigan in May 2007... As a senior at WVU, started all 13 games at safety for the Mountaineers... Fourth-leading tackler on the team with 62 tackles, including 30 solo tackles... Tied for the team lead with 3 INTs for 75 yards... Also led the team in PBUs with 7... Named by the National Football Foundation and College Football Hall of Fame's Hampshire Honor Society as a scholar-athlete... Completed master's degree in sports administration... Used a medical redshirt season as a sophomore due to a shoulder injury... Played in the season opener against Northern Illinois but missed the remainder of the season.

PERSONAL: Set Woodland Hills High career receiving record with 54 catches... USA Today prep All-America... Quad-A Player of the Year from Pittsburgh Tribune-Review... All-state and Post-Gazette Fabulous 22... Pair of INTs in U.S. Army All-America game... Three-year track letterman... Is married to Jillian and they have one daughter, Ryan-Taylor... Was 1 of 28 players to participate the 2014 NFL Business Management & Entrepreneurial Program at the University of Notre Dame's Mendoza College of Business... The program covered topics such as financial literacy and analysis, investing for impact, and business plan development.



REGUL	AR SEASON																		
						Ta	ckles				Inter	ceptio	ns		F	umble	es	Mi	sc.
Year	Team		GP	GS	Tot	s	Α	Sk	Yds	No	Yds	Lg	TD	PD	FF	FR	Yds	TFL	STT
2008	Pittsburgh									PR	ACTIC	E SQU <i>E</i>	۱D						
2009	Pittsburgh		16	0	6	5	1	0.0	0.0	0	0	0	0	1	0	1	n/a	0	19
2010	Pittsburgh		16	2	18	14	4	0.0	0.0	0	0	0	0	4	0	0	0	0	11
2011	Pittsburgh		16	0	24	15	9	0.0	0.0	1	5	5	0	1	0	0	0	0	13
2012	Pittsburgh		16	3	25	20	5	0.0	0.0	l .	0	0	0	2	0	1	n/a	1	14
2012	NY Giants		16	9	70	43	27	1.0	4.0	1	91	91	0	2	0	1	n/a	4	7
NFL to			80	14	143	97	46	1.0	4.0	2	96	91	0	10	0	3	n/a	5	64
REGUL	AR SEASON																		
REGUL	AR SEASON					Ta	ckles				Inter	ceptio	ns		F	umble	es	Mi	sc.
REGUL Year	Team		GP	GS	Tot	Ta	ckles A	Sk	Yds	No	Inter Yds	ceptio	ns TD	PD	FF	umble FR	s Yds	Mi TFL	
			<b>GP</b> 3	<b>GS</b>	Tot 0			<b>Sk</b> 0.0	<b>Yds</b> 0.0	<b>No</b> 0				<b>PD</b> 0			-		
Year	<b>Team</b> Pittsburgh					S	Α				Yds	Lg	TD		<b>FF</b>	FR	Yds	TFL	STT
<b>Year</b> 2010 2011	Team		3	0	0	<b>S</b>	<b>A</b> 0	0.0	0.0	0	Yds 0	<b>Lg</b> 0	<b>TD</b>	0	FF	<b>FR</b> 0	Yds 0	TFL 0	<b>STT</b> 2
Year 2010 2011 Posts	Team Pittsburgh Pittsburgh eason UNDY'S GAM		3 1 <b>4</b>	0 1 <b>1</b>	0 4 <b>4</b>	<b>S</b> 0 4 <b>4</b>	<b>A</b> 0 0 <b>0</b>	0.0 0.0 <b>0.0</b>	0.0 0.0 <b>0.0</b> Seaso	0 0 <b>0</b> n Sta	Yds 0 0 0 rting F	Lg 0 0 0	TD 0 0 0	0 0 <b>0</b>	<b>FF</b> 0 2 <b>2 2</b> eason	FR 0 0 0 0 Reco	Yds 0 0 0 0	TFL 0 0	STT 2 1 3
Year 2010 2011 Posts YAN M	Team Pittsburgh Pittsburgh eason UNDY'S GAM	ELERS	3 1 4 ME D	0 1 1 EFEN:	0 4 <b>4</b> SIVE ST	\$ 0 4 <b>4 4 CATS</b> 4-	<b>A</b> 0 0 <b>0 1</b> 0 Rec	0.0 0.0 <b>0.0</b> gular	0.0 0.0 <b>0.0</b> Seaso	0 0 <b>0</b> n Sta	Yds 0 0 0 rting F	Lg 0 0 0	TD 0 0 0	0 0 <b>0</b> Posts	FF 0 2 2 2 eason 0-0	FR 0 0 0 0 Recoi	Yds 0 0 0 rd)	TFL 0 0 0	STT 2 1 3
Year 2010 2011 Posts YAN M	Team Pittsburgh Pittsburgh eason  UNDY'S GAM TTSBURGH STE W/L Opp.	ELERS Tkls-S	3 1 4 ME D	O 1 1 EFEN:	0 4 4 SIVE ST	S 0 4 4 4 TATS 4-	<b>A</b> 0 0 <b>0</b> 10 Res	0.0 0.0 <b>0.0</b> gular	0.0 0.0 <b>0.0</b> Seaso	0 0 <b>0</b> n Sta	Yds 0 0 0 rting F	Lg 0 0 0 0	TD 0 0 0	0 0 0 Posts	FF 0 2 2 2 eason 0-0 0-0	FR 0 0 0 0 0 0 0 0 0 0 0 0 0 0 0 0 0 0 0	Yds 0 0 0 rd)	TFL 0 0 0 0 0 0 0 0 0 0 0 0 0 0 0 0 0 0 0	\$TT 2 1 3 0 0 0
Year 2010 2011 Posts YAN M	Team Pittsburgh Pittsburgh eason UNDY'S GAM	ELERS	3 1 4 ME D	O 1 1 EFENS	0 4 <b>4</b> SIVE ST	\$ 0 4 <b>4 4 CATS</b> 4-	A 0 0 0 0 0 0 0 0 0 0 0 0 0 0 0 0 0 0 0	0.0 0.0 <b>0.0</b> gular	0.0 0.0 <b>0.0</b> Seaso	0 0 <b>0</b> n Sta	Yds 0 0 0 rting F	Lg 0 0 0	TD 0 0 0	0 0 <b>0</b> Posts	FF 0 2 2 2 eason 0-0	FR 0 0 0 0 0 0 0 0 0 0 0 0 0 0 0 0 0 0 0	Yds 0 0 0 rd)	TFL 0 0 0 0 0 0 0 0 0 0 0 0 0 0 0 0 0 0 0	STT 2 1 3
Year 2010 2011 Posts YAN M 009 PIT ate 1	Team Pittsburgh Pittsburgh eason  UNDY'S GAM ITSBURGH STE W/L Opp. W TEN	ELERS Tkls-S 2-2	3 1 4 ME D	O 1 1 EFEN:	0 4 4 SIVE ST	S 0 4 4 4 FATS 4-	A 0 0 0 0 0 0 0 0 0 0 0 0 0 0 0 0 0 0 0	0.0 0.0 <b>0.0</b> gular	0.0 0.0 <b>0.0</b> Seaso	0 0 <b>0</b> n Sta	Yds 0 0 0 rting F W L W	Lg 0 0 0 Record NE BAL at CIN	TD 0 0 0	0 0 0 Posts 2-1 0-0 0-0	FF 0 2 2 2 2 eason 0-0 0-0 0-0 0-0	FR 0 0 0 0 0 0 0 0 0 1 0 0 0 0 1 0 0 0 0	Yds 0 0 0 rd) -0 (-0 (-0 (-0 (-0 (-0 (-0 (-0 (-0 (-0 (	TFL 0 0 0 0 0 0 0 0 0 0 0 0 0 0 0 0 0 0 0	\$TT 2 1 <b>3</b> 0 0 0 0 0
Year 2010 2011 Posts YAN M 009 PII ate V /10 /20 /27	Team Pittsburgh Pittsburgh eason  UNDY'S GAM  TTSBURGH STE WL Opp. WL TEN L at CHI L at CHI L at CNI W SD	ELERS Tkls-S 2-2 0-0 0-0 0-0	3 1 4 4 ME D	0 1 1 EFEN: /L INT	0 4 4 SIVE ST	S 0 4 4 4 FATS 4-	A 0 0 0 0 0 0 0 0 0 0 0 0 0 0 0 0 0 0 0	0.0 0.0 0.0 gular	0.0 0.0 <b>0.0</b> Seaso	0 0 0 n Sta 10/30 11/6 11/13 11/27 12/4 12/8	Yds 0 0 0 rting F W L W W W	Lg 0 0 0 0 Record NE BAL at CIN at KC CIN CLE	TD 0 0 0	0 0 0 Posts: 2-1 0-0 0-0 10-7 0-0 0-0	eason  0-0 0-0 0-0 0-0 0-0 0-0	FR 0 0 0 0 0 0 0 0 0 0 0 0 0 0 0 0 0 0 0	Yds 0 0 0 rd) -0 ( -0 ( -5 -	TFL 0 0 0 0 0 0 0 0 0 0 0 0 0 0 0 0 0 0 0	STT 2 1 3 0 0 0 0 0 0 0 0 0 0 0 0 0 0 0 0 0 0
Year 2010 2011 Posts YAN M 009 PI1 ate V /10 /20 /27 0/4 0/11	Team Pittsburgh eason  UNDY'S GAM ITSBURGH STE W/L Opp. W TEN L at CHI L at CIN W SD W SD W at DET	ELERS Tkis-S 2-2 0-0 0-0 0-0 0-0	3 1 4 4 ME D	0 1 1 1 EFEN: 0.0 0.0	0 4 4 4 SIVE ST -Yds 0-0 0-0 0-0 0-0 0-0	S 0 4 4 4 FATS 4-	A 0 0 0 0 0 0 0 0 0 0 0 0 0 0 0 0 0 0 0	0.0 0.0 0.0 0.0 gular 0 0	0.0 0.0 <b>0.0</b> Seaso	0 0 0 n Sta 10/30 11/6 11/13 11/27 12/4 12/8 12/19	Yds 0 0 0 rting F W L W W W W	Lg 0 0 0 0 Record NE BAL at CIN at KC CIN CLE at SF	TD 0 0 0	0 0 0 0 Posts: 2-1 0-0 0-0 10-7 0-0 0-0 0-0	eason  0-0 0-0 0-0 0-0 0-0 0-0 0-0 0-0	FR 0 0 0 0 0 0 0 0 0 0 0 0 0 0 0 0 0 0 0	Yds 0 0 0 rd) -0 ( -0 ( -0 ( -0 ( -0 ( -0 ( -0 ( -0 (	TFL 0 0 0 0 0 0 0 0 0 0 0 0 0 0 0 0 0 0 0	STT 2 1 3 0 0 0 0 0 0 0 0 0 0 0 0 0 0 0 0 0 0
Year 2010 2011 Posts YAN M 009 PII ate V /10 /20 /27	Team Pittsburgh Pittsburgh eason  UNDY'S GAM  TTSBURGH STE WL Opp. WL TEN L at CHI L at CHI L at CNI W SD	ELERS Tkls-S 2-2 0-0 0-0 0-0	3 1 4 4 ME D	0 1 1 1 EFEN: 0.0 0.0 0.0 0.0 0.0	0 4 4 4 SIVE ST -Yds 0-0 0-0 0-0 0-0	S 0 4 4 4 FATS 4-	A 0 0 0 0 0 0 0 0 0 0 0 0 0 0 0 0 0 0 0	0.0 0.0 0.0 gular	0.0 0.0 <b>0.0</b> Seaso	0 0 0 n Sta 10/30 11/6 11/13 11/27 12/4 12/8	Yds 0 0 0 rting F W L W W W	Lg 0 0 0 0 Record NE BAL at CIN at KC CIN CLE	TD 0 0 0 0 (0-1	0 0 0 Posts: 2-1 0-0 0-0 10-7 0-0 0-0	eason  0-0 0-0 0-0 0-0 0-0 0-0	Recoi	Yds 0 0 0 rd) -0 ( -0 ( -5 -	TFL 0 0 0 0 0 0 0 0 0 0 0 0 0 0 0 0 0 0 0	STT 2 1 3 3 0 0 0 0 0 0 0 0 0 0 0 0 0 0 0 0 0

RYAN	MUND	Y'S GAM	E-BY-GA	ME DEF	ENSIVE	STATS	4-10	Regi	ılar Se	ason Star	ting I	Record ((	J-1 Posts	season	Record)				
2009 P	ITTSB	URGH STE	ELERS							10/30	w	NE	2-1	0-0	0-0	0	0	0	0
Date	W/L	Opp.	Tkls-S	Sk-YL	INT-Yds	PD	FF	FR	TFL	11/6	i.	BAL	0-0	0-0	0-0	0	0	0	0
9/10	W	TEN	2-2	0-0	0-0	0	0	0	0	11/13	w	at CIN	0-0	0-0	0-0	0	0	0	0
9/20	L	at CHI	0-0	0-0	0-0	0	0	0	0	11/27	W	at KC	10-7	0-0	1-5	1	0	0	0
9/27	L	at CIN	0-0	0-0	0-0	0	0	0	0	12/4	W	CIN	0-0	0-0	0-0	0	0	0	0
10/4	W	SD	0-0	0-0	0-0	0	0	0	0	12/8	W	CLE	0-0	0-0	0-0	0	0	0	0
10/11	W	at DET	0-0	0-0	0-0	0	0	0	0	12/19	L	at SF	0-0	0-0	0-0	0	0	0	0
10/18	W	CLE	0-0	0-0	0-0	0	0	0	0	12/24	W	STL	3-2	0-0	0-0	0	0	0	0
10/25	W	MIN	0-0	0-0	0-0	0	0	0	0	1/1	W	at CLE	0-0	0-0	0-0	0	0	0	0
11/9	W	at DEN	1-1	0-0	0-0	0	0	0	0	Totals			24-15	0-0	1-5	1	0	0	0
11/15	L	CIN	0-0	0-0	0-0	0	0	0	0	POSTSI									
11/22	L	at KC	0-0	0-0	0-0	0	0	0	0	1/8*	L	at DEN	4-4	0-0	0-0	0	2	0	0
11/29	L	at BAL	0-0	0-0	0-0	0	0	0	0										
12/6	L	OAK	0-0	0-0	0-0	1	0	1	0			JRGH STEE							
12/10	L	at CLE	0-0	0-0	0-0	0	0	0	0	Date	W/L	Opp.	Tkls-S		INT-Yds	PD	FF	FR	TFL
12/20	W	GB	0-0	0-0	0-0	0	0	0	0	9/9*	L	at DEN	3-2	0-0	0-0	1	0	0	n/a
12/27	W	BAL	2-1	0-0	0-0	0	0	0	0	9/16*	W	NYJ	5-4	0-0	0-0	0	0	1	n/a
1/3	W	at MIA	1-1	0-0	0-0	0	0	0	0	9/23*	L	at OAK	4-4	0-0	0-0	0	0	0	n/a
Totals	0-0		6-5	0-0	0-0	1	U	1	U	10/7	W	PHI at TEN	5-4 0-0	0-0 0-0	0-0 0-0	0	0	0	n/a n/a
2010 0	ITTODI	JRGH STE	ELEBE							10/11	W	at CIN	0-0	0-0	0-0	0	0	0	n/a
Date	W/L	Opp.	Tkis-S	Ch-∧i	INT-Yds	PD	FF	FR	TFL	10/21	W	WAS	5-3	0-0	0-0	0	0	0	n/a
9/12	W	ATL	0-0	0-0	0-0	0	0	0	0	11/4	W	at NYG	2-2	0-0	0-0	0	0	0	n/a
9/19	W	at TEN	0-0	0-0	0-0	0	0	0	0	11/12	W	KC	1-1	0-0	0-0	0	0	0	n/a
9/26	W	at TB	3-3	0-0	0-0	0	0	0	0	11/18	Ľ	BAL	0-0	0-0	0-0	1	0	0	n/a
10/3	Ľ	BAL	0-0	0-0	0-0	0	0	0	0	11/25	Ĺ	at CLE	0-0	0-0	0-0	Ö	0	0	n/a
10/17	W	CLE	0-0	0-0	0-0	1	0	0	0	12/2	w	at BAL	0-0	0-0	0-0	0	0	0	n/a
10/24	W	at MIA	0-0	0-0	0-0	0	ō	ō	ō	12/9	Ĺ	SD	0-0	0-0	0-0	0	0	0	n/a
10/31	L	at NO	0-0	0-0	0-0	0	0	0	0	12/16	L	at DAL	0-0	0-0	0-0	0	0	0	n/a
11/8	W	at CIN	0-0	0-0	0-0	0	0	0	0	12/23	L	CIN	0-0	0-0	0-0	0	0	0	n/a
11/14	L	NE	0-0	0-0	0-0	0	0	0	0	12/30	W	CLE	0-0	0-0	0-0	0	0	0	n/a
11/21	W	OAK	1-1	0-0	0-0	0	0	0	0	Totals	1-2		25-20	0-0	0-0	2	0	1	1
11/28	W	at BUF	0-0	0-0	0-0	0	0	0	0										
12/5	W	at BAL	0-0	0-0	0-0	0	0	0	0			RK GIANTS							
12/12	W	CIN	0-0	0-0	0-0	0	0	0	0	Date	W/L	Opp.	Tkls-S		INT-Yds	PD	FF	FR	TFL
12/19*	L	NYJ	4-1	0-0	0-0	1	0	0	0	9/8*	L	at DAL	6-4	0-0	1-91	1	0	0	n/a
12/23*		CAR	8-7	0-0	0-0	1	0	0	0	9/15*	L	DEN	8-6	0-0	0-0	0	0	1	n/a
1/2	W	at CLE	2-2	0-0	0-0	1	0	0	0	9/22*	L	at CAR	9-5	0-0	0-0	1	0	0	n/a
Totals			18-14	0-0	0-0	4	0	0	0	9/29*	L	at KC	2-1	0-0	0-0	0	0	0	n/a
POSTSE	EASUN W	BAL	0-0	0-0	0-0	0	0	0	0	10/6*	L	PHI at CHI	15-10	0-0 0-0	0-0 0-0	0	0	0	n/a
1/15 1/23	W	NY]	0-0	0-0	0-0	0	0	0	0	10/10*	W	MIN	2-1 5-3	0-0	0-0	0	0	0	n/a n/a
2/6	L	at GB	0-0	0-0	0-0	0	0	0	0	10/21"	W	at PHI	0-0	0-0	0-0	0	0	0	n/a
Totals		at ub	0-0	0-0	0-0	0	0	0	0	11/10	W	OAK	1-0	0-0	0-0	0	0	0	n/a
iotais	0-0		0-0	0-0	0-0	U	U	U	U	11/17	W	GB	0-0	0-0	0-0	0	0	0	n/a
2011 DI	TTSRII	RGH STEE	IFDS							11/24	Ľ	DAL	4-2	0-0	0-0	0	0	0	n/a
Date	W/L	Opp.	Tkls-S	Sk-YL	INT-Yds	PD	FF	FR	TFL	12/1	w	at WAS	0-0	0-0	0-0	0	0	0	n/a
9/11	L	at BAL	0-0	0-0	0-0	0	0	0	0	12/8	i.	at SD	2-2	0-0	0-0	0	0	0	n/a
9/18	w	SEA	0-0	0-0	0-0	0	Ö	0	0	12/15*	Ĺ	SEA	6-4	1-4	0-0	0	0	0	n/a
9/25	W	at IND	0-0	0-0	0-0	Ō	Ō	0	0	12/22*	W	at DET	10-5	0-0	0-0	0	Ō	0	n/a
10/2	L	at HOU	0-0	0-0	0-0	Ō	Ō	0	0	12/29	W	WAS	0-0	0-0	0-0	0	Ō	0	n/a
10/9	W	TEN	4-2	0-0	0-0	0	0	0	0	Totals	2-7		70-43	1-4	1-91	2	0	1	4
10/16	W	JAX	4-2	0-0	0-0	0	0	0	0										
10/23	W	at ARZ	1-1	0-0	0-0	0	0	0	0	*Denot	es Ga	me Starte	d						





PRO CAREER: Appeared in 39 games with 24 starts in three seasons in Chicago (2011-13), recording 77 tackles (36 solo), 6 sacks, 9 TFLs and 4 PBUs... Recorded first career sack in his NFL debut - a safety of Vikings QB Donovan McNabb vs. MIN (10/16/11)... First Bears player since at least 1970 to record safety in his NFL debut.

HONORS & AWARDS: 2011 - Brian Piccolo Award.

CAREER TRANSACTIONS: Drafted by Chicago in the second round (53rd overall) of the 2011 NFL Draft (4/29/11)... Signed by Chicago to a 4-year contract (7/29/11). SIGNED through 2014

2013 SEASON: Started 10-of-13 games... Missed 3 games with a toe injury... Set career highs in PBUs with 4 and in TFLs with 4.5... Added 29 tackles (13 solo) and 1.5 sacks... Recorded a career-high 8 tackles vs. DET (11/10). GAMES PLAYED-STARTED: 15-14

PREVIOUS SEASONS: 2012 - Played in 15 games and started 14... Collected 30 tackles (16 solo), 2.5 TFLs and set a career high in sacks (2.5). 2011 - Appeared in 11 games, collecting 18 tackles (7 solo), 2 sacks and 2 TFLs... Made NFL debut in Week 6 vs. MIN (10/16) and recorded first career sack - a safety of Vikings OB Donovan McNabb.

COLLEGE: Started 37-of-38 games played at Oregon State (2008-10)... Posted 129 tackles (60 solo), 14.0 sacks, 30.5 TFLs and 5 OB pressures... Two-time winner of Morris Trophy which goes to the top defensive lineman in the Pac 10... 2010 Pac 10 Pat Tillman defensive player-of-the-year... All-Pac 10 first-team as a junior and senior... All-Pac 10 honorable mention as a sophomore... Sophomore second-team All-American by College Football News... Two-time team captain... Semifinalist for Bednarik Award (nation's top defensive player) and named to Lombardi, Outland, Nagurski and Lott watch lists as a senior... Attended Snow College (2006-07) in Ephraim, Utah, where he redshirted as a freshman... Team went undefeated in the one season he played.

PERSONAL: Attended Timpview High School (Provo, Utah), but did not play football until his senior year... Earned all-region and all-division honors playing on the DL and OL... Lettered in track as well... Born in Tonga on the island of Vav'u... Moved to the United States at the age of 16 and did not speak English at the time.

					Ta	ckles	S			Inter	cepti	ons		Fı	ımble	es	Mis	c.
Year	Team	GP	GS	Tot	S	Α		Yds	No	Yds	Lg	TD	PD	FF	FR	Yds	TFL	STI
2011	Chicago	11	0	18	7	11	2.0	9.0	0	0	0	0	0	0	0	-	2.0	0
2012	Chicago	15	14	30	16	14	2.5	14.5	0	0	0	0	0	0	0	-	2.5	0
2013	Chicago	13	10	29.0	13	10	1.5	11.5	0	0	-	0	4	0	0	0	4.5	0
NFL to	otals	39	24	77	36	35	6.0	35.0	0	0	-	0	4	0	0	0	9.0	0
MPDII	IONAL STATS: Sa	iieties - I	. JdCK	eu QD L	01101	an IVII	DIVIDL	, iii eiic	20116	va. IVII	14 (10)	10/11	,.					
SEAS	ON / CAREER / F	LAYOFF H	IIGHS															
SEAS	ON / CAREER / F	LAYOFF H	11GHS 2013					Ca	areer					Pla	yoff			
	ON / CAREER / F		2013	DET (11	1/10)													
Tacki			<b>2013</b> . 8, vs.					Sa	ame					Nor	ie			



## STEPHEN PAEA GAME-BY-GAME DEFENSIVE STATS 14-9 Regular Season Starting Record

2011 CH	HICAGO	BEARS							
Date	W/L	Opp.	Tkls-S	Sk-YL	INT-Yds	PD	FF	FR	TFL
9/11	W	ATL			INACTIVE				
9/18	L	at NO			INACTIVE				
9/25	L	GB			INACTIVE				
10/2	W	CAR			INACTIVE				
10/10	L	at DET			INACTIVE				
10/16	W	MIN	1-1	1-7	0-0	0	0	0	0
10/23	W	at TB	1-0	0-0	0-0	0	0	0	0
11/7	W	at PHI	0-0	0-0	0-0	0	0	0	0
11/13	W	DET	1-0	0-0	0-0	0	0	0	0
11/20	W	SD	2-1	0-0	0-0	0	0	0	0
11/27	L	at OAK	2-0	0-0	0-0	0	0	0	0
12/4	L	KC	5-2	0-0	0-0	0	0	0	1
12/11	L	at DEN	2-1	1-2	0-0	0	0	0	0
12/18	L	SEA	1-0	0-0	0-0	0	0	0	1
12/25	L	at GB	3-2	0-0	0-0	0	0	0	0
1/1	W	at MIN	0-0	0-0	0-0	0	0	0	0
Totals	0-0		18-7	2.0-9.0	0-0	0	0	0	2
2012 C		BEARS							
Date	W/L	Opp.	Tkls-S	Sk-YL	INT-Yds	PD	FF	FR	TFL
Date 9/9		Opp.	0-0	0-0	0-0	0	0	0	0
<b>Date</b> 9/9 9/13*	W/L W L	Opp. IND at GB	0-0 4-2	0-0 0-0	0-0 0-0	0	0	0	0
Date 9/9 9/13* 9/23*	W/L W L W	Opp. IND at GB STL	0-0 4-2 1-1	0-0 0-0 0.5-5	0-0 0-0 0-0	0 0 0	0 0 0	0 0 0	0 0 0
9/9 9/13* 9/23* 10/1*	W/L W L W	Opp. IND at GB STL at DAL	0-0 4-2 1-1 0-0	0-0 0-0 0.5-5 0-0	0-0 0-0 0-0 0-0	0 0 0	0 0 0	0 0 0	0 0 0
9/9 9/13* 9/23* 10/1* 10/7*	W/L W L W	Opp. IND at GB STL at DAL at JAX	0-0 4-2 1-1 0-0 1-1	0-0 0-0 0.5-5 0-0 0-0	0-0 0-0 0-0 0-0 0-0	0 0 0 0	0 0 0 0	0 0 0 0	0 0 0 1
9/9 9/13* 9/23* 10/1* 10/7* 10/22*	W/L W L W W W	Opp. IND at GB STL at DAL at JAX DET	0-0 4-2 1-1 0-0 1-1 1-0 0	0-0 0-0 0.5-5 0-0 0-0	0-0 0-0 0-0 0-0 0-0 0-0	0 0 0 0	0 0 0 0 0	0 0 0 0 0	0 0 0 1 0
9/9 9/13* 9/23* 10/1* 10/7* 10/22* 10/28*	W/L W L W W W	Opp. IND at GB STL at DAL at JAX DET CAR	0-0 4-2 1-1 0-0 1-1 1-0 0 3-1	0-0 0-0 0.5-5 0-0 0-0 .5-0.5	0-0 0-0 0-0 0-0 0-0 0-0	0 0 0 0 0	0 0 0 0 0	0 0 0 0 0	0 0 0 1 0 0
9/9 9/13* 9/23* 10/1* 10/7* 10/22* 10/28* 11/4*	W/L W L W W W W	Opp. IND at GB STL at DAL at JAX DET CAR at TEN	0-0 4-2 1-1 0-0 1-1 1-0 0 3-1 1-1	0-0 0-0 0.5-5 0-0 0-0 .5-0.5 0-0	0-0 0-0 0-0 0-0 0-0 0-0 0-0	0 0 0 0 0 0	0 0 0 0 0 0	0 0 0 0 0 0	0 0 0 1 0 0
Date 9/9 9/13* 9/23* 10/1* 10/7* 10/22* 10/28* 11/4* 11/11*	W/L W L W W W W W	Opp. IND at GB STL at DAL at JAX DET CAR at TEN HOU	0-0 4-2 1-1 0-0 1-1 1-0 0 3-1 1-1 4-2	0-0 0-0 0.5-5 0-0 0-0 .5-0.5 0-0 0.5-6 0-0	0-0 0-0 0-0 0-0 0-0 0-0 0-0 0-0	0 0 0 0 0 0	0 0 0 0 0 0	0 0 0 0 0 0	0 0 0 1 0 0 1
Date 9/9 9/13* 9/23* 10/1* 10/7* 10/22* 10/28* 11/4* 11/11* 11/19*	W/L W L W W W W W L L	Opp. IND at GB STL at DAL at JAX DET CAR at TEN HOU at SF	0-0 4-2 1-1 0-0 1-1 1-0 0 3-1 1-1 4-2 2-0	0-0 0-0 0.5-5 0-0 0-0 .5-0.5 0-0 0.5-6 0-0	0-0 0-0 0-0 0-0 0-0 0-0 0-0 0-0 0-0	0 0 0 0 0 0 0	0 0 0 0 0 0 0	0 0 0 0 0 0 0	0 0 0 1 0 0 1 0
Date 9/9 9/13* 9/23* 10/1* 10/7* 10/22* 10/28* 11/4* 11/11* 11/19* 11/25*	W/L W L W W W W W L L	Opp. IND at GB STL at DAL at JAX DET CAR at TEN HOU at SF MIN	0-0 4-2 1-1 0-0 1-1 1-0 0 3-1 1-1 4-2 2-0 2-2	0-0 0-0 0.5-5 0-0 0-0 .5-0.5 0-0 0.5-6 0-0 0-0	0-0 0-0 0-0 0-0 0-0 0-0 0-0 0-0 0-0 0-0	0 0 0 0 0 0 0	0 0 0 0 0 0 0	0 0 0 0 0 0 0	0 0 0 1 0 0 1 0 0
9/9 9/13* 9/23* 10/1* 10/7* 10/22* 10/28* 11/4* 11/11* 11/19* 11/25* 12/2*	W/L W L W W W W L L W W L L	Opp. IND at GB STL at DAL at JAX DET CAR at TEN HOU at SF MIN SEA	0-0 4-2 1-1 0-0 1-1 1-0 0 3-1 1-1 4-2 2-0	0-0 0-5-5 0-0 0-0 0-5-0.5 0-0 0.5-6 0-0 0-0 0-0	0-0 0-0 0-0 0-0 0-0 0-0 0-0 0-0 0-0 0-0	0 0 0 0 0 0 0	0 0 0 0 0 0 0	0 0 0 0 0 0 0	0 0 0 1 0 0 1 0
9/9 9/13* 9/23* 10/1* 10/7* 10/22* 10/28* 11/4* 11/11* 11/19* 11/25* 12/2*	W/L W L W W W W L L W L L L L	Opp. IND at GB STL at DAL at JAX DET CAR at TEN HOU at SF MIN SEA at MIN	0-0 4-2 1-1 0-0 1-1 1-0 0 3-1 1-1 4-2 2-0 2-2 4-2	0-0 0-5-5 0-0 0-0 .5-0.5 0-0 0.5-6 0-0 0-0 1-3	0-0 0-0 0-0 0-0 0-0 0-0 0-0 0-0 0-0 0-0	0 0 0 0 0 0 0 0 0 0 0 0	0 0 0 0 0 0 0	0 0 0 0 0 0 0	0 0 0 1 0 0 1 0 0 0
9/9 9/13* 9/23* 10/1* 10/7* 10/22* 10/28* 11/4* 11/119* 11/25* 12/2* 12/9 12/16*	W/L W L W W W C L L L L	Opp. IND at GB STL at DAL at JAX DET CAR at TEN HOU at SF MIN SEA at MIN GB	0-0 4-2 1-1 0-0 1-1 1-0 0 3-1 1-1 4-2 2-0 2-2 4-2	0-0 0-5-5 0-0 0-0 .5-0.5 0-0 0.5-6 0-0 0-0 1-3	0-0 0-0 0-0 0-0 0-0 0-0 0-0 0-0 0-0 0-0			0 0 0 0 0 0 0 0 0 0 0 0 0	0 0 0 1 0 0 1 0 0 0
9/9 9/13* 9/23* 10/1* 10/7* 10/22* 11/4* 11/11* 11/19* 11/25* 12/2*	W/L W L W W W L L W L L W	Opp. IND at GB STL at DAL DET CAR at TEN HOU at SF MIN SEA at MIN GB at ARZ	0-0 4-2 1-1 0-0 1-1 1-0 0 3-1 1-1 4-2 2-2 4-2	0-0 0-5-5 0-0 0.5-5 0-0 0.5-6 0-0 0-0 1-3 II 0-0	0-0 0-0 0-0 0-0 0-0 0-0 0-0 0-0 0-0 0-0				0 0 0 1 0 0 1 0 0 0 0
9/9 9/13* 9/23* 10/1* 10/7* 10/22* 10/28* 11/4* 11/119* 11/25* 12/2* 12/9 12/16*	W/L W L W W W C L L L L	Opp. IND at GB STL at DAL at JAX DET CAR at TEN HOU at SF MIN SEA at MIN GB	0-0 4-2 1-1 0-0 1-1 1-0 0 3-1 1-1 4-2 2-0 2-2 4-2	0-0 0-0 0.5-5 0-0 0-0 .5-0.5 0-0 0.5-6 0-0 0-0 1-3 II 0-0 0-0	0-0 0-0 0-0 0-0 0-0 0-0 0-0 0-0 0-0 0-0			0 0 0 0 0 0 0 0 0 0 0 0 0	0 0 0 1 0 0 1 0 0 0

2013 C	HICAG	O BEARS							
Date	W/L	Орр.	Tkls-S	Sk-YL	INT-Yds	PD	FF	FR	TFL
9/8*	W	CIN	4.5-0	0.5-2.5	0-0	0	0	0	2
9/15*	W	MIN	2-2	0-0	0-0	0	0	0	0
9/22*	W	at PIT	2-2	0-0	0-0	0	0	0	0
9/29*	L	at DET	1-0	0-0	0-0	0	0	0	1
10/6	L	NO			INACTIVE				
10/10	W	NYG			INACTIVE				
10/20*	L	at WAS	3-2	0-0	0-0	0	0	0	0
11/4*	W	at GB	4-1	0-0	0-0	0	0	0	1
11/10*	L	DET	8-4	0-0	0-0	2	0	0	0
11/17*	W	BAL	1-1	0-0	0-0	0	0	0	0
11/24	L	at STL			INACTIVE				
12/1*	L	at MIN	2-1	1-9	0-0	2	0	0	0
12/9*	W	DAL	0-0	0-0	0-0	0	0	0	0
12/15	W	at CLE	0-0	0-0	0-0	0	0	0	0.5
12/22	L	at PHI	1-0	0-0	0-0	0	0	0	0
12/29		GB	0-0	0-0	0-0	0	0	0	0
Totals	5-4		29-131	.5-11.5	0-0	4	0	0	4.5

<sup>\*</sup>Denotes Game Started

## **PACESETTERS** 1st Year-Tkls 2nd Year-Tkls 3rd Year-Tkls 3-Year Total <u>Player</u> Brian Urlacher...... 2000-165...... .....2001-148 ...... .....2002-214 ...... Doug Plank 1975-123 1976-132 1977-71 326 Mike Brown......2000-118......2001-86......2002-111.......315





PRO CAREER: Saw action in 4 games, completing 10-of-15 pass attempts for 59 yards with 2 INT, all with the Cincinnati Bengals (2008-11)... Was originally drafted by the Washington Redskins in the 6th round (205th overall) of the 2007 NFL Draft... Also spent time with the Jacksonville Jaguars (2012) and enters his second season with the Chicago Bears (2013).

CAREER TRANSACTIONS: Originally drafted by the Washington Redskins in the 6th round (205th overall) of the 2007 draft... Waived by the Redskins (9/2/07)... Signed by the Cincinnati Bengals (1/30/08)... Waived by the Bengals (8/27/11)... Signed by the Jacksonville Jaquars (5/7/12)... Signed by the Chicago Bears (8/17/13)... Waived by Chicago (8/30/13)... Signed by the Bears (10/22/13)... Signed a one-year contract with the Bears. SIGNED through 2014

PREVIOUS SEASONS: 2010 - Played in 1 game completing 3-of-3 pass attempts for 18 yards. 2008 - Appeared in 3 games throwing for 41 yards on 12 attempts with 7 completions... Added 1 rushing attempt for 4 yards.

COLLEGE CAREER: Played 4 seasons at Texas El-Paso, setting school records for career passing yards (11,084) and TD passes (88)... Finished career ranked 13th in NCAA Division I annals in TD passes and ranked 19th in passing yards... Had 851 career completions in 1,427 attempts (59.6 pct.)... Set school single-season marks as a senior for passing yards (3,595), completions (282), completion percentage (65.7) and passer efficiency (149.6 rating)... Played in 46 career games with 42 starts... Set school single-mark as a senior for passing yards (3,595), completions (282), completion percentage (65.7) and passer efficiency (149.6) Majored in communications... Redshirted in 2002.

PERSONAL: Attended Mission Viejo High School... Threw for 1,300 yards and 14 TDs as a senior... Also participated in baskethall and track

REGUL	AR SEASON											
/ear	Team	GP-GS	Att	Cmp	Pct	Yds	Yds/Att	TD	Int	Lg	Sk-Yds	Rating
2008	Cincinnati	3-0	12	7	58.3	41	3.4	0	2	13	2-11	25.3
2009	Cincinnati	0-0	0	0	-	0	-	0	0	-	0-0	-
2010	Cincinnati	1-0	3	3	100.0	18	6.0	0	0	7	2-20	91.7
2012	Jacksonville	0-0	0	0	-	0	-	0	0	-	0-0	-
2013	Chicago	0-0	0	0	-	0	-	0	0	-	0-0	-
		4.0	15	10	00.7			0	2	13	4-31	34.4
NFL to ADDIT	tais IONAL STATS: Ru	4-0 shing - 200			66.7	59	3.9	U	2	13	4-31	34.4
ADDIT		shing - 2008	3, 1 for 4		66.7	59	3.9	U	2	13	4-31	34.4
ADDIT	IONAL STATS: Ru	shing - 2008	3, 1 for 4		66.7	Caree				Playo		34.4
ADDIT SEASO	IONAL STATS: Ru	shing - 2008 AYOFF HIGHS	3, 1 for 4	l yds.		Caree	er			Playo		34.4
ADDIT SEASO Attem	IONAL STATS: Ru	201 AYOFF HIGHS 201	3, 1 for 4	l yds.		<b>Caree</b> 6, at I	er IND (12/7/08	3)		<b>Playo</b> None		34.4
ADDIT SEASO Attem Compl	IONAL STATS: Ru In / Career / Pl pts	AYOFF HIGHS 201Nor	3, 1 for 4 3 ne	ł yds.		<b>Caree</b> 6, at I	er IND (12/7/08 IND (12/7/08	3)		<b>Playo</b> None		34.4
ADDIT SEASO Attem Compl Passir	IONAL STATS: Ru IN / CAREER / PL pts letions	AYOFF HIGHS 201NorNor	3 3 ne	l yds.		<b>Caree</b> 6, at I 4, at I	er IND (12/7/08 IND (12/7/08 IND (12/7/0	3)		Playo None None		34.4
ADDIT SEASO Attem Compl Passii TD Pas	IONAL STATS: Ru IN / CAREER / PL pts etions	AYOFF HIGHS 201	3 3 ne ne	l yds.		Caree 6, at I 4, at I 30, at	er IND (12/7/08 IND (12/7/08 IND (12/7/0	3)		Playo None None None		34.4



## STEPHEN PAEA GAME-BY-GAME DEFENSIVE STATS 14-9 Regular Season Starting Record

2011 CH	HICAGO	BEARS							
Date	W/L	Opp.	Tkls-S	Sk-YL	INT-Yds	PD	FF	FR	TFL
9/11	W	ATL			INACTIVE				
9/18	L	at NO			INACTIVE				
9/25	L	GB			INACTIVE				
10/2	W	CAR			INACTIVE				
10/10	L	at DET			INACTIVE				
10/16	W	MIN	1-1	1-7	0-0	0	0	0	0
10/23	W	at TB	1-0	0-0	0-0	0	0	0	0
11/7	W	at PHI	0-0	0-0	0-0	0	0	0	0
11/13	W	DET	1-0	0-0	0-0	0	0	0	0
11/20	W	SD	2-1	0-0	0-0	0	0	0	0
11/27	L	at OAK	2-0	0-0	0-0	0	0	0	0
12/4	L	KC	5-2	0-0	0-0	0	0	0	1
12/11	L	at DEN	2-1	1-2	0-0	0	0	0	0
12/18	L	SEA	1-0	0-0	0-0	0	0	0	1
12/25	L	at GB	3-2	0-0	0-0	0	0	0	0
1/1	W	at MIN	0-0	0-0	0-0	0	0	0	0
Totals	0-0		18-7	2.0-9.0	0-0	0	0	0	2
2012 C	HICAGO	BEARS							
2012 Cl Date	HICAGO W/L	OBEARS Opp.	Tkls-S	Sk-YL	INT-Yds	PD	FF	FR	TFL
			Tkis-S 0-0	Sk-YL 0-0	INT-Yds 0-0	<b>PD</b> 0	<b>FF</b> 0	FR 0	TFL 0
Date	W/L	Opp. IND at GB		0-0 0-0					
<b>Date</b> 9/9	W/L W	Opp.	0-0	0-0	0-0	0	0	0	0
<b>Date</b> 9/9 9/13*	W/L W L	Opp. IND at GB	0-0 4-2	0-0 0-0	0-0 0-0	0	0	0	0
<b>Date</b> 9/9 9/13* 9/23*	W/L W L W	Opp. IND at GB STL at DAL at JAX	0-0 4-2 1-1 0-0 1-1	0-0 0-0 0.5-5 0-0 0-0	0-0 0-0 0-0	0 0 0 0 0	0 0 0 0	0 0 0 0	0 0 0 1
9/9 9/13* 9/23* 10/1*	W/L W L W	Opp. IND at GB STL at DAL	0-0 4-2 1-1 0-0 1-1	0-0 0-0 0.5-5 0-0	0-0 0-0 0-0 0-0	0 0 0	0 0 0	0 0 0	0 0 0
9/9 9/13* 9/23* 10/1* 10/7*	W/L W L W W	Opp. IND at GB STL at DAL at JAX	0-0 4-2 1-1 0-0 1-1	0-0 0-0 0.5-5 0-0 0-0 .5-0.5	0-0 0-0 0-0 0-0 0-0	0 0 0 0 0 0	0 0 0 0	0 0 0 0	0 0 0 1
9/9 9/13* 9/23* 10/1* 10/7* 10/22*	W/L W L W W W	Opp. IND at GB STL at DAL at JAX DET	0-0 4-2 1-1 0-0 1-1 1-0 0	0-0 0-0 0.5-5 0-0 0-0	0-0 0-0 0-0 0-0 0-0 0-0	0 0 0 0 0 0	0 0 0 0 0	0 0 0 0 0	0 0 0 1 0
9/9 9/13* 9/23* 10/1* 10/7* 10/22* 10/28*	W/L W L W W W	Opp. IND at GB STL at DAL at JAX DET CAR at TEN HOU	0-0 4-2 1-1 0-0 1-1 1-0 0 3-1 1-1 4-2	0-0 0-0 0.5-5 0-0 0-0 .5-0.5 0-0 0.5-6 0-0	0-0 0-0 0-0 0-0 0-0 0-0	0 0 0 0 0 0 0 0 0	0 0 0 0 0 0 0 0 0	0 0 0 0 0	0 0 0 1 0 0 1 0 0 0
9/9 9/13* 9/23* 10/1* 10/7* 10/22* 10/28* 11/4*	W/L W L W W W W	Opp. IND at GB STL at DAL at JAX DET CAR at TEN	0-0 4-2 1-1 0-0 1-1 1-0 0 3-1 1-1	0-0 0-0 0.5-5 0-0 0-0 .5-0.5 0-0	0-0 0-0 0-0 0-0 0-0 0-0 0-0	0 0 0 0 0 0	0 0 0 0 0 0 0	0 0 0 0 0 0	0 0 0 1 0 0
Date 9/9 9/13* 9/23* 10/1* 10/7* 10/22* 10/28* 11/4* 11/11*	W/L W L W W W W W	Opp. IND at GB STL at DAL at JAX DET CAR at TEN HOU	0-0 4-2 1-1 0-0 1-1 1-0 0 3-1 1-1 4-2	0-0 0-5-5 0-0 0-0 .5-0.5 0-0 0.5-6 0-0 0-0	0-0 0-0 0-0 0-0 0-0 0-0 0-0 0-0	0 0 0 0 0 0 0 0 0	0 0 0 0 0 0 0 0 0	0 0 0 0 0 0	0 0 0 1 0 0 1 0
9/9 9/13* 9/23* 10/1* 10/7* 10/22* 10/28* 11/4* 11/11* 11/19* 11/25* 12/2*	W/L W L W W W W W L L	Opp. IND at GB STL at DAL at JAX DET CAR at TEN HOU at SF MIN SEA	0-0 4-2 1-1 0-0 1-1 1-0 0 3-1 1-1 4-2 2-0	0-0 0-5-5 0-0 0-0 0-5-0.5 0-0 0.5-6 0-0 0-0 0-0	0-0 0-0 0-0 0-0 0-0 0-0 0-0 0-0 0-0 0-0	0 0 0 0 0 0	0 0 0 0 0 0	0 0 0 0 0 0 0	0 0 0 1 0 0 1 0 0 0 0
9/9 9/13* 9/23* 10/1* 10/7* 10/22* 10/28* 11/4* 11/19* 11/25* 12/2* 12/9	W/L W L W W W W W L L	Opp. IND at GB STL at DAL at JAX DET CAR at TEN HOU at SF MIN	0-0 4-2 1-1 0-0 1-1 1-0 0 3-1 1-1 4-2 2-0 2-2	0-0 0-5-5 0-0 0-0 0-5-0.5 0-0 0.5-6 0-0 0-0 0-0	0-0 0-0 0-0 0-0 0-0 0-0 0-0 0-0 0-0 0-0	0 0 0 0 0 0 0 0 0 0 0 0	0 0 0 0 0 0 0 0 0 0 0	0 0 0 0 0 0 0	0 0 0 1 0 0 1 0 0
9/9 9/13* 9/23* 10/1* 10/7* 10/22* 10/28* 11/4* 11/119* 11/25* 12/2* 12/9 12/16*	W/L W U W W W W U U W U U U U U U U U U U	Opp. IND at GB STL at DAL at JAX DET CAR at TEN HOU at SF MIN SEA at MIN GB	0-0 4-2 1-1 0-0 1-1 1-0 0 3-1 1-1 4-2 2-0 2-2 4-2	0-0 0-5-5 0-0 0-0 .5-0.5 0-0 0.5-6 0-0 0-0 1-3	0-0 0-0 0-0 0-0 0-0 0-0 0-0 0-0 0-0 0-0	0 0 0 0 0 0 0 0 0 0 0 0 0 0 0	0 0 0 0 0 0 0 0 0 0 0 0 0 0 0	0 0 0 0 0 0 0 0 0 0 0 0 0	0 0 0 1 0 0 1 0 0
9/9 9/13* 9/23* 10/1* 10/7* 10/22* 10/28* 11/4* 11/19* 11/25* 12/2* 12/9	W/L W L W W W W L L W L L L L	Opp. IND at GB STL at DAL at JAX DET CAR at TEN HOU at SF MIN SEA at MIN	0-0 4-2 1-1 0-0 1-1 1-0 0 3-1 1-1 4-2 2-0 2-2 4-2	0-0 0-0 0.5-5 0-0 0-0 .5-0.5 0-0 0.5-6 0-0 0-0 1-3	0-0 0-0 0-0 0-0 0-0 0-0 0-0 0-0 0-0 0-0	0 0 0 0 0 0 0 0 0 0 0 0	0 0 0 0 0 0 0 0 0 0 0 0	0 0 0 0 0 0 0	0 0 0 1 0 0 1 0 0
9/9 9/13* 9/23* 10/1* 10/7* 10/22* 10/28* 11/4* 11/119* 11/25* 12/2* 12/9 12/16*	W/L W U W W W W U U W U U U U U U U U U U	Opp. IND at GB STL at DAL at JAX DET CAR at TEN HOU at SF MIN SEA at MIN GB	0-0 4-2 1-1 0-0 1-1 1-0 0 3-1 1-1 4-2 2-0 2-2 4-2	0-0 0-0 0.5-5 0-0 0-0 .5-0.5 0-0 0.5-6 0-0 0-0 1-3 	0-0 0-0 0-0 0-0 0-0 0-0 0-0 0-0 0-0 0-0	0 0 0 0 0 0 0 0 0 0 0 0 0 0 0		0 0 0 0 0 0 0 0 0 0 0 0 0	0 0 0 1 0 0 1 0 0

2013 C	HICAG	O BEARS							
Date	W/L	Opp.	Tkls-S	Sk-YL	INT-Yds	PD	FF	FR	TFL
9/8*	W	CIN	4.5-0	0.5-2.5	0-0	0	0	0	2
9/15*	W	MIN	2-2	0-0	0-0	0	0	0	0
9/22*	W	at PIT	2-2	0-0	0-0	0	0	0	0
9/29*	L	at DET	1-0	0-0	0-0	0	0	0	1
10/6	L	NO			INACTIVE				
10/10	W	NYG			INACTIVE				
10/20*	L	at WAS	3-2	0-0	0-0	0	0	0	0
11/4*	W	at GB	4-1	0-0	0-0	0	0	0	1
11/10*	L	DET	8-4	0-0	0-0	2	0	0	0
11/17*	W	BAL	1-1	0-0	0-0	0	0	0	0
11/24	L	at STL			INACTIVE				
12/1*	L	at MIN	2-1	1-9	0-0	2	0	0	0
12/9*	W	DAL	0-0	0-0	0-0	0	0	0	0
12/15	W	at CLE	0-0	0-0	0-0	0	0	0	0.5
12/22	L	at PHI	1-0	0-0	0-0	0	0	0	0
12/29		GB	0-0	0-0	0-0	0	0	0	0
Totals	5-4		29-131	.5-11.5	0-0	4	0	0	4.5

<sup>\*</sup>Denotes Game Started

### **BEARS ROOKIE OB PERFORMANCES** (in First NFL start, 1965-2011) Kyle Orton 9/11/2005 at WAS L. 9-7 15-28-141 (53.5) 52.8 W, 23-13 Craig Krenzel 10/31/2004 vs. SF 13-25-168 (52.0) Rex Grossman 12/14/2003 vs. MIN W, 13-10 13-30-157 (43.3) 0-0 60.0 Cade McNown 10/17/1999 vs. PHI L, 16-20 17-33-255 (51.5) 62.1 L, 17-31 18-41-153 (43.9) 62.3 Moses Moreno 11/29/1998 vs. TB Will Furrer L, 14-27 12/27/1992 at DAL 9-23-89 (39.1) 0-3 Jim McMahon 11/21/1982 vs. DET W, 20-17 16-27-233 (59.3) 2-3 72.5 Bob Avellini 11/30/1975 at GB L, 7-28 9-25-109 (36.0) 0-3 10.7 Gary Huff 12/2/1973 vs. LARams L, 0-26 9-19-99 (47.4) 0-0 58.9 **Bobby Douglass** 10/19/1969 at DET L, 7-13 4-9-41 (44.4) 1-0 95.1





PRO CAREER: 4-time Pro Bowler (2008-11), entering his 10th season, having started 89-of-109 contests, totaling 331.5 tackles (183 solo), 28.5 sacks, 26 TFLs, 18 PBUs, 5 FFs and 13 FRs... Spent his entire career with the Dallas Cowboys (2005-13) before joining the Bears (2013)... Has appeared in at least 15 games in six (2006-11) of his previous nine NFL seasons including starting all 16 contests in four seasons (2008-11).

HONORS & AWARDS: 2011 - Pro Bowl. 2010 - Pro Bowl. 2009 - Pro Bowl. 2008 - Pro Bowl.

CAREER TRANSACTIONS: Drafted in the seventh-round (224th overall) by the Dallas Cowboys (4/25/05)... Waived by the Cowboys (10/16/13)... Signed by the Chicago Bears (11/6/13)... Signed a two-year extension with the Bears (3/5/14)... SIGNED through 2015

2013 SEASON: Placed on the PUP list by the Dallas Cowboys before the start of the season... Came to Chicago in November after being weaved by the Cowboys in October... Started 4-of-5 games with the Bears, collecting 14.5 tackles, 1.5 sacks and 1 TFL.

PREVIOUS SEASONS: 2012 - Started 6-of-6 games notching 25 tackles... Missed the first four games of the season with an ankle injury... Missed the final six games with a groin injury. 2011 - Started all 16 games, tallying 42 tackles, 2 sacks and 1 FR. 2010 - Started all 16 contests compiling 34 tackles, 3.5 sacks, 1 PBU, 1 FF and 2 FRs. 2009 - Started 16/16 games while racking up 83 tackles, 6 sacks, 3 PBUs, 3 FFs and 4 FRs. 2008 - Started all 16 games for the first time in his career... Credited with 83 tackles, 7.5 sacks and 1 FR. 2007 - Made 14 starts recording 28 tackles, 3 sacks and 2 FRS. 2006 - Played in 15 games tallying 17 tackles, 4 sacks, 1 PBU, 1 FF and 1 FR. 2005 - As a rookie started 1-of-4 games recording 5 tackles and 1 sack.

COLLEGE: Moved from defensive end to defensive tackle in his senior season and started all 13 games, tying his careerhigh with 37 tackles while also adding TFLs and 1 sack... Helped the Tigers finish 13-0 by defeating Virginia Tech in the Sugar Bowl, in which he made 3 tackles... Played in 9 games as a junior reserve defensive end, making 7 tackles, including 1 TFL.. Before his sophomore year, moved from tight end to defensive end during spring drills and started 8-of-12 games and tied a career-high with 37 tackles, including a career-high 10 TFLs... He also had 2 FFs and a sack... As a freshman tight end, played in all 12 games, with 1 start, and had 3 catches for 38 yards.

PERSONAL: Earned all-state and honorable mention All-USA Today honors after catching 46 passes for 701 yards and 7 touchdowns as a senior at Lowndes County High School in Valdosta, Ga.... Finished his prep career as one of the top-rated tight ends in the southeast... Also lettered in track and basketball for Lowndes, averaging 18.0 points and 18.0 rebounds per-game as a junior.



		J	ERE	MI/	٩н	R.A	\TL	IFF'S	5 N	FL	STA	۱T۶	STI	CS			
REGUL	AR SEASON																
					T	ackle	es			Inter	cepti	ons		F	umble	es	
Year	Team	GP	GS	Tot	s	Α	Sk	Yds	No	Yds	Lg	TD	PD	FF	FR	Yds	TFL
2005	Dallas	4	1	5	2	3	1.0	7.0	0	0	-	0	0	0	0	0	0
2006	Dallas	15	0	17	13	4	4.0	27.0	0	0	-	0	1	1	3	0	0
2007	Dallas	15	14	28	15	13	3.0	17.0	0	0	-	0	4	0	2	0	4.0
2008	Dallas	16	16	83	43	40	7.5	56.0	0	0	-	0	4	0	1	0	6.0
2009	Dallas	16	16	83	33	50	6.0	43.0	0	0	-	0	2	3	4	0	8.0
2010	Dallas	16	16	34	25	9	3.5	28.0	0	0	-	0	2	1	2	0	0
2011	Dallas	16	16	42	28	14	2.0	9.0	0	0	-	0	5	0	1	0	6.0
2012	Dallas	6	6	25	15	10	0.0	0.0	0	0	-	0	0	0	0	0	1.0
2013	Chicago	5	4	14.5	9	3	1.5	7.0	0	0	-	0	0	0	0	0	1.0
NFL to	tals	109	89	331.5	183	146	28.5	194.0	0	0	-	0	18	5	13	0	26.0

CEVCUM	/ CADEED	/ DI AVOEE	HIGH

	2013	Career	Playoff
Tackles	4, twice	.8, five times	6, vs. MIN (1/17/10)
Solos	3, vs. GB (12/29)	.5, six times	3, vs. MIN (1/17/10)
Sacks	1, vs. DAL (12/9)	.2, three times	1, vs. MIN (1/17/10)

## POSTSEASON

					T	ackle	s			Inter	cepti	ons		F	ımble	es	
Year	Team	GP	GS	Tot	s	Α	Sk	Yds	No	Yds	Lg	TD	PD	FF	FR	Yds	TFL
2006	Carolina	1	0	1	1	0	0.0	0.0	0	0	-	-	0	0	0	0	0
2007	Carolina	1	1	2	1	1	0.0	0.0	0	0	-	-	0	0	0	0	0
2009	Carolina	2	2	7	3	4	1.0	7.0	0	0	-	-	0	0	0	0	0
Posts	eason	4	3	10	5	5	1.0	7.0	0	0	-	-	0	0	0	0	0

JEREMIAH RATLIFF GAME-BY-GAME DEFENSIVE STATS 52-37 (2-2 Bears) Regular Season Starting Record (1-2 Postseason; 0-0 Bears)

2005	DALLAS	COWBOYS	

POSTSEASON

9/11	W/L	Opp.	Tkls-S	Sk-YL	INT-Yds	PD	FF	FR	TFL
9/11	W	SD			INACTIVE				
9/19	L	WAS			INACTIVE				
9/25	W	at SF			INACTIVE				
10/2	L	at OAK	0-0	0.5-1	0-0	0	0	0	0
10/9*	W	PHI	3-1	0.5-6	0-0	0	0	0	0
10/16	W	NYG			INACTIVE				
10/23	L	at SEA	2-1	0-0	0-0	0	0	0	0
10/30	W	ARZ			NJURED RES				
11/14	W	at PHI			NJURED RES				
11/20	W	DET			NJURED RES				
11/24	L	DEN			NJURED RES				
12/4	L	at NYG			NJURED RES				
12/11	W	KC			NJURED RES				
12/18	L	at WAS			NJURED RES				
12/24	W	at CAR			NJURED RES				
1/1	L	STL			NJURED RES				
Totals	1-0		5-1	1-7	0-0	0	0	0	0
0000 5		COWBOYS							
Date	W/L	Opp.	Tkls-S	Sk-YL	INT-Yds	PD	FF	FR	TFL
Date	WV/L	upp.	IKIS-5	SK-IL	INI-TUS	PD	FF	FR	IFL
0/10	1	14 V	0.0	1.0	0.0	0	0	0	0
9/10	L	JAX	0-0	1-8	0-0	0	0	0	0
9/17	W	WAS	0-0	1-13	0-0	0	0	0	0
9/17 10/1	W	WAS at TEN	0-0 1-1	1-13 0-0	0-0 0-0	0	0	0	0
9/17 10/1 10/8	W W L	WAS at TEN at PHI	0-0 1-1 3-3	1-13 0-0 1-6	0-0 0-0 0-0	0	0	0	0
9/17 10/1 10/8 10/15	W W L W	WAS at TEN at PHI HOU	0-0 1-1 3-3 2-0	1-13 0-0 1-6 0-0	0-0 0-0 0-0 0-0	0 0 0 1	0 0 0	0 0 0	0 0 0
9/17 10/1 10/8 10/15 10/23	W W L W	WAS at TEN at PHI HOU NYG	0-0 1-1 3-3 2-0 1-1	1-13 0-0 1-6 0-0 0-0	0-0 0-0 0-0 0-0 0-0	0 0 0 1 0	0 0 0 0	0 0 0 0	0 0 0 0
9/17 10/1 10/8 10/15 10/23 10/29	W W L W	WAS at TEN at PHI HOU NYG at CAR	0-0 1-1 3-3 2-0 1-1 1-1	1-13 0-0 1-6 0-0 0-0 0-0	0-0 0-0 0-0 0-0 0-0	0 0 0 1 0 0	0 0 0	0 0 0 0 0	0 0 0 0 0
9/17 10/1 10/8 10/15 10/23 10/29 11/5	W W L W L	WAS at TEN at PHI HOU NYG at CAR at WAS	0-0 1-1 3-3 2-0 1-1 1-1	1-13 0-0 1-6 0-0 0-0 0-0	0-0 0-0 0-0 0-0 0-0 0-0	0 0 0 1 0 0 0	0 0 0 0 0 0 0	0 0 0 0 0	0 0 0 0 0 0
9/17 10/1 10/8 10/15 10/23 10/29	W W L W	WAS at TEN at PHI HOU NYG at CAR	0-0 1-1 3-3 2-0 1-1 1-1	1-13 0-0 1-6 0-0 0-0 0-0	0-0 0-0 0-0 0-0 0-0	0 0 0 1 0 0	0 0 0 0 0 0	0 0 0 0 0	0 0 0 0 0
9/17 10/1 10/8 10/15 10/23 10/29 11/5 11/12	W W L W L W	WAS at TEN at PHI HOU NYG at CAR at WAS at ARZ	0-0 1-1 3-3 2-0 1-1 1-1 1-0	1-13 0-0 1-6 0-0 0-0 0-0 0-0	0-0 0-0 0-0 0-0 0-0 0-0 0-0	0 0 0 1 0 0	0 0 0 0 0 0 0 0	0 0 0 0 0 1	0 0 0 0 0 0 0
9/17 10/1 10/8 10/15 10/23 10/29 11/5 11/12 11/19	W W L W L W	WAS at TEN at PHI HOU NYG at CAR at WAS at ARZ IND	0-0 1-1 3-3 2-0 1-1 1-1 1-0 1-1 2-2	1-13 0-0 1-6 0-0 0-0 0-0 0-0 0-0	0-0 0-0 0-0 0-0 0-0 0-0 0-0 0-0	0 0 0 0 0 0 0	0 0 0 0 0 0	0 0 0 0 0 1 0	0 0 0 0 0 0 0 0
9/17 10/1 10/8 10/15 10/23 10/29 11/5 11/12 11/19 11/23	W W L W L W L W	WAS at TEN at PHI HOU NYG at CAR at WAS at ARZ IND TB	0-0 1-1 3-3 2-0 1-1 1-1 1-0 1-1 2-2 1-1	1-13 0-0 1-6 0-0 0-0 0-0 0-0 1-0	0-0 0-0 0-0 0-0 0-0 0-0 0-0 0-0 0-0	0 0 0 0 0 0 0 0	0 0 0 0 0 0 0	0 0 0 0 0 1 0 1	0 0 0 0 0 0 0 0 0
9/17 10/1 10/8 10/15 10/23 10/29 11/5 11/12 11/19 11/23 12/3	W W L W L W W W W	WAS at TEN at PHI HOU NYG at CAR at WAS at ARZ IND TB at NYG	0-0 1-1 3-3 2-0 1-1 1-1 1-0 1-1 2-2 1-1 0-0	1-13 0-0 1-6 0-0 0-0 0-0 0-0 1-0 0-0	0-0 0-0 0-0 0-0 0-0 0-0 0-0 0-0 0-0	0 0 0 0 0 0 0 0 0	0 0 0 0 0 0 0	0 0 0 0 0 1 0 1 1	0 0 0 0 0 0 0 0 0 0 0 0
9/17 10/1 10/8 10/15 10/23 10/29 11/5 11/12 11/19 11/23 12/3	W W L W L W W W W	WAS at TEN at PHI HOU NYG at CAR at WAS at ARZ IND TB at NYG NO	0-0 1-1 3-3 2-0 1-1 1-1 1-0 1-1 2-2 1-1 0-0 4-3	1-13 0-0 1-6 0-0 0-0 0-0 0-0 1-0 0-0 0-0	0-0 0-0 0-0 0-0 0-0 0-0 0-0 0-0 0-0 0-0	0 0 0 0 0 0 0 0 0 0 0	0 0 0 0 0 0 0 0	0 0 0 0 0 1 0 1 1 0	
9/17 10/1 10/8 10/15 10/23 10/29 11/5 11/12 11/19 11/23 12/3 12/10 12/16	W W L W L W W W W W	WAS at TEN at PHI HOU NYG at CAR at WAS at ARZ IND TB at NYG NO @ ATL	0-0 1-1 3-3 2-0 1-1 1-1 1-0 1-1 2-2 1-1 0-0 4-3	1-13 0-0 1-6 0-0 0-0 0-0 0-0 1-0 0-0 0-0 0-0	0-0 0-0 0-0 0-0 0-0 0-0 0-0 0-0 0-0 0-0	0 0 0 0 0 0 0 0 0 0 0	0 0 0 0 0 0 0 0	0 0 0 0 0 1 0 1 1 0 0	

## 2007 DALLAS COWBOYS

Date	W/L	Opp.	Tkls-S	Sk-YL	INT-Yds	PD	FF	FR	TF
9/9	W	NYG	3-2	1-5	0-0	0	0	0	0
9/16*	W	at MIA	2-2	0-0	0-0	1	0	1	0
9/23*	W	at CHI	3-2	0-0	0-0	0	0	0	0
9/30*	W	STL	2-1	0-0	0-0	0	0	0	0
10/8*	W	at BUF	4-1	0.5-4	0-0	0	0	1	0
10/14*	L	NE	0-0	0-0	0-0	0	0	0	0
10/21*	W	MIN	3-0	0-0	0-0	0	0	0	0
11/4*	W	at PHI	0-0	0-0	0-0	2	0	0	- 1
11/11*	W	at NYG	0-0	0-0	0-0	1	0	0	0
11/18*	W	WAS	2-1	0-0	0-0	0	0	0	0
11/22*	W	NYJ	1-0	0-0	0-0	0	0	0	0
11/29*	W	GB	2-2	0-0	0-0	0	0	0	0
12/9*	W	at DET	2-1	0-0	0-0	0	0	0	2
12/16*	L	PHI	2-2	1-5	0-0	0	0	0	- 1
12/22*	W	at CAR	2-1	0.5-3	0-0	0	0	0	0
12/30	L	at WAS			INACTIVE				
Totals	12-2		28-15	3-17	0-0	4	0	2	4
POSTSE	ASON								
1/13*	L	NYG	2-1	0-0	0-0	0	0	0	0
2008 D	ALLAS	COWBOYS	3						

0//	**	at ott	0 2	0 0	0 0	0	0	-	- 0
9/15*	W	PHI	5-4	1-8	0-0	0	0	1	1
9/21*	W	at GB	7-3	1-8	0-0	0	0	0	0
9/28*	L	WAS	8-5	0-0	0-0	0	0	0	1
10/5*	W	CIN	5-3	1-6	0-0	0	0	0	0
10/12*	L	at ARZ	2-0	0-0	0-0	- 1	0	0	0
10/19*	L	at STL	2-1	0-0	0-0	0	0	0	0
10/26*	W	TB	4-2	1-8	0-0	- 1	0	0	0
11/2*	L	at NYG	3-2	0-0	0-0	0	0	0	0
11/16*	W	at WAS	8-5	2-16	0-0	0	0	0	0
11/23*	W	SF	6-3	0-0	0-0	0	0	0	0
11/27*	W	SEA	6-3	0-0	0-0	- 1	0	0	1
12/7*	L	@ PIT	5-4	1-6	0-0	- 1	0	0	0
12/14*	W	NYG	5-1	0-0	0-0	0	0	0	1
12/20*	L	BAL	8-3	0.5-4	0-0	0	0	0	0
12/28*	L	at PHI	3-2	0-0	0-0	0	0	0	2



JEREMIAH RATLIFF GAME-BY-GAME DEFENSIVE STATS 52-37 (2-2 Bears) Re

2009 0	DALLAS	COWBOYS								
Date	W/L	Opp.	Tkls-S	Sk-YL	INT-Yds	PD	FF	FR	TFL	
9/13*	W	at TB	4-2	0-0	0-0	0	0	0	0	
9/20*	L	NYG	6-3	0-0	0-0	1	0	0	2	
9/28*	W	CAR	4-3	1-10	0-0	0	0	0	1	
10/4*	Ĺ	at DEN	3-0	0-0	0-0	0	0	0	0	
10/11*	w	at KC	8-4	0-0	0-0	0	n	0	1	
10/25*	w	ATL	6-3	1-5	0-0	0	1	0	i	
11/1*	w	SEA	3-2	0-0	0-0	0	n	0	1	
11/8*	W	at PHI	8-5	2-17	0-0	0	0	0	0	
11/15*	L	at GB	5-1	0-0	0-0	0	0	0	0	
11/22*	W	WAS	6-1	0-0	0-0	0	0	0	0	
11/26*	W	OAK	8-4	0-0	0-0	1	0	1	1	
12/6*	L	at NYG	5-1	0-0	0-0	0	1	1	1	
12/13*	L	SD	6-2	0-0	0-0	0	0	0	0	
12/19*	W	at NO	3-0	0-0	0-0	0	0	1	0	
12/27*	W	at WAS	6-2	2-11	0-0	0	0	0	0	
1/3*	W	PHI	2-0	0-0	0-0	0	0	1	0	
Totals	11-5		83-33	6-43	0-0	2	2	4	8	
POSTSI										
1/9*	W	PHI	1-0	0-0	0-0	0	0	0	0	
1/17*	L	at MIN	6-3	1-7	0-0	0	0	0	0	
Totals	1-1		7-3	1-7	0-0	0	0	0	0	
2010 D	ΔΙΙΔS	COWBOYS								
Date	W/L	Орр.	Tkls-S	Sk-YL	INT-Yds	PD	FF	FR	TFL	
9/12*	L	at WAS	2-1	0-0	0-0	0	0	0	0	
9/19*	L	CHI	2-2	0-0	0-0	0	0	0	0	
9/26*	W	at HOU	2-2	0-0	0-0	1	0	0	0	
10/10*	L	TEN	4-3	0-0	0-0	0	0	0	0	
10/17*	L	at MIN	3-2	1-4	0-0	0	0	0	0	
10/25*	L	NYG	2-2	0-0	0-0	0	0	0	0	
10/31*	L	JAX	1-1	0-0	0-0	0	0	0	0	
11/7*	L	at GB	3-2	0-0	0-0	0	0	- 1	0	
11/14*	W	at NYG	3-2	0-0	0-0	0	0	0	0	
11/21*	W	DET	3-1	0.5-6	0-0	0	0	0	0	
11/25*	L	NO	2-2	1-12	0-0	0	0	0	0	
12/5*	W	at IND	0-0	0-0	0-0	0	0	0	0	
12/12*	L W	PHI WAS	3-2 2-1	1-6	0-0	0	0	0	0	
12/19* 12/25*	L	at ARZ	0-0	0-0 0-0	0-0 0-0	0	0	0	0	
1/2*	W	at PHI	2-2	0-0	0-0	1	1	0	0	
Totals	6-10	at Pni	34-25		0-0	2	i	2	0	
rotaio	0 .0		0.1 20	0.0 20		-	•	-	•	
		COWBOYS								
Date 9/11*	W/L L	Opp. at NYJ	Tkls-S 2-1	Sk-YL 0-0	INT-Yds 0-0	<b>PD</b> 0	FF 0	FR 0	TFL O	
9/18*	W	at SF	2-1	1-8	0-0	0	0	0	0	
9/26*	W	WAS	3-2	0-0	0-0	0	0	0	1	
10/2*	Ľ	DET	1-1	0-0	0-0	2	0	0	Ó	
10/16*	ī	at NE	6-5	0-0	0-0	0	n	0	0	
10/23*	W	STL	3-1	0-0	0-0	0	0	0	1	
10/20*	L	at PHI	2-0	0-0	0-0	0	0	0	Ó	
11/6*	w	SEA	1-1	0-0	0-0	0	0	0	0	
11/13*	W	BUF	2-1	0-0	0-0	0	Ō	1	0	
11/20*	W	at WAS	5-5	0-0	0-0	0	Ō	0	2	
11/24*	W	MIA	1-1	0-0	0-0	1	0	0	0	
12/4*	L	at ARZ	5-3	1-1	0-0	0	0	0	1	
12/11*	L	NYG	3-2	0-0	0-0	0	0	0	1	
12/17*	W	at TB	0-0	0-0	0-0	0	0	0	0	
12/24*	L	PHI	3-1	0-0	0-0	1	0	0	0	
1/1*	L	at NYG	3-3	0-0	0-0	1	0	0	0	
Totals	8-8		42-28	2-9	0-0	5	0	1	6	

rs) Regu	iai se	.usom ott					1, 0 0	Dears	,
2012 DA	ALLAS	COWBOYS							
Date	W/L	Opp.	Tkls-S	Sk-YL	INT-Yds	PD	FF	FR	TFL
9/5	W	at NYG			INACTIVE				
9/16	L	at SEA			INACTIVE				
9/23	W	TB			INACTIVE				
10/1	L	CHI			INACTIVE				
10/14*	L	at BAL	4-2	0-0	0-0	0	0	0	0
10/21*	W	at CAR	4-1	0-0	0-0	0	0	0	1
10/28*	L	NYG	7-5	0-0	0-0	0	0	0	0
11/4*	L	at ATL	2-1	0-0	0-0	0	0	0	0
11/11*	W	at PHI	4-2	0-0	0-0	0	0	0	0
11/18*	W	CLE	4-4	0-0	0-0	0	0	0	0
11/22	L	WAS			INACTIVE				
12/2	W	PHI			INACTIVE				
12/9	W	at CIN			INACTIVE				
12/16	W	PIT			INACTIVE				
12/23	L	NO			INACTIVE				
12/30	L	at WAS			INACTIVE				
Totals	3-3		25-15	0-0	0-0	0	0	0	1
		D BEARS							
Date	W/L	Opp.	Tkls-S	Sk-YL	INT-Yds	PD	FF	FR	TFL
9/8	W	CIN							
9/15					IOT WITH TE				
	W	MIN		1	IOT WITH TE	AM			
9/22	W	MIN at PIT		1	IOT WITH TE	AM			
9/29	W L	MIN at PIT at DET		1	IOT WITH TE IOT WITH TE IOT WITH TE	AM AM AM			
9/29 10/6	W L L	MIN at PIT at DET NO		1 1 1	IOT WITH TE IOT WITH TE IOT WITH TE IOT WITH TE	AM AM AM AM			
9/29 10/6 10/10	W L L W	MIN at PIT at DET NO NYG		1 1 1 1	IOT WITH TE IOT WITH TE IOT WITH TE IOT WITH TE IOT WITH TE	AM AM AM AM			
9/29 10/6 10/10 10/20	W L L W L	MIN at PIT at DET NO NYG at WAS		1 1 1 1 1	IOT WITH TE IOT WITH TE IOT WITH TE IOT WITH TE IOT WITH TE IOT WITH TE	AM AM AM AM AM			
9/29 10/6 10/10 10/20 11/4	W L L W L	MIN at PIT at DET NO NYG at WAS at GB		1 1 1 1 1	IOT WITH TE IOT WITH TE IOT WITH TE IOT WITH TE IOT WITH TE IOT WITH TE	AM AM AM AM AM			
9/29 10/6 10/10 10/20 11/4 11/10	W L W L W	MIN at PIT at DET NO NYG at WAS at GB DET		1 1 1 1 1	IOT WITH TE	AM AM AM AM AM			
9/29 10/6 10/10 10/20 11/4 11/10 11/17	W L W L W L	MIN at PIT at DET NO NYG at WAS at GB DET BAL		1 1 1 1 1	IOT WITH TE INACTIVE INACTIVE	AM AM AM AM AM			
9/29 10/6 10/10 10/20 11/4 11/10 11/17	W L L W L W L	MIN at PIT at DET NO NYG at WAS at GB DET BAL at STL		1 1 1 1 1	IOT WITH TE INACTIVE INACTIVE INACTIVE	AM AM AM AM AM AM			
9/29 10/6 10/10 10/20 11/4 11/10 11/17 11/24 12/1	W L W L W L U	MIN at PIT at DET NO NYG at WAS at GB DET BAL at STL at MIN	1-1	1 1 1 1 1 1 0 0	IOT WITH TE INACTIVE INACTIVE INACTIVE INACTIVE O-O	AM AM AM AM AM AM AM	0	0	0
9/29 10/6 10/10 10/20 11/4 11/10 11/17 11/24 12/1 12/9*	W L W L W L U	MIN at PIT at DET NO NYG at WAS at GB DET BAL at STL at MIN DAL	4-2	0-0 1-5	IOT WITH TE INACTIVE INACTIVE INACTIVE O-0 0-0	AM AM AM AM AM AM AM	0	0	0
9/29 10/6 10/10 10/20 11/4 11/10 11/17 11/24 12/1 12/9* 12/15*	W L W L W L W L W	MIN at PIT at DET NO NYG at WAS at GB DET BAL at STL at MIN DAL at CLE	4-2 3-2	0-0 1-5 0-0	IOT WITH TE INACTIVE INACTIVE INACTIVE 0-0 0-0 0-0	AM AM AM AM AM AM AM AM	0	0	0
9/29 10/6 10/10 10/20 11/4 11/10 11/17 11/24 12/1 12/9* 12/15* 12/22*	W L W L W L W L L	MIN at PIT at DET NO NYG at WAS at GB DET BAL at STL at MIN DAL at CLE at PHI	4-2 3-2 2.5-0	0-0 1-5 0-0 0.5-2	IOT WITH TE INACTIVE INACTIVE INACTIVE INACTIVE O-O O-O O-O	AM AM AM AM AM AM AM O O	0	0 0	0 1 0
9/29 10/6 10/10 10/20 11/4 11/10 11/17 11/24 12/1 12/9* 12/15*	W L W L W L W L L	MIN at PIT at DET NO NYG at WAS at GB DET BAL at STL at MIN DAL at CLE	4-2 3-2	0-0 1-5 0-0	IOT WITH TE INACTIVE INACTIVE INACTIVE 0-0 0-0 0-0	AM AM AM AM AM AM AM AM	0	0	0

\*Denotes Game Started

	BEARS LEADING TACKLERS (Since 1998)											
		Pos				Pos						
2013	James Anderson	LB	129.5	2005	Brian Urlacher	LB	171					
2012	Lance Briggs	LB	128	2004	Lance Briggs	LB	168					
2011	Lance Briggs	LB	147	2003	Brian Urlacher	LB	153					
2010	Brian Urlacher	LB	146	2002	Brian Urlacher	LB	214					
2009	Lance Briggs	LB	147	2001	Brian Urlacher	LB	148					
2008	Lance Briggs	LB	136	2000	Brian Urlacher	LB	165					
2007	Brian Urlacher	LB	158	1999	Barry Minter	LB	149					
2006	Brian Urlacher	LB	185	1998	Marty Carter	SS	159					





PRO CAREER: Played in 106 games with 29 starts, tallying 100 receptions for 1,119 yards and 8 TDs... Started his career with the Carolina Panthers (2007), and has spent time with the Denver Broncos (2011), Miami Dolphins (2011), Denver Broncos (2012), San Diego Chargers (2013), Dallas Cowboys (2013) and Chicago Bears (2013).

CAREER TRANSACTIONS: Drafted in the 5th round (155th overall) of the 2007 NFL Draft by the Carolina Panthers... Signed with Carolina (6/9/07)... Signed with the Denver Broncos (7/31/11)... Waived by the Broncos (9/3/11)... Signed by the Miami Dolphins (9/5/11)... Waived by Miami (9/20/11)... Signed by Denver (9/22/11)... Signed with the San Diego Chargers (3/19/12)... Signed with the Dallas Cowboys (6/3/13)... Traded to the Chicago Bears (9/2/13)... Re-signed with the Bears (2/27/14)... Waived by Chicago (3/10/14)... Signed with the Bears (3/13/14). SIGNED through 2014

2013 SEASON: Joined Chicago prior to the start of the regular season via trade with the Dallas Cowboys... Played in 15 games with 3 starts, contributing 1 catch for 13 yards on offense and 5 tackles on special teams... Made the 100th catch of his career vs. DAL (12/9/13). GAMES PLAYED-STARTED: 15-3

PREVIOUS SEASONS: 2012 - Started 2-of-13 games for the San Diego Chargers, catching 10 passes for 95 yards... Had 4 STTs. 2011 - Signed with Denver near the end of training camp but was released at the final cut date... Signed with Miami and played in a pair of games for the Dolphins before his release... Re-signed with Denver, started 3 of the 14 games and finished with 7 catches for 117 yards... Totaled a career-high 9 STTs on the season. 2010 - Had a career-high 32 catches for 264 yards with 6 starts in 16 games in his last season with the Panthers. 2009 - Played in 14 games with a career-high 8 starts and notched a career-best 313 yards on 26 catches with a pair of scores. 2008 - With 5 starts in 16 games, caught 18 passes for 209 yards and a TD in his second pro season... Made 2 STTs. 2007 - Drafted in the fifth round (155th overall) by Carolina and started 2 of the 16 games he played, finishing with 6 catches for 108 yards and 2 TDs... Added 5 STTs.

COLLEGE CAREER: Established an Oregon tight end record with 42 catches as a senior, finishing his collegiate career with 94 catches for 1,003 yards and 11 TDs while rushing 27 times for 84 yards with 2 TDs... Started 27-of-47 games played through four seasons.

PERSONAL: Was the 2002 2A Defensive Player of the Year and earned first-team all-state honors as a linebacker and running back at Dayton, Ore., High School... Led Dayton to football and basketball 2A state titles in 2002... His father, Pedro, emigrated from the Dominican Republic.

		DANTE	ROSAR	IO'S NFL	STATIS	TICS		
REGUL/	AR SEASON							
Year	Team	GP-GS	Rec	Yds	Avg	Lg	TD	STT
2007	Carolina	16-2	6	108	18.0	54	2	5
2008	Carolina	16-5	18	209	11.6	24	1	2
2009	Carolina	14-8	26	313	12.0	26	2	3
2010	Carolina	16-6	32	264	8.3	26	0	0
2011	Miami/Denver	16-3	7	117	16.7	32	0	9
2012	San Diego	13-2	10	95	9.5	18	3	4
2013	Chicago	15-3	1	13	13.0	13	0	5
NFL tot	als	106-29	100	1,119	11.2	54	8	29
ADDITIO	ONAL STATS: Rushes	- 1: (-2)-yards a	t CLE (11/28/10	).				



PRO CAREER: Comes to Chicago after stops in Oakland (2008-11), New England (2012) and Tampa Bay (2013), collecting 94 tackles (68 solo), 16.5 sacks, 21 TFLs, 2 FFs, 1 PBU and 18 STTs... Lead Oakland in sacks in each of his first two seasons in the league... Owns 5 multi-sack games... Lead all NFL rookies in sacks in 2008 with 5.

CAREER TRANSACTIONS: Selected in the 6th round (169th overall) of the 2008 NFL Draft by the Oakland Raiders... Signed with Oakland (7/23/08)... Signed a one-year contract with the New England Patriots (3/19/12)... Signed with the Tampa Bay Buccaneers (8/20/13)... Waived by Tampa Bay (10/24/13)... Signed a one-year contract with the Chicago Bears (3/6/14). SIGNED through 2014

2013 SEASON: Appeared in 4 games, totaling 3 tackles. GAMES PLAYED-STARTED: 4-0

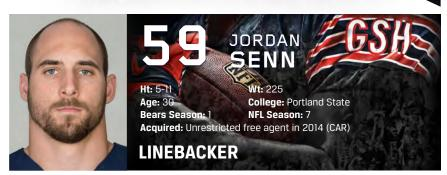
PREVIOUS SEASONS: 2012 - Started 2-of-14 contests, collecting 11 tackles, 3 sacks, 2 TFLs, 1 FF and 2 STTs. 2011 - Made an appearance in all 16 contests for the 3rd time in his career, accumulating 7 tackles - including 1 TFL. 2010 - Started the first 10 games of the season before being placed on IR with a knee injury... Owned 21 tackles, 1.5 sacks, 1 PBU and 1 TFL... Picked-up 2 STTs. 2009 - Started 6-of-16 games at linebacker... Set career-highs in tackles (37), sacks (7), and TFLs (11)... Added 6 tackles on special teams... Tied for the team lead in sacks and finished 3rd amongst Oakland LBs in tackles. 2008 - Played in all 16 contests, leading all NFL rookies and the Raiders in sacks with 5... Totaled 15 tackles, 6 TFLs and 1 FF... Also posted a career-high 9 STTs.

COLLEGE: Started his college career playing tight end for the University of Buffalo before becoming a starter at defensive end for his final two seasons... Recorded 10 sacks as a senior, the most by a Buffalo player since moving to Division 1-A in 1999... Led the squad with 9 sacks as a junior during his first season playing defensive end.

PERSONAL: Was a two-time All-Northern selection at Potsdam (N.Y.) High while playing tight end and outside linebacker... Earned two letters and was twice named team captain... Team MVP as a junior and senior.

			Т	REV	OF.	S	COT	T'S	NF	L S	TAT	ΓIS	TIC	S				
REGUL	AR SEASON																	
					T	ackle	es			Inter	cepti	ions		F	umble	es		
Year	Team	GP	GS	Tot	S	Α	Sk	Yds	No	Yds	Lg	TD	PD	FF	FR	Yds	TFL	
2008	Oakland	16	0	15	10	5	5.0	27.0	0	0	-	0	0	1	0	0	6	
2009	Oakland	16	6	37	33	4	7.0	47.0	0	0	-	0	0	0	0	0	11	
2010	Oakland	10	10	21	12	9	1.5	5.5	0	0	-	0	1	0	0	0	1	
2011	Oakland	16	0	7	6	1	0.0	0.0	0	0	-	0	0	0	0	0	1	
2012	New England	14	2	11	5	6	3.0	7.0	0	0	-	0	0	1	0	0	2	
2013	Tampa Bay	4	0	3	2	1	0.0	0.0	0	0	-	0	0	0	0	0	0	
NFL to	tals	76	18	94	68	26	16.5	86.5	0	0	-	0	1	2	0	0	21	
POSTS	SEASON																	
					Т	ackle	es			Inter	cepti	ions		Fi	umble	es		
Year	Team	GP	GS	Tot	s	Α	Sk	Yds	No	Yds	Lg	TD	PD	FF	FR	Yds	TFL	
2012	New England	2	0	1	1	0	0.0	0.0	0	0	-	0	0	0	0	0	0	





PRO CAREER: The 6th year veteran joins the Bears, totaling 88 tackles, 1 INT, 2 PBUs, 1 TFL, 3 FFs and 49 STTs in 83 games with 7 starts... Previously played for the Indianapolis Colts (2008-09) and the Carolina Panthers (2010-13)... Lead the Panthers in STTs with 30 since arriving in Carolina in 2010.

CAREER TRANSACTIONS: Signed as an undrafted free agent by the Indianapolis Colts (5/2/08)... Waived by the Colts (9/7/09)... Signed by Indianapolis (9/23/09)... Waived by the Colts (10/6/09)... Signed by the Carolina Panthers (11/24/09)... Re-signed with Carolina (3/25/10)... Signed with the Panthers (7/25/11)... Re-signed with Carolina (4/12/12)... Signed a oneyear contract with the Panthers (3/11/13)... Signed a one-year contract with the Chicago Bears (3/11/14). SIGNED through 2014

2013 SEASON: Played in 14 games, totaling 1 tackle on defense and 6 on special teams... Finished tied for second on the team in STTs. GAMES PLAYED-STARTED: 14-0

PREVIOUS SEASONS: 2012 - Played in all 16 games for the second time in his career... Collected 9 STTs. 2011 - Started 7-of-16 contests setting career highs in tackles (65), INTs (1), PBUs (2), TFLs (1) and FFs (3)... Added 6 tackles on special teams. 2010 - Appeared in 14 games in his first full year as a Panther... Compiled 3 tackles on defense and 9 on special teams. 2009 - Saw action in 2 games for Indianapolis and 6 for Carolina... Totaled 7 defensive stops and an additional 9 on special teams. 2008 - Played in 15 games as a rookie... Collected 9 tackles on defense and a career-high 10 on special teams.

COLLEGE: Played in 43 games with 34 starts at Portland State... Produced 320 tackles, the second-highest total in school history... Finished 10th in the nation with 127 tackles as a senior in 2007... First-team All-Big Sky Conference special teamer and Vikings co-special teams most valuable player as a freshman in 2004.

PERSONAL: Attended Beaverton (Ore.) HS.

			J	ORI	JAI	N S	ΕN	N'S	NF	. S	ΑΊ	IS	TIC	5				
REGUL	AR SEASON																	
					Т	ackle	s			Inter	cepti	ions		Fu	umble	es	Mis	sc.
Year	Team	GP	GS	Tot	s	Α	Sk	Yds	No	Yds	Lg	TD	PD	FF	FR	Yds	TFL	STT
2008	Indianapolis	15	0	9	6	3	0.0	0.0	0	0	0	0	0	0	0	0	0	10
2009	Total	8	0	7	4	3	0.0	0.0	0	0	0	0	0	0	0	0	0	9
2010	Carolina	14	0	6	3	3	0.0	0.0	0	0	0	0	0	0	0	0	0	9
2011	Carolina	16	7	65	39	26	0.0	0.0	1	21	21	0	2	3	0	0	1	6
2012	Carolina	16	0	0	0	0	0.0	0.0	0	0	0	0	0	0	0	0	0	9
2013	Carolina	14	0	1	0	1	0.0	0.0	0	0	0	0	0	0	0	0	0	6
NFL tot	als	83	7	88	52	36	0.0	0.0	1	21	21	0	2	3	0	0	1	49
POSTSI	EASON																	
					Т	ackle	s			Inter	cepti	ions		Ft	umble	es	Mis	sc.
Year	Team	GP	GS	Tot	s	Α	Sk	Yds	No	Yds	Lg	TD	PD	FF	FR	Yds	TFL	STT
2008	Indianapolis	1	0	0	0	0	0.0	0.0	0	0	-	0	0	0	0	0	0	N/A
2013	Carolina	1	0	0	0	0	0.0	0.0	0	0	-	0	0	0	0	0	0	N/A
NFL tot	als	2	0	0	0	0	0.0	0.0	0	0	-	0	0	o	0	0	0	N/A





PRO CAREER: Started 64 of 67 games played for the New York Jets (2009-12) and Chicago Bears (2013)... Helped the 2013 Bears set franchise records in numerous categories including total net yards and first downs gained... Has paved the way for a 1,000 yard rusher 3 out of 4 years since becoming a full-time starter in 2010 (Matt Forte - 1,339 in 2013; Shonn Greene - 1,063 in 2012; Shonn Greene - 1,054 in 2011)... Did not allow a sack in 2012... Started all 16 contests in each of the last 4 seasons... Recovered football in end zone for a touchdown at Denver (11/17/11)... Started all 3 postseason contests played during his career.

CAREER TRANSACTIONS: Selected by the New York Jets in the 6th round (193rd overall) of the 2009 NFL draft (4/26/09)... Signed 4-year contract with the Jets (5/19/09)... Signed 1-year contract with the Bears (3/29/13)... Signed 4-year extension with Chicago (1/2/14)(four-year extension). SIGNED through 2017

2013 SEASON: Played and started in all 16 games at LG... Was part of an offensive unit that set franchise records in total net yards and first downs gained in 2013... The 445 points scored by the Bears in 2013 was second only to the '85 Bears... Accounted for 2.5 sacks and as a unit the offensive line allowed its lowest sack total (30) since 2008 and its lowest sack percentage (4.9) since 1982... Helped pave the way for Matt Forte's 1,339 rushing yards which was good enough for second in the NFL. GAMES PLAYED-STARTED: 16-16

PREVIOUS SEASONS: 2012 - Started all 16 games for the Jets for the third-straight season... Did not allow a sack and played 100% of the offensive snaps. 2011 - Appeared in 16 games, starting each contest... Became the first Jets lineman to score a touchdown on a fumble recovery since 1972. 2010 - Played and started all 16 games... Part of an offensive line that ranked fourth in the league in rushing (2,374 yards/148.4 yards per game) and allowed just 28 total sacks, ranking eighth in the league. 2009 - Appeared in 3 games as a rookie for the Jets.

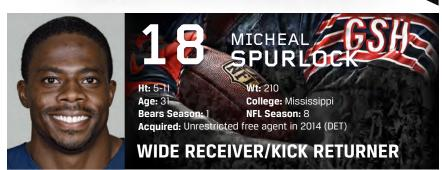
COLLEGE: In 2008 at Nebraska, started all 13 games at right guard during his senior season... Helped the offense rank among the nation's top 20 in scoring, passing and total offense... Received first-team all-Big 12 honors from the San Antonio Express-News, while being a second-team all-conference selection by several other sources... In 2007, played in all 12 games, making eight starts at three different positions, including right guard and both tackle spots... Offense averaged 468.2 yards per game, its best offensive total in 10 seasons, while averaging a school-record 323.8 passing yards per contest... Honorable-mention all-Big 12 from the Associated Press and second-team all-Big 12 by Rivals.com.

PERSONAL: Played one season at Air Force Prep School in Colorado Springs, lining up at offensive tackle... Spent 2003 season at Air Academy (Colorado Springs, CO) High School... Began his high school career at Sweet Home (OR) High School in Oregon for Coach Rob Younger... Lettered twice in basketball and four times in track, competing in both discus and shot put during his prep career.

## MATT SLAUSON'S NFL STATISTICS

GAMES PLAYED-STARTED - 67-64: 2009 NYJ (3-0): 2010 NYJ (16-16): 2011 NYJ (16-16): 2012 NYJ (16-16): 2013 CHI (16-16)





PRO CAREER: In his first season with Chicago after appearing in 67 games with 2 starts over 7 NFL seasons, collecting 2,594 yards and 3 TDs on 107 kickoff returns (24.2 ypr), 780 yards and 2 touchdowns on 81 punt returns (9.6 ypr) and 11 special teams tackles... Has added 46 receptions for 494 yards (10.7 ypr) and 3 TDs, 1 carry for 3 yards, and 5 incompletions on offense... His five combined kick return touchdowns are tied for sixth most in the NFL since he joined the league in 2006... Has appeared in games for Arizona (2006), Tampa Bay (2007, '09-11), San Francisco (2009), San Diego (2012), Jacksonville (2012), Dallas (2013) and Detroit (2013)... Became first player in Tampa Bay history to return a kickoff for a touchdown on December 16, 2007 at Atlanta, breaking a drought of 31-plus seasons... Saw action in one postseason contest, Tampa Bay's 2007 Wild Card Game versus the New York Giants, returning 5 kickoffs for 106 yards (21.2 ypr).

CAREER TRANSACTIONS: Entered NFL as an undrafted free agent with Arizona (9/3/06)... Waived by Arizona... Signed to Cardinals practice squad... Elevated to Arizona's active roster (12/29/2006)... Waived by Arizona (8/31/07)... Signed to Tampa Bay's practice squad (9/4/07)... Released from Buccaneers practice squad (9/18/07)... Signed to Tampa Bay's practice squad (9/26/07)... Elevated to Buccaneers active roster (11/1/07)... Waived by Tampa Bay (8/31/08)... Signed to Buccaneers practice squad (9/3/08)... Signed by San Francisco (1/16/09)... Waived by San Francisco (11/3/09)... Signed by Tampa Bay (12/22/09)... Signed 1-year contract with Tampa Bay (7/29/11)... Signed 1-year contract with San Diego (4/4/12)... Waived by San Diego (10/3/12)... Signed by Jacksonville (10/5/12)... Waived by Jacksonville (11/27/12)... Acquired by San Diego from waivers (11/28/12)... Signed by Detroit (6/4/13)... Released by the Lions (12/7/13)... Signed by Dallas (12/18/13)... Waived by the Cowboys (12/24/13)... Acquired by Detroit via waivers (12/25/13)... Signed 1-year contract with Chicago (6/3/14), SIGNED through 2014

2013 SEASON: Appeared in 11 games with Detroit (10 contests) and Dallas (1 contest), recording 207 yards on 23 punt returns (9.0 ypr) and 51 yards on 3 kickoff returns (17.0 ypr)... Added 2 special teams tackles.

PREVIOUS SEASONS: 2012 - Saw action in 14 contests with San Diego (8 games) and Jacksonville (6 games), gathering 23 receptions for 200 yards (8.7 ypc) and 1 touchdown... On special teams, had career-high 239 yards and a touchdown on 17 punt returns (14.1 ypr) and 375 yards and a touchdown on 16 kockoff returns (23.4 ypr)... On coverage units, added 2 special teams tackles. 2011 - Had 6 punt returns for 21 yards (3.5 ypr), 2 kickoff returns for 33 yards (16.5 ypr) and 2 receptions for 13 yards (6.5 ypr) during 12 contests with the Buccaneers... Added 2 special teams tackles. 2010 - Appeared in all 16 contests for the first time in his career, ranking 7th in the NFL with a 25.7 kickoff return average (career-high 1,129 yards on 44 returns with 1 TD)... Had 28 punt returns for 193 yards (6.9 ypr) and 1 special teams tackle... Offensively, gathered 17 receptions, setting career-highs in receiving yards (250), receiving touchdowns (2) and yards per catch (14.7). 2009 - Totaled 6 games with San Francisco (4 contests) and Tampa Bay (2 contests), recording 90 yards and a touchdown on 3 punt returns and 170 yards on 8 kickoff returns (21.3 ypr)... Had 2 special teams tackles on coverage units... Recorded first career rushing attempt for 3 yards. 2008 - Spent season on Tampa Bay's practice squad. 2007 - While appearing in 7 contests for Tampa Bay, became first player in franchise history to return a kickoff for a touchdown (at ATL, 12/16)... Had 444 yards and a TD on 16 kickoff returns (27.8 ypr), 30 yards on 4 punt returns (7.5 ypr) and 2 special teams stops... Appeared in lone career playoff contest (Wild Card vs. NYG), recording 106 yards on 5 kickoff returns. 2006 - Saw action in 1 contest during rookie season in Arizona, making NFL debut on 12/31 at SD, collecting 4 receptions for 31 yards (7.8 ypr) and 3 kickoff returns for 54 yards (18.0 ypr).



COLLEGE: Appeared in 21 contests during four-year career at Ole Miss (2002-05), playing both quarterback and running back... Completed 142-of-267 passes for 1,709 yards, 7 touchdowns and 9 interceptions after appearing in all 11 games as a senior with eight starts (7 at QB and 1 at RB)... Added 2 rushing scores during senior campaign... Redshirted in 2001.

PERSONAL: Attended Gentry (Miss.) High School... Established Class 5A state records as a senior in 2000 with 3,348 passing yards and 35 touchdowns... Added 1,161 rushing yards and 10 touchdowns during senior campaign... Earned letters in football (3), basketball (3) and baseball (4).

		MIT	HAE	LS	FUI	(LUI	-K 5	NFL	STA	112	TIC	5			
REGUL	AR SEASON														
Year	Team	GP-GS	Rec	Yd	S	Avg	Lg	TD	Rush	Yo	ds	Avg	Lg	TD	STT
2006	Arizona	1-0	4	31		7.8	15	0	0	(	)	-	-	0	N/A
2007	Tampa Bay	7-0	0	0		-	-	0	0	(	)	-	-	0	N/A
2009	TOTAL	6-0	0	0		-	-	0	1	(	3	3.0	3	0	N/A
2010	Tampa Bay	16-1	17	25	0	14.7	43	2	0	(	)	-	-	0	N/A
2011	Tampa Bay	12-0	2	13	3	6.5	7	0	0	(	)	-	-	0	N/A
2012	TOTAL	14-1	23	20	0	8.7	22	1	0	(	)	-	-	0	N/A
2013	TOTAL	11-0	0	0		-	-	0	0	(	)	-	-	0	N/A
NFL To	tals	67-2	46	49	4	10.7	43	3	1	;	3	3.0	3	0	N/A
Year	Team	KR	Yds	Avg	LG	TD			PR	FC	Yds	Avg	Lg	TD	
2006	Arizona	3	54	18.0	21	0			0	0	0	-	-	0	
2007	Tampa Bay	16	444	27.8	90t	1			4	3	30	7.5	15	0	
2009	TOTAL	8	170	21.3	32	0			3	0	90	30.0	77t	1	
2010	Tampa Bay	44	1,129	25.7	89t	1			28	16	193	6.9	23	0	
2011	Tampa Bay	2	33	16.5	21	0			6	1	21	3.5	15	0	
2012	TOTAL	16	375	23.4	99t	1			17	16	239	14.1	65t	1	
	TOTAL	18	389	21.6	36	0			23	12	207	9.0	62	0	
2013			389 <b>2,594</b>	21.6 <b>24.2</b>	36 <b>99t</b>	0 <b>3</b>			23 <b>81</b>	12 <b>48</b>	207 <b>780</b>	9.0 <b>9.6</b>	62 <b>77t</b>	0 <b>2</b>	
2013 NFL To ADDITI 89-yar		107 cial Teams	2,594 Touchd	24.2 owns -	<b>99t</b> <b>5:</b> 99-	<b>3</b> yard kid			<b>81</b> IAK (12/30	<b>48</b> 1/12), 6	<b>780</b> 63-yard	<b>9.6</b> d punt re	<b>77t</b> eturn a	<b>2</b> t NYJ (1	
2013 NFL To ADDITI 89-yar Career	tals ONAL STATS: Spec d kickoff return (O for 5).	107 cial Teams	2,594 Touchd	24.2 owns -	<b>99t</b> <b>5:</b> 99-	<b>3</b> yard kid			<b>81</b> IAK (12/30	<b>48</b> 1/12), 6	<b>780</b> 63-yard	<b>9.6</b> d punt re	<b>77t</b> eturn a	<b>2</b> t NYJ (1	
2013 NFL To ADDITI 89-yar Career	tals ONAL STATS: Spec d kickoff return (O for 5).	107 cial Teams	2,594 Touchd	24.2 owns -	<b>99t</b> <b>5:</b> 99- unt re	<b>3</b> yard kid			<b>81</b> IAK (12/30	<b>48</b> I/12), 6 kickof	<b>780</b> 63-yard	<b>9.6</b> d punt re	<b>77t</b> eturn a	<b>2</b> t NYJ (1	Passin
2013 NFL To ADDITI 89-yar Career POSTS Year	tals ONAL STATS: Spee d kickoff return (0 for 5).	107 cial Teams at ATL (11/	<b>2,594 Touchd</b> 7/10), 77	<b>24.2 owns -</b> -yard p	99t 5: 99- unt re	<b>3</b> yard kic eturn at	NO (12/	27/09),	<b>81</b> AK (12/30 90-yard	48 1/12), 6 kickof	<b>780</b> 63-yard f retur	9.6 I punt ro n vs. A	77t eturn a TL (12/	<b>2</b> it NYJ (1 16/07).	Passin STT
2013 NFL To ADDITI 89-yar	tals  ONAL STATS: Speed kickoff return (0 for 5).  EASON  Team	107 cial Teams at ATL (11/	2,594 Touchd 7/10), 77	24.2 owns - ! '-yard p	99t 5: 99- unt re	3 yard kic eturn at Avg	NO (12/	27/09), TD	81 AK (12/30 90-yard	48 1/12), 6 kickof	780 63-yard f retur	9.6 I punt ro n vs. A	77t eturn a TL (12/	2 it NYJ (1 16/07).	Passin STT
2013 NFL To: ADDITI 89-yar Career POSTS Year 2007	tals  ONAL STATS: Speed kickoff return (0 for 5).  EASON  Team  Tampa Bay	107 cial Teams at ATL (11/ GP-GS 1-0	<b>2,594 Touchd 7/10)</b> , <b>77 Rec</b> 0	24.2 owns yard p	99t 5: 99- unt re	3 yard kid eturn at Avg	NO (12/	27/09), TD	81 DAK (12/30 90-yard Rush 0	48 1/12), 6 kickof	780 63-yard if retur	9.6 I punt ro n vs. A	77t eturn a FL (12/	2 at NYJ (1 16/07).	
2013 NFL To ADDITI 89-yar Career POSTS Year 2007 Year 2007	tals ONAL STATS: Spee d kickoff return (0 for 5).  EASON Team Tampa Bay Team	107 cial Teams at ATL (11/ GP-GS 1-0 KR 5	2,594 Touchdon//10), 77 Rec 0 Yds 106	24.2 bwns -yard p Yd: 0	99t 5: 99- unt re	3 yard kid eturn at  Avg - TD	NO (12/	27/09), TD	81 BAK (12/30 90-yard Rush 0	48 I/12), 6 kickof	780 63-yard f return ds ) Yds	9.6 I punt ro n vs. A	77t eturn a FL (12/	2 ht NYJ (1 16/07). TD 0	Passin STT
2013 NFL To ADDITI 89-yar Career POSTS Year 2007 Year 2007	tals  ONAL STATS: Speed d kickoff return (0 for 5).  EASON  Team  Tampa Bay  Team  Tampa Bay  Team  Tampa Bay  N / CAREER / PLI	107 cial Teams at ATL (11/ GP-GS 1-0 KR 5	2,594 Touchdo 7/10), 77  Rec 0 Yds 106	24.2 owns	99t 5: 99- unt re	3 yard kic eturn at  Avg  - TD 0	Lg -	27/09), TD 0	81 AK (12/30 90-yard  Rush 0 PR 0	48 I/12), 6 kickof  Yo  (	780 63-yard ff retur ds 0 Yds	9.6 I punt ronn vs. A	T7t eturn a FL (12/  Lg  - Lg  -	2 at NYJ (116/07).  TD 0  TD 0	STT N/A
2013 NFL To ADDITI 89-yar Career POSTS Year 2007 Year 2007 SEASO	tals  ONAL STATS: Speed d kickoff return (0 for 5).  EASON  Team  Tampa Bay  Team  Tampa Bay  N / CAREER / PLeitins	107 clai Teams at ATL (11/ GP-GS 1-0 KR 5	2,594 Touchd 7/10), 77  Rec 0 Yds 106 4S 201	24.2 owns	99t 5: 99- unt re s LG 25	3 yard kid eturn at  Avg  TD  0	Lg -	27/09), TD 0	81 AK (12/30 90-yard  Rush 0 PR 0 career , at PIT (1	48 h/12), 6 kickof  Yc  FC  0	780 63-yard ff retur ds 0 Yds 0	9.6 I punt ro n vs. A  Avg - Avg -	T7t eturn a FL (12/  Lg - Lg -	2 (at NYJ (106/07).	STT N/A Playo None
2013 NFL To: ADDITI 89-yar Career POSTS Year 2007 Year 2007 SEASO Recept Receiv	tals  ONAL STATS: Speed d kickoff return (0 for 5).  EASON  Team  Tampa Bay  Team  Tampa Bay  Team  Tampa Bay  N / CAREER / PLI	107 cial Teams at ATL (11/-  GP-GS 1-0  KR 5	2,594 Touchdi 7/10), 77  Rec 0  Yds 106  4S  201	24.2 owns - : -yard p  Yd: 0  Avg 21.2  3 e	99t 5: 99- unt re s LG 25	3 yard kid eturn at  Avg  TD  0	Lg -	27/09), TD 0	81 AK (12/30 90-yard  Rush 0 PR 0 Career , at PIT (14,	48 48 1/12), € kickof 70 FC 0	780 63-yard ff retur ds 0 Yds 0	9.6 I punt ro n vs. A  Avg - Avg -	T7t eturn a FL (12/  Lg - Lg -	2 (at NYJ (1) (1) (1) (1) (1) (1) (1) (1) (1) (1)	STI N/A Playo None None





PRO CAREER: Has appeared in 77 games with 8 starts over six seasons (2008-13) with Chicago, notching 97 career tackles (64 solo), 1 INT, 2 PBUs, 1 sack, 3 forced fumbles and 3 TFLs... Ranks second on the Bears in STTs since 2008 with 58.

CAREER TRANSACTIONS: Drafted in the fourth round (120th overall) of the 2008 NFL Draft by the Chicago Bears... Signed a 4-year contract with the Bears (6/2/08)... Signed 2-year contract with Chicago (3/21/12)... Signed a 1-year contract with the Bears (3/18/14). SIGNED through 2014

2013 SEASON: Played in all 16 games for the second time in his career with 1 start... Totaled 14 tackles on defense, 12 of which came on his lone start of the year @ MIN (12/1)... Added 1 PBU and finished 3rd on the team with 14 STTs. GAMES PLAYED-STARTED: 16-1

PREVIOUS SEASONS: 2012 - Played in 13 games recording 12 tackles (7 solo), 1 FF and 7 STTs... Placed on IR 12/11 with a chest injury. 2011 - Set career-highs in games played (16), starts (5), tackles (48), TFLs (3), PBUs (1) and sacks (1)... Finished fourth on the team with 12 special teams tackles, second most in his career... Started Weeks 3 and 14-17 at SS... Gathered careerhigh 13 tackles vs. SEA (12/18). 2010 - Appeared in 9 games, playing mostly on special teams... Credited with 5 special teams tackles. 2009 - Played in 12 games, notching 2 starts at strong safety... Collected 12 tackles (7 solo)... Posted 7 special teams stops and recovered a fumble on special teams. 2008 - Saw action in 11 games, spending time at safety and playing on special teams... Finished sixth on the team with 13 special teams stops, despite not playing the first five games of the season... Added 11 defensive tackles (solo) and 1 INT... Returned his first career INT 44 yards vs. DET (11/2)... Blocked a punt vs. MIN (10/19) that was returned for a TD... Appeared in his first NFL game at ATL (10/12), recording a team-high 3 special teams stops.

COLLEGE: Four-year letter winner at LSU (2004-07), finished career ranked fifth in school history in passes defended (34) and sixth in INTs (11)... Played in 44 games, including 20 starts... Tallied 184 tackles (114 solo), 7 TFLs, 2.0 sacks, 3 FF and 2 FR in his career, despite playing just one season as a full-time starter... Named 2007 first-team All-American by the Associated Press, Walter Camp Foundation, Football Writer's, ESPN, CBSSports.com and Rivals.com... First-team all-SEC, Thorpe Award (top defensive back in college football) finalist and team captain as a senior... Member of LSU's 2007 National Championship team... Started all 14 games as a senior, leading LSU with 101 tackles (66 solo) and 6 INTs... The 6 INTs rank 7th in school history... Tied a school record with 3 INTs in the Tigers' season opener against Mississippi State... Named SEC defensive playerof-the-week vs. Ole Miss 12/17, hauling in 2 INTs to go along with 5 tackles... Posted career highs with 16 tackles against Florida and Arkansas... Missed part of the NCAA Championship Game with a stinger... Appeared in 13 games, including 3 starts as a junior... Tallied 4 INTs, becoming the first player in Tiger history to record a pick in four consecutive games, including a career-long 76-yard return against Tulane... Finished with 42 tackles (20 solo), 2 TFLs, 1.0 sack and 5 PBUs... Started final 2 games at strong safety, including LSU's Allstate Sugar Bowl win over Notre Dame... As a sophomore, started in the Tigers nickel and dime packages, making 3 starts in 13 games played... Credited with 40 tackles (28 solo), 1 INT, 2 PBUs and 1 FR... Returned a blocked punt for a TD vs. Arizona State... Saw action in 4 games as a freshman.

PERSONAL: First-team all-state at Rummel (Metairie, LA) High School and became the first player to have his number retired at the school... Also played running back and returned kicks... Parents are Keith and Linda Steltz... Older brother Kevin was the starting fullback at LSU for three years... Majored in management.



					CRA	IG	3 I I	15	Ζ:	<b>5</b> 1	ALL	3 I	ATT:	21I	-5						
REGI	JLAR	SEASON																			
	_						Tack						rceptic				Fumble		Mis		
Year		am			GS T					/ds	No	Yds	Lg		PD	FF	FR	Yds	TFL	STI	Γ
200	B Ch	nicago		11	0 1			3 0	.0 0	0.0	1	44	44	0	0	0	0	0	0	13	
200	9 Cr	nicago		12	2 1	2 7	7 5	0	.0 0	0.0	0	0	0	0	0	0	0	0	0	7	
2010	Ch	nicago		9	0 (	) (	) (	0	.0 0	0.0	0	0	0	0	0	0	0	0	0	5	
2011	Ch	nicago		16	5 4	8 2	8 2	0 1	.0 7	7.0	0	0	0	0	1	2	0	0	3.0	12	
2012	ch	nicago		13	0 1	2 7	7 5	5 0	.0 0	0.0	0	0	0	0	0	1	0	0	0	7	
2013		nicago		16	1 14	.0 1				0.0	0	0	0	0	1	0	0	0	0.0	14	
	total	_		77	8 97					7.0	1	44	44	0	2	3	0	0	3.0	58	
	total	•		••	0   0,	.0 0		٠.			١.			•	-	, ,	·	·	0.0	-	
SEAS	SON /	CAREER	/ PLAY	OFF HIG	BHS																
				:	2013					c	Career								Playo	ff	
Tack	des			1	12, at MIN	(12/1	)			1	3, vs S	EA (12	2/18/11)						. None		
Solo	s			1	12, at MIN	(12/1	)			5	Same								. None		
Pass	s Def	enses		1	l, at CLE (	12/15	)			1	. vs SE	A (12/	18/11)						. None		
					None																
	Jept										, ,, ,,	. (/2	_, 00,								
RAIG	STEL	TZ'S GAI	ME-BY-0	AME D	EFENSIV	E STA	<b>TS</b> 3-	5 Re	gular	Sea	son St	arting	g Reco	rd (0-0	) Pos	stsea	son Re	cord)			
008 C	HICAG	O BEARS									10/23	W	at TB	C	0-0	0-0	0-		0	0	
ate	W/L	Opp.	Tkls-S	Sk-YL	INT-Yds	PD	FF	FR	TFL		11/7	W	at PHI		0-0	0-0	0-		0	0	
nactive n/12	⊇ Gam I	es 1-5 at ATI	0-0	0-0	0-0	0	0	Ο	0		11/13 11/20	W	DET SD	-	)-0 )-0	0-0 0-0	0- 0-		0	0	
0/19	w	MIN	0-0	0-0	0-0	0	0	0	0		11/27	L	at OAK	-	)-0	0-0	0-		0	0	
1/2	W	DET	2-2	0-0	1-44	0	0	0	0		12/4	L	KC		9-6	0-0	0-		1	0	
1/9	L	TEN	0-0	0-0	0-0	0	0	0	0		12/11*	L	at DEN		5-2	1-7	0-		1	0	
I/16 I/23	L W	at GB at STL	0-0 1-1	0-0 0-0	0-0 0-0	0	0	0	0		12/18* 12/25*	L L	SEA at GB		3-6 7-4	0-0 0-0	0-		0	0	
1/23	I	at MIN	0-0	0-0	0-0	0	0	0	0		1/1*	W	at MIN		3-3	0-0	0-		0	0	
2/7	W	JAX	0-0	0-0	0-0	0	0	0	0		Totals	1-4	at wills	48-		1-7	0-		2	o	
2/11	W	NO	0-0	0-0	0-0	Ō	0	Ō	0								_		_	-	
2/22	W	GB	2-2	0-0	0-0	0	0	0	0				D BEARS								
2/28	L	at HOU	6-3	0-0	0-0	0	0	0	0		Date	W/L	Opp.	Tkls		k-YL	INT-Yd			FR	1
otals	0-0		11-8	0-0	1-44	0	0	0	0		9/9 9/13	W	IND at GB	-	)-0 )-0	0-0 0-0	0- 0-		0	0	
nna r	нісле	O BEARS									9/23	W	STI		)-O	0-0 0-0	n-		0	0	
ate	W/L	Opp.	Tkls-S	Sk-YL	INT-Yds	PD	FF	FR	TFL		10/1	w	at DAL		3-2	0-0	0-		0	0	
/13	L	at GB	0-0	0-0	0-0	0	0	0	0		10/7	W	at JAX		)-0	0-0	0-		ō	0	
/20	W	PIT	0-0	0-0	0-0	0	0	1	0		10/22	W	DET		0-0	0-0	0-		0	0	
/27	W	at SEA	0-0	0-0	0-0	0	0	0	0		10/28	W	CAR		0-0	0-0	0-		0	0	
0/4	W	DET	0-0	0-0	0-0	0	0	0	0		11/4	W	at TEN		1-1	0-0	0-		0	0	
0/18	L	at ATL	0-0	0-0	0-0	0	0	0	0		11/11	L	HOU		0-0	0-0	0-		0	0	
0/25 1/1	L W	at CIN	0-0 0-0	0-0 0-0	0-0 0-0	0	0	0	0		11/19 11/25	L W	at SF		)-0 I-0	0-0 0-0	0- 0-		0	0	
1/1 1/8	L	ARZ	0-0	0-0	0-0	0	0	0	0		12/2	L L	MIN		1-U 7-4	0-0	0-		0	0	
1/12	Ĺ	at SF	1-0	0-0	0-0	0	0	0	0		12/9	Ĺ	at MIN		0-0	0-0	0-		1	0	
1/22	Ĺ	PHI	1-1	0-0	0-0	0	0	0	0		12/16	Ĺ	GB		, 0		IJURED F			0	
nactive	e Gam	es 11-14									12/23	W	at ARZ				JURED F				
2/28*	W	MIN	6-3	0-0	0-0	0	0	0	0		12/30	W	at DET				JURED F				
/3*	W	at DET	4-3	0-0	0-0	0	0	0	0		Totals	0-0		12	2-7	0-0	0-	0 0	1	0	
otals	2-0		12-7	0-0	0-0	0	0	1	0		2013 C	HICAGO	O BEARS	:							
		O BEARS									Date	W/L	Opp.	Tkls		k-YL	INT-Yd			FR	Т
ate	W/L	Opp.		Sk-YL	INT-Yds	PD	FF	FR	TFL		9/8	W	CIN	-	0-0	0-0	0-		0	0	
		es 1-2; 8-									9/15	W	MIN	-	0-0	0-0	0-		0	0	
1/27	W	GB ot NVC	0-0	0-0	0-0	0	0	0	0		9/22	W	at PIT	-	0-0	0-0 0-0	0- 0-		0	0	
D/3 D/10	L	at NYG at CAR	0-0 0-0	0-0 n-n	0-0 0-0	0	0	0	0		9/29 10/6	L	at DET		)-0 )-0	0-0 n-n	O-I		0	0	
D/10 D/17	L	SEA	0-0	0-0	0-0	0	0	0	0		10/6	W	NYG		)-U )-O	0-0	0-		0	0	
0/1/	Ĺ	WAS	0-0	0-0	0-0	0	0	0	0		10/10	L	at WAS		1-1	0-0	0-		0	0	
1/18	W	at MIA	0-0	0-0	0-0	0	0	0	0		11/4	W	at GB		)-0	0-0	0-		0	0	
2/5	W	at DET	0-0	0-0	0-0	ō	0	0	0		11/10	L	DET		)-0	0-0	0-		Ö	0	
2/12	Ĺ	NE	0-0	0-0	0-0	0	Ō	0	0		11/17	W	BAL	C	0-0	0-0	0-	0 0	0	0	
2/20	W	at MIN	0-0	0-0	0-0	0	0	0	0		11/24	L	at STL	C	0-0	0-0	0-		0	0	
otals	0-0		0-0	0-0	0-0	0	0	0	0		12/1*	L	at MIN	12		0-0	0-		0	0	
OSTSE											12/9	W	DAL	-	0-0	0-0	0-		0	0	
nactiv	e in po	ostseasor	n games	vs. Seat	tle and Gre	en Ba	y				12/15	W	at CLE	-	0-0	0-0	0-		0	0	
											12/22		at PHI		)-O	0-0	0-	0 0	Ω	Ω	

<sup>\*</sup>Denotes Game Started

12/22 L at PHI

12/29 L GB

0

0

0

Totals 0-1

0 0 0

0-0

0-0 0

0-0 0

0-0

0-0

1-1 0-0

14-14 0-0

9/11 W ATL

9/18

9/25\* - 1 GB

10/2 W CAR

10/10

2011 CHICAGO BEARS

at NO

at DET

Date W/L Opp.

L

W MIN. 0-0 0-0

4-2 7-5

0-0 0-0

0-0

0-0

Tkls-S Sk-YL INT-Yds PD

0-0

0-0

0-0

0-0 0 0 0 0 0 0 0 0 0 0

0-0 0

0-0 0

0-0 0

0-0 0

0-0 0 FF FR TFL





PRO CAREER: Earned back-to-back Pro Bowl nods in 2011 and 2012 and was named 2013 NFL Walter Payton Man of the Year... Ranks third in franchise history with 36 interceptions, first in INT return yards (675) and holds team records for defensive TDs (9) and INT return TDs (8)... Has started 150-of-154 career games played, recording 944 tackles, 36 INTs, 113 PBUs, 42 forced fumbles, 3.0 sacks, and 8 fumble recoveries... His 42 forced fumbles since 2003 are the most in the NFL... Ranks tied for fifth in the NFL overall and tied for third among cornerbacks in INTs since his rookie season... 9 defensive return TDs are tied for fourth most in the NFL since 2003 and his 8 interception return TDs are tied for second most... His 944 tackles since 2003 are the most in Chicago's secondary and rank 3rd on the Bears trailing only Brian Urlacher (1.779) and Lance Briggs (1,501)... Stands as Chicago's active leader with 113 career PBUs after leading the team in 2003 (10), 2006 (11), 2008 (16), 2009 (7) and 2011 (13) and tying for the team lead in 2007 (5) and 2005 (18)... Set Bears record (and 2nd all-time in NFL annals) for the longest non-scoring return by producing a 95-yard return on an INT vs. GB (12/4/05), the fourth-longest overall INT return in club history... Combined with Nathan Vasher to record 13 INTs in 2005 which tied for third-most picks by a CB tandem in the NFL, tied for tops in the NFC, was the most by a Bears duo since Mark Carrier (10) and Donnell Woolford (3) in 1990 and was the most by any Chicago CB tandem dating back to 1968... Became first rookie since Carrier in 1990 to lead Chicago in INTs with 4 in 2003.

HONORS & AWARDS: 2013 - NFL Walter Payton Man of the Year. 2012 - Pro Bowl; Piccolo Award; NFC Defensive Player of the Month (October); NFC Defensive Player of the Week (10/7); NFC Defensive Player of the Week (10/22), 2011 - Pro Bowl. 2008 - Brian Piccolo Award, Ed Block Courage Award. 2005 - NFC Defensive Player of the Week (10/30). 2003 - NFL Rookie of the Year (Sports Illustrated); All-Pro (Sports Illustrated); NFL Defensive Rookie of the Year (Football Digest); Brian Piccolo Award.

CAREER TRANSACTIONS: Entered NFL as a second-round selection (35th overall) by Chicago in the 2003 NFL Draft... Signed 5-year contract with Chicago (7/26/03)... Signed 6-year contract with Bears (7/25/07)... Signed a 1-year contract with Chicago (3/14/14). SIGNED through 2014

2013 SEASON: Saw his season cut short due to a triceps injury... Started all 8 games played, tallying 52 tackles, 3 INTs, 4 PBUs, 3 FFs and 2.5 TFLs... Despite missing half the season, finished tied for second on the in INTs with 3 and his 3 FFs were also tied for the team lead. GAMES PLAYED-STARTED: 8-8

PREVIOUS SEASONS: 2012 - Named to second consecutive Pro Bowl... Compiled 93 tackles (68 solo), 3 INTs returned for a career-high 3 defensive TDs, 15 PBUs, a career-high 10 FF and tied a career high with 2 FRs... Along with LB Lance Briggs became first teammates in NFL history to each have interception return touchdowns in back-to-back games (Weeks 4-5; Briggs 74 yards at DAL and 36 yards at JAX; Tillman 25 yards at DAL and 36 yards at JAX)... Put together a career high 4 FFs at TEN (11/4)... Was first in the NFL in FFs and tied for first in the NFL in defensive TDs... Started all 16 contests for thirdconsecutive season. 2011 - Named to first career Pro Bowl after posting 113 tackles, 3 INTs, 2 INT return TDs, 13 PBUs, 4 forced fumbles, 2 fumble recoveries, 1 sack and 4 TFLs... Led team in PBUs and FF and tied for team lead in FR... 4 forced fumbles was tied for fifth most in the NFL and second among DBs... 2 INT return TDs was tied for NFL lead... 113 tackles and 4 TFLs were career-highs... Started all 16 contests for second consecutive season. 2010 - Tied for the team lead in INTs (5) and FF (3), starting all 16 games... Finished second on the team with 11 PBUs and tied for second with 2 fumble recoveries... Led the Bears secondary and finished third on the Bears with 101 tackles... Added 2 TFLs... Started both postseason contests, posting 8 tackles and 4 PBUs. 2009 - Ranked second in the NFL with then career-high 6 forced fumbles, starting all 15 games played prior to being placed on Injured Reserve (12/30)... Led the team in PBUs and was second in

solo tackles (64), while leading the secondary with 86 tackles... Collected a then career-high 3 forced fumbles vs. PHI (11/22). 2008 - Paced the Bears in PBUs and forced fumbles (4), starting all 15 games in which he played... Ranked 2nd on the Bears in solo tackles (79), tied for 2nd in INTs (3) and 6th in total tackles (91)... Returned an INT 26 yards for a TD at DET (10/5)... Inactive for Game 7 vs. MIN (10/19). 2007 - Tied for the team lead with 5 PBUs and 2nd on team in INTs (3)... Tied a then career-high with 4 forced fumbles, which ranked 6th in the NFC... Blocked 2 punts, both leading to Bears touchdowns, one of which was returned for a score by Corey Graham vs. GB (12/23)... Inactive Game 4 with an ankle injury. 2006 - Tied career-high and team-high with 5 INTs, tied for 10th in NFL... Also led team with 11 PBUs, the 3rd time in his career that he led or tied for team lead in that category... Notched first career defensive fumble recovery which he returned 40 yards for a TD... Started Games 1-14 and all 3 postseason contests at LCB: Inactive Games 15 and 16 due to injury... Finished 3rd on team in postseason with 22 tackles, and 2nd with 4 PBUs... Stripped and recovered ball from Colts TE Bryan Fletcher in Super Bowl XLI (2/4/07), while finishing game 2nd on team with career-playoff-high 11 tackles. 2005 - Established career-highs with 5 INTs, 18 PBUs and 4 forced fumbles while starting the first 15 games at LCB, plus the postseason contest... Ranked 3rd on club (led secondary) with 104 tackles, 2nd in INTs, tied for lead in PBUs and led in forced fumbles... Started at LCB in Games 1-15; Inactive Game 16... Set up Bears FG with career-long 95-yard INT return to the Packers 5-yard line off Brett Favre vs. GB (12/4). 2004 - Complied 44 tackles with 1 forced fumble, 3 PBUs and added 2 special teams tackles while starting 7 of 8 games played and missing 8 games due to a knee injury... Started at LCB Games 1-2, 12-16, came off the bench in Game 11; Inactive Games 3-10. 2003 - Tied for team lead and NFL lead among rookies with 4 INTs for the Bears, starting the final 13 games of the season at CB, the last 10 at LCB, and playing in all 16... Led team with 10 PBUs while ranking 2nd on secondary and 3rd overall with 89 tackles... Participated in all 16 games - starting Games 4-6 at RCB and Games 7-16 at LCB... Forced fumble on special teams in NFL debut at SF (9/7)... Forced fumble recovered by Bobby Gray at SEA (10/19)... Nabbed INT in second straight game vs. SD (11/2).

COLLEGE: Four-year starter at LCB at Louisiana-Lafayette (1999-2002) was 2-time all-Sun Belt selection who started 39-of-45 career games played and totaled 284 career tackles, including 2 sacks and 9 TFLs, along with 12 INTs, 31 PBUs, 7 forced fumbles, 7 fumble recoveries and 3 blocked punts... Earned All-America honors and named first-team all-Sun Belt as a senior after moving to starting free safety for the second half of the campaign after playing strictly at CB previously... Secondteam all-Sun Belt as a junior... Majored in health and physical education.

PERSONAL: Two-time all-district 8-5A and all-area team selection at Copperas Cove (TX) High School... Named to Super Cen-Tex team by the Austin American-Statesman... All-state Class 5A honorable mention... Named Bears nominee for NFL's Walter Payton "Man of the Year" award in 2007 and 2011... One of three finalists for the NFL's Walter Payton "Man of the Year" award in 2011... Shifted focus of his foundation, Charles Tillman's Cornerstone Foundation founded in 2005, to improve the lives of critically and chronically ill children throughout greater Chicago by providing daily support and life-changing experiences... Born in Chicago and attended kindergarten at Horace Mann Elementary on the South Side... Parents are native Chicagoans Arbria and Donald Tillman... The son of an Army sergeant, he attended 11 schools from kindergarten to 12th grade... He and wife, Jackie, have 3 daughters and a son.

REGUL	AR SEASON																	
					Ta	ackles	3			Inter	cepti	ons		Fu	ımble	s	Mis	c.
Year	Team	GP	GS	Tot	S	Α	Sk	Yds	No	Yds	Lg	TD	PD	FF	FR	Yds	TFL	STT
2003	Chicago	16	13	89	64	25	1.0	3.0	4	27	32	0	10	2	0	0	1	5
2004	Chicago	8	7	44	37	7	0.0	0.0	0	0	0	0	3	1	0	0	1	2
2005	Chicago	15	15	104	84	20	1.0	10.0	5	172	95	1	18	4	0	0	0	0
2006	Chicago	14	14	88	67	21	0.0	0.0	5	32	13	0	11	1	1	40	3	0
2007	Chicago	15	15	83	64	19	0.0	0.0	3	24	20	0	5	4	0	0	0	0
2008	Chicago	15	15	91	79	12	0.0	0.0	3	52	26t	1	16	4	0	0	0	0
2009	Chicago	15	15	86	64	22	0.0	0.0	2	35	21t	1	7	6	1	0	2	0
2010	Chicago	16	16	101	66	35	0.0	0.0	5	127	56	0	11	3	2	-8	2	0
2011	Chicago	16	16	113	83	30	1.0	1.0	3	66	44t	2	13	4	2	4	4	0
2012	Chicago	16	16	93	68	25	0.0	0.0	3	71	36t	3	15	10	2	0	1	0
2013	Chicago	8	8	52.5	30	20	0.0	0.0	3	69	41	0	4	3	0	0	2.5	0
NFL to	tals	154	150	944.5	706	236	3.0	14.0	36	675	95	8	113	42	8	36	16.5	7

ADDITIONAL STATS: Touchdowns - 9: 25-yard INT return at DAL (10/11/12); 36-yard INT return at JAX (10/17/12); 10-yard INT return at ARI (12/23/12); 22-yard INT return at DET (10/30/05); 40-yard fumble return at ARZ (10/16/06); 26-yard INT return at DET (10/5/08); 21-yard INT return vs. CLE (11/1/09); 44-yard INT return vs. DET (11/13/11); 22-yard INT return at MIN (1/1/12). Blocked Punts - 2: 1 vs. DEN (11/25/07), 1 vs. GB (12/30/07).



	CHARLES	TILL	MAN'S	NFL ST	ATISTICS	(continued)	
POSTSEASON							
			Tackles		Interceptions	Fumbles	Misc.
Year Team	GP GS	Tot S	S A Sk	Yds No	Yds Lg TD	PD FF FR Yds	TFL S1

Year STT 2005 Chicago 0.0 0.0 2006 Chicago 0.0 0.0 2010 Chicago 0.0 0.0 Postseason 37 26 11 0.0 0.0 

## SEASON / CAREER / PLAYOFF HIGHS

SEASON / CARLER / FEAT	or r muns		
	2013	Career	Playoff
Tackles	11, vs. NO (10/6)	12, five times	11, vs. IND (SB XLI)
Solos		10, three times	7, vs. IND (SB XLI)
Interceptions	2, vs. CIN (9/8)	2, twice	None
Longest INT Return	41, vs. CIN (9/8)	95, vs. GB (12/4/05)	None
Pass Defenses	1, twice	3, four times	4, vs. SEA (1/16/11)

CHARLES TILLMAN'S GAME-BY-GAME DEFENSIVE STATS 86-64 Regular Season Starting Record (3-3 Postseason Record)

2003 0	HICAG	O BEARS							
Date	W/L	Opp.	Tkls-S	Sk-YL	INT-Yds	PD	FF	FR	TFL
9/7	L	at SF	3-3	0-0	0-0	0	1	0	0
9/14	L	at MIN	2-2	0-0	0-0	0	0	0	0
9/29	L	GB	1-1	0-0	0-0	1	0	0	0
10/5*	W	OAK	7-5	0-0	0-0	1	0	0	0
10/12*	L	at NO	1-1	0-0	0-0	1	0	0	0
10/19*	L	at SEA	5-3	0-0	0-0	0	1	0	0
10/26*		DET	10-6	0-0	1-32	0	0	0	0
11/2*	W	SD	1-1	0-0	1-(-5)	1	0	0	0
11/9*	L	at DET	5-3	0-0	0-0	1	0	0	0
11/16*	L	STL	12-9	0-0	1-0	1	0	0	0
11/23*	W	at DEN	8-6	1-3	0-0	1	0	0	0
11/30*	W	ARZ	4-1	0-0	0-0	0	0	0	0
12/7*	L	at GB	9-7	0-0	0-0	1	0	0	1
12/14*	W	MIN	10-6	0-0	1-0	2	0	0	0
12/21*	W	WASH	2-2	0-0	0-0	0	0	0	0
12/28*		at KC	9-8	0-0	0-0	0	0	0	0
Totals	7-6		89-64	1-3	4-27	10	2	0	1
2004 0	HICAG	O BEARS							
Date	W/L	Орр.	Tkls-S	Sk-YL	INT-Yds	PD	FF	FR	TFL
9/12*	L	DET	5-3	0-0	0-0	0	0	0	0
9/19*	W	at GB	12-10	0-0	0-0	0	0	0	0
9/26	L	at MIN			INACTIVE				
10/3	L	PHI			INACTIVE				
10/17	L	WAS			INACTIVE				
10/24	L	at TB			INACTIVE				
10/31	W	SF			INACTIVE				
11/7	W	at NYG			INACTIVE				
11/14	W	at TEN			INACTIVE				
11/21	L	IND			INACTIVE				
11/25	L W	at DAL	0-0 8-7	0-0	0-0	0	0	0	0
12/5*		MIN		0-0	0-0	0	1	0	0
12/12* 12/19*	L	at JAX HOU	9-8 1-1	0-0 0-0	0-0 0-0	1	0	1	0
12/19*	L	at DET	4-4	0-0	0-0	2	0	0	0
1/2*	ì	GB	5-4	0-0	0-0	0	0	0	1
Totals	2-5	UD	44-37	0-0	0-0	3	1	1	i
						-		-	-
		O BEARS							
Date	W/L	Opp.	Tkls-S	Sk-YL	INT-Yds	PD	FF	FR	TFL
9/11*	L	at WAS	9-7	0-0	0-0	0	1	0	0
9/18*	W	DET	8-7	0-0	0-0	2	0	0	0
9/25*	L	CIN	6-3	0-0	0-0	0	0	0	0
10/9*	L	at CLE	9-8	0-0	1-0	1	0	0	0
10/16*	W	MIN	7-6	0-0	1-55	2	0	0	0
10/23*		BALT	4-3	0-0	0-0	0	0	0	0
10/30*	W	at DET	9-5	0-0	1-22	2	0	0	0
11/6* 11/13*	W	at NO SF	5-4 4-3	0-0	0-0	0	0	0	0
11/20*	W	CAR	4-3 8-8	0-0 0-0	0-0 0-0	3	0	0	0
11/20*	W	at TB	9-8	0-0	0-0	0	0	0	0
12/4*	W	GB	7-6	1-10	1-95	3	1	1	0
12/11*	L	at PIT	8-6	0-0	0-0	0	2	0	0
12/11"	W	ATL	2-2	0-0	0-0	1	0	0	0
12/25*	w	at GB	9-8	0-0	1-0	2	0	0	0
1/1	VV.	at UD	5 6	0.0	INIACTIVE	-	U	U	U

INACTIVE

5-172

0-0 1

104-84 1-10

7-5 0-0

1/1 L at MIN

Totals 11-4

POSTSEASON 1/15\* L CAR

		O BEARS							
Date	W/L	Opp.	Tkls-S	Sk-YL	INT-Yds	PD	FF	FR	TFL
9/10*	W	at GB	6-6	0-0	1-13	1	0	0	0
9/17*	W	DET	6-4	0-0	0-0	0	0	0	0
9/24*	W	at MIN	5-4	0-0	0-0	0	0	0	0
10/1*	W	SEA	4-4	0-0	0-0	0	0	0	0
10/8*	W	BUF	4-4	0-0	0-0	0	0	0	0
10/16*	W	at ARZ	7-3	0-0	0-0	1	0	- 1	0
10/29*	W	SF	8-6	0-0	0-0	1	0	0	1
11/5*	L	MIA	7-6	0-0	0-0	1	0	0	1
11/12*	W	at NYG	4-4	0-0	1-11	2	0	0	0
11/19*	W	at NYJ	5-5	0-0	0-0	0	0	0	1
11/26*	L	at NE	8-7	0-0	2-8	1	0	0	0
12/3*	W	MIN	3-2	0-0	0-0	0	1	0	0
12/11*	W	at STL	10-5	0-0	1-0	2	0	0	0
12/17*	W	TB	11-7	0-0	0-0	2	0	0	0
12/24	W	at DET			INACTIVE				
12/31	L	GB			INACTIVE				
Totals	12-2		88-67	0-0	5-32	11	1	1	3
POSTSE	ASON								
1/14*	W	SEA	6-5	0-0	0-0	2	0	0	0
1/21*	W	NO	5-4	0-0	0-0	2	0	0	0
2/4*	L	IND	11-7	0-0	0-0	0	1	- 1	0
Totals	2-1		22-16	0-0	0-0	4	1	1	0
2007 C	HICAG	O BEARS							
Date	W/L	Opp.	Tkls-S	Sk-YL	INT-Yds	PD	FF	FR	TFL
9/9*									
	L	at SD	5-4	0-0	0-0	0	0	0	0
-, -	W	at SD KC	5-4 6-5	0-0 0-0	0-0	0	0	0	0
9/16*	-					-	-	-	-
9/16* 9/23* 9/30	W	KC	6-5	0-0	0-0	1	1	0	0
9/16* 9/23*	W	KC DAL	6-5	0-0	0-0 0-0	1	1	0	0
9/16* 9/23* 9/30	W L L	KC DAL at DET	6-5 6-6	0-0 0-0	0-0 0-0 INACTIVE	1	1	0	0
9/16* 9/23* 9/30 10/7*	W L L	KC DAL at DET at GB	6-5 6-6 4-3	0-0 0-0	0-0 0-0 INACTIVE 0-0	1 1 2	1 0	0	0 0
9/16* 9/23* 9/30 10/7* 10/14*	W L L W	KC DAL at DET at GB MIN	6-5 6-6 4-3 2-2	0-0 0-0 0-0 0-0	0-0 0-0 INACTIVE 0-0 0-0	1 1 2 0	1 0 2 0	0 0	0 0
9/16* 9/23* 9/30 10/7* 10/14* 10/21*	W L L W L	KC DAL at DET at GB MIN at PHI	6-5 6-6 4-3 2-2 4-3	0-0 0-0 0-0 0-0 0-0	0-0 0-0 INACTIVE 0-0 0-0	1 1 2 0 0	1 0 2 0 0	0 0 0 0 0	0 0 0 0
9/16* 9/23* 9/30 10/7* 10/14* 10/21* 10/28* 11/11*	W L L W L	KC DAL at DET at GB MIN at PHI DET	6-5 6-6 4-3 2-2 4-3 8-6	0-0 0-0 0-0 0-0 0-0 0-0	0-0 0-0 INACTIVE 0-0 0-0 0-0	1 1 2 0 0	1 0 2 0 0	0 0 0 0 0 0	0 0 0 0 0
9/16* 9/23* 9/30 10/7* 10/14* 10/21* 10/28* 11/11* 11/18*	W L L W L W	KC DAL at DET at GB MIN at PHI DET at OAK	6-5 6-6 4-3 2-2 4-3 8-6 7-3	0-0 0-0 0-0 0-0 0-0 0-0 0-0	0-0 0-0 INACTIVE 0-0 0-0 0-0 0-0	1 1 2 0 0 0	1 0 2 0 0 1	0 0 0 0 0 0 0	0 0 0 0 0 0 0
9/16* 9/23* 9/30 10/7* 10/14* 10/21* 10/28*	W L L W L W L	KC DAL at DET at GB MIN at PHI DET at OAK at SEA	6-5 6-6 4-3 2-2 4-3 8-6 7-3 7-7	0-0 0-0 0-0 0-0 0-0 0-0 0-0	0-0 0-0 INACTIVE 0-0 0-0 0-0 0-0 0-0	1 1 2 0 0 0	1 0 2 0 0 1 0	0 0 0 0 0 0 0 0	0 0 0 0 0 0 0 0
9/16* 9/23* 9/30 10/7* 10/14* 10/21* 10/28* 11/11* 11/18* 11/25* 12/2*	W L L W L W L W	KC DAL at DET at GB MIN at PHI DET at OAK at SEA DEN	6-5 6-6 4-3 2-2 4-3 8-6 7-3 7-7 5-2	0-0 0-0 0-0 0-0 0-0 0-0 0-0 0-0	0-0 0-0 INACTIVE 0-0 0-0 0-0 0-0 0-0 1-4	1 1 2 0 0 0 0	1 0 2 0 0 1 0 0	0 0 0 0 0 0 0 0 0	0 0 0 0 0 0 0 0
9/16* 9/23* 9/30 10/7* 10/14* 10/21* 10/28* 11/11* 11/25* 12/2* 12/6*	W L L W L W L W	KC DAL at DET at GB MIN at PHI DET at OAK at SEA DEN NYG	6-5 6-6 4-3 2-2 4-3 8-6 7-3 7-7 5-2 2-1	0-0 0-0 0-0 0-0 0-0 0-0 0-0 0-0 0-0	0-0 0-0 INACTIVE 0-0 0-0 0-0 0-0 0-0 1-4 1-0	1 1 2 0 0 0 0 0	1 0 2 0 0 1 0 0	0 0 0 0 0 0 0 0 0 0	0 0 0 0 0 0 0 0 0
9/16* 9/23* 9/30 10/7* 10/14* 10/21* 10/28* 11/11* 11/18* 11/25*	W L W L W L L L	KC DAL at DET at GB MIN at PHI DET at OAK at SEA DEN NYG at WAS	6-5 6-6 4-3 2-2 4-3 8-6 7-3 7-7 5-2 2-1 6-5	0-0 0-0 0-0 0-0 0-0 0-0 0-0 0-0 0-0	0-0 0-0 INACTIVE 0-0 0-0 0-0 0-0 0-0 1-4 1-0 0-0	1 1 2 0 0 0 0 0	1 0 2 0 0 1 0 0 0	0 0 0 0 0 0 0 0 0 0 0 0	0 0 0 0 0 0 0 0 0 0
9/16* 9/23* 9/30 10/7* 10/14* 10/21* 10/28* 11/11* 11/18* 11/25* 12/2* 12/6* 12/17*	W L W L W L L L L	KC DAL at DET at GB MIN at PHI DET at OAK at SEA DEN NYG at WAS at MIN	6-5 6-6 4-3 2-2 4-3 8-6 7-3 7-7 5-2 2-1 6-5 12-10	0-0 0-0 0-0 0-0 0-0 0-0 0-0 0-0 0-0 0-0	0-0 0-0 INACTIVE 0-0 0-0 0-0 0-0 0-0 1-4 1-0 0-0	1 1 2 0 0 0 0 0 0 0	1 0 2 0 0 1 0 0 0 0		



_																		
2008 CHICAG	O BEARS								2011 0	CHICAG	O BEARS							
Date W/L	Opp.	Tkls-S	Sk-YL	INT-Yds	PD	FF	FR	TFL	Date	W/L	Opp.	Tkls-S	Sk-YL	INT-Yds	PD	FF	FR	TFL
9/7* W	at IND	6-5	0-0	0-0	2	1	0	0	9/11*	W	ATL	7-6	0-0	0-0	3	1	0	1
9/14* L	at CAR	7-7	0-0	1-26	0	0	0	0	9/18*	L	at NO	5-3	0-0	0-0	0	1	1	0
9/21* L	TB	11-10	0-0	0-0	1	1	0	0	9/25*		GB	4-3	0-0	0-0	0	0	0	0
9/28* W	PHI	4-4	0-0	0-0	1	0	0	0	10/2*	W	CAR	10-7	0-0	0-0	2	0	0	0
10/5* W	at DET	3-2	0-0	1-26t	3	0	0	0	10/10*		at DET	8-8	0-0	0-0	1	0	0	0
10/12* L	at ATL	7-7	0-0	0-0	1	0	0	0	10/16*		MIN	10-7	0-0	0-0	0	0	0	1
10/19 W	MIN			INACTIVE					10/23		at TB	10-5	0-0	0-0	1	0	0	1
11/2* W	DET	8-7	0-0	0-0	1	0	0	0	11/7*	W	at PHI	6-3	0-0	0-0	1	0	0	0
11/9* L	TEN	7-7	0-0	0-0	2	0	0	0	11/13*		DET	8-5	0-0	1-44t	2	0	0	0
11/16* L	at GB	6-5	0-0	0-0	0	0	0	0	11/20*		SD	7-6	0-0	0-0	0	1	- 1	0
11/23* W	at STL	3-3	0-0	1-0	1	0	0	0	11/27*		at OAK	5-4	0-0	0-0	0	0	0	0
11/30* L	at MIN	6-3	0-0	0-0	0	0	0	0	12/4*	L	KC	12-9	0-0	0-0	1	0	0	0
12/7* W	JAX	6-4	0-0	0-0	1	1	0	0	12/11*		at DEN	6-5	0-0	1-0	0	0	0	0
12/11* W	NO	7-7	0-0	0-0	1	0	0	0	12/18*		SEA	3-3	0-0	0-0	0	0	0	0
12/22* W	GB	2-1	0-0	0-0	1	0	0	0	12/25		at GB	6-6	1-1	0-0	0	1	0	0
12/28* L	at HOU	8-7	0-0	0-0	1	1	0	0	1/1*	W	at MIN	6-3	0-0	1-22t	2	0	0	1
Totals 8-7		91-79	0-0	3-52	16	4	0	0	Totals	8-8		113-83	1-1	3-66	13	4	2	4
2009 CHICAG	O BEARS								2012	CHICAG	O BEARS							
Date W/L	Opp.	Tkls-S	Sk-YL	INT-Yds	PD	FF	FR	TFL	Date	W/L	Opp.	Tkls-S	Sk-YL	INT-Yds	PD	FF	FR	TFL
9/13* L	at GB	3-1	0-0	0-0	0	0	0	1	9/9*	W	IND	0-0	0-0	0-0	0	0	1	0
9/20* W	PIT	5-4	0-0	1-14	0	1	0	0	9/13*	L	at GB	8-3	0-0	0-0	0	1	0	0
9/27* W	at SEA	6-3	0-0	0-0	1	1	0	0	9/23*	· W	STL	3-3	0-0	0-0	0	0	0	0
10/4* W	DET	7-7	0-0	0-0	0	0	0	0	10/1*	W	at DAL	10-4	0-0	1-25	1	0	0	0
10/18* L	at ATL	8-6	0-0	0-0	0	0	0	0	10/7*	W	at JAX	3-3	0-0	1-36	0	0	0	0
10/25* L	at CIN	5-2	0-0	0-0	1	0	0	0	10/22	* W	DET	9-8	0-0	0-0	2	2	0	0
11/1* W	CLE	6-5	0-0	1-21t	0	0	1	0	10/28	* W	CAR	5-2	0-0	0-0	1	0	0	- 1
11/8* L	ARZ	6-4	0-0	0-0	1	0	0	0	11/4*	W	at TEN	10-9	0-0	0-0	2	4	0	0
11/12* L	at SF	3-1	0-0	0-0	1	1	0	1	11/11*	L	HOU	8-7	0-0	0-0	2	0	0	0
11/22* L	PHI	5-5	0-0	0-0	0	3	0	0	11/19*	L	at SF	6-5	0-0	0-0	1	0	0	0
11/29* L	at MIN	5-5	0-0	0-0	1	0	0	0	11/25*	· W	MIN	2-2	0-0	0-0	1	0	0	0
12/6* W	STL	7-4	0-0	0-0	0	0	0	0	12/2*	L	SEA	8-5	0-0	0-0	2	1	1	0
12/13* L	GB	3-2	0-0	0-0	1	0	0	0	12/9*	L	at MIN	5-4	0-0	0-0	0	1	0	0
12/20* L	at BAL	8-8	0-0	0-0	0	0	0	0	12/16*	Ł L	GB	4-3	0-0	0-0	1	1	0	0
12/288 W	MIN	9-7	0-0	0-0	1	0	0	0	12/23	* W	at ARZ	8-7	0-0	1-10	0	0	0	0
1/3 W	at DET		- 1	NJURED RES	SERVE				12/30	* W	at DET	4-3	0-0	0-0	2	0	0	0
Totals 6-9		86-64	0-0	2-35	7	6	1	2	Totals	10-6		93-68	0-0	3-71	15	10	2	1
2010 CHICAG	N REARS								2013	CHICAG	O BEARS							
Date W/L	Opp.	Tkls-S	Sk-YL	INT-Yds	PD	FF	FR	TFL	Date	W/L	Opp.	Tkls-S	Sk-YL	INT-Yds	PD	FF	FR	TFL
9/12* W	DET	3-3	0-0	1-7	1	0	0	0	9/8*	W	CIN	9-7	0-0	2-41	0	0	0	1
9/19* W	at DAL	6-4	0-0	0-0	0	1	0	0	9/15*	W	MIN	4-2	0-0	0-0	0	0	0	0
9/27* W	GB	7-7	0-0	0-0	1	0	0	0	9/22*	W	at PIT	6-2	0-0	0-0	0	0	0	1
10/3* L	at NYG	7-4	0-0	0-0	2	0	0	0	9/29*	L	at DET	2-1	0-0	0-0	1	1	0	0
10/10* W	at CAR	4-3	0-0	1-17	2	0	0	0	10/6*	L	NO	11-6	0-0	0-0	0	1	0	0
10/17* L	SEA	6-4	0-0	0-0	1	0	0	0	10/10	W	NYG			INACTIVE				
10/24* L	WAS	11-9	0-0	0-0	1	2	1	0	10/20	* L	at WAS	7-4	0-0	1-28	1	0	0	0
11/7* W	at BUF	5-3	0-0	0-0	1	0	0	0	11/4*	W	at GB	5.5-4	0-0	0-0	0	1	0	0.5
11/14* W	MIN	5-2	0-0	0-0	0	0	0	0	11/10*	L	DET	6-4	0-0	0-0	2	0	0	0
11/18* W	at MIA	6-3	0-0	1-5	0	0	0	0	11/17	W	BAL		- 11	NJURED RES	SERVE			
11/28* W	PHI	5-4	0-0	0-0	0	0	0	0	11/24	L	at STL		- 11	NJURED RES	SERVE			
12/5* W	at DET	5-3	0-0	0-0	1	0	0	0	12/1	L	at MIN		- 11	NJURED RES	SERVE			
12/12* L	NE	11-5	0-0	0-0	0	0	0	0	12/9	W	DAL			NJURED RE				
12/20* W	at MIN	5-2	0-0	1-56	ō	0	0	1	12/15	W	at CLE			NJURED RE				
12/26* W	NYJ	12-8	0-0	0-0	1	0	0	0	12/22	L	at PHI			NJURED RE				
1/2* L	at GB	3-2	0-0	1-42	0	0	1	1	12/29	Ĺ	GB			NJURED RE				
Totals 11-5		101-66	0-0	5-127	11	3	2	2	Totals			52.5-30	0-0	3-69	4	3	0	2.5
POSTSEASON																		
1/16* W	SEA	3-2	0-0	0-0	4	0	0	0	*Deno	tes Ga	me Starte	ed						
1/23* L	GB	5-3	0-0	0-0	0	0	0	0										
Totale 1.1		0.5	0.0	0.0	4			•										



## A Community Ticket Donation Program

The Bears Share ticket donation program has been in effect since 1993 benefiting numerous local charities. Tickets can now be donated online through MY BEARS SEASON TICKET ACCOUNT. Simply log in to your personal account and select "Manage My Tickets". Select the ticket(s) you wish to donate and select "Donate To Charity". The tickets will automatically be forwarded to BearsCare.Share@bears.nfl.net. The original ticket(s) become invalid. Donors will receive an email acknowledgement which should be retained for tax purposes. Tickets can also be mailed to the following address: Chicago Bears Football Club, c/o Bears Share, 1920 Football Drive, Lake Forest, IL 60045. Donations must occur at least four (4) business days prior to the game to allow for distribution. For more information regarding local agencies that are supported through Bears Share, please visit ChicagoBears.com/bearscare.

Totals 1-1





PRO CAREER: Saw action in two games in his inaugural NFL season with the Bears, recording 1 tackle - which was a TFL.

CAREER TRANSACTIONS: Entered NFL as a sixth-round pick (188th overall) by Chicago in the 2013 NFL Draft... Signed by the Bears to a 4-year contract (5/1/12). SIGNED through 2016

2013 SEASON: The rookie appeared in 2 games recording 1 TFL. GAMES PLAYED-STARTED: 2-0

COLLEGE: Started 25-of-51 games for Georgia - 1 as a strong-side defensive end; 8 as a strong-side outside linebacker; 6 as a weak-side outside linebacker: 10 as a weak-side defensive end... Recorded 76 tackles (46 solos) during his career, and boasts 63 quarterback pressures, as he also recorded 10.5 sacks for minus 72 yards and 17 stops for losses of 87 yards... Also recovered a pair of fumbles and deflected 1 pass.

PERSONAL: Burke County, coached by Eric Parker... SuperPrep All-America, All-Dixie Teams... PrepStar Top 135 Dream Team... 2007 Atlanta Journal-Constitution Super Southern 100... 2007 Georgia Football Magazine First-Team All-State... 2008 Rivals.com Rivals250, weakside defensive ends (3), Georgia Top 50 (10)... UGASports Georgia Top 50 (7)... Scout.com four-star prospect, Top 150, #136 player in America, #13 DE in the nation, #42 prospect in the South, #9 prospect in Georgia... 2008 Parade All-American "One's To Watch" list... Georgia Sports Writers Association Class AAA All-State Honorable Mention... As a senior in 2007, recorded 55 tackles including 44 solo, six sacks, 18 tackles for a loss, forced 3 fumbles and registered 7 QB pressures... Also appeared as an offensive threat, catching 4 passes for 17 yards and 2 TDs.

DECIII	AR SEASON																	
KEUUL	LAK SEASUN				Т	ackle	s			Inte	cept	ions		F	umble	28	Mi	isc.
Year	Team	GP	GS	Tot	S	Α	Sk	Yds	No	Yds	Lg	TD	PD	FF	FR	Yds	TFL	STI
2013	Chicago	2	0	1	0	0	0.0	0.0	0	0	0	0	0	<b>FF</b> 0	0	0	1.0	0
SEASO	ON / CAREER /	PLAYOFF I	11GHS 2013					C	areer					Pla	yoff			
	ON / CAREER / I		2013	DET (11	/10)			_							-			
Tackle			<b>2013</b> 1, vs.					S	ame					non	ne			
Tackle Solos	es		<b>2013</b> 1, vs. None					S	ame					noMno	ne			





PRO CAREER: Pro Bowl (2010) special teamer has appeared in 87 games with 7 starts at WR over seven NFL seasons with Atlanta (2007-11) and Chicago (2012-13)... Has recorded 815 punt return yards and a touchdown on 78 punt returns (10.4 ypr) and 3,184 kickoff return yards and a touchdown on 131 returns (24.3 ypr)... Has added 66 career special teams tackles... 3,999 total return yards are 13th in the NFL over the last seven seasons... Has 26 receptions for 240 yards (8.9 ypr) and 2 touchdowns and 8 rushes for 53 yards... First player in Falcons history to record both a punt and kickoff return touchdown... In three career playoff contests, has 10 kickoff returns for 278 yards, including NFL playoff record 102-yard kickoff return touchdown in Divisional Round playoff game against Green Bay (1/15/11).

HONORS AND AWARDS: 2010 - Pro Bowl, All-NFL Team (Pro Football Weekly), NFC Special Teams Player of the Week (Week 13 at Tampa Bay).

CAREER TRANSACTIONS: Signed by Atlanta as an undrafted free agent (5/1/07)... Released by Falcons (9/3/07)... Signed to Atlanta's practice squad (9/4/07)... Elevated to Falcons active roster (12/30/07)... Released by Atlanta (8/30/08)... Signed to Falcons practice squad (8/31/08)... Elevated to Atlanta's active roster (11/19/08)... Signed 1-year deal with Falcons (7/30/11)... Signed 3-year contract with Chicago (3/15/12) as an unrestricted free agent. SIGNED through 2014

2013 SEASON: Appeared in all 16 games for his second straight season as a Bear and fifth straight season overall... Offensively, recorded 1 catch for 8 yards... Tallied 13 special teams tackles and had 5 kick returns for 57 yards (11.4 avg). **GAMES PLAYED-STARTED 16-0** 

PREVIOUS SEASONS: 2012 - Appeared in 16 games with one start in first season with the Bears... Returned 13 kicks for 231 yards (17.8 avg)... Had 1 punt return for 0 yards and 1 FC... Added 12 STTs... Offensively, recorded 2 catches for 27 yards (13.5 avg)... Started as third WR at Minnesota (12/9). 2011 - Appeared in all 16 contests for the Falcons with two starts, recording 315 punt return yards on 32 returns (9.8 ypr) and 563 kickoff return yards on 24 returns (23.5 ypr)... Added 12 special teams tackles and 11 receptions for 90 yards (8.2 ypr). 2010 - Named to first career Pro Bowl as a special teamer after compiling 1,100 yards and a touchdown on 40 kickoff returns (23.8 ypr), 230 yards and a touchdown on 18 punt returns (12.8 ypr) and a team-high 16 special teams tackles... One of two NFL players (Marc Mariani, Tennessee) to have both a punt and kickoff return touchdown... Added 6 receptions for 61 yards (10.1 ypr)... Established franchise record with 102-yard kickoff return touchdown at Tampa Bay (12/5)... Had NFL playoff record 102-yard kickoff return touchdown in Divisional Round playoff game against Green Bay (1/15)... In three playoff contests, had 10 kickoff returns for 278 yards and a touchdown. 2009 - Appeared in all 16 games and had career-high 1,214 kickoff return yards, which ranked eighth in NFL and fourth in NFC... Added 270 yards on 27 punt returns, 10 special teams tackles, six receptions for 50 yards (8.3 ypr) and two touchdowns and eight carries for 53 yards (6.6 ypc). 2008 - Appeared in six contests and had 3 special teams tackles, a 19-yard punt return and 4-yard reception... Spent first 11 weeks on Falcons practice squad. 2007 - Spent first 16 weeks of season on practice squad before being elevated to active roster and making NFL debut in Week 17 vs. SEA (12/30).

COLLEGE: Posted 178 receptions for 2,533 yards with 19 touchdowns in 42 games as a member of the Bethune-Cookman Wildcats... Recorded career highs in catches (62), receiving yards (864) and touchdowns (nine) as a senior in 2006 and tallied the sixth-most touchdowns scored in a single season in MEAC history (10).



PERSONAL: Prepped at Seabreeze (Ormond Beach, FL) High School where he was named an all-state and all-area performer... Earned team MVP honors as a senior after collecting 97 tackles and two sacks as a defensive back... Participated in basketball and earned all-area honors by averaging 23.5 points per game with four steals and nine rebounds.

			ER	IC W	EE	MS'	NFL	STA	TIST:	[CS	;				
REGUL	AR SEASON														
Year	Team	GP-G	S Rec	Yd	s	Avg	Lg	TD	Rush	Yo	ds	Avg	Lg	TD	STT
2007	Atlanta	1 -	0 0		0	-	-	0	0		0	-	-	0	0
2008	Atlanta	6 -	) 1		4	4.0	4	0	0		0	-	-	0	3
2009	Atlanta	16 -	0 6	5	0	8.3	30t	2	8	Ę	53	6.6	31	0	10
2010	Atlanta	16 -	4 6	Ε	31	0.2	18	0	0		0	-	-	0	16
2011	Atlanta	16 - 1	2 11	9	0	8.2	18	0	0		0	-	-	0	12
2012	Chicago	16 -	2	2	7	3.5	18	0	0		0	-	-	0	12
2013	Chicago	16 -	) 1		8	8.0	8	0	0		0	-	-	0	13
Bears	totals	32 -	1 3	3	5	11.7	18	0	0		0	-	-	0	25
NFL To	tals	87 -	7 27	24	0	8.9	30t	2	8	5	53	6.6	31	0	66
Year	Team	k	R Yds	Avg	LG	TD			PR	FC	Yds	Avg	Lg	TD	
2007	Atlanta		0 0	-	_	0			0	0	0	-	-	0	
2008	Atlanta		1 19	19.0	19	0			0	0	0	-	-	0	
2009	Atlanta	4	8 1,214	25.3	62	0			27	14	270	10.0	28	0	
2010	Atlanta	4	0 1,100	27.5	102t	1			18	19	230	12.8	55t	1	
2011	Atlanta	2	4 563	23.5	37	0			32	19	315	9.8	42	0	
2012	Chicago	1	3 231	17.8	27	0			1	1	0	0.0	_	0	
2013	Chicago		5 57	11.4	19	0			0	1	0	_	_	0	
									U						
NFL TO ADDITI	tals ONAL STATS: S	pecial Tea	7 3,184 ms Touch	24.8 downs	102t - 2: 10	<b>1</b> 12-yard		eturn a	78	54	815	10.4	55t	1	R (1/2/
NFL To ADDITI Playof	tals ONAL STATS: S fs - 1: 102-yard	pecial Tea	7 3,184 ms Touch	24.8 downs	102t - 2: 10	<b>1</b> 12-yard		eturn a	78	54	815	10.4	55t	1	R (1/2/
NFL TO ADDITI Playof POSTS	tals ONAL STATS: S	pecial Tea	7 3,184 ms Touch turn vs. G	24.8 downs	<b>102t</b> - <b>2:</b> 10 onal P	<b>1</b> 12-yard		return a	78	<b>54</b> 5/10),	815	10.4	55t	1	
NFL To ADDITI Playof POSTS Year	tals ONAL STATS: S fs - 1: 102-yard EASON	<b>pecial Tea</b> I kickoff re	27 3,184 ms Touch turn vs. G	24.8 downs B (Divisi	<b>102t</b> - <b>2:</b> 10 onal P	1 2-yard layoff,	1/15/11).		<b>78</b> t TB (12/5	<b>54</b> 5/10),	<b>815</b> 55-yar	10.4 d punt	<b>55t</b> return	1 vs. CAF	
NFL TO ADDITI Playof	tals ONAL STATS: S fs - 1: 102-yard  EASON Team	pecial Tea d kickoff re GP-G	27 3,184 ms Touch turn vs. G	24.8 downs B (Divisi	102t - 2: 10 onal F	1 2-yard layoff, Avg	1/15/11). <b>Lg</b>	TD	78 t TB (12/5	<b>54</b> 5/10),	<b>815</b> 55-yar	10.4 d punt	55t return Lg	1 vs. CAF	ST
NFL TO ADDITI Playof POSTS Year 2008 2010	tals ONAL STATS: S fs - 1: 102-yard  EASON Team  Atlanta	pecial Tea d kickoff re GP-6	27 3,184 ms Touch turn vs. G	24.8 downs B (Divisi	102t - 2: 10 onal F	1 2-yard layoff, Avg	1/15/11). <b>Lg</b> -	<b>TD</b> 0	78 t TB (12/5 Rush 0	<b>54</b> 5/10),	815 55-yar ds 0	10.4 d punt	55t return Lg -	TD 0	<b>ST</b> 2
NFL To ADDITI Playof POSTS Year 2008 2010 2011	tals ONAL STATS: S fs - 1: 102-yard  EASON Team Atlanta Atlanta Atlanta	pecial Tea I kickoff re GP-G 1 - (	27 3,184 ms Touch turn vs. G S Rec 0 0 0 0 0 0	24.8 downs B (Divisi	102t - 2: 10 onal F	1 2-yard layoff, Avg	1/15/11). <b>Lg</b> -	<b>TD</b> 0 0	78 t TB (12/5 Rush 0 0	<b>54</b> 5/10),	815 55-yar ds 0	10.4 d punt	55t return Lg -	1 vs. CAF TD 0 0	<b>ST</b> 2
NFL To ADDITI Playof POSTS Year 2008 2010 2011 Postse	tals ONAL STATS: S fs - 1: 102-yard  EASON Team Atlanta Atlanta Atlanta	pecial Tea I kickoff re GP-G 1 - 1 1 - 1 3 - 1	27 3,184 ms Touch turn vs. G S Rec 0 0 0 0 0	24.8 downs B (Divisi	102t - 2: 10 onal F s 0 0	1 12-yard layoff, Avg - - -	1/15/11). <b>Lg</b> -	<b>TD</b> 0 0 0	78 t TB (12/5 Rush 0 0	<b>54</b> 5/10),	815 55-yar	10.4 d punt	55t return Lg - -	1 vs. CAF	<b>ST</b> 1 0
NFL To ADDITI Playof POSTS Year 2008 2010 2011 Postse	tals ONAL STATS: S fs - 1: 102-yard  EASON Team Atlanta Atlanta Atlanta	pecial Tea I kickoff re GP-G 1 - 1 1 - 1 3 - 1	7 3,184 ms Touch turn vs. G  S Rec 0 0 0 0 0 0	24.8 downs B (Divisi	102t - 2: 10 onal F	1 12-yard layoff, Avg - - -	1/15/11). <b>Lg</b> -	<b>TD</b> 0 0 0	78 t TB (12/5 Rush 0 0 0	<b>54</b> 5/10),	815 55-yar	Avg	S5t return  Lg	1 vs. CAF	<b>ST</b> 2 1 0
NFL To ADDITI Playof POSTS Year 2008 2010 2011 Postse	tals ONAL STATS: S fs - 1: 102-yard  EASON Team Atlanta Atlanta Atlanta Atlanta	pecial Tea I kickoff re GP-G 1 - 1 1 - 1 3 - 1	77 3,184 ms Touch turn vs. G  S Rec 0 0 0 0 0 0 0 R Yds	24.8 downs B (Divisi Yd	102t - 2: 10 onal F s 0 0 0 0	1 d2-yard dlayoff, Avg - - - -	1/15/11). <b>Lg</b> -	<b>TD</b> 0 0 0	78 t TB (12/5	54 5/10), Yo	815 55-yar ds 0 0 0 0 Vds	Avg	Lg Lg	1 vs. CAF	<b>ST</b> 2 1 0
NFL To ADDITI Playof POSTS Year 2008 2010 2011 Postse Year 2008	tals ONAL STATS: S fs - 1: 102-yard  EASON Team Atlanta Atlanta Atlanta eason Team Atlanta	pecial Tea d kickoff re GP-G 1 - 1 1 - 1 3 - 1 GP k	27 3,184 ms Touch turn vs. G S Rec 0 0 0 0 0 0 0 0 0 0 0 0 0 0 0 0	24.8 downs B (Divisi  Yd  Avg	102t - 2: 10 onal F s 0 0 0 0	Avg TD 0	1/15/11). <b>Lg</b> -	<b>TD</b> 0 0 0	78 t TB (12/5	<b>54</b> 5/10), Ye <b>FC</b> 0	815 55-yar ds 0 0 0 0 Yds	Avg	Lg Lg Lg	1 vs. CAF  TD 0 0 0 0 0 TD 0	<b>ST</b> 2 1 0
NFL To ADDITI Playof POSTS Year 2008 2010 2011 Postse Year 2008 2010	tals ONAL STATS: S fs - 1: 102-yard  EASON Team Atlanta Atlanta Atlanta Atlanta Atlanta Atlanta Atlanta Atlanta	GP-6   1   -   3   -	27 3,184 ms Touch turn vs. G S Rec 0 0 0 0 0 0 0 0 0 0 0 0 0 0 0 0 0 6 195	24.8 downs B (Divisi  Yd  Avg  - 32.5	102t - 2: 10 onal F s 0 0 0 0 LG - 102t 27	Avg TD 0	1/15/11). <b>Lg</b> -	<b>TD</b> 0 0 0	78 t TB (12/5	<b>54</b> 5/10), <b>Yo FC</b> 0 0	815 55-yar ds 0 0 0 <b>0</b> Vds 0	Avg	Lg Lg Lg	1 vs. CAF  TD 0 0 0 0 0 TD 0 0 0	<b>ST</b> 1 0
NFL To ADDITI Playof POSTS Year 2008 2010 2011 Postse 2008 2010 2011 Postse	tals ONAL STATS: S fs - 1: 102-yard  EASON Team Atlanta Atlanta Atlanta eason Team Atlanta Atlanta Atlanta Atlanta Atlanta	GP-6	27 3,184 ms Touch turn vs. 6  S Rec 0 0 0 0 0 0 0 0 0 0 0 0 0 0 0 0 0 0 0	24.8 downs B (Divisi  Yd  Avg  - 32.5 20.8	102t - 2: 10 onal F s 0 0 0 0 LG - 102t 27	1	1/15/11). <b>Lg</b> -	<b>TD</b> 0 0 0	78 t TB (12/5	<b>FC</b> 0 0 0	815 55-yar	Avg	Lg Lg	1 vs. CAF  TD 0 0 0 0 0 TD 0 0 0 0 0 0 0 0 0 0 0 0	<b>ST</b> 1 0
NFL To ADDITI Playof POSTS Year 2008 2010 2011 Postse 2008 2010 2011 Postse 2010 2011 Postse	tals ONAL STATS: S fs - 1: 102-yard  EASON Team Atlanta Atlanta Atlanta Atlanta Atlanta Atlanta Atlanta Atlanta	GP-6	27 3,184 ms Touch turn vs. 6  S Rec 0 0 0 0 0 0 0 0 0 0 0 0 0 0 0 0 0 0 0	24.8 downs B (Division of the content of the conten	102t - 2: 10 onal F s 0 0 0 0 LG - 102t 27	1	1/15/11). <b>Lg</b> -	TD 0 0 0 0	78 t TB (12/5	<b>FC</b> 0 0 0	815 55-yar	Avg	Lg Lg	1 vs. CAF  TD 0 0 0 0 0 TD 0 0 0 0 0 0 0 0 0 0 0 0	ST 2 1 0 0
NFL To ADDITI Playof POSTS Year 2008 2010 2011 Postse 2008 2010 2010 2011 Postse SEASO	tals ONAL STATS: S fs - 1: 102-yard  EASON Team Atlanta	PLAYOFF H	27 3,184 ms Touch turn vs. 6  S Recc 0 0 0 0 0 0 0 0 0 0 0 0 0 0 0 0 0 0	24.8 downs B (Division of the content of the conten	102t - 2: 10 onal F S 0 0 0 0 LG - 102t 27 102t	1 12-yard layoff,  Avg TD 0 1	1/15/11).  Lg	TD 0 0 0 0 0	78 t TB (12/5	54 5/10), Yo 0 0	815 55-yar 0 0 0 Yds 0 0	Avg Avg	Lg Lg	1 vs. CAF	STT 2 1 0 0 0
NFL To ADDITI Playof POSTS Year 2008 2010 2011 Postse 2008 2010 2011 Postse SEASO	tals ONAL STATS: S fs - 1: 102-yard  EASON Team Atlanta	PEN   PEN	27 3,184 ms Touch turn vs. G  S Recci O O O O O O R Yds O O O 6 195 4 83 O 278	24.8 downs B (Division Yell	102t - 2: 10 onal F s 0 0 0 0 LG - 102t 27 102t	1 12-yard layoff,  Avg TD 0 1	Lg	TD 0 0 0 0 0 0 0 0 0 0 0 0 0 0 0 0 0 0 0	78 t TB (12/5  Rush 0 0 0 0 PR 0 0 0 0 sareer	FC 0 0 0	815 55-yar	Avg	Lg Lg	1 TD 0 0 0 TD 0 0 0 0 0 0 0 0 0 0 0 0 0 0	STT 2 1 0 0 0
NFL To ADDITI Playof POSTS Year 2008 2010 2011 Postse 2008 2010 2011 Postse SEASO	tals ONAL STATS: S fs - 1: 102-yard  EASON Team Atlanta	PECIAL TEAL   TEAL TEAL TEAL TEAL TEAL TEAL TEAL TEAL	27 3,184 ms Touch turn vs. G S Rec 0 0 0 0 0 0 0 0 0 0 0 0 0 0 0 0 0 0 0	24.8 downs B (Division of the control of the contro	102t - 2: 102t -	1 12-yard layoff,  Avg TD 0 1	Lg	TD 0 0 0 0 0 0 0 0 0 0 0 0 0 0 0 0 0 0 0	78 t TB (12/5  Rush 0 0 0 PR 0 0 0 0 career , at PIT (56, at PIT (	FC 0 0 0 0 0 0 0 0 0 0 0 0 0 0 0 0 0 0 0	815 55-yar 0 0 0 <b>Vds</b> 0 0 0	Avg Avg	Lg Lg	1 vs. CAF	STT 2 1 0 0 0 PlaycoNone

ERIC WEEMS' GAME-BY-GAME STATS 5-2 Regular Season Starting Record (0-0 Postseason)

0007 471 41174 F41 00110

2007 ATLA	ANTA FALC	ONS																
				R	eceiving					Punt Re	turns				Kick	off Retu	rns	
Date	W/L	Opp.	Rec	Yds	Avg.	Lg	TD	PR	Yds	Avg	FC	Lg	TD	KR	Yds	Avg	Lg	TD
12/30	W	SEA	0	0	-	-	0	0	0	-	0	-	0	0	0	-	-	0
2008 ATL	ANTA FALC	ONS																
				R	eceiving					<b>Punt Re</b>	turns				Kick	off Retu	rns	
Date	W/L	Opp.	Rec	Yds	Avg.	Lg	TD	PR	Yds	Avg	FC	Lg	TD	KR	Yds	Avg	Lg	TD
11/23	W	CAR	1	4	4.0	4	0	0	0	-	0	-	0	0	0	-	-	0
11/30	W	at SD	0	0	-	-	0	0	0	-	0	-	0	1	19	19.0	19	0
12/7	L	at NO	0	0	-	-	0	0	0	-	0	-	0	0	0	-	-	0
12/14	W	TB	0	0	-	-	0	0	0	-	0	-	0	0	0	-	-	0
12/21	W	at MIN	0	0	-	-	0	0	0	-	0	-	0	0	0	-	-	0
12/28	W	STL	0	0	-	-	0	0	0	-	0	-	0	0	0	-	-	0
Totals			1	4	4.0	4	0							1	19	19.0	19	0
POSTSEAS	ON																	
1/3	L	at ARZ	0	0	-	-	0	0	0	-	0	-	0	0	0	-	-	0



2009 ATLANT	- I ALU			R	eceiving					Punt Re	turns				Kick	off Retu	irns	
Date	W/L	Opp.	Rec	Yds	Avg.	Lg	TD	PR	Yds	Avg	FC	Lg	TD	KR	Yds	Avg	Lg	TD
9/13	W	MIA	0	0	-	-	0	3	31	10.3	1	18	0	1	14	14.0	14	0
9/20	W	CAR	0	0	-	-	0	0	0	-	0	-	0	2	63	31.5	41	0
9/27 10/11	L W	at NE at SF	0	0		-	0	0 4	0 18	4.5	1 0	10	0	5 2	139 39	27.8 19.5	34 20	0
10/18	w	CHI	0	0	-	-	0	1	20	20.0	2	20	0	3	117	39.0	62	0
10/25	L	at DAL	2	33	16.5	30t	1	2	9	4.5	1	10	Ō	3	78	26.0	29	0
11/2	L	at NO	0	0	-	-	0	1	9	9.0	- 1	9	0	5	132	26.4	33	0
11/8	W	WAS	0	0	-	-	0	2	12	6.0	0	10	0	4	99	24.8	38	0
11/15	L	at CAR	0	0		-	0	2	37	18.5	1	24	0	1	28	28.0	28	0
11/22	L	at NYG	1 2	4	4.0	4t	1	2	24	12.0	1	17	0	4	93	23.3	30	0
11/29 12/6	W L	TB PHI	0	10 0	5.0	5	0	1 2	18 20	18.0 10.0	1 0	18 14	0	4 6	76 157	19.0 26.2	31 29	0
12/13	L	NO NO	1	3	3.0	3	0	0	0	10.0	1	14	0	1	37	37.0	37	0
12/20	W	at NYJ	0	0	-	-	0	1	8	8.0	2	8	Ö	2	26	13.0	20	0
12/27	W	BUF	0	0	-	-	0	5	64	12.8	0	28	0	2	52	26.0	32	0
1/3	W	at TB	0	0	-	-	0	1	0	0.0	2	0	0	3	64	21.3	24	0
Totals			6	50	8.3	30t	2	27	270	10.0	14	28	0	48	1,214	25.3	62	0
2010 ATLANTA	A FALCO	INS																
Data	10//1	0	Doo		eceiving	1	TD	. DD	Vda	Punt Re		l m	TD	L VD		off Retu		TD
<b>Date</b> 9/12	W/L L	Opp. at PIT	Rec 4	Yds 36	Avg. 9.0	<b>Lg</b> 17	<b>TD</b> 0	PR 2	<b>Yds</b> 20	Avg 10.0	<b>FC</b> 3	<b>Lg</b> 14	<b>TD</b> 0	KR 1	<b>Yds</b> 19	<b>Avg</b> 19.0	<b>Lg</b> 19	<b>TD</b> 0
9/19*	W	ARZ	0	0	-	-	0	1	17	17.0	2	17	0	i	30	30.0	30	0
9/26	W	at NO	0	0	-	-	0	0	0	-	0	-	0	3	76	25.3	35	0
10/3	W	SF	0	Ō	-	-	0	2	32	16.0	2	19	0	3	77	25.7	30	0
10/10*	W	at CLE	0	0	-	-	0	1	8	8.0	0	8	0	3	66	22.0	32	0
10/17	L	at PHI	0	0	-	-	0	1	18	18.0	0	18	0	3	70	23.3	29	0
10/24	W	CIN	0	0	-	-	0	0	0	-	2	-	0	6	168	28.0	55	0
11/7 11/11*	W	TB BAL	0	0	-		0	0	0 16	16.0	1	16	0	3	70 33	23.3 33.0	34 33	0
11/21	W	at STL	1	18	18.0	18	0	i	11	11.0	3	11	0	4	120	30.0	55	0
11/28	W	GB	0	0	-	-	0	o	0	11.0	0	-	0	3	93	31.0	40	0
12/5	W	at TB	0	0	-	-	0	1	10	10.0	1	10	Ö	4	163	40.8	102t	1
12/12*	W	at CAR	1	7	7.0	7	0	2	5	2.5	1	5	0	1	23	23.0	23	0
12/19	W	at SEA	0	0	-	-	0	1	12	12.0	0	12	0	1	46	46.0	46	0
12/27	L	NO	0	0	-	-	0	2	6	3.0	0	4	0	2	26	13.0	18	0
1/2	W	CAR	0	0		-	0	3	75	25.0	2	55t	1	1	20	20.0	20	0
Totals	4-0		6	61	10.2	18	0	18	230	12.8	19	55t	1	40	1,100	27.5	102t	1
POSTSEASON 1/15	L	GB	0	0	-	-	0	0	0	-	0	-	0	6	195	32.5	102t	1
2011 ATLANTA	FALCO	NS																
			_		eceiving					Punt Re						off Retu		
<b>Date</b> 9/11	W/L L	Opp. at CHI	Rec 0	Yds 0	Avg.	Lg	<b>TD</b> 0	PR 3	<b>Yds</b> 10	Avg 3.3	FC 1	<b>Lg</b> 8	<b>TD</b> 0	<b>KR</b> 2	<b>Yds</b> 33	Avg 16.5	<b>Lg</b> 20	<b>TD</b> 0
9/18	W	PHI	0	0	-	-	0	1	19	19.0	i	19	0	3	78	26.0	36	0
9/25	Ĺ	at TB	0	0	-	-	0	2	16	8.0	i	13	Ö	3	58	19.3	25	0
10/2	W	at SEA	0	0	-	-	0	2	24	12.0	- 1	13	0	1	19	19.0	19	0
10/9	L	GB	1	4	4.0	4	0	1	3	3.0	- 1	3	0	1	28	28.0	28	0
10/16	W	CAR	0	0	-	-	0	1	8	8.0	- 1	8	0	1	22	22.0	22	0
10/23	W	at DET	0	0	-	-	0	4	62	15.5	1	37	0	3	82	27.3	37	0
11/6	W	at IND NO	0	0	-	-	0	3	19	6.3	2	11	0	0	0	-	-	0
11/13 11/20*	L W	TEN	3	25 20	8.3 6.7	11 8	0	0 2	0 27	13.5	1	16	0	0	41 0	20.5	25	0
11/27	W	MIN	0	0	0.7	-	0	4	54	13.5	2	42	0	2	52	26.0	26	0
12/4	Ĺ	at HOU	0	0	-	-	0	2	22	11.0	0	11	Ö	2	47	23.5	30	0
12/11	W	at CAR	0	Ō	-	-	0	2	14	7.0	1	12	0	1	23	23.0	23	0
12/15	W	JAX	0	0	-	-	0	4	28	7.0	2	10	0	2	53	26.5	29	0
12/26*	L	at NO	3	33	11.0	18	0	0	0	-	1	-	0	1	27	27.0	27	0
1/1	W	TB	1	8	8.0	8	0	1	9	9.0	1	9	0	0	0	-	-	0
Totals POSTSEASON	1-1		11	90	8.2	18	0	32	315	9.8	19	42	0	24	563	23.5	37	0
1/8	L	at NYG	0	0	-	-	0	0	0	-	0	-	0	4	83	20.8	27	0
2012 CHICAGO	DEAD																	
ZUIZ CHICAGO	J DEAR				eceiving					Punt Re						off Retu	ırns	
		Opp.	Rec 0	Yds	Avg.	Lg	TD	PR	Yds	Avg	FC	Lg	TD	KR	Yds	Avg	Lg	TD
Date	W/L			0	-	-	0	0	0	-	0	-	0	0	0	-	-	0
9/9	W	IND		0			U		0		0	-	0	0			-	0
9/9 9/13	W L	IND at GB	0	0	-	_	Ω									-		
9/9 9/13 9/23	W	IND at GB STL		0 0 0			0	0	0	-	0	-	0	0	0	-	-	
9/9 9/13	W L W	IND at GB	0	0						-	0	-				-	-	0
9/9 9/13 9/23 10/1	W L W	IND at GB STL at DAL	0 0 0	0			0	0	0	-		-	0	0	0	- - - 27.0	- - 27	0
9/9 9/13 9/23 10/1 10/7 10/22 10/28	W L W W W	IND at GB STL at DAL at JAX DET CAR	0 0 0 0 0	0 0 0 0	- - - -		0 0 0	0 0 0	0 0 0	-	0 1 0	-	0 0 0	0 0 1 1	0 0 27 3	-	27 3	0
9/9 9/13 9/23 10/1 10/7 10/22 10/28 11/4	W L W W W W	IND at GB STL at DAL at JAX DET CAR at TEN	0 0 0 0 0	0 0 0 0 0	- - - -	-	0 0 0 0	0 0 0 0	0 0 0 0	-	0 1 0 0	-	0 0 0 0	0 0 1 1 0	0 0 27 3 0	27.0 3.0	27 3 -	0
9/9 9/13 9/23 10/1 10/7 10/22 10/28 11/4	W L W W W W W	IND at GB STL at DAL at JAX DET CAR at TEN HOU	0 0 0 0 0	0 0 0 0 0	- - - - -	-	0 0 0 0 0	0 0 0 0 0	0 0 0 0 0	-	0 1 0 0	-	0 0 0 0 0	0 0 1 1 0	0 0 27 3 0	27.0 3.0	27 3 - -	0 0 0
9/9 9/13 9/23 10/1 10/7 10/22 10/28 11/4 11/11	W L W W W W W L L	IND at GB STL at DAL at JAX DET CAR at TEN HOU at SF	0 0 0 0 0 0	0 0 0 0 0 0	-	-	0 0 0 0 0	0 0 0 0 0	0 0 0 0 0	- - - - -	0 1 0 0 0	-	0 0 0 0 0	0 0 1 1 0 0	0 0 27 3 0 0	27.0 3.0 -	27 3 - -	000000000000000000000000000000000000000
9/9 9/13 9/23 10/1 10/7 10/22 10/28 11/4 11/11 11/19 11/25	W L W W W W W L L	IND at GB STL at DAL at JAX DET CAR at TEN HOU at SF MIN	0 0 0 0 0 0 0	0 0 0 0 0 0	- - - - - - - 9.0	9	0 0 0 0 0 0	0 0 0 0 0 0	0 0 0 0 0 0	-	0 1 0 0 0 0 0 0	-	0 0 0 0 0 0	0 0 1 1 0 0 0 3	0 0 27 3 0 0 0	27.0 3.0 - - 21.7	27 3 - - - 27	000000000000000000000000000000000000000
9/9 9/13 9/23 10/1 10/7 10/22 10/28 11/4 11/11 11/19 11/25 12/2	W L W W W W L L L	IND at GB STL at DAL at JAX DET CAR at TEN HOU at SF MIN SEA	0 0 0 0 0 0 0 0	0 0 0 0 0 0 0 0 9	-	-	0 0 0 0 0 0	0 0 0 0 0 0 0	0 0 0 0 0 0		0 1 0 0 0 0 0 0 0		0 0 0 0 0 0	0 0 1 1 0 0 0 3 3	0 0 27 3 0 0 0 65 65	27.0 3.0 - - 21.7 21.7	27 3 - - - 27 22	0 0 0 0 0 0 0 0
9/9 9/13 9/23 10/1 10/7 10/22 10/28 11/4 11/11 11/19 11/25 12/2 12/9*	W L W W W W W L L	IND at GB STL at DAL at JAX DET CAR at TEN HOU at SF MIN	0 0 0 0 0 0 0	0 0 0 0 0 0 0 0 9	- - - - - - - 9.0	9	0 0 0 0 0 0	0 0 0 0 0 0	0 0 0 0 0 0	-	0 0 0 0 0 0 0	-	0 0 0 0 0 0	0 0 1 1 0 0 0 3	0 0 27 3 0 0 0	27.0 3.0 - - 21.7	27 3 - - - 27	0 0 0 0 0 0 0 0 0
9/9 9/13 9/23 10/1 10/7 10/22 10/28 11/4 11/11 11/19 11/25 12/2 12/9* 12/16	W L W W W W L L L	IND at GB STL at DAL at JAX DET CAR at TEN HOU at SF MIN SEA at MIN	0 0 0 0 0 0 0 0	0 0 0 0 0 0 0 0 9	- - - - - - - 9.0 18.0	- - - - - 9 18	0 0 0 0 0 0 0	0 0 0 0 0 0 0	0 0 0 0 0 0 0	-	0 1 0 0 0 0 0 0 0	-	0 0 0 0 0 0 0	0 0 1 1 0 0 0 3 3 4	0 0 27 3 0 0 0 65 65 59	27.0 3.0 - - 21.7 21.7	27 3 - - 27 22 18	0 0 0 0 0 0 0 0 0
9/9 9/13 9/23 10/1 10/7 10/22 10/28	W L W W W W L L L	IND at GB STL at DAL at JAX DET CAR at TEN HOU at SF MIN SEA at MIN GB	0 0 0 0 0 0 0 1 1 0 0 0	0 0 0 0 0 0 0 0 9 18	- - - - - - - 9.0 18.0	- - - - - 9 18	0 0 0 0 0 0 0	0 0 0 0 0 0 0	0 0 0 0 0 0 0	-	0 0 0 0 0 0 0 0 0	- 0 - -	0 0 0 0 0 0 0	0 0 1 1 0 0 0 3 3 4	0 0 27 3 0 0 0 65 65 59	27.0 3.0 - - 21.7 21.7 14.8	27 3 - - 27 22 18	0 0 0 0 0 0 0 0 0 0 0 0 0 0 0 0 0 0 0 0



2013 CHIC	AGO BEAR	S																
				R	eceiving					<b>Punt Re</b>	turns				Kick	off Retu	rns	
Date	W/L	Opp.	Rec	Yds	Avg.	Lg	TD	PR	Yds	Avg	FC	Lg	TD	KR	Yds	Avg	Lg	TD
9/8	W	CIN	0	0	-	-	0	0	0	-	0	-	0	0	0	-	-	0
9/15	W	MIN	0	0	-	-	0	0	0	-	0	-	0	0	0	-	-	0
9/22	W	at PIT	0	0	-	-	0	0	0	-	0	-	0	1	15	15.0	15	0
9/29	L	at DET	0	0	-	-	0	0	0	-	0	-	0	0	0	-	-	0
10/6	L	NO	0	0	-	-	0	0	0	-	0	-	0	0	0	-	-	0
10/10	W	NYG	0	0	-	-	0	0	0	-	0	-	0	0	0	-	-	0
10/20	L	at WAS	0	0	-	-	0	0	0	-	1	-	0	2	23	11.5	13	0
11/4	W	at GB	0	0	-	-	0	0	0	-	0	-	0	0	0	-	-	0
11/10	L	DET	0	0	-	-	0	0	0	-	0	-	0	0	0	-	-	0
11/17	W	BAL	0	0	-	-	0	0	0	-	0	-	0	0	0	-	-	0
11/24	L	at STL	0	0	-	-	0	0	0	-	0	-	0	0	0	-	-	0
12/1	L	at MIN	0	0	-	-	0	0	0	-	0	-	0	0	0	-	-	0
12/9	W	DAL	0	0	-	-	0	0	0	-	0	-	0	0	0	-	-	0
12/15	W	at CLE	0	0	-	-	0	0	0	-	0	-	0	0	0	-	-	0
12/22	L	at PHI	1	8	8.0	8	0	0	0	-	0	-	0	1	15	15.0	15	0
12/29	L	GB	0	0	-	-	0	0	0	-	0	-	0	1	0	0.0	0	0
Totals	n-n		1	8	8.0	8	n	n	n		1	-	n	5	57	11 4	19	n

<sup>\*</sup>Denotes Game Started

## MARSHALL LAW

In two seasons in Chicago, Pro Bowl WR Brandon Marshall has rewritten the Bears record books in most major receiving categories. In 2012, Marshall established the Bears single-season record in receptions with 118 and receiving yards with 1,508. Marshall's 100 receptions in 2013 were second in franchise single-season history and his 1,295 receiving yards that season were fifth. His 12 receiving touchdowns in 2013 were tied for third in Bears single-season history while his 11 receiving touchdowns in 2012 were tied for sixth.

Marshall now has 712 receptions for 9,050 yards (12.7 ypc) and 57 touchdowns in eight NFL seasons.

Since joining the NFL in 2006, the five-time Pro Bowler ranks third in receptions and fifth in receiving yardage. Marshall is the only player in the NFL to have over 1,000 yards receiving in each season from 2007-13. Marshall is also the only receiver in the NFL to haul in 80-plus receptions in each of the last seven seasons.

## MOST RECEPTIONS IN THE NFL Since 2006

_	Player	Team(s)	G	Rec.	Yds.	Avg.	TDs
1.	Wes Welker	MIA-NE-DEN	122	812	8,924	11.0	48
2.	Andre Johnson	HOU	109	719	9,855	13.7	49
4.	Reggie Wayne	IND	119	702	9,402	13.4	52
5.	Jason Witten	DAL	128	691	7.715	11.2	39

## MOST RECEIVING YARDS IN THE NFL

## Since 2006

_	Player	Team(s)	G	Rec.	Yds.	Avg.	TDs
1.	Andre Johnson	HOU	109	719	9,855	13.7	49
2.	Reggie Wayne	IND	119	702	9,402	13.4	52
3.	Calvin Johnson	DET	106	572	9,328	16.3	66
4.	Larry Fitzgerald	ARZ	124	685	9,178	13.4	69





PRO CAREER: Played in 133 games with 119 starts during his 10-year career with Denyer (2004-12) and Chicago (2013)... Recorded 925 tackles (694 solo), 22.5 sacks, 2 INTs, 41 PBUs, 15 FFs and 7 FRs... Owns five 100-tackle seasons, including four seasons in a row (2007-10)... Tallied a personal-best 170 stops in 2007, along with 31 10-tackle games for his career... Led the Broncos in tackles five times in his nine years in the league... Started for the Broncos at weakside linebacker in 2004, '08 and '11, strongside linebacker from 2005-06, middle linebacker in '07 and inside linebacker from 2009-10... Started at middle linebacker for the bears in 2013... Finished the 2010 season as the only player in the NFL to lead his team in tackles (119) and sacks (5.5) with the latter figure representing a career high... Did not miss a regular-season game or a playoff contest in his first four seasons (2004-07) with Denver as its only defender to see time in all 67 Broncos contests during that period... Became the first rookie in Broncos history to lead the club in tackles with 114 stops in 2004 en route to finishing third in Associated Press NFL Defensive Rookie of the Year voting.

HONORS & AWARDS: 2004 - Pro Football Weekly/PFWA All-Rookie honors.

CAREER TRANSACTIONS: Selected by the Denver Broncos in the 1st round (17th overall) of the 2004 NFL draft... Signed with Broncos (7/28/04)... Released by Broncos (3/11/13)... Signed 1-year contract with Chicago (3/22/13)... Re-signed with the Bears. SIGNED through 2014

2013 SEASON: Started 4-of-6 in his first year as a Bear... Notched 39 tackles (21 solo), 2 sacks, 1 FF and 2 TFLs... His 2 sacks placed second amongst Bears LBs in 2013. GAMES PLAYED-STARTED: 6-4

PREVIOUS SEASONS: 2012 - Played in 7 games with 1 start for Denver... Compiled 14 tackles (10 solo) and 1 PBU. 2011 - Started all 13 regular-season games played and led the team in tackles (90) for the third consecutive year and fifth time in his eight NFL seasons... Added 5 sacks, 2 PBUs, 3 FFs and 1 FR... Opened both postseason contests for Denver and totaled 13 tackles (6 solo) and 2 PBUs... Missed the first three games of the season with an elbow injury. 2010 - Williams played all 16 games (15 starts) at inside linebacker and posted 119 tackles (94 solo), including a career-high 5.5 sacks, to go along with 9 PBUs, 1 FF and 1 FR... Represented the only player in the NFL to lead his team in tackles and sacks... Joined just three other players in the league with at least 100 tackles and 5 sacks. 2009 - Started all 16 games for the Broncos at inside linebacker, totaling 122 tackles (100 solo), 3.5 sacks, 7 PBUs, 3 FFs and 2 FRs... Named a Pro Bowl alternate... Ranked sixth in the AFC (11th in NFL) in tackles while posting career highs in sacks and PBUs... Helped Denver rank seventh in the league defensively in both yards per play (5.0) and yards per game (315.0)... Had four 10-tackle games. 2008 - Returned to the weakside linebacker position for the first time since his rookie season and played 11 games (all starts) for Denver, finishing second on the team with 103 tackles (83 solo)... Notched 2.5 sacks, 1 PBU and 1 FR... Ranked sixth in the NFL in tackles per game (8.5 / 93 total) according to press box statistics... Started Denver's first eight games, recording double-digit tackle totals in five of those contests, before suffering a left knee injury vs. Mia. (11/2) and missing the next five games (Games 9-13)... Tied for the NFL lead in tackles (77) at the time of the injury according to press box totals. 2007 - In his first season playing middle linebacker, started all 16 games for the first time in his career and led the Broncos with a career-high 170 tackles (121 solo)... Added 1 sack, 1 INT, 4 PBUs, 3 FFs (second most on the team) and 2 FRs... Posted at least a share of Denver's tackle lead in 11 games... Registered the highest tackle total (170) by a Bronco since 2002 (LB Al Wilson, 199)... Credited with an AFC-best 141 tackles (106 solo) according to press box figures with that total ranking second in the NFL... Had 10 games with at least 10 tackles... Whistled for only one penalty (5 yds.) all season. . 2006 - Posted 86 tackles (69 solo), 1 sack, 3 PBUs and 2 FFs in 16 games (15 starts) for the Broncos... Played at the strongside position. 2005 - Placed sixth on the Broncos with 68 tackles (44 solo) while adding 5 PBUs and 1 FF



in 16 games (14 starts) at strongside linebacker... Key part of a Denver team that won the AFC West title and advanced to the AFC Championship Game... Helped the club rank second in the NFL against the run (85.2 ypg.) and tie for third in the league in scoring defense (16.1 ppg.)... Contributed 2 tackles and 1 FF on special teams... Placed second on the club with 17 tackles (10 solo) while adding half a sack in two playoff games, including 10 stops (5 solo) and half a sack in the AFC Championship Game vs. Pit. (1/22). 2004 - Played 16 games (14 starts) at weakside linebacker and totaled 114 tackles (82 solo), 2 sacks, 1 INT, 9 PBUs and 1 FF... Finished third in the Associated Press' NFL Defensive rookie-of-the-year voting and received Pro Football Weekly/ PFWA All-Rookie recognition... Became the first Broncos rookie in club history to own the team's outright lead in tackles for the season... Recorded seven tackles (5 solo) in an AFC Wild Card Game at Ind. (1/9)... Was the only rookie in the league to receive AFC Defensive Player of the Week accolades (Wk. 16 at Tennessee) and also earned NFL defensive rookie-of-the-month honors for December, becoming the first Bronco in club history to receive that honor.

COLLEGE: Was a three-year starter at the University of Miami, playing 47 career games (34 starts) and totaling 241 tackles (124 solo), 10 sacks, 28 TFLs, 4 FFs, 1 FR and 10 PBUs... Started his collegiate career at fullback and totaled 18 career rushes for 142 yards (7.9 avg.) with 2 TDs while catching 12 passes for 153 yards (11.9 avg.)... Blossomed into one of the best players in the country at linebacker, finishing his senior year in 2003 as a semifinalist for the Butkus Award (nation's top linebacker) for the second consecutive year and earning a selection to the All-America Dream Team (The NFL Draft Report)... Named third-team All-America by the Associated Press and first-team all-Big East Conference as a senior... Was a semifinalist for the Butkus Award and a first-team all-Big East selection as a junior... Helped Miami capture the national championship as a sophomore with a Rose Bowl win against Nebraska... Played as a reserve fullback in 2000 during his freshman campaign before switching to linebacker.

PERSONAL: Earned USA Today defensive player-of-the-year honors and was regarded as the top defensive player in the nation at De La Salle High School (Concord, CA), one of the top prep programs in the country... Helped his team post a combined 36-0 record and was part of the school's national-record 151-game winning streak that was snapped in 2004... Rated as the top player in the nation by SuperPrep as well as the No. 1 prospect on the Far West Team... Listed as the national defensive MVP, Western Region MVP and No. 1 linebacker on PrepStar's 1999 Top-100 Dream Team... Tabbed a SuperPrep All-American and recorded 130 career tackles (87 solo) and 6 sacks while rushing for 1,974 yards... Broke the school record for touchdowns in a season with 42 (33 rushing, 5 receiving, 3 punt return and 1 kickoff return).

			D	.J. \	VIL	LI	٩M	s, N	FL	STA	TI:	STI	CS					
REGUL	AR SEASON																	
					Ta	ackle	s			Inter	cepti	ons		F	umble	es	Mis	c.
Year	Team	GP	GS	Tot	S	Α	Sk	Yds	No	Yds	Lg	TD	PD	FF	FR	Yds	TFL	STT
2004	Denver	16	14	114	82	32	2.0	13.0	1	10	10	0	9	1	0	N/A	N/A	8
2005	Denver	16	14	68	44	24	0.0	0.0	0	0	-	0	5	1	0	N/A	N/A	2
2006	Denver	16	15	86	69	17	1.0	8.0	0	0	-	0	3	2	0	N/A	N/A	0
2007	Denver	16	16	170	121	49	1.0	14.0	1	0	0	0	4	3	2	N/A	N/A	0
2008	Denver	11	11	103	83	20	2.5	13.0	0	0	-	0	1	0	1	N/A	N/A	0
2009	Denver	16	16	122	100	22	3.5	25.0	0	0	-	0	7	3	2	N/A	N/A	0
2010	Denver	16	15	119	94	25	5.5	28.5	0	0	-	0	9	1	1	N/A	N/A	0
2011	Denver	13	13	90	70	20	5.0	38.0	0	0	-	0	2	3	1	N/A	N/A	0
2012	Denver	7	1	14	10	4	0.0	0.0	0	0	-	0	1	0	0	N/A	N/A	N/A
2013	Chicago	6	4	39.0	21	14	2.0	18.0	0	0	-	0	0	1	0	0	2.0	0
NFL to	tals	133	119	925.0	694	227	22.5	157.5	2	10	10	0	41	15	7	N/A	N/A	N/A
POSTS	EASON																	
					Ta	ackle	s			Inter	cepti	ons		F	umble	es	Mis	C.
Year	Team	GP	GS	Tot	s	Α	Sk	Yds	No	Yds	Lg	TD	PD	FF	FR	Yds	TFL	STT
2004	Denver	1	1	7	5	2	0.0	0.0	0	0	0	0	1	0	0	N/A	N/A	0
2005	Denver	2	2	17	10	7	0.5	3.5	0	0	0	0	0	0	0	N/A	N/A	0
2011	Denver	2	2	13	6	7	0.0	0.0	0	0	0	0	2	0	0	N/A	N/A	0
2012	Denver	1	0	3	2	1	0.0	0.0	0	0	0	0	0	0	0	N/A	N/A	0
Posts	eason	6	5	40	23	17	0.5	3.5	0	0	0	0	3	0	0	N/A	N/A	0
SEASO	IN / CAREER / P	LAYOFF H	IGHS															
			2013	1				С	areer					Pla	yoff			
Tackle	s		. 12, v	s. NO (1	0/6)			17	7, vs. N	10 (9/2	21/08	)		10,	vs. P	IT (1/22	/06)	
Solos.			. 9, vs	. NO (10	/6)	5, twice												
Sacks			. 2, @	PIT (9/2	22)			2	three	times				0.5	, vs. l	PIT (1/2	2/06)	



				ME DEF	ENSIVE S	TATS	63-5	6 Re	gular S	eason Start	_			stseas			0	0	
iu4 L ite	W/L	R BRONCO Opp.		Sk-YL	INT-Yds	PD	FF	FR	TFL	11/2* Inactive V	L Neel	MIA ks 9-13	10-7		0-0	0	0	0	1
12*	W	KC	7-7	0-0	0-0	1	0	0	N/A	12/14*	L	at CAR	4-3	0-0	0-0	0	0	0	1
19*	L	at JAX	4-2	1-7	0-0	0	0	0	N/A		L	BUF	4-3	0-0	0-0	0	0	0	!
26* '3*	W	SD at TB	5-2 9-8	0-0 0-0	0-0 0-0	0	0	0	N/A N/A	12/28* Totals 4	L I- <b>7</b>	at SD	9-7 <b>103-83</b>	0-0 2 5-13	0-0 <b>0-0</b>	0 1	0 <b>0</b>	0 1	1
10*	W	CAR	6-5	0-0	0-0	Ö	Ö	Ö	N/A	Totals 4	,		100 00	2.0 10	0.0	•	•	•	
17*	W	at OAK	8-5	0-0	0-0	0	0	0	N/A	2009 DEN									
25* 31*	L	at CIN ATI	7-4 7-4	0-0 0-0	0-0 0-0	1	0	0	N/A		I/L W	Opp. at CIN	Tkls-S	Sk-YL 0-0	INT-Yds 0-0	PD 1	<b>FF</b> 0	FR O	ì
1	W	HOU	6-4	0-0	0-0	i	0	0	N/A N/A		W	CLE	10-3 5-5	0-0	0-0	i	0	0	i
1*	W	at NO	3-2	0-0	0-0	ò	0	0	N/A		W	at OAK	7-7	0-0	0-0	ò	1	0	
28	Ĺ	OAK	7-5	0-0	0-0	1	ō	Ō	N/A		W	DAL	9-9	1-1	0-0	2	Ó	1	
5*	L	at SD	13-10	0-0	0-0	1	0	0	N/A		W	NE	10-9	0-0	0-0	0	0	0	
12*	W	MIA	11-8	0-0	0-0	0	0	0	N/A		W	at SD	5-4	1-11	0-0	0	1	0	
19* 25*	L W	at KC at TEN	9-8 7-5	1-6 0-0	0-0 1-10	0	0	0	N/A N/A		L L	at BAL PIT	11-8 6-4	0-0 0.5-4	0-0 0-0	0	0	0	
20" *	W	IND	5-3	0-0	0-0	0	0	0	N/A		Ĺ	at WAS	10-7	0.5-4	0-0	0	0	0	
	9-5		114-82	2-13	1-10	9	1	Ö	N/A		Ĺ	SD	6-5	0-0	0-0	Ö	Ö	Ö	
STSI	EASON									11/26*	W	NYG	2-2	1-9	0-0	2	0	1	
*	L	at IND	7-5	0-0	0-0	1	0	0	N/A	12/6*	W	at KC	8-8	0-0	0-0	0	0	0	
			_								L	at IND	8-8	0-0	0-0	0	0	0	
	W/L	BRONCO	S Tkls-S	Sk-YL	INT-Yds	PD	FF	FR	TFL		L L	OAK at PHI	8-5 6-6	0-0 0-0	0-0 0-0	1 0	1 0	0	
e *	VV/L	Opp. at MIA	5-4	0-0	0-0	0	0	0	N/A		L	KC.	11-10	0-0	0-0	0	0	0	
3*	w	SD	5-4	0-0	0-0	0	0	0	N/A	Totals 8			122-100		0-0	7	3	2	
6*	W	KC	0-0	0-0	0-0	0	0	0	N/A										
2*	W	at JAX	3-1	0-0	0-0	0	0	0	N/A	2010 DEN						_	_	_	
9*	W	WAS	4-2	0-0	0-0	0	0	0	N/A		I/L	Opp.		Sk-YL	INT-Yds	PD	FF	FR	
16* 23*	W	NE ar NYG	4-3 6-4	0-0 0-0	0-0 0-0	2	0	0	N/A N/A		L W	at JAX SFA	11-9	0-0 0.5-1.5	0-0 0-0	0	0	0	
23* 30	W	PHI	5-4	0-0	0-0	1	0	0	N/A N/A		L L	IND	4-3 5-3	0.5-1.5 0-0	0-0	0	0	0	
3 3	W	at OAK	6-4	0-0	0-0	0	0	0	N/A		W	at TEN	10-8	1-1	0-0	0	0	0	
0*	W	NYJ	3-1	0-0	0-0	Ö	Ö	Ö	N/A		Ĺ	at BAL	15-10	0-0	0-0	Ö	Ö	Ö	
4*	W	at DAL	10-7	0-0	0-0	0	0	0	N/A	10/17*	L	NYJ	11-8	1-5	0-0	2	0	0	
4*	L	at KC	4-4	0-0	0-0	0	0	0	N/A		L	OAK	7-7	1-12	0-0	0	1	0	
1* 7*	W	BAL at BUF	3-0 4-3	0-0 0-0	0-0 0-0	0	0	0	N/A N/A		L W	at SF KC	9-9 2-2	0-0 0-0	0-0 0-0	1	0	0	
24*		OAK	2-0	0-0	0-0	1	Ó	0	N/A		L L	at SD	5-4	0-0	0-0	0	0	0	
31*	W	at SD	4-3	0-0	0-0	i	Ö	Ö	N/A		Ĺ	STL	8-4	0-0	0-0	2	Ö	Ö	
	11-3		68-44	0-0	0-0	5	1	ō	N/A		Ĺ	at KC	9-7	0-0	0-0	0	Ō	Ō	
	EASON										L	at ARI	8-6	0-0	0-0	1	0	1	
1*	W	NE	7-5	0-0	0-0	0	0	0	N/A		L	at OAK	8-7	0-0	0-0	2	0	0	
2* als	L 1-1	PIT	10-5 <b>17-10</b>	0-0 <b>0-0</b>	0.5-3.5 <b>0.5-3.5</b>	0 <b>0</b>	0	0 <b>0</b>	N/A N/A	,	W L	HOU SD	4-4 3-3	0-0 2-9	0-0 0-0	0	0	0	
ais	1-1		17-10	0-0	0.5-5.5	U	·	U	IV/A	Totals 3		30	119-94		0-0	9	1	1	
06 D	ENVER	RBRONCO	S																
te	W/L	Opp.	Tkls-S	Sk-YL	INT-Yds	PD	FF	FR	TFL	2011 DEN			;						
0*	L	at STL	4-4	0-0	0-0	0	0	0	N/A		I/L	Opp.	Tkls-S	Sk-YL	INT-Yds	PD	FF	FR	
7* 4*	W	KC at NE	4-2 10-7	0-0 0-0	0-0 0-0	0	1 0	0	N/A N/A	Inactive V 10/2*	weer L	at GB	8-7	0-0	0-0	0	0	0	
9*	W	BAI	6-3	0-0	0-0	Ô	0	0	N/A		i	SD	9-7	1-8	0-0	0	0	0	
15*	W	OAK	9-8	0-0	0-0	0	0	0	N/A		W	at MIA	5-3	1-7	0-0	0	1	1	
22*	W	at CLE	6-4	0-0	0-0	0	0	0	N/A		L	DET	4-2	0-0	0-0	0	0	0	
29*	L	IND	5-4	0-0	0-0	0	0	0	N/A		W	at OAK	4-3	0-0	0-0	1	0	0	
j*	W	at PIT	7-7	0-0	0-0	1	0	0	N/A		W	at KC	9-7	1-7	0-0	0	1	0	
2* 9*	W	at OAK SD	3-2 1-1	0-0 0-0	0-0 0-0	0	0	0	N/A N/A		W	NY) at SD	6-5 12-10	0-0 0-0	0-0 0-0	0	1 0	0	
23*	Ĺ	at KC	5-5	0-0	0-0	0	0	0	N/A		W	at MIN	9-5	0-0	0-0	0	0	0	
3	Ĺ	SEA	4-3	0-0	0-0	Ö	0	0	N/A		W	CHI	9-9	2-16	0-0	0	0	0	
10*	Ĺ	at SD	9-8	0-0	0-0	Ō	Ō	ō	N/A		L	NE	6-4	0-0	0-0	ō	Ō	ō	
17*	W	at ARI	4-3	0-0	0-0	0	0	0	N/A		L	at BUF	5-4	0-0	0-0	0	0	0	
24*	W	CIN	0-0	0-0	0-0	0	0	0	N/A		L	KC	4-4	0-0	0-0	1	0	0	
31*	L 9-6	SF	9-8 <b>86-69</b>	1-8 <b>1-8</b>	0-0 <b>0-0</b>	0 <b>3</b>	1 2	0 <b>0</b>	N/A N/A	Totals 7 POSTSEAS			90-70	5-38	0-0	2	3	1	
uiS	3-0		00-09	1-0	0-0	3	~	J	N/A		SUN W	PIT	5-5	0-0	0-0	2	0	0	
17 D	ENVER	BRONCO	S								L	at NE	8-1	0-0	0-0	ō	0	0	
е	W/L	Орр.	Tkls-S	Sk-YL	INT-Yds	PD	FF	FR	TFL	Totals 1	-1		13-6	0-0	0-0	2	Ō	ō	
*	W	at BUF	10-5	1-14	0-0	0	0	0	N/A				_						
3* 2*	W	OAK	13-9	0-0	0-0	0	0	0	N/A	2012 DEN				Ch VI	INT-Yds	D.			
3* 0*	L L	JAX at IND	14-10 15-13	0-0 0-0	0-0 0-0	0	0	0	N/A N/A	Date W Suspende	I/L ad h	Opp.		Sk-YL	INI-YOS	PD	FF	FR	
U^ 7*	L	SD	4-3	0-0	0-0	0	0	0	N/A N/A		20 O. W	at SD	nes 1-9 4-3	0-0	0-0	0	0	0	
, 21*	W	PIT	14-8	0-0	1-0	1	Ö	0	N/A		W	at KC	0-0	0-0	0-0	0	0	0	
29*	L	GB	7-7	0-0	0-0	0	ō	Ō	N/A	12/2	W	TB	2-0	0-0	0-0	1	0	Ō	
*	L	at DET	9-7	0-0	0-0	0	1	1	N/A		W	at OAK	5-4	0-0	0-0	0	0	0	
1*	W	at KC	12-5	0-0	0-0	0	0	0	N/A	,	W	at BAL	2-2	0-0	0-0	0	0	0	
9*	W	TEN at CHI	7-5	0-0	0-0	0	1	0	N/A N/A		W	CLE	0-0	0-0	0-0	0	0	0	
.o^ >*	L	at CHI at OAK	11-10 16-12	0-0	0-0 0-0	0	0	0	N/A N/A	12/30 Totals 1		KC	1-1 14-10	0-0 <b>0-0</b>	0-0 <b>0-0</b>	0 1	0	0 <b>0</b>	
- 2*	L W	KC	7-4	0-0	0-0	1	0	0	N/A	POSTSEAS			14-10	3-0	0-0	•	J	0	
	L	at HOU	10-6		0-0	i	Ö	Ö	N/A	1/12			3-2	0-0	0-0	0	0	0	
13*	L	at SD	13-11		0-0	1	0	0	N/A										
13* 24*	W	MIN	8-6	0-0	0-0	0	1	0	N/A	2013 CHI	CAGO	BEARS							
13* 24* 30*			170-121	1-14	1-0	4	3	2	N/A	Date W	I/L	Opp.			INT-Yds		FF	FR	
3* 24* 30*	7-9	D D D D D D D D D D D D D D D D D D D	c							9/8* 1	W	CIN	7-3 6-4	0-0 0-0	0-0 0-0	0	0	0	
3* 24* 30* als			Tkle-S	Sk-VI	INT-Vde	pn	FF	FΩ	TFL	9/15*	W	MIN at PIT	3-0		0-0	0	1	0	
13* 24* 30* als	ENVER	Onn Onn			0-0	0	0	0	N/A	9/29		at DET	3-0		0-0	0	0	0	
13* 24* 30* als 08 D	ENVER	Opp.						-						0 0					
13* 24* 30* als 08 D e *	W/L W	Opp. at OAK SD	6-4 5-5	0-0	0-0	0	0	0	N/A	10/6	L	NO	12-9	0-0	0-0	0	0	0	
13* 24* 30* als 08 D e  * 4*	W/L W W W	Opp. at OAK SD NO	6-4 5-5 17-15	0-0 0-0	0-0 0-0	0	0	0	N/A	10/6 10/10*	W	NYG	4-3		0-0 0-0	0	0	0	
13* 24* 30* <b>als</b> <b>08 D</b> <b>e</b> * 4*	W/L W W W W L	Opp. at OAK SD NO at KC	6-4 5-5 17-15 6-5	0-0 0-0 0-0	0-0 0-0 0-0	0	0	0	N/A N/A	10/10* \\ Injured Re	W eser	NYG	4-3 7-16	0-0	0-0	0	0	0	
13* 24* 30* als 08 0 e * 1* 18* 5*	W/L W W W W L	Opp. at OAK SD NO	6-4 5-5 17-15 6-5 16-13	0-0 0-0	0-0 0-0	0 0 1	0	0	N/A	10/10*	W eser	NYG	4-3	0-0					





PRO CAREER: Joins the Bears after appearing in 181 games (162 starts) for the Arizona Cardinals between 2001-12... 181 games played with the Cardinals ranks tied for the 6th highest total in franchise history... In 181 career games, has recorded 978 tackles, 25.5 sacks, 27 INTs, 106 passes defensed, 13 forced fumbles, 9 fumble recoveries and has scored 4 TDs... His 27 INTs rank as the sixth-best total Cardinals history while his 508 career INT return yards rank as the fifth-highest total in team history... Since sacks became an official statistic in 1982, his 25.5 sacks rank as the third-best total in NFL history among safeties behind Rodney Harrison (30.5) and Brian Dawkins (26)... Dating back to 2005, his 22.5 sacks are more than any other safety in the league... During the 2009 season, reached 20 career INTs and 20 career sacks, becoming just the 10th player in NFL history with 20 INTs and 20 sacks in their career... In 2006, returned both an INT and a fumble 99 yards for TDs, becoming the first defensive player in NFL history with two TDs of 99+ yards in the same season; also only NFL player ever with multiple 99-yarders without the benefit of a kickoff return... His team-high 8.0 sacks in 2005 were the most in a single season in NFL history by a defensive back since sacks became an official statistic in 1982, the previous record belonged to the Bears Dave Duerson (7.0 in 1986).

HONORS & AWARDS: 2011 - Pro Bowl. 2010 - Pro Bowl; NFC Defensive Player of the Week (9/12). 2009 - Pro Bowl; First-team All-Pro (AP); NFC Defensive Player of the Week (11/1). 2008 - Pro Bowl; Second-team All-Pro (AP). 2006 - Pro Bowl; Secondteam All-Pro (AP). 2004 - NFC Defensive Player of the Week (10/3). 2002 - NFC Defensive Player of the Week (10/20).

CAREER TRANSACTIONS: Selected by the Arizona Cardinals in the 3rd round (64th overall) of the 2001 NFL Draft... Signed with the Cardinals (7/24/01)... Signed by the New England Patriots (3/16/13)... Placed on IR (8/31/13)... Waived by New England (4/4/14)... Signed by the Chicago Bears (6/23/14). SIGNED through 2014

2013 SEASON: Was placed on IR following the Patriots preseason finale with an Achilles injury. GAMES PLAYED-STARTED: 0-0

PREVIOUS SEASONS: 2012 - Played in 15 games with 14 starts, totaling 54 tackles, 3 sacks, 1 interception, 1 forced fumble and 5 passes defensed... Missed one game due to injury. 2011 - Started all 16 games for the third consecutive season, finishing with 75 tackles, 1 interception, 1 fumble recovery and a career-high 16 passes defensed... Selected as a team captain and was named to the Pro Bowl for the fourth straight year... Played 1,134 snaps, the most of any defensive player in the league. 2010 - Started in all 16 games, tallying a career-high 118 tackles, 2 sacks, 2 interceptions and 7 passes defensed... Earned his third consecutive Pro Bowl selection... Selected as a captain. 2009 - Started all 16 games, recording 80 tackles, 2 sacks, a career-high 5 interceptions along with 15 passes defensed, 2 fumble recoveries and 1 forced fumble... Started both postseason games, totaling 9 tackles and 2 passes defensed... Selected as a team captain for the second time... Named to the NFC Pro Bowl team for the second consecutive year. 2008 - Played in 15 games with 14 starts, registering 85 tackles, 2.5 sacks, 2 interceptions, 8 passes defensed and 2 forced fumbles... Started in all four postseason games, including Super Bowl XLIII, recording 20 tackles, 2 sacks, 1 pass defensed and 2 forced fumbles... 7 tackles lead Arizona vs. PIT (2/1) in Super Bowl XLIII... Named to the NFC Pro Bowl team for the second time in his career. 2007 - Started the first 9 games of the season before suffering a season-ending heel injury and being placed on Injured Reserve (12/1), finished with 54 tackles, 2 interceptions and 3 passes defensed... Selected as a team captain. 2006 - Started in all 16 games, recording 87 tackles, 5 sacks, 4 interceptions, including one for a 99-yard touchdown, 9 passes defensed, 2 fumble recoveries, one of which was returned 99 yards for a score and 4 forced fumbles... Selected to his first Pro Bowl... Became the first player in NFL history to record 2 touchdowns of 99-plus yards in a single season without the benefit



of a kickoff return touchdown. 2005 - Started all 16 games, finishing 112 tackles and a career-high 8 sacks, in addition to 1 interception, 2 fumble recoveries, 2 forced fumbles and 9 passes defensed... Became the first defensive back in NFL history with eight or more sacks in one season. 2004 - Started all 16 games, totaling 99 tackles, 1 sack, 3 interceptions, 11 passes defensed, 3 fumble recoveries and 1 forced fumble. 2003 - Played in all 16 games with 15 starts games, tallying 72 tackles and seven passes defensed. 2002 - Played and started in 14 games, recording 110 tackles in his first year as a starter, 1.5 sacks, 4 interceptions and 1 forced fumble... Named NFC Defensive Player of the Week after intercepting 3 passes and recording 1 sack vs. Dallas (10/20)... Started first round playoff game at San Francisco, registering five tackles. 2001 - Played in all 16 games as a rookie, finishing with 32 tackles, 0.5 sack, 10 passes defensed and 2 interceptions, including 1 for a touchdown, in addition to 12 special teams tackles.

COLLEGE: Two-year starting SS at North Carolina State... Recorded 254 total tackles (144 solos) and 11 stops behind the line of scrimmage in 33 games for the Wolfpack... Career tackles total most by a N.C. State DB since James Walker collected 289 stops from 1993-95... Added 2 INTs and 11 pass deflections in 23 career starts before entering the NFL Draft following his junior season.

PERSONAL: Played safety and split end at T.W. Andrews High School (High Point, N.C.), where his number was retired in June 2010... Also played basketball and ran track in high school, earning All-America honorable mention honors in basketball, as well as a Dream Team All-America selection... Has one daughter, Aubrei Reign, and two sons, Adrian, Jr. and Brooklyn Maximus, with wife, Alicia.

			ΑD	RIAI	N W	ILS	108	ľS	NF	LS'	ΤΑΤ	'IS	TIC	5				
REGUL	AR SEASON																	
					Tac	ckles				Inter	cepti	ons		Fu	ımble	es	Mis	c.
Year	Team	GP	GS	Tot	S	Α	Sk	Yds	No	Yds	Lg	TD	PD	FF	FR	Yds	TFL	STT
2001	Arizona	16	0	32	19	13	0.5	5.0	2	97	61t	1	10	0	0	0	N/A	12
2002	Arizona	14	14	110	68	42	1.5	8.0	4	35	35	0	6	1	0	0	N/A	1
2003	Arizona	16	15	72	54	18	0.0	0.0	0	0	-	0	7	0	0	0	N/A	0
2004	Arizona	16	16	99	76	23	1.0	1.0	3	62	27	0	11	1	3	35	N/A	4
2005	Arizona	16	16	112	95	17	8.0	63.0	1	36	36	0	9	2	2	0	N/A	2
2006	Arizona	16	16	87	78	9	5.0	33.0	4	146	99t	1	9	4	2	99	N/A	0
2007	Arizona	9	9	54	36	18	0.0	0.0	2	20	20	0	3	0	0	0	N/A	0
2008	Arizona	15	14	85	55	30	2.5	23.0	2	37	28	0	8	2	0	0	7	1
2009	Arizona	16	16	80	54	26	2.0	17.0	5	56	41	0	15	1	2	11	11	0
2010	Arizona	16	16	118	96	22	2.0	6.0	2	4	4	0	7	0	0	0	6	0
2011	Arizona	16	16	75	48	27	0.0	0.0	1	17	17	0	16	1	0	0	8	0
2012	Arizona	15	14	54	39	15	3.0	20.0	1	-2	-2	0	5	1	0	0	5	0
2013	New England								IN.	JURED	RESE	RVE						
NFL to	tals	181	162	978	718	260	25.5	176.0	27	508	18.8	99t	106	13	9	145	N/A	20

ADDITIONAL STATS: Touchdowns - 4: 99-yard fumble return @ Minnesota (11/26/06); 99-yard interception return @ Atlanta (10/01/06); 35-yard fumble return @ New Orleans (10/3/04); 61-yard interception return @ Washington (1/6/02). Blocked Punts -1: vs. San Francisco (10/26/2003). Blocked FG - 1: @ St. Louis (9/12/2010).

PUSISEASUN																		
				Tac	kles				Inter	cept	ions		F	umble	es	Mis	SC.	
Year Team	GP	GS	Tot	S	Α	Sk	Yds	No	Yds	Lg	TD	PD	FF	FR	Yds	TFL	STT	
2008 Arizona	4	4	20	16	4	2.0	18	0	0	-	0	1	2	0	0	2	0	
2009 Arizona	2	2	9	5	4	0.0	0	0	0	-	0	2	0	0	0	2	0	
Postseason	6	6	29	21	8	2.0	18	0	0	-	0	3	2	0	0	4	0	

SEASON / CAREER / P	LAYOFF HIGHS		
	2013	Career	Playoff
Tackles	None	17, at DET (11/13/05)	7, vs. PIT (2/1/09)
Solos	None	12, vs. DEN (12/12/10)	7, vs. PIT (2/1/09)
Pass Defenses	None	4, at SF (12/14/09)	1, three times
Interceptions	None		None





PRO CAREER: Hauled in 2 catches for 13 yards (6.5 ypc) in 10 games with 1 start as a rookie in 2013.

CAREER TRANSACTIONS: Drafted in the seventh round (236th overall) of the 2013 NFL Draft... Signed a 4-year deal with Chicago (5/2/13). SIGNED through 2016

2013 SEASON: Played in 10 games in his inaugural NFL season... Started the final game of the season vs. GB (12/29)... Gained 13 yards on 2 catches (6.5 ypc). GAMES PLAYED-STARTED: 10-1

COLLEGE: Appeared in 33 games, made 27 starts... Finished career first in school-history with 3,207 career receiving yards, ninth-most in Pac-12 history... Recorded the second-most receptions (189) and receiving TDs (23) in school-history... Recorded school-records for 100-yard games (14) and 150-yard games (4)... Had 5 multi-touchdown games... Two-time all-conference selection.

PERSONAL: Three-year letterwinner in football for head coach Darren Bennett... Two-year team captain... Also lettered four times in track and field and three times in basketball... Two-year captain in basketball and one-time team captain in track and field... Senior year named first-team All-East Yosemite League, Fresno Bee All-Area and Visalia Times-Delta All-County after hauling in 50 catches for 1,083 yards and 22 TDs... Also a standout defensively for the Redskins, garnering MaxPreps Division II All-State at defensive back... Led Tulare Union to the semifinals of the CIF-Central Section Division II playoffs... Junior year named the Visalia Times-Delta All-Tulare County High School Athlete of the Year after garnering first-team all-league accolades in three different sports... Named first-team all-league in football on both offense and defense... Hauled in 37 receptions for 836 yards and a county-leading 17 TDs... Also played cornerback for the Central Section Division II Championship team... Voted the East Yosemite League's Most Valuable Player in basketball... Won league titles in track and field in the high, long and triple jumps.

REGULAR SEASON											
Year Team	GP-GS	Rec	Yds	Avg	Lg	TD	Rush	Yds	Avg	Lg	TD
2013 Chicago	10-1	2	13	6.5	10	0	0	0	-	-	0
SEASON / CAREER	/ PLAYOFF HIGH	S									
SEASON / CAREER	/ PLAYOFF HIGH	S 201	13			Ca	reer				Playoff
Receptions		20									
		<b>20</b> 1	wice			Sa	me				. None
Receptions		<b>20</b> 1 1, t	wice vs. GB (1	2/29)		Sa Sa	me me				. None . None





PRO CAREER: Enters his first season with the Bears, totaling 72 tackles, 6 sacks, 7 PBUs, 11 TFLs and 2 FRs in 48 career games, including 15 starts, with the Detroit Lions (2010-13)... Is coming off of career-highs in almost every statistical category including tackles (47), PBUs (5), TFLs (7) and FRs (2)... Has played in 16 games in each of the last two seasons.

CAREER TRANSACTIONS: Selected by the Detroit Lions in the 7th round (213th overall) of the 2010 NFL Draft... Signed with the Lions (6/28/10)... Re-signed with Detroit (4/15/13)... Signed with the Chicago Bears (3/13/14). SIGNED through 2016

2013 SEASON: Started 15-of-16 games collecting 47 tackles, 3 sacks, 5 PBUs, 7 TFLs and 2 FRs. Set career-highs in tackles, PBUs, TFLs, and FRs, and tied his career-high in sacks... His 5 PBUs ranked tied for 8th in the NFL amongst defensive linemen. GAMES PLAYED-STARTED: 16-15

PREVIOUS SEASONS: 2012 - Appeared in 16 contests collecting 11 tackles, 1 PBU and 1 TFL, 2011 - In 14 games, notched 14 tackles, 3 sacks, 1 PBU and 3 TFLs. 2010 - Saw action in 2 games as a rookie.

COLLEGE: Started 36-of-49 games at North Carolina State, including 28 at right defensive end and eight more on the left side.... Recorded 194 tackles (109 solos) with 20.0 sacks for minus 140 yards, 46 TFLs totaling 235 yards and 29 pressures... Caused 4 fumbles and recovered 2 others... Deflected 11 passes and intercepted 3 others for 42 yards in returns, including a TD... Became just the sixth player in school history to register 20.0 sacks during a career... 8 sacks in 2009 tied for seventh place on the school's single-season record chart... 1-of-5 Wolfpack defenders to record at least 40 TFLs in a career, as only Mario Williams (55.5, 2003-05)had more than Young's 46.0 on the school's all-time record chart... 15 TFLs in 2007 tied Levar Fisher (2000), Pat Thomas (2003) and Mario Williams (2004) for 7th on State's single-season record list... In 2009, named second-team All-ACC selection... Started all 12 games for the first time during his career, leading the team in sacks and TFLs... Finished 6th on the squad with 54 tackles (32 solos)... His 8 sacks ranked third in the ACC and tied for 35th in the nation... Also finished 3rd in the conference with 14.0 TFLs... Had three pressures, 2 FF and 3 PBUs, also recorded first career INT... Served as one of the team's three captains... Started 11-of-13 games in 2008 at right defensive end... Led the team with 6.5 sacks and 12.5 TFLs... Also paced the Pack with 10 pressures... Recovered 2 fumbles, blocked 1 kick, intercepted 1 pass and deflected 4 others... As a sophomore in 2007, played in all 12 games, starting the final eight contests at left defensive end... Led the team with 5.5 sacks and his team-high 15.0 TFLs are the second-highest total by a sophomore in school annals and ranked fourth in the ACC... Credited with 11 pressures, as he caused 2 fumbles and had 3 pass defenses... Saw action in all 12 games as a freshman, started 5 contests, including the last 4 of the season while sharing right defensive end duties... Recorded 5 QB pressures with 4.5 and 44 tackles (24 solos)...Redshirted while competing on the scout team as a defensive end in 2005... Originally signed with the Pack in 2004, but attended prep school in the fall before enrolling back at State in Jan., 2005.

PERSONAL: Attended Palm Beach (Fla.) Gardens Community High School, where the three-sport standout competed in football, basketball and track... First-team Class 6A All-State pick at defensive end, recorded 65 tackles, including 25 for loss, and had 12.0 sacks as a senior... Made 60 tackles, 15 stops behind the line of scrimmage and 9 sacks as a junior... In basketball, averaged 10 points and 12 rebounds per game in his final season... Despite not joining the track team until midway through the season, finished fourth at the state 4A meet in the high jump.



REGUI	AR SEASON																	
					T	ackle	s			Inter	cepti	ons		Fu	ımble	es	Mis	sc.
Year	Team	GP	GS	Tot	S	Α	Sk	Yds	No	Yds	Lg	TD	PD	FF	FR	Yds	TFL	STT
2010	Detroit	2	0	0	0	0	0.0	0.0	0	0	-	0	0	0	0	0	0	0
2011	Detroit	14	0	14	9	5	3.0	19.0	0	0	-	0	1	0	0	0	3	0
2012	Detroit	16	0	11	7	4	0.0	0.0	0	0	-	0	1	0	0	0	1	0
2013	Detroit	16	15	47	29	18	3.0	20.0	0	0	-	0	5	0	2	N/A	7	0
NFL to	otals	48	15	72	45	27	6.0	39.0	0	0	-	0	7	0	2	N/A	11	0
POSTS	SEASON																	
					T	ackle	s			Inter	cepti	ons		Fı	ımble	es	Mis	c.
Year	Team	GP	GS	Tot	S	Α	Sk	Yds	No	Yds	Lg	TD	PD	FF	FR	Yds	TFL	STT
2011	Detroit	1	0	2	1	1	1.0	1.0	0	0	-	0	0	1	0	0	0	0

Career

WILLIE VOLING GAME DV GAME DECENCIVE	CTATE C O Dogular Concor	Ctarting Dogard (0.1 Dogt	concon Docord)

Did not play weeks 1-9   Did not play weeks 1-9   Did not play weeks 11-16   Did not play weeks 11-1	2010 D Date	W/L	Орр.	Tkls-S	Sk-YL	INT-Yds	PD	FF	FR	TFL	
1/2   W   MIN	11/14	L	at BUF		0-0	0-0	0	0	0	0	
2011 DETROIT LIONS	1/2	W		0-0							
National Color	Totals	0-0		0-0	0-0	0-0	0	0	0	0	
Sylin											
9/18   W   KC											
9/25											
10/12											
10/10											
10/30		Ĺ			0-0	0-0	ī	ō	ō		
11/13   1	10/23	L	ATL		D	ID NOT PLA	Y				
	10/30	W	at DEN	2-1	0-0	0-0	0	0	0	N/A	
11/24	11/13	L		1-1				0	0	N/A	
12/14   L at NO											
12/11   W MIN											
12/18   W											
12/24   W   SD											
Totals 0-0											
POSTSEASON			at ub								
1/7				14-5	0-10	0.0	•	٠	٠	11/14	
Date   W/L   Opp.   Tkls-S Sk-YL   INT-Yds   PO   FF   FR   TFL				2-1	1-1	0-0	0	1	0	N/A	
9/9 W STL 0-0 0-0 0-0 0 0 0 N/A 9/16 L at SF 0-0 0-0 0-0 0-0 0 0 N/A 9/23 L at TEN 0-0 0-0 0-0 0 0 0 N/A 9/23 L at TEN 0-0 0-0 0-0 0 0 0 N/A 9/30 L MIN 1-0 0-0 0-0 0 0 0 N/A 10/22 L at CHI 1-1 0-0 0-0 0 0 0 N/A 10/22 L at CHI 1-1 0-0 0-0 0 0 0 N/A 11/4 W at JAX 0-0 0-0 0-0 0 0 0 N/A 11/4 W at JAX 0-0 0-0 0-0 0 0 0 N/A 11/18 L GB 3-2 0-0 0-0 0 0 0 N/A 11/22 L IND 0-0 0-0 0-0 0 0 0 N/A 12/22 L IND 0-0 0-0 0-0 0 0 0 N/A 12/19 L at GB 0-0 0-0 0-0 0 0 N/A 12/19 L at GB 0-0 0-0 0-0 0 0 N/A 12/19 L at GB 0-0 0-0 0-0 0 0 N/A 12/19 L at GB 0-0 0-0 0-0 0 0 N/A 12/19 L at GB 0-0 0-0 0-0 0 0 N/A 12/19 L at GB 0-0 0-0 0-0 0 0 N/A 12/19 L at GB 0-0 0-0 0-0 0 0 N/A 12/19 L at GB 0-0 0-0 0-0 0 0 N/A 12/19 L at GB 0-0 0-0 0-0 0 0 N/A 12/19 L at GB 0-0 0-0 0-0 0 0 N/A	2012 D	ETROIT	LIONS								
9/16	Date	W/L	Opp.	Tkls-S	Sk-YL	INT-Yds	PD	FF	FR	TFL	
9/23 L at TEN 0-0 0-0 0-0 0 0 0 0 N/A 9/30 L MIN 1-0 0-0 0-0 0-0 0 0 0 N/A 10/14 W at PHI 0-0 0-0 0-0 0 0 0 0 N/A 10/12 L at CHI 1-1 0-0 0-0 0-0 0 0 0 0 N/A 10/22 L at CHI 1-1 0-0 0-0 0 0 0 0 N/A 11/4 W at JAX 0-0 0-0 0-0 0 0 0 N/A 11/4 W at JAX 0-0 0-0 0-0 0 0 0 N/A 11/4 W at JAX 0-0 0-0 0-0 0 0 0 N/A 11/18 L GB 3-2 0-0 0-0 0 0 0 N/A 11/22 L HOU 1-1 1-1 0-0 0-0 0 0 0 0 N/A 12/2 L IND 0-0 0-0 0-0 0 0 0 N/A 12/2 L IND 0-0 0-0 0-0 0 0 0 N/A 12/19 L at GB 0-0 0-0 0-0 0 0 0 N/A 12/16 L at At Z 2-2 0-0 0-0 0 0 0 N/A 12/16 L AT AT Z 2-2 0-0 0-0 0 0 0 0 N/A 12/26 L AT L 0-0 0-0 0-0 0 0 0 N/A 12/26 L AT L 0-0 0-0 0-0 0 0 0 N/A	9/9	W	STL	0-0	0-0	0-0	0	0	0	N/A	
9/30	9/16	L	at SF	0-0	0-0	0-0	0	0	0	N/A	
10/14   W   at PHI   0-0   0-0   0-0   0   0   0   0   N/A											
10/22											
10/28											
11/14											
11/11											
11/18											
11/22         L         HOU         1-1         0-0         0-0         0         0         0         N/A           12/2         L         IND         0-0         0-0         0-0         0         0         0         N/A           12/9         L         at 68         0-0         0-0         0-0         0         0         0         N/A           12/16         L         at ARZ         2-2         0-0         0-0         0         0         0         N/A           12/12         L         ATL         0-0         0-0         0-0         0         0         N/A           12/30         L         CHI         2-0         0-0         0-0         0         0         N/A											
12/2         L         IND         0-0         0-0         0-0         0         0         0         N/A           12/9         L         at GB         0-0         0-0         0-0         0         0         0         N/A           12/16         L         at ARZ         2-2         0-0         0-0         0         0         0         N/A           12/22         L         ATL         0-0         0-0         0-0         0         0         N/A           12/30         L         CHI         2-2         0-0         0-0         0         0         N/A							-	_			
12/9         L         at GB         0-0         0-0         0-0         0         0         0         0         N/A           12/16         L         at ARZ         2-2         0-0         0-0         0         0         0         N/A           12/12         L         ATL         0-0         0-0         0-0         0         0         N/A           12/30         L         CHI         2-0         0-0         0-0         1         0         0         N/A											
12/16 L at ARZ 2-2 0-0 0-0 0 0 0 N/A 12/22 L ATL 0-0 0-0 0-0 0 0 N/A 12/30 L CHI 2-0 0-0 0-0 1 0 0 N/A											
12/22 L ATL 0-0 0-0 0-0 0 0 N/A 12/30 L CHI 2-0 0-0 0-0 1 0 N/A											
12/30 L CHI 2-0 0-0 0-0 1 0 0 N/A		Ĺ	ATL		0-0	0-0	Ó	Ō	ō		
		L	CHI	2-0	0-0	0-0	1	0	0		
Totals 0-0 11-7 0-0 0-0 1 0 0 N/A	Totals	0-0		11-7	0-0	0-0	1	0	0	N/A	

2013 D	ETROI	LIONS							
Date	W/L	Opp.	Tkls-S	Sk-YL	INT-Yds	PD	FF	FR	TFL
9/8*	W	MIN	3-1	0-0	0-0	0	0	0	N/A
9/15*	L	at ARZ	2-2	1-4	0-0	0	0	0	N/A
9/22	W	at WAS	5-4	0-0	0-0	0	0	0	N/A
9/29*	W	CHI	1-1	0-0	0-0	0	0	0	N/A
10/6*	L	at GB	2-1	0-0	0-0	0	0	0	N/A
10/13*	W	at CLE	5-3	1-9	0-0	0	0	0	N/A
10/20*	L	CIN	2-1	0-0	0-0	0	0	0	N/A
10/27*	W	DAL	4-4	0-0	0-0	0	0	0	N/A
11/10*	W	at CHI	1-0	0-0	0-0	2	0	0	N/A
11/17*	L	at PIT	3-1	0-0	0-0	0	0	0	N/A
11/24*	L	TB	3-2	1-7	0-0	0	0	0	N/A
11/28*	W	GB	5-3	0-0	0-0	0	0	- 1	N/A
12/8*	L	at PHI	5-3	0-0	0-0	0	0	0	N/A
12/16*	L	BAL	4-3	0-0	0-0	-1	0	0	N/A
12/22*	L	NYG	1-0	0-0	0-0	-1	0	- 1	N/A
12/29*	L	at MIN	1-0	0-0	0-0	1	0	0	N/A
Totals	6-9		47-29	3-20	0-0	5	0	2	N/A

\*Denotes Game Started





# ELLAMY Ht: 6-0 Wt: 206 College: Louisville Age: 25 Bears Season: 1 NFL Season: 1 Acquired: Waived free agent in 2014 (NO) WIDE RECEIVER

PRO CAREER: Appeared in 8 games, recording 5 kickoff returns for 101 yards (20.2 avg), during stints in Kansas City (2012) and Washington (2013).... Also spent time on the Chiefs (2012), Chargers (2013) and Redskins (2013) practice squads. CAREER TRANSACTIONS: Signed with the Kansas City Chiefs (4/30/12)... Waived by the Chiefs (8/31/12)... Signed to Kansas City's prac-

tice squad (9/1/12)... Signed to the Chiefs active roster (12/8/12)... Waived by Kansas City (8/31/13)... Signed to the San Diego Chargers practice squad (9/10/13)... Waived by the Chargers (11/19/13)... Signed to the Washington Redskins practice squad (11/21/13)... Signed to the Redskins active roster (11/26/13)... Waived by Washington (4/5/14)... Acquired from waivers by the Chicago Bears (4/8/14). SIGNED through 2014. 2013 SEASON: Appeared in 5 games for the Redskins... Also spent time on their practice squad. PREVIOUS SEASONS: 2012 - Spent time on the Chiefs practice squad before being elevated to their active roster... Appeared in 3 games, notching 5 kickoff returns for 101 yards (20.2 avg). COLLEGE: Played in 26 games (17 starts) in two seasons at Louisville... Compiled 53 catches for 681 yards (12.8 avg.) with 7 TDs... Prior to his arrival at Louisville, played at Butte Community College where he caught 80 passes for 1,307 yards (16.3 avg.) with 17 TDs, marking a school record... Saw action on both sides of the ball at wide receiver and cornerback as a senior... Played in 13 games with 4 starts, 3 at WR, 1 at CB... Caught 24 passes for 280 yards (11.7 avg.) with 2 scores and recorded 10 tackles... As a junior, appeared in 13 games (9 starts)... Recorded 29 receptions for 401 yards (13.8 avg.) and tied a team-high with 5 TDs... Added 5 kickoff returns for 120 yards (24.0 avg.) PERSONAL: Played at Boca Ciega High School in Gulfport, FL.



## SHAUN DRAUGHN Ht: 6-0 College: North Carolina Age: 26 Bears Season: 1 NFL Season: 2 **RUNNING BACK** Acquired: Waived free agent in 2013 (IND)

PRO CAREER: Owns 63 rushes for 235 yards (3.7 avg) and 24 receptions for 158 yards (6.6 avg) and 2 total TDs on offense, while adding 25 kickoff returns for 590 yards (23.6 avg) on special teams... Competed in games with the Kansas City Chiefs (2011-12), and the Baltimore

Ravens (2013)... Originally entered the league as an undrafted free agent with the Washington Redskins (2011). CAREER TRANSACTIONS: Signed with the Washington Redskins as an undrafted free agent (7/28/11)... Waived by Washington (9/3/11)... Signed to Kansas City's practice squad (10/5/11)... Signed to Chiefs active roster (12/31/11)... Waived by Kansas City (8/31/13)... Signed by the Baltimore Ravens (9/11/13)... Waived by Baltimore (10/10/13)... Signed by the Indianapolis Colts (12/17/13)... Waived by the Colts (12/21/13)... Signed by the Chicago Bears (4/23/14). SIGNED through 2014. 2013 SEASON: Played in 3 games for the Ravens, recording 4 rushes for 2 yards and 2 kick returns for 53 yards (26.5 avg). PREVIOUS SEASONS: 2012 - In his second season in a Chiefs uniform, set career-highs in every offensive category, notching 233 yards on 59 carries (3.9 avg) and 2 TDs... Added 24 receptions for 158 yards and 23 kick returns for 537 yards (23.3 avg). 2011 - Appeared in 1 game as a special teamer for Kansas City... Spent the majority of the season on the Chiefs practice squad. COLLEGE: Played in 44 games (17 starts) at North Carolina... Began career as a safety before converting to running back as a sophomore... Rushed for 2,070 yards on 451 attempts (4.6 avg) with 10 TDs and caught 50 passes for 268 yards (5.4 avg) with 1 score... Saw action in 11 games (2 starts) as a senior in 2010, registering 129 carries for 637 yards (4.9 avg.) with a career-high 6 TDs to go along with 13 catches for 62 yards (4.8 avg)... Started first 9 games as a junior in 2009 before suffering a season ending shoulder injury, recording 124 carries for 567 yards (4.6 avg) and a TD with a career-best 21 receptions for 125 yards (6.0 avg.)... Played in all 13 games (6 starts) as a sophomore in 2008, logging career-bests of 198 carries and 866 yards (4.4 avg) with 3 TDs and posted 16 catches for 81 yards (5.1 avg.) with a score... Competed in 11



games as a redshirt freshman in 2007, primarily on special teams... Notched 5 tackles (three solo) on defense... Redshirted as a true freshman in 2006... Majored in Communications. PERSONAL: Earned first-team all-state honors as a running back at Tarboro High School in Tarboro, N.C.... Named Offensive Player of the Year by The Daily Sentinel and Rocky Mount Telegram after rushing for 1,452 yards on 253 carries (5.7 avg) with 21 TDs as a senior... Rushed for 952 yards and 18 TDs as a junior... Also played quarterback, defensive back and linebacker during his prep career... Both of his parents are ministers.






PRO CAREER: Joined the Bears during the 2014 offseason after appearing in 41 games over four seasons with the Carolina Panthers (2010-13) and Cleveland Browns (2013), returning 40 punts for 281 yards (7.0 ypr) and 15 kickoffs for 295 yards (19.7 ypr)... Has added 6 receptions for 131 yards (21.8 ypr) and 3 carries for 12 yards (4.0 ypc)... Completed 2-of-3 passing

attempts for 11 yards in a Wildcat-style package called the "Mountaineer" formation, based on the nickname of his collegiate program. CAREER TRANSACTIONS: Selected in the third round (89th overall) of the 2010 NFL Draft by the Panthers... Signed 4-year contract with Carolina (7/8/10)... Waived by the Panthers (10/8/13)... Signed by Cleveland (10/29/13)... Waived by the Browns (12/17/13)... Signed 1-year contract with Chicago (6/3/14). SIGNED through 2014. 2013 SEASON: Appeared in 6 games with Carolina (4 contests) and Cleveland (2 contests) recording 4 punt returns for 28 yards (7.0 ypr).... Added a 10-yard reception and 1 rush for no gain. PREVIOUS SEASONS: 2012 - Saw action in all 16 games for the second-straight season with Carolina... Caught 5 receptions for 121 yards (24.2 ypc), including career-high 82-yarder at WAS (11/4)... Added 260 yards on 12 kickoff returns (21.7 ypr) and 77 yards on 2 punt returns (38.5 ypr), including career-high 69-yarder at NO (12/30)... Only pass attempt of the season fell incomplete. 2011 - Appeared in all 16 contests as Carolina's primary punt returner, collecting 176 yards on 32 returns (5.5 ypr)... Added 35 yards on 3 kickoff returns (11.7 ypr).... Offensively, had a 5-yard rush and an 11-yard completion. 2010 - Appeared in 3 games during rookie season with a 7-yard carry, a completion for 0 yards and 2 punt returns for 0 yards... Made NFL debut vs. CHI (10/10). COLLEGE: Only two-time winner of The Walter Payton Award (2008-09) - awarded annually to the most outstanding offensive player in the Division I FCS (formerly Division I-AA) - during four-year career (2006-09) at Appalachian State that included two national titles (2006-07)... First player in NCAA Division I history to throw for over 10,000 yards and rush for over 4,000 yards in a career... Compiled a 42-7 record as a starter... Completed 768-of-1,180 passes for 10,392 yards, 74 touchdowns and 33 interceptions... Rushed 755 times for 4,361 yards (5.78 yard average) and 65 TDs... Totaled 98 touchdowns... His 14,753 yards of total offense are second in NCAA FCS history to Steve McNair's 16,823 yards (1991-94, Alcorn St.)... His 1,588 rushing yards in 2007 were the third most by a QB in FCS history... His 4,361 rushing yards are third most in school history and eighth most overall (first among QBs) in Southern Conference annals.... Was a Dean's List student while majoring in graphic arts and imaging technology. PERSONAL: Attended Greenwood (S.C.) High School... Threw for over 2,000 yards and ran for over 1,100 as a senior in 2005, accounting for 29 touchdowns (17 passing, 12 rushing)... Began playing quarterback midway through junior season after playing wide receiver earlier in high school career.





MICHAEL Ht: 5-10 Wt: 216 Age: 24 College: LSU Bears Season: 2 NFL Season: 2 RUNNING BACK Acquired: Undrafted free agent in 2013

PRO CAREER: Appeared in 12 games during 2013 rookie season with Chicago, all on special teams, collecting 37 yards on 5 returns (7.4 ypr) of pooched kickoffs... Added 5 special teams tackles on coverage units. CAREER TRANSACTIONS: Entered NFL as an undrafted free agent with Chicago (4/28/13). SIGNED though 2015. 2013 SEASON: Registered 5 kickoff

returns for 37 yards (7.4 ypr) and 5 special teams stops while appearing in 12 games with Chicago... Made NFL debut on September 29 at Detroit... Saw action in Games 4-6 and 8-16; Inactive Games 1-3 and 7. COLLEGE: Played in 37 games with 5 starts in three seasons at LSU (2010-12)... Finished career with 14 TDs (13 rushing, 1 receiving)... Had 1,392 rushing yards and 8 catches for 69 yards... Redshirted in 2009... Played in 13 games with no starts as a junior, finishing third on team with 392 rushing yards to go with 3 TDs; Added a 27.5 KR average on 20 returns (549 yards)... As a sophomore played in all 14 games with 3 starts, leading team in rushing yards with 756 while producing 7 rushing TDs... Played in 10 games with two starts as a redshirt freshmen and rushed 41 times for 235 yards and 3 TDs. PERSONAL: Named to the Parade Magazine All-America team and was a second-team All-USA selection by USA Today coming out of High School... During his senior season at Leesville High School (La.) rushed for 2,953 yards and 29 TDs en route to a first-team 4A all-state selection in 2008... Finished career with 20 straight 100-yard games, a streak that dated back to 2006... Broke Leesville rushing record as a senior with 2,447 yards... Honored for his performance by being invited to participate in the Hawaii Prep Football Classic.





PRO CAREER: Appeared in 13 games as a special teamer over two seasons (2012-13) with Chicago, recording 8 tackles... Has spent time on the practice squads of Carolina and Dallas (2012) and Chicago (2013). CAREER TRANSACTIONS: Entered NFL as an undrafted free agent with the Denver Broncos (4/29/12)... Waived by the Broncos (8/31/12)... Signed to the

Carolina Panthers practice squad (10/17/12)... Terminated from the Panthers practice squad (11/6/12)... Signed to the Dallas Cowboys practice squad (11/14/12)... Signed by to the active roster by the Chicago Bears (12/11/12)... Waived by Chicago (8/30/13)... Signed to Bears practice squad (9/1/13)... Elavated to Bears active roster (10/18/13). SiGNED though 2015. 2013 SEASON: Appeard in 10 games on special teams for Chicago, collecting six stops on coverage units... Spent first six weeks of season on Bears practice squad. PREVIOUS SEASONS: 2012 - Gathered 2 special teams stops in the final 3 contests of the season for Chicago... Made NFL debut on special teams in Week 15 vs. GB (12/16). COLLEGE: Appeared in 51 games with the Razorbacks (2008-11), making 50 starts... Totaled 382 tackles, including 31.5 tackles for loss and 10 sacks... Led Arkansas in tackles each of his four years... Recorded 5 interceptions, 2 forced fumbles and 5 fumble recoveries... Earned secondteam all-Southeastern Conference honors as a junior... Selected to the all-SEC freshman team... Majored in recreation and sport management, PERSONAL: Was named the Class 6A offensive player-of-the-year and the 6A East back-of-the-year at Marion (AR) High School... Earned first-team all-state honors as a WR and RB... Scored via the run, the pass, a fumble return, an interception return and a kickoff return... Had 18 receptions for 463 yards and 12 touchdowns, and he ran six times for 183 yards and 3 TDs... On defense, he had 76 tackles and 6 INTs with 2 picks returned for TDs... As a junior, he was the 6A player-of-the-year and the defensive player of the year for all classifications by the Arkansas Democrat-Gazette... Had 15 catches for 520 yards and 8 scores... Also recorded 67 tackles and 7 INTs with 3 returned for TDs.





### BRANDON Ht: 6-2 Wt: 238 College: Houston Age: 24 Bears Season: 1 NFL Season: 1 LONG SNAPPER Acquired: Undrafted free agent in 2013

PRO CAREER: Spent 3 preseason games as Bears long snapper in 2013... Was not on an active roster or practice squad during 2013 regular season. CAREER TRANSACTIONS: Entered NFL as an undrafted free agent with Chicago (8/11/13)... Waived by the Bears (8/30/13)...

Signed by Chicago (12/30/13). SIGNED through 2015. 2013 SEASON: Was not on an active roster or practice squad during the 2013 regular season... Spent 3 preseason games as Chicago's long snapper... Before signing with the Bears during training camp, had tryouts with Chicago and Houston Texans. COLLEGE: Served as Houston's long snapper for four season (2009-12)... Recorded 6 tackles and recovered a fumble on a muffed punt... Earned Second Team All-Conference USA honors as a senior in 2012... As a junior in 2011, helped K Matt Hogan break the NCAA record for consecutive extra points made in one season (78)... Earned Cougars' President's Academic Excellence Award in 2012 and was named to the Conference USA Commissioner's Honor Roll on three occasions... Redshirted in 2008... Majored in kinesiology-exercise science. PERSONAL: Attended Fairfield High School (Texas).





PRO CAREER: Spent entire 2013 rookie season on the Bears practice squad after entering the NFL with Chicago as an undrafted free agent. CAREER TRANSACTIONS: Entered NFL as an undrafted free agent with Chicago (4/28/13)... Waived by the Bears (8/30/13)... Signed to Chicago's practice squad (9/1/13)... Signed future contract with the Bears (12/31/13). SIGNED

though 2015. 2013 SEASON: Spent entire rookie year on Chicago's practice squad. COLLEGE: A three-year starter (2010-12) during four-year (2009-12) career at Oklahoma... Tallied 178 tackles, 10 TFLs, 2 sacks, 2 INTs, 33 PBUs, 4 FFs and 3 FRs... Named All-Big 12 Second Team by coaches after starting all 13 games at left cornerback as a senior, ranking fourth on the team in tackles with 59 while adding 1 TFL, 1 sack, 1 FR and 9 PBUs... Named Second-team All-Big 12 by the coaches after his junior campaign, leading the team with 11 PBUs and recording 55 tackles, 4 TFLs, 1 INT, 1 FF and 2 FRs... In his first year as a starting cornerback as a sophomore, finished second on the team with 11 PBUs and tied for team lead with 3 FFs, adding 50 tackles, 4 TFLs and 1 INT... As a freshman appeared on special teams, collecting 9 STTs adding 14 tackles defsively with 1 TFL, 1 sack and 2 PBUs. PERSONAL: Attended Lancaster High School (Texas)... PrepStar All-Midlands Region... Had 75 tackles, 3 FRs, 1 FF and 5 INTs with 1 going back for a TD in his senior season... Also had 2 kickoff returns for TDs... 2008 district MVP... Finished his junior season with 50 tackles and 1 FR.





# Ht: 6-5 Wt: 304 College: Wayne State Age: 24 Bears Season: 1 NFL Season: 1 TACKLE Acquired: Unrestricted free agent in 2013 (PIT)

PRO CAREER: Was inactive for the final two games of the 2013 regular season after signing to the Bears active roster... Spent the majority of the 2013 season on Pittsburgh's practice squad... Also spent time with the St. Louis Rams (2012)... Has not appeared in a regular season game. CAREER TRANSACTIONS: Signed by the St. Louis Rams (5/8/12)... Waived by St.

Louis (8/31/12)... Signed to the Pittsburgh Steelers practice squad (11/28/12)... Signed by the Steelers (1/2/13)... Waived by Pittsburgh (8/31/13)... Signed to the Steelers practice squad (9/1/13)... Signed to the Chicago Bears active roster (12/18/13). SIGNED through 2014. COLLEGE: Started all 49 games at left tackle for Wayne State (2008-11), breaking the school record for both career and consecutive starts... Four-time all-league performer (first team in 2010 and 2011, and Honorable Mention All-GLIAC in 2008 and 2009)... Blocked for a 1,000-yard rusher all four seasons... WSU rushed for 9,808 yards in his 49 games and compiled a 35-14 record... Played offensive tackle and also served as the long snapper (FG, PAT and punt) during the Jan. 21, 2012, East-West Shrine Game in St. Petersburg, Fla... As a senior, recipient of the 2011 Gene Upshaw Award as top Division II lineman (both offensive and defensive)... Voted to the Daktronics All-America First Team as well as the All-America First Teams for both D2Football.com and Hansen's Football Gazette... Earned Associated Press Little All-America First Team honors... Voted GLIAC Offensive Lineman of the Year... As a junior, Named to the D2Football.com Honorable Mention All-America team... Named to the GLIAC All-Academic team... Was one of the Warrior captains... Earned the team's the Ultimate Warrior award for the football student-athlete who did outstanding work in the weight room... In his sophomore campaign, named to the GLIAC All-Academic team... Started all 11 games at left tackle... Named to the All-GLIAC Honorable Mention team... Key contributor to an offense that ranked second in the GLIAC and ninth nationally in rushing yards per game (233.7)... As a redshirt freshman in 2008, started all 11 games at left tackle... Named to the All-GLIAC Honorable Mention Team... Voted WSU's Co-Offensive Rookie of the Year... Earned GLIAC All-Academic team accolades... Helped WSU rush for over 170 yards per game. PERSONAL: A 2007 graduate of Lapeer East High School... Played in the 2007 Michigan High School Football Coaches Association All-Star game... Earned Second Team All-Flint Metro League and honorable mention AP Class A All-State honors... Also participated in basketball and track for the Eagles... Served as a team captain in both football and basketball... Played hockey as a freshman... Older brother is OT Jake Long of the St. Louis Rams.

		MOST DRAI	FTEES	ву ѕснооі	
		Last Player Selected	<u>Pos</u>	<u>College</u>	Players Selected
2001	3	Gandy, Mike	G	Notre Dame	41
2009	5	Freeman, Marcus	LB	Ohio State	30
2009	4	Melton, Henry	DE	Texas	27
2009	3	Iglesias, Juaquin	WR	Oklahoma	26
2007	3	Okwo, Michael	LB	Stanford	24
2010	4	Wootton, Corey	DE	Northwestern	21
2008	7	Monk, Marcus	WR	Arkansas	20
2014	6	O'Donnell, Pat	Р	Miami (FL)	20
2013	2	Bostic, Jonathan	LB	Florida	19
1986	3	Williams, David	WR	Illinois	19
2001	2	Thomas, Anthony	RB	Michigan	19





# MASTRUD Ht: 6-6 Wt: 255 College: Kansas State Age: 26 Bears Season: 1 NFL Season: 5 Acquired: Unrestricted free agent in 2014 (OAK) TIGHT END

PRO CAREER: Enters his 5th season as an NFL vet and his 1st season as a Chicago Bear... Coming off of career highs in every statistical category after spending 2013 with the Oakland Raiders... Has played 52 games over four seasons, with 18 starts... Owns 7 receptions for 96 yards (13.7 avg)... Spent three seasons with the Miami Dolphins (2010-12). CAREER

TRANSACTIONS: Signed with the Tampa Bay Buccaneers as a n undrafted free agent (4/26/10)... Waived by Tampa (9/4/10)... Signed to the New England Patriots practice squad (9/6/10)... Waived by the Patriots (9/7/10)... Signed to the Miami Dolphins practice squad (9/8/10)... Signed to the Dolphins active roster (9/21/10)... Re-signed with Miami (3/16/12)... Signed with the Oakland Raiders (5/13/13)... Signed with the Chicago Bears (6/23/14). SIGNED through 2014. 2013 SEASON: Set career highs in games played (16), games started (12), receptions (6) and receiving yards (88.) GAMES PLAYED-STARTED: 16-12. PREVIOUS SEASONS: 2012 - Played in 14 games primarily on special teams; also served as the No. 2 tight end behind Anthony Fasano and started 1 contest... Didn't catch a pass. 2011 - Played in 14 games with 3 starts and caught 1 pass for 8 yards... Inactive for 2 contests. 2010 - A rookie, spent the season's first 2 weeks on the Miami practice squad, then saw action in his first 8 NFL games, with 2 starts... Did not catch a pass... Inactive for 6 contests. COLLEGE: Four-year letterman (2006-09) at Kansas State, appeared in 48 of the Wildcats' 49 games during his eligibility, including 26 straight starts to close his career... Graduated as the program's all-time leader among tight ends with 106 receptions, in addition to 1,219 career receiving yards... Secured at least one catch in 26 straight games... One of just 10 players in the nation to earn academic All-America honors in both 2008 and 2009)... A three-year academic all-conference selection, also was academic all-district his junior and senior seasons... Honored by the National Football Foundation as a Hampshire Honor Society member... Graduated cum laude with a degree in business management. PERSONAL: Played quarterback, tight end and defensive end at Southridge HS (Beaverton, OR)... Helped lead his team to its first-ever Metro League championship as a 2005 senior... Part-time quarterback that year, completed 49-of-82 attempts for 731 yards and 10 touchdowns, on a team that finished 9-2 and advanced to the second round of the state's 4A playoffs... An all-state defensive end, also garnered all-conference honors at both defensive end and tight end.





PRO CAREER: Played two seasons in the CFL, all for the Montreal Alouettes, starting all 21 games played in... Signed with the Miami Dolphins in January before being waived in May. CAREER TRANSACTIONS: Signed as an undrafted free agent by the Miami Dolphins (1/15/14)... Waived by Miami (5/25/14)... Signed by the Chicago Bears (5/28/14). SIGNED through 2016. 2013 SEASON

(CFL): Was the Montreal Allouettes 4-man reserve for the first two games of the season before starting the final 16 games of the season as well as the East Division Semi Final against the Hamilton Tiger-Cats... Was part of an offensive line that allowed only 41 sacks, good for second-fewest in the CFL while attempting the third-most passes, with 609... Alouettes also combined for the fewest number of holding penalties and sacks allowed with just 47. PREVIOUS SEASONS: 2012 (CFL)- Spent the first half of the season on the Alouettes practice roster... Started five games. COLLEGE: Started 33-of-44 games for Hampton... Played in every game during his college career... As a sophomore, paved the way for the school's first 1,000-yard rusher since 2006... Played on both sides of the ball as a true freshman. PERSONAL: Attended Riverdale HS (Riverdale, GA).





### REMPE Ht: 6-2 College: Saskatchewan Age: 32 LONG Bears Season: 1 NFL Season: Rookie SNAPPER Acquired: Undraffted free agent in 2014

PRO CAREER: The 10-year CFL vet enters the NFL appearing in games for the Winnipeg Blue Bombers (2005), Toronto Argonauts (2006-13) and the Hamilton Tiger-Cats (2008)... Also spent time with the Edmonton Eskimos, who drafted him in 2004, and the Montreal Alouttes

(2008-09)... Played in 111 games, amassing 50 STTs and 2 FRs, while adding an additional 2 tackles on defense... Also owns 282 receiving yards on 21 receptions (13.4 avg), 2 TDs and 1 kick return for 4 yards. CAREER TRANSACTIONS: Signed as an undrafted free agent by the Chicago Bears (4/7/14), SIGNED through 2016, 2013 SEASON: Played in 18 games as a long snapper for the Argos. PREVIOUS SEASONS: 2012 (CFL)- Appeared in 18 contests for Toronto, tying a career-high with 10 STTs... Added 1 reception for 15 yards. 2011 (CFL)- Participated in 18 games, collecting 9 STTs and 3 receptions for 73 yards. 2010 (CFL)- Appeared in all 18 games for the first time in his career... Set a career-high with 10 STTs... Returned 1 kick for 4 yards. 2009 (CFL)- In 11 games with Toronto, collected 3 STTs and set career-highs in receptions (9) and receiving yards (76). 2008 (CFL)- Played in 11 games for Hamilton, accounting for 48 receiving yards on 3 receptions (16 ypc). 2007 (CFL)- In 9 contests for the Argos, collected 8 STTs, 1 FR, 2 defensive stops and 5 receptions for 70 yards. 2006 (CFL)- Appeared in 8 games, collecting 7 STTs. 2005 (CFL)- In 9 games tallied 3 STTs and 1FR. COLLEGE: Played 3 seasons for the University of Saskatchewan Huskies... Recorded 120 career receptions for 2,352 yards and 17 TD. PERSONAL: Owns a Booster Juice franchise, and founded Tungsten Homes with his cousin, both in his hometown of Saskatoon... Very active in commercial real estate with former Argonaut teammate Jeff Johnson... During the 2012 offseason, became a mortgage specialist, co-founded a charitable company called "What About Balls?" and acquired the Canadian rights for a health product based out of Los Angeles.



### TRACY ROBERTSO Ht: 6-4 Wt: 300 Age: 24 College: Baylor **DEFENSIVE** Bears Season: 1 NFL Season: 1 FND Acquired: Waived free agent in 2013 (MIA)

PRO CAREER: Spent time with the Houston Texans (2012), Detroit Lions (2012), New England Patriots (2013), Miami Dolphins (2013) and the Chicago Bears practice squad and active roster (2013) appearing in one game. CAREER TRANSACTIONS: Signed as an undrafted free agent by the Houston Texans (5/14/12)... Waived by Houston (7/29/12)... Signed by the Detroit Lions

(8/1/12)... Waived by Detroit (8/31/12)... Signed to the New England Patriots practice squad (1/1/13)... Waived by New England (4/29/13)... Signed by the Miami Dolphins (6/13/13)... Waived by Miami (8/31/13)... Signed to the Chicago Bears practice squad (10/14/13)... Signed to the Bears active roster (11/22/2013)... Waived by Chicago (11/29/13)... Signed to the Bears practice squad (12/3/13)... Signed by the Chicago Bears (12/30/13). SIGNED through 2015. 2013 SEASON: Spent the majority of the season on the Bears practice squad... Played as a sub at STL (11/24/13)... Also spent parts of the offseason with the New England Patriots and Miami Dolphins. PREVIOUS SEASONS: 2012 - Participated in the offseason programs of the Houston Texans and the Detroit Lions before being singed to the New England Patriots practice squad during the playoffs. COLLEGE: Fouryear letterman (2008-11) at Baylor... Played in 44 career games with 27 starts... Recorded career totals of 45 tackles and 7.5 sacks... Played in 13 games with 11 starts as a senior in 2011...Recorded 23 tackles and 4.5 sacks... Played 10 games with 9 starts as a junior in 2010... Played in all 12 games as a sophomore in 2009... Recorded season totals of 22 tackles, 5 TFLs and 3 sacks... Played in 9 games as a freshman in 2008. PERSONAL: Attended Lamar High School in Houston, Texas... Finished with career prep totals of 83 tackles, 11 sacks along and two fumble recoveries... Selected to the first team All-District 20-5A team as a senior.





# TERRENCE Ht: 6-5 Wt: 204 College: LSU Age: 26 Bears Season: 1 NFL Season: 1 **WIDE RECEIVER** Acquired: Waived free agent in 2013 (SD)

PRO CAREER: Enters his second season with Chicago after spending last season on the Bears' and Chargers' (2013) practice squads... Also spent time with the Houston Texans (2011), and Detroit Lions (2012)... Has not appeared in a regular season game. CAREER TRANSACTIONS: Signed by the Houston Texans (7/28/11)... Waived by the Texans (9/12/11)... Signed to the Houston Texans

practice squad (11/8/11)... Signed by the Detroit Lions (1/10/12)... Waived by the Lions (8/27/12)... Signed by the Chicago Bears (1/7/13)... Waived by the Bears (8/31/13)... Signed to the San Diego Chargers practice squad (9/5/13)... Waived by the Chargers (9/10/13)... Signed to the Bears practice squad (10/28/13)... Signed with the Chicago Bears (12/30/13). SIGNED through 2015. 2013 SEASON: Spent the season on the practice squads of the San Diego Chargers and Chicago Bears. PREVIOUS SEASONS: 2012 - Participated in the Detroit Lions' offseason workouts and training camp. 2011 - Entered the league as an undrafted free agent with the Houston Texans... Spent the majority of the season on the Detroit Lions practice squad after being waived by Houston following training camp. COLLEGE: 2011 Cotton Bowl offensive MVP... 2007 all-SEC freshman team member... Played in 53 games for LSU, starting 31 times... Finished his career with 126 receptions, 1,820 yards and 12 touchdowns... Led LSU in receiving with 41 catches for 579 yards and 5 touchdowns in his senior season... Tied a Cotton Bowl record with a career-best 3 touchdown receptions in 41-24 win over Texas A&M... Had his most productive season at LSU with 53 catches for 735 yards and 3 touchdowns as a junior... Caught 10 passes for 249 yards and 3 TDs in his freshman season. PERSONAL: Attended Hempstead (TX) High school... Rated No. 1 wide receiver in America by scout.com and ESPN.com... Parade All-American... Played in the U.S. Army all-American Bowl... Was the Texas state long jump champion.





PRO CAREER: Spent the 2013 offseason with the Chicago Bears before being waived at the end of training camp. CAREER TRANSACTIONS: Signed by the Chicago Bears (4/28/13)... Waived by the Bears (8/25/13)... Signed by Chicago (1/1/14). SIGNED through 2015. COLLEGE: Appeared in 53 games with 250 punts for 10,988 (44.0 avg) with 36 TBs and landed 91 punts inside the 20...

Had 71 +50 punts over his four-year career with a long of 85... Ranks No. 1 in OU history with a 44.0 yards-per-punt... Owns an Oklahoma career record with 71 punts over 50 yards... Named All-Big 12 Honorable Mention by coaches as a senior... Placed 22 of his 53 punts inside the opponents' 20-yard line with just 8 TBs... Ranks No. 1 in OU history with a 44.0 yards-per-punt average... Junior year, honorable mention All-Big 12 by AP and coaches... Placed 34 of his 63 punts inside the opponents' 20-yard line with just 6 TBs... Honorable mention All-American by Sports Illustrated his sophomore year... All-Big 12 second team by Phil Steele... All-Big 12 honorable mention by AP and the coaches... Rotated with kickoff chores as well... Had 9 TBs on 70 kickoffs while averaging 63.0 yards per kick... During his redshirt freshman campaign, was named Sporting News third team All-American... All-Big 12 first team by Waco Tribune Herald and second team by AP, coaches, Dallas Morning News and Fort Worth Star-Telegram... All-Big 12 freshman by ESPN.com... Led the Big 12 and ranked No. 3 nationally in punting average... Also saw some time at kicker... Punting average ranked No. 2 in OU history, No. 1 among punters with at least 40 attempts. PERSONAL: Attended Union High School (Tulsa, OK)... Member of both The Oklahoman and Tulsa World all-state teams... Selected to play in the 2008 Oil Bowl... Named district special teams player of the year.





### WILLIAMS Ht: 5-8 Wt: 175 Age: 26 College: New Mexico St. Bears Season: 1 NFL Season: 1 **WIDE RECEIVER** Acquired: Signed from practice squad (NO)

PRO CAREER: Signed to the Bears active roster for the final regular season game of 2013... Originally entered the league as an undrafted free agent with the Miami Dolphins (2009)... Has spent time on the practice squads of the Cleveland Browns (2009) and the New Orleans Saints (2013). .. Spent 2011 season with Hamilton of the CFL. CAREER TRANSACTIONS: Signed with the Miami


Dolphins (4/27/09)... Waived by the Dolphins (8/25/09)... Signed to the Cleveland Browns practice squad (11/18/09)... Signed to the New Orleans Saints practice squad (10/4/13)... Signed to the Chicago Bears active roster (12/26/13). SIGNED through 2015. 2013 SEASON: Spent time on the New Orleans Saints practice squad before joining the Bears week 17. PREVIOUS SEASONS: 2011 (CFL) - Played 15 games in his rookie season with the Hamilton Tiger-Cats... Was named an East Division All-Star... Was named the CFL's Most Outstanding Rookie... Led the team in receiving yards with 1,064. 2010 (CFL/UFL)- Spent two weeks on the Tiger-Cats practice roster after signing on October 18... Signed with the UFL's Hartford Colonials... Was released by the Colonials on September 8. 2009 - Originally entered the league as an undrafted FA with the Miami Dolphins... Signed to the Cleveland Browns practice squad after being waived by the Dolphins at the conclusion of training camp. COLLEGE: Played four seasons (2005-08) at New Mexico State... Caught 246 passes for 3,555 yards and 32 TDs with the Aggies... Also returned 42 kickoffs for 1,033 yards (24.6 avg) and 2 TDs as well as 51 punts for 297 yards (5.8 avg) and 1 TD... Carried the ball 20 times for 100 yards... Set school records with 92 receptions and 1,425 receiving yards in 2006... Led the nation in receiving yards per game (117.9) and catches per game (7.66) in 2006... Named a finalist for the Biletnikoff Award, an award given to the nation's top wide receiver. PERSONAL: Participated in track and field and played football at Rio Rancho High School... Ran for almost 2,100 yards and 33 TDs in his senior season... Won the state championship in the 200m dash, the high jump and was a member of the state champion 4x100m relay team.





PRO CAREER: Entered the league as an undrafted free agent with the Chicago Bears... Spent the 2013 season on the Bears practice squad and active roster... Appeared in 2 games. CA-REER TRANSACTIONS: Signed by the Chicago Bears (4/28/13)... Waived by the Bears (10/22/13)... Signed to the Bears practice squad (10/28/13)... Signed by Chicago (12/30/13). SIGNED through

2015. 2013 SEASON: Played in 2 games as a rookie. COLLEGE: Started 29-of-47 games in his four-year career... Recorded 104 tackles, 9 PBUs, 4 INTs, and tied a school record of 3 INT returns for TDs... Added 2 FFs and 2 FRs... In 9 games as a senior, tallied 9 tackles, a half TFL and 1 INT... Added 1 FF and 1 FR... In his junior campaign, accumulated 31 tackles, 1 PBU and 1 INT returned for a 59-yard TD in 13 games with 10 starts... As a sophomore, started 13-of-13 contests accounting for 43 tackles 8 PBUs and 2 INTs both returned for TDs... Started 6-of-12 games as a redshirt freshman... Totaled 21 tackles and forced 1 fumble and recovered 1. PERSONAL: Played cornerback and running back for Coach Scott Cloninger at Lincolnton High School... Helped lead his team to victory in the 2A state championship and earned MVP honors for his performance in the game... Finished his career by breaking the Lincoln County record for career total yardage (5,919 yards), career rushing yards (3,941 yards) and career scoring (468 points)... Earned the Charlotte Observer Gaston/Lincoln Defensive Player of the Year after his senior season... Named Southern Piedmont Conference Player of the Year that season... Selected to play in the Shrine Bowl.





COLLEGE CAREER: Finished his collegiate career starting 41-of-50 games, accumulating 6 INTs, 34 PBUs, 173 tackles - including 23.5 TFLs and 4.5 sacks - 4 FFs and 1 FR... Added 1 blocked kick and 3 PRs for 41 yards (13.7 avg) and 1 TD on special teams.

SENIOR: One of the Hokies four permanent captains for 2013... A second-team All-American by Walter Camp Foundation... A first-team all-ACC selection by the coaches and a third-team all-ACC selection by ACSMA... Played in 9 games, making 8 starts... Totaled 24 tackles, 2 INTs and 10 PBUs in his final season... Missed four games, including the Sun Bowl, with a groin injury... Dressed, but saw limited action in two other contests... Earned Super Iron Hokie honors in summer max testing after posting personal bests in the bench press (330), front squat (370) and power clean (305). JUNIOR: An honorable mention All-ACC and Coaches' all-ACC selection at corner... Started all 13 games... Had 52 tackles, including 3.0 TFLs... Also had 2 INTs and 5 PBUs ... For the second straight year, was honored as the defensive player who demonstrated the most outstanding leadership during the off-season and spring practice... Named one of the Hokies permanent team captains for 2013. SOPHOMORE: Named second-team all-ACC selection at corner... Started all 14 games at two different positions on the defense... Started at nickel back/whip linebacker for 7 games and corner for the other 7 games... Tallied 65 tackles, a team-high 14.5 TFLs and 4.5 sacks on the season ... Also added 7 PBUs, 2 INTs, 1 FF and 1 FR... Was named ACC Defensive Back of the Week on Sept. 12 following the ECU game... Had 4 tackles, including 3 solo and 2 TFLs at East Carolina... Recorded an INT in the Sugar Bowl against Michigan... Won the President's Award, given to the defensive player who demonstrates the most outstanding leadership during the offseason program and spring workouts. FRESHMAN: Started 7 games as a true freshman, primarily in the Hokies nickel defense... Posted 32 tackles, including 4 TFLs... Also broke up 6 passes and forced 1 fumble.

PERSONAL: Played for Coach Chip Armstrong at Mount St. Joseph High (Baltimore, MD)... Named to PrepStar's all-Atlantic Region Team as a DB... Listed as the No. 42 cornerback in the country by ESPN/Scouts Inc.... Ranked the No. 80 cornerback in the country by ESPN/Scouts Inc.... try by Scout.com... Ranked as the No. 14 player on the Mid-Atlantic (DC/Maryland area) 53 by SuperPrep... Played in the Maryland Crab Bowl, an all-star game, despite missing most of his senior season with a finger injury... A member of the SuperPrep Mid-Atlantic Team... Recorded 1 INT his senior year... Had 4 INTs as a junior, returning 2 of those for TDs... Also had a punt return TD and kick return score that season... Brother of former Hokies and former NFL safety Vincent Fuller (2005-11) and former Tech receiver and current Detroit Lion Corey Fuller... His youngest brother, Kendall, plays corner for the Hokies... Majored in finance.

			KYLI	E FL	JLL	ER	'S I	COL	LEG	iE S	TΑ	TIS	STIC	S			
					Ta	ackle	s			Inter	cepti	ions		F	umble	es	Misc.
Year	Team	GP	GS	Tot	S	Α	Sk	Yds	No	Yds	Lg	TD	PD	FF	FR	Yds	TFL
2010	Virginia Tech	14	6	32	22	10	0.0	0.0	0	0	0	0	6	1	0	0	4.0
2011	Virginia Tech	14	14	65	46	19	4.5	39.0	2	2	2	0	9	1	1	0	14.5
2012	Virginia Tech	13	13	52	44	8	0.0	0.0	2	0	0	0	7	1	0	0	3.0
2013	Virginia Tech	9	8	24	17	7	0.0	0.0	2	8	11	0	12	1	0	0	2.0
Totals	<b>i</b>	50	41	173	129	44	4.5	30.0	6	10	11	0	34	4	1	0	23.5





COLLEGE CAREER: Played in 38 games with 12 starts... Finished career with 85 tackles, 5.0 tackles for loss and 1 sack... Earned honorable mention all-SEC honors as a junior in 2013... Left LSU for NFL Draft following his junior season in 2013.

JUNIOR: Played in 12 games with 12 starts at defensive tackle... Finished season with 58 tackles, 3.5 tackles for loss and 1 sack... Added 3 pass breakups and 3 QB hurries... Earned SEC Defensive Lineman-of-the-Week honors vs. Kent State (8 tackles, 1.5 tackles for loss, 1.0 sack)... Part of LSU defense that ranked No. 3 in total defense (340.7 yards per game ) and No. 5 in NCAA in rushing defense (202.3 yards per game). SOPHOMORE: Saw action in 13 games with no starts ... Recorded 14 tackles and was in on 2 TFLs. REDSHIRT FRESHMAN: Competed in 13 games with 0 starts... Played in every game except the Mississippi State contest... Recorded 13 tackles on the year with 0.5 tackles for loss and 1 pass breakup. FRESHMAN: Redshirted as a true freshman in 2010.

PERSONAL: One of the top defensive end prospects in high school football in 2009... A member of the Rivals 100 and rated as the No. 31 overall prospect in the nation... Also ranked No. 6 defensive end in the country by Rivals.com and No. 7 defensive end prospect by Scout.com... A member of the ESPNU 150... Named a SuperPrep All-American and a member of the SuperPrep Elite 50... A U.S. Army All-American Bowl participant (East roster)... Tallied 67 tackles and 12 sacks at Hargrave Military Academy as a senior... Posted 97 tackles, including 32 for loss, and 14 sacks as a junior... Named first-team all-state in Virginia... Coached by Dave Tavenner.

		EC	iO I	FER	GU	so	N'S	CO	LLE	GE	ST	AT.	IST:	cs			
					T	ackle	s			Inter	cepti	ions		F	ımble	es	Misc.
Year	Team	GP	GS	Tot	S	Α	Sk	Yds	No	Yds	Lg	TD	PD	FF	FR	Yds	TFL
2011	LSU	13	0	13	3	10	0.0	0.0	0	0	-	0	1	0	0	0	0.5
2012	LSU	13	0	14	3	11	0.0	0.0	0	0	-	0	1	0	0	0	1.0
2013	LSU	12	12	58	18	40	1.0	15	0	0	-	0	3	0	0	0	3.5
Totals	<b>.</b>	38	12	85	24	61	1.0	15	0	0	-	0	5	0	0	0	5.0



COLLEGE CAREER: Only the second player named Pat Tillman Pac-12 Defensive Player of the Year twice... Finished with 161 career tackles, including 45.5 for loss, good for 8th all-time at ASU... 20.5 career sacks rank as the 7th most in school history... Saw action in 51 games, with 34 starts... In 2012, he and former teammate, Carl Bradford, became just the first duo in school history to post double-digit sacks in the same season since 1994... Combined with Bradford for 44 tackles for loss in 2012, the most for a duo in ASU history and the first duo to record 20+ TFLs since Al Harris (22) and Bob Kohrs (20) in 1978... Named the Mike Haynes Defensive MVP and earned the Frank Kush Captains Award at the 2013 team banquet.

SENIOR: Named Pat Tillman Pac-12 Defensive Player of the Year, Morris Trophy Award winner and AP All-American for second consecutive season... Earned All-America nods from eight different publications... Started all 14 games... Tallied 48 tackles, including 29 solo, 13.5 tackles-for-loss and 4 sacks... Added 4 pass deflections, a fumble recovery and an interception... Named to six preseason award watch lists for 2013, including the Maxwell and Walter Camp Awards... Played in the 2014 Reese's Senior Bowl game... Earned the privilege of wearing the Pat Tillman Practice Jersey, which head coach Todd Graham awards to those who embody the positive characteristics of the football program and university. JUNIOR: Became ASU's 18th Consensus All-American... Was named the Pac-12 Pat Tillman Defensive Player of the Year... Posted 23.5 tackles for loss on the season (led team and fourth-most in ASU history), 13.0 sacks (led team and fourth in ASU history) and 63 total tackles (7th on team)... Finished the season ranked second in the nation averaging 1.92 TFL per game and third in the nation with 1.08 sacks per game and also led the Pac-12 in both... His 102 yards lost on sacks placed him fourth on the school's single-season yards on sacks list... Had 5 passes defensed... 3.5 tackles for loss and 2.0 sacks earned him Kraft Fight Hunger Bowl Defensive MVP honors. SOPHOMORE: Played in 13 games with 12 starts at defensive tackle... Tallied 33 tackles, 5.5 tackles for loss, 2.5 sacks, 1 pass breakup for the season. REDSHIRT FRESHMAN: Sat out season...Earned Hard Hat player recognition for his work in ASU's offseason strength and conditioning program. FRESHMAN: Started 2 games, and appeared in all 12... Finished the season with 17 tackles (6 solo), 3 tackles for loss, 1 sack and a forced fumble... Collected at least 1 tackle in 10 games, including a stretch of 9 straight games.

PERSONAL: A graduate of Centennial High School (Corona, CA)... Ranked as the No. 33 defensive tackle in the country by Scout. com... Regarded as the top defensive tackle in the state of California by ESPN Scouts, Inc... Listed as the No. 42 defensive tackle in the nation by Rivals.com... Also labeled by Rivals.com as the No. 2 defensive tackle in the state of California and the state's No. 40 overall recruit... Played in the 2009 Offense-Defense All-American Bowl in Myrtle Beach, SC.... Totaled 101 tackles (23 solo) as a senior... Led the Huskies with 11.5 quarterback sacks... Blocked 4 punts and recovered 1 fumble... Totaled 6 or more tackles in 11 games on the year... Registered 48 tackles as a junior... Added 2.5 guarterback sacks and 1 fumble recovery... Totaled 11 tackles as a sophomore... Father, Mickey, played defensive back and punt returner for the Los Angeles Rams (1986-88, '90), the Green Bay Packers (1989) and the Buffalo Bills (1989).

		V	VIL	L SI	JTT	ON	'S I	COL	LEG	iE S	STA	TIS	STIC	S			
					Ta	ackle	s			Inter	cepti	ions		F	umble	es	Misc.
Year	Team	GP	GS	Tot	S	Α	Sk	Yds	No	Yds	Lg	TD	PD	FF	FR	Yds	TFL
2009	ASU	12	2	17	6	11	1.0	N/A	0	N/A	-	0	0	1	0	0	3.0
2011	ASU	13	12	33	19	14	2.5	N/A	0	N/A	-	0	1	0	0	0	5.5
2012	ASU	12	12	63	41	22	13.0	102	0	N/A	-	0	5	3	0	0	23.5
2013	ASU	14	14	48	29	19	4.0	N/A	1	N/A	N/A	N/A	4	0	1	N/A	13.5
Totals		51	40	161	95	66	20.5	N/A	1	N/A	N/A	N/A	10	4	1	N/A	45.5





COLLEGE CAREER: Two-time consensus first team All-American played three seasons at Arizona with 24 starts in 36 games... Set school records for all-purpose yards (5,483), rushing yards (4,329) and rushing TDs (52)... Became the 4th player in school history to rush for at least 1,000 yards in back-to-back seasons (2012-13)... Tallied 743 rushing attempts, 77 receptions for 679 yards (8.8 avg), 4 receiving touchdowns and 27 kickoff returns for 565 yards (20.9 avg).

JUNIOR: Finished the season with 1,885 yards (No. 3 nationally) on a school record 349 carries and 19 touchdowns... 1,885 yards marked his second consecutive 1,000-yard rushing season, something only three other players have done in Wildcat history... Averaged 157.1 yards per game (No. 2 nationally) and 5.4 yards per carry... Averaged 29.08 carries per game to lead the nation... Also hauled in 26 receptions for 173 yards (6.7 avg) and 1 touchdown... Eclipsed the 100-yard rushing mark for the 16th consecutive game in Arizona's Advocare V100 Bowl victory over Boston College (169 yards on 27 attempts and 2 TDs)... 16-straight 100-yard rushing games marks the longest streak in Pac-12 history and the longest for any FBS player in the last 10 seasons... 169 all-purpose yards brought his career mark to 5,483 yards and the Arizona school record, surpassing Dennis Northcutt's 5,392 yards (1996-99)... Became the school's all-time rushing leader, surpassing Trung Canidate's 3,824 yards set from 1996-99... Broke Art Luppino's school record 48 touchdowns previously set from 1953-56... 48 rushes vs. Oregon (11/23) set a new school record and were the most by any FBS player in a single game in 2013. SOPHOMORE: Started and played in 13 games at running back... Named to eight All-America teams, including Walter Camp, The Sporting News and the Associated Press, to earn consensus All-America honors from the NCAA... All-Pac-12 First-Team... College Football Performance Awards National Running Back of the Year... College Football Performance Awards National Player of the Week and Pac-12 Player of the Week for his performance in the Colorado game ... Four-time Offensive Player of the Week, selected by the Arizona coaching staff... The nation's leading rusher in yards per game (148.4) and total yards (1,929)... His 1,929 yards rank No. 5 in Pac-12 single-season history and No. 1 in school history ... Broke the Pac-12 and UA single-game rushing records with 366 yards on the ground vs. Colorado (11/10)... Carey's 24 touchdowns (23 rushing and 1 receiving) ranked No. 5 nationally and No. 1 in the Pac-12 while breaking the Arizona single-season rushing TD school record... The first Wildcat to register back-to-back 200-plus yard rushing games (366 vs. Colorado, 204 at Utah) and is just the third to have multiple 200-yard games in his career... Finished the season with 2,248 all-purpose yards, falling one yard shy of Dennis Northcutt's single-season school record of 2,249 set in 1999. FRESHMAN: Played in 11 games as a true freshman running back... Second on the club with 425 yards on 91 carries with team-best 6 scoring runs... Team's top kickoff return specialist with 26 attempts for 549 yards... Had 9 kickoff returns for 197 yards vs. Oregon (9/24), to set school records in both categories.

PERSONAL: Member of the PrepStar Dream Team, Tacoma News-Tribune Western 100, Arizona Republic All-Arizona, Arizona Republic First-Team 4A All-State, Arizona Daily Star First-Team All-Southern Arizona, Arizona Football Coaches' Association First-Team All-State Top 25, and first-team 4A-I all-state and 4A-I all-conference... MaxPreps Top-25 tailback... Rushed for 1,754 yards and 26 touchdowns as a senior... As a junior, ran the ball 224 times for 2,738 yards, 45 touchdowns, helping Canyon del Oro HS (Oro Valley, AZ) compile a 14-0 record and win the 4A-I state championship.

	KA'DEEM CAREY'S COLLEGE STATISTICS											
Year	Team	GP-GS	Rush	Yds	Avg	Lg	TD	Rec	Yds	Avg	Lg	TD
2011	Arizona	11-0	91	425	4.7	33	6	15	203	13.5	41	2
2012	Arizona	12-11	303	1,929	6.4	73	23	36	303	8.4	47	1
2013	Arizona	13-13	349	1,885	5.4	58	19	26	173	6.6	24	1
Totals		36-24	743	4,239	5.7	73	48	77	679	8.8	47	4



COLLEGE CAREER: First team all-Big Ten safety collected 200 tackles (127 solo), 0.5 sack, 4 interceptions, 22 pass deflections, 2 forced fumbles and 7.5 TFLs in four years at Minnesota... Also blocked 1 kick on special teams... Started 36-of-47 games (18 at corner, 11 at free safety and 7 at strong safety).

SENIOR: Named first team all-Big Ten by the coaches and was an honorable mention by the media... Started all 13 games, 11 at free safety and 2 at cornerback, recording 59 tackles (41 solos), which ranked fifth on the team... Made 2.5 stops behind the line of scrimmage and caused 1 fumble... Had 1 interception and deflected 6 other passes. JUNIOR: Played in all 13 games, starting 7 games at safety including the final 6 of the regular season... Sixth on the team in tackles (64), third in pass breakups (9) and also made 2 interceptions... Named Academic all-Big Ten. SOPHOMORE: Started at cornerback all 12 games... Recorded 67 tackles (46 solo)... Tallied 3.5 tackles-for-loss, forced 1 fumble, grabbed 1 interception and broke-up 5 passes. FRESHMAN: Appeared in 9 games with 4 starts, recording 10 total tackles (7 solo).

PERSONL: A 2010 graduate of Valencia High School (Valencia, CA) was a two-time All-CIF selection... Tallied 51 tackles, 8 interceptions, 2 pass break-ups and 1 sack as a senior... Also played wide receiver, registering 20 receptions for 474 yards and 7 touchdowns... Led his team to a 12-1 record in 2009... Ranked as the No. 66 cornerback in the country by Rivals.com... Listed as the No. 57 cornerback in the nation by ESPN... Ranked as the No. 166 cornerback in the nation by Scout.com... Earned a threestar ranking from Rivals and a two-star rating from Scout... Standout track and field athlete... Father, Henry Vereen, played football at UNLV, while mother, Venita, played tennis at UNLV... Brother ,Shane, was a running back at California and now plays for the New England Patriots... Communication studies major.

BROCK VEREEN'S COLLEGE STATISTICS																
Tackles Interceptions											Fumbles			Misc.		
Team	GP	GS	Tot	S	Α	Sk	Yds	No	Yds	Lg	TD	PD	FF	FR	Yds	TFL
Minnesota	9	4	10	7	3	0.0	0.0	0	0	-	0	0	0	0	0	0.0
Minnesota	12	12	67	46	21	0.0	0.0	1	0	0	0	7	1	0	0	3.5
Minnesota	13	7	64	33	31	0.5	4.0	2	28	N/A	N/A	9	0	0	0	1.5
Minnesota	13	13	59	41	18	0.0	0.0	1	0	0	0	6	1	0	0	2.5
	47	36	200	127	73	0.5	4.0	4	28	N/A	N/A	22	2	0	0	7.5
	Minnesota Minnesota Minnesota Minnesota	Team         GP           Minnesota         9           Minnesota         12           Minnesota         13           Minnesota         13	Team         GP         GS           Minnesota         9         4           Minnesota         12         12           Minnesota         13         7           Minnesota         13         13	Team         GP         GS         Tot           Minnesota         9         4         10           Minnesota         12         12         67           Minnesota         13         7         64           Minnesota         13         13         59	Team         GP         GS         Tot         S           Minnesota         9         4         10         7           Minnesota         12         12         67         46           Minnesota         13         7         64         33           Minnesota         13         13         59         41	Tauble           Team         GP         GS         Tot         S         A           Minnesota         9         4         10         7         3           Minnesota         12         12         67         46         21           Minnesota         13         7         64         33         31           Minnesota         13         13         59         41         18	Team         GP         GS         Tot         S         As         Sk           Minnesota         9         4         10         7         3         0.0           Minnesota         12         12         67         46         21         0.0           Minnesota         13         7         64         33         31         0.5           Minnesota         13         13         59         41         18         0.0	Team         GP         GS         Tot         S         A         Vds           Minnesota         12         12         67         46         21         0.0         0.0           Minnesota         13         7         64         33         31         0.5         4.0           Minnesota         13         13         59         41         18         0.0         0.0	Team         GP         GS         Tot         S         A         Sk         Vds         No           Minnesota         9         4         10         7         3         0.0         0.0         0           Minnesota         12         12         67         46         21         0.0         0.0         1           Minnesota         13         7         64         33         31         0.5         4.0         2           Minnesota         13         13         59         41         18         0.0         0.0         1	Team         GP GS Tot S A Sk Vds No Vds           Minnesota         9 4         10 7 3 0.0 0.0 0.0 0         0.0 0.0 1         0 0.0 0           Minnesota         12 12 67 46 21 0.0 0.0 0.0 1         0.0 0.0 1         0.0 0.0 0         0.0 0 <td>Team         GP         GS         Tot         S         A         SM         Yds         No         Yds         Lg           Minnesota         9         4         10         7         3         0.0         0.0         0         0         -           Minnesota         12         12         67         46         21         0.0         0.0         1         0         0           Minnesota         13         7         64         33         31         0.5         4.0         2         28         N/A           Minnesota         13         13         59         41         18         0.0         0.0         1         0         0         0</td> <td>Team         GP         GS         Tot         S         A         Sk         Yds         No         Yds         Lg         TD           Minnesota         9         4         10         7         3         0.0         0.0         0         0         -         0         0           Minnesota         12         12         67         46         21         0.0         0.0         1         0&lt;</td> <td>Team         GP         GS         Tot         S         A         Vds         Vds         Lg         TD         PD           Minnesota         12         12         67         46         21         0.0         0.0         <t< td=""><td>Tackles         Interventions         FIGURE 1.00           Team         GP         GS         Tot         S         A         Sk         Vds         No         Yds         Lg         TD         PD         FF           Minnesota         9         4         10         7         3         0.0         0.0         0         0         -         0</td><td>Team         GP         GS         Tot         S         A         SK         Vds         No         Vds         Lg         TD         PD         FF         FR           Minnesota         9         4         10         7         3         0.0         0.0         &lt;</td><td>Team         GP         GS         Tot         S         A         Sk         Yds         No         Yds         Lg         TD         PD         FF         FR         Vds         Vds         Minnesota         PD         FF         FR         Vds         Vds         No         Yds         Lg         TD         PD         FF         FR         Vds         O         <th< td=""></th<></td></t<></td>	Team         GP         GS         Tot         S         A         SM         Yds         No         Yds         Lg           Minnesota         9         4         10         7         3         0.0         0.0         0         0         -           Minnesota         12         12         67         46         21         0.0         0.0         1         0         0           Minnesota         13         7         64         33         31         0.5         4.0         2         28         N/A           Minnesota         13         13         59         41         18         0.0         0.0         1         0         0         0	Team         GP         GS         Tot         S         A         Sk         Yds         No         Yds         Lg         TD           Minnesota         9         4         10         7         3         0.0         0.0         0         0         -         0         0           Minnesota         12         12         67         46         21         0.0         0.0         1         0<	Team         GP         GS         Tot         S         A         Vds         Vds         Lg         TD         PD           Minnesota         12         12         67         46         21         0.0         0.0         0 <t< td=""><td>Tackles         Interventions         FIGURE 1.00           Team         GP         GS         Tot         S         A         Sk         Vds         No         Yds         Lg         TD         PD         FF           Minnesota         9         4         10         7         3         0.0         0.0         0         0         -         0</td><td>Team         GP         GS         Tot         S         A         SK         Vds         No         Vds         Lg         TD         PD         FF         FR           Minnesota         9         4         10         7         3         0.0         0.0         &lt;</td><td>Team         GP         GS         Tot         S         A         Sk         Yds         No         Yds         Lg         TD         PD         FF         FR         Vds         Vds         Minnesota         PD         FF         FR         Vds         Vds         No         Yds         Lg         TD         PD         FF         FR         Vds         O         <th< td=""></th<></td></t<>	Tackles         Interventions         FIGURE 1.00           Team         GP         GS         Tot         S         A         Sk         Vds         No         Yds         Lg         TD         PD         FF           Minnesota         9         4         10         7         3         0.0         0.0         0         0         -         0	Team         GP         GS         Tot         S         A         SK         Vds         No         Vds         Lg         TD         PD         FF         FR           Minnesota         9         4         10         7         3         0.0         0.0         <	Team         GP         GS         Tot         S         A         Sk         Yds         No         Yds         Lg         TD         PD         FF         FR         Vds         Vds         Minnesota         PD         FF         FR         Vds         Vds         No         Yds         Lg         TD         PD         FF         FR         Vds         O <th< td=""></th<>





COLLEGE CAREER: In two seasons with the Spartans set 25 San Jose State football records... Owns two and shares one Mountain West Conference passing records... Only San Jose State quarterback with two seasons passing for at least 4,000 yards... Signed with San José State in December 2011, after spending two seasons at Monterey Peninsula College and one at the University of Nevada... While at MPC, was named first-team all-Coast Conference quarterback twice... Led his team to a 2011 Coast Conference co-championship and a berth in the Sierra Central Credit Union Bowl... For his complete college career, started in all 45 games he played in, connecting on 996-of-1,510 throws for 12,727 yards, 101 touchdowns and 35 interceptions... Scored 8 times on the ground.

SENIOR (SJSU): Set eight San Jose State career, six season and four single-game records and two Mountain West marks during the regular season... Passed for 400 or more yards five times including a single-game career best 547 yards in a 62-52 win over Fresno State (11/29)... One-of-three players to be named Mountain West Offensive Player-of-the-Week three times during the season... Named a Manning Award Star of the Week three times after the Colorado State, Wyoming and Fresno State victories... For the Fresno State win, received National Offensive Player-of-the-Week honors from the Walter Camp National Football Foundation, CBSSports.com, College Football Performance Awards, The Kickoff, CollegeSportsMadness.com... Named ESPN.com's 5-Star Player-of-the-Week following the Fresno State game... Finished the year completing 312-of-487 tosses for 4,189 yards 33 touchdowns and 13 interceptions. JUNIOR (SJSU): Most accurate Football Bowl Subdivision (FBS) passer completing 72.5 percent of his passes... SI.com honorable mention All-American... Second-team all-WAC... Ranked 3rd in passing efficiency, 6th in passing yards, 7th in passing yards per game and 8th in touchdown passes nationally... Set a school single-game record with 38 pass completions and seven San Jose State single-season passing records... Listed as a Manning Award Star of the Week for the Colorado State (9/15) and the Louisiana Tech (11/24) wins... A Davey O'Brien Award Quarterback of the Week honorable mention for the Colorado State game... Compiled a career-high 4,193 passing yards on 327 completions (451 attempts)... Threw 33 touchdowns and 9 interceptions. SOPHOMORE (MPC): Named first-team all-Coast Conference quarterback for the second consecutive season and added Coast Conference Offensive Player of the Year honors during his sophomore campaign... Led his team to the Coast Conference co-championship and a berth in the Sierra Central Credit Union Bowl... Threw for 2,517 yards and 25 touchdowns on 189-of-292 passes, adding 4 more scores rushing. REDSHIRT FRESHMAN (MPC): In his first season at MPC, WAS named first-team All-Coast Conference... Started all 10 games, hitting on 168-of-280 attempts for 1,828 yards, 10 touchdowns and 3 interceptions... Also ran for 2 scores. FRESHMAN (NEVADA): Originally signed with Nevada after the 2008 season... No game action in 2009.

PERSONAL: At Palma High (Salinas, CA) was coached by Jeff Carnazzo... Completed 220-of-319 passes with 6 interceptions for 3.267 yards and 31 touchdowns in his final two seasons... A two-time all-league quarterback and the Tri-County League Most Valuable Offensive Player as a senior... Majored in Psychology... Younger brother, Austen, is a quarterback for San Jose State.

	DAVID FALES' COLLEGE STATISTICS											
REGULAR SEASON												
Year	Team	GP-GS	Att	Cmp	Pct	Yds	Yds/Att	TD	Int	Lg	Sk-Yds	Rating
2010	MPC	10-10	280	168	60.0	1,828	6.5	10	3	86	N/A	N/A
2011	MPC	10-10	292	189	64.7	2,517	8.6	25	10	70	N/A	N/A
2012	SJSU	13-13	451	327	72.5	4,193	9.3	33	9	78t	N/A	170.8
2013	SJSU	12-12	357	312	64.1	4,189	8.6	33	13	83t	N/A	153.3
Totals	;	45-45	1,510	996	66.0	12,727	8.4	101	35	86	N/A	N/A





COLLEGE CAREER: Appeared in 54 games for Cincinnati (2009-12) and Miami (2013)... Had 234 punts for 10.168 yards (43.5 avg) with 78 punts downed inside the opponent's 20 yard line... Set Miami's single-season record for yards-per-punt average (47.1)... Was named to various all-ACC teams following the 2013 season... Was also named the Hurricane's Special Teams MVP.

GRADUATE (Miami): Played in all 13 games, handling kickoff and punting duties... Also holder for field goal and point-after attempts... Set Miami single-season record with 47.1 yards-per-punt average... Booted 53 punts for 2,498 yards... 23 kicks of 50+ yards... Second-team All-America by USA TODAY Sports and third-team All-America by Athlon Sports... First-team All-ACC selection by ACSMA, league's head coaches and Athlon Sports... Forced fumble on opening kickoff at Pitt - career-first takeaway - en route to being named ACC Specialist of the Week... Named Special Teams MVP at end-of-season team awards show. SENIOR (Cincinnati): Second-team all-BIG EAST selection... Named BIG EAST Special Teams Player-of-the-Week vs. Virginia Tech (9/29)... Competed in 13 games, punting 59 times for 2,467 yards (41.8 avg) with 23 punts downed inside the opponent's 20. JUNIOR (Cincinnati): First-team All-BIG EAST selection... Starting punter finished year with 63 punts totaling 2,760 yards, 61 kickoffs for 3,915 yards and 1 tackle... Had 43.8-yard average per punt along with 8 touchbacks, 9 fair catches, 26 landing inside 20, 17 kicks over 50 yards, and longest going for 76 yards... Had 64.2-yard per kickoff average, with 7 touchbacks and only 2 going out of bounds. SOPHOMORE (Cincinnati): Named starting punter entering 2010 season... Dropped 16 punts inside the opponent's 20 on 52 attempts for 2,178 yards (41.9 avg)... Competed in all 12 contests. FRESHMAN (Cincinnati): Played in three games at punter before being sidelined with injury... Had 7 punts, 2 of which were downed in the opponent's 20... Punted for 265 yards for a 37.9 avg.

PERSONAL: Three-year letterwinner at both football and track and field at Palm Beach Central HS (Wellington, FL)... Averaged 45 yards on punts and had 95-percent touchback rate of kickoffs... Earned first-team all-state and all-district honors as a senior... Co-winner of 2008 Lou Groza Award for top kicker in Palm Beach County... Played in 2009 Outback All-Star Game... Made 7 field goals as senior, including long of 52 yards.

	PAT O'DONNELL'S COLLEGE STATISTICS												
REGUL	REGULAR SEASON												
Year	Team	GP	Punts	Yds	Avg	Opp Ret	Yds	Net	TB	In-20	Lg	Blk	
2009	Cincinnati	3	7	265	37.9	4	23	34.6	0	2	50	0	
2010	Cincinnati	12	52	2,178	41.9	17	81	38.4	5	16	61	2	
2011	Cincinnati	13	63	2,760	43.8	21	144	39.0	8	26	76	1	
2012	Cincinnati	13	59	2,467	41.8	26	196	36.5	6	23	65	1	
2013	Miami	13	53	2,498	47.1	16	196	40.0	9	11	71	1	
Totals		54	234	10,168	43.5	84	640	38.3	28	78	76	5	





COLLEGE CAREER: First-team all-Mountain West tackle concluded his career having started 39-consecutive games for Boise State, including each of the last 26 at left tackle... Saw action in 49 games, accounting for 39 touchdown saving blocks and 245 knockdowns.

SENIOR: Named first-team All-Mountain West... Started each of the Broncos 13 games at left tackle during his final collegiate campaign... Contributed to an offense that ranked 15th-nationally in red zone offense (.897), 15th in first downs (327), 19th in scoring offense (37.5), 20th in total offense (476.0), 27th in passing offense (277.7) and 33rd in rushing offense (198.3)... Blocked a field goal attempt against Utah State (Oct. 12), the first Bronco offensive lineman to block a kick since 2008. JUNIOR: Started each of the Broncos 13 games at left tackle... Named second-team all-Mountain West... Part of an offensive line unit that ranked sixth nationally in sacks allowed (0.77 per game)... Had a solo tackle against Wyoming (0ct. 27)... Named Boise State's Most Outstanding Offensive Lineman. SOPHOMORE: Started all 13 games for the Broncos at right tackle, one of only two players to start every game along the offensive line (Nate Potter)... Part of an offensive line unit that helped the Broncos finish the season ranked first-nationally in sacks allowed (0.62 per game)... Boise State also finished ranked fifth nationally in scoring offense (44.23), ninth in total offense (481.31), 11th in passing offense (309.38) and 40th in rushing offense (171.92). REDSHIRT FRESHMAN: Reserve offensive lineman made 10 appearances during his debut campaign with the Broncos... Also saw action at tight end due to injuries. FRESHMAN: Redshirt season.

PERSONAL: Played football and basketball, earning three varsity letters in each sport at San Leandro HS (San Leandro, CA)... Named first-team all-conference as an offensive tackle and second-team all-conference as a defensive end as a senior... Earned honorable mention all-conference honors on offense as a junior... Also named first-team All-Metro, first-team all-East Bay and was selected to the "Cream of the Crop" Bay Area, which includes the top 22 players in the region.

### CHARLES LENO'S COLLEGE STATISTICS

GAMES PLAYED-STARTED - 49-39: 2013 (13-13); 2012 (13-13); 2011 (13-13); 2010 (10-0)







The tight end turned offensive tackle was nominated for the Brian Bulsworth Award given to a former NCAA walk-on who has made the most of his opportunity his senior year... Started 25-of-40 games (10 starts at T and 15 starts at TE)... Tallied 19 receptions for 161 yards (8.5 avg) and 4 touchdowns... Started 10-of-11 games at LT as a senior... Started all 11 games at TE as a junior...

One of just seven Owls to start every game... Also served as the snapper for the punt and field goal units... Finished the season second in receiving with 17 catches for 137 yards a 4 TDs... As a sophomore, played in all 13 games with 4 starts... Also served as the snapper for the punt and field goal units... Played in 5 games mostly on the field goal unit his freshman season... Redshirted as a true freshman... Was twice named to the Athletic Director's Honor Roll (2013 & 2010)... 2012 BIG EAST All-Academic Team honoree... Recipient of 2010 Gavin White Local 215 Award, presented to the most improved non-scholarship player at the conclusion of spring drills... Was a three-year letterwinner for Coach Todd Mealy at Penn Manor HS... Played WR, TE and DE while also serving as the long snapper... Two-time All-Lancaster/Lebanon League honoree... Earned first-team honors at DE and second-team accolades at TE... As a senior, had 20 receptions for 241 yards and a TD as Penn Manor went 9-3... Finished his career with 48 receptions for 700 yards and 4 TDs... Defensively, had 118 solo tackles and 15 sacks, including 68 tackles and 13 sacks his senior season... Participated in the Tri-County All-Star Game... Had 4 receptions for 90 yards and 2 TDs... Participated in the 2009 PSFCA East-West All-Star Game... Also a three-year letterwinner in basketball... 2009 first-team All-Star... 2009 Scholar Athlete... Selected Penn Manor's 2009 Male Athlete of the Year.





Started 12-of-30 career games at the LT and LG positions... Started all 12 games during his senior campaign... Made 7 starts at left tackle and 5 at left guard... Did not participate in football during the 2012 season... Provided depth at offensive tackle as a sophomore... Appeared in 5 of the final 7 regular-season games... Saw action in all 13 games as a redshirt freshman, earning his

first varsity letter... Redshirted in his first season on campus... Was honorable-mention all-state as a defensive lineman his senior year at Maud High School... Received District 17-A Most Valuable Player honors... Was a first-team all-district selection at running back and defensive end... Rushed for 617 yards and 11 touchdowns while adding seven 2-point conversions... Totaled 40 tackles, including 12 for loss, with 9 quarterback hurries... Helped lead Maud to a No. 1 state ranking... Chosen to the 2009 All-American Bowl... Also lettered in basketball and track and field.







Finished his 4-year college career at Louisville playing in 49 games with 30 starts... Owns 101 tackles (56 solo), 3 sacks, 9 TFLs, 2 fumble recoveries and 2 pass deflections... Competed in all 13 games as a senior, accounting for a career-high 43 tackles (25 solo)... Added 1 sack, 5 TFLs and 2 fumble recoveries... Appeared in 13 games, making 9 starts as a junior... Registered 28

tackles and a pair of sacks... As a sophomore, appeared in 12 games, making 8 starts... Totaled 16 tackles and had 1.5 tackles for loss... Played in 11 games at defensive tackle as a true freshman... Recorded 14 total tackles from defensive tackle position... Played for Jason Hiser at Pleasure Ridge Park High School in Louisville... Three-year starter and team captain on the PRP squad... Selected as PRP's Most Valuable Player in 2009... Named the team's best offensive lineman in 2009 and the squad's top defensive lineman in 2008... Recorded 65 tackles and 16 sacks as a senior, including 30 solo tackles... Registered 50 tackles and 16 sacks during his junior season.





Set school record by playing in 54 games, never missing a game in four-year career... Started 33 games... Recorded starts at left tackle, left quard, center and fullback... His four seasons rank as top four for total offense in school history: 2011 (6,578 yards), 2013 (6,251), 2010 (5,787) and 2012 (5,506)... As a senior, earned fourth letter, starting all 13 games en route to being named

third-team All-America (Associated Press), first-team All-Big Ten (coaches), second-team All-Big Ten (media)... Started at left guard in all 13 games... Anchored offensive line that paved way for single-season school records in total offense (480.8 yards per game), rushing yards (3,689) and average yards per rushing attempt (6.62)... Was named to the preseason Outland Trophy and Lombardi Award watch lists... Earned third letter and was named Second-team All-Big Ten (coaches), honorable mention All-Big Ten (media), and Academic All-Big Ten following his junior campaign... Started all 14 games, with 11 starts at left guard, including first 7 games and final 5 games... Earned second letter and was featured on the Academic All-Big Ten team as a sophomore... Played in all 14 games with 4 starts... Earned first letter as a redshirt freshman... Played in all 13 games with 2 starts... Redshirted as a true freshman... Was named UW's offensive scout team player of the week for the Michigan State game... Ranked as the No. 38 OG in the nation and the third-best player in the state by Rivals.com out of Middleton High School... Rated as the No. 34 player in the Midwest by SuperPrep... First-team all-state (A.P. and WFCA) as a senior... Wisconsin State Journal Player of the Year... First-team all-area, all-region and all-conference...Tteam captain... 150 pancakes and only allowed 2 sacks...Honorable-mention all-area as a junior... First-team all-region and all-conference... 87 pancakes and didn't allow a sack as a junior... Honorable mention all-conference as a sophomore... 38 pancakes and didn't allow a sack... Three-year letterwinner.







Started 40-of-54 games at FSU, accounting for 225 tackles, 8 sacks, 17 TFLs, 2 forced fumbles, 1 fumble recovery and 1 pass deflection... Moved to strong-side LB position in the latter half of his senior season... Move led to career-best 8.0 TFLs to go along with 2 sacks... Led the team with 6 quarterback hurries, twice as many as any other Seminole... Had 56 tackles... Was tied for

fourth on the team in TFLs (8.0) and tied for fourth in sacks (2.0)... Contributed to the nation's top-ranked scoring defense (12.1 ppg) and third-ranked total defense (281.4 ypg)... Started all 14 games at weakside linebacker his junior season... Led the team in tackles with 95 stops, which were seventh overall in the ACC... Accounted for the Seminoles' only defensive score of the season in a road win at USF... Helped Florida State's defense lead the nation in yards allowed per play (3.86) and rank second nationally in total defense (254.14 ypg)... As a sophomore, was named a starter at strong-side linebacker who finished second on the team in tackles (56) after starting all 13 games... Also had 6 tackles for loss, 3 sacks and a team-high 2 forced fumbles on the season... Was voted one of three Mr. Versatiles at the FSU annual awards banquet... True freshman who saw action in all 14 games on special teams and some spot duty at linebacker... Registered 18 tackles (11 solo, seven assisted) and tallied 3 sacks and 3 tackles for loss... Also had a pass break up and a fumble recovery... Recipient of the Devaughn Darling Award, given to the top freshman on the defense... FSU legacy player whose father Willie Jones, Sr. starred for the 'Noles at defensive end, a position also played by his brother Willie Jones, Jr... Carried a five-star rating by Rivals... Rivals ranked the Lake Howell star as the No. 2 outside linebacker in the country, the No. 2 prospect in Florida and the 20th-best player nationally... Scout.com listed him as a four-star prospect and the No. 5-rated outside linebacker in the country...ESPN ranked Jones as No. 2 outside linebacker and No. 27 prospect overall... SuperPrep All-America 290 had him listed as the No. 2 outside linebacker in the nation and No. 2 player in the state, bestowing the honor of SuperPrep Dixie Defensive Player of the Year... Checked in at No. 20 on Sporting News' Top 100 list of players nationally... Rolled up 126 tackles, including 12 for losses and 4 sacks as a senior... Had 160 stops as a junior and finished three-year Lake Howell career with 326 tackles... No. 1 outside linebacker on Florida Super 75 by the Times-Union... Rated No. 7 player overall on Bill Buchalter's Florida 100 and No. 2 linebacker... Participated in the Under Armour All-Star Game.





Finished his career at USF ranking second all-time at USF in tackles with 337 (213 solo)... Also ranked second in forced fumbles (6), seventh in sacks (15) and 10th in tackles for loss (32.5) on career charts... Played in 49 career games and finished second all-time at USF with 48 career starts... Added 7 pass break ups, 4 fumble recoveries, 2 interceptions and 2 blocks... As a senior,

earned second-team American Athletic all-Conference honors... Named USF Team MVP... Team captain... Led USF with a careerbest 98 tackles, 42 more than the next closest Bull... Led the AAC and ranked 10th in the FBS forcing 4 fumbles and was second in the AAC and 9th in the FBS recovering three fumbles... Started all 12 games... Opened the season on the Bednarik and Butkus Award watch lists... Competed in the East-West Shrine Game... Started all 12 games at linebacker as a junior... Started the first 6 games at weakside linebacker before moving to middle linebacker for the final 6 games... Was a 2012 Lombardi Award watch list member... Posted 76 tackles, 3.5 sacks, 7.5 TFL, 2 pressures and 2 PBUs... Also blocked 2 kicks... As a sophomore, started all 12 games at linebacker... A second-team all-BIG EAST selection by Phil Steele... Led USF with 94 tackles... Also led USF with 7 sacks and 13 TFLs to go along with a pressure, an INT, 2 PBUs, 2 forced fumbles and a fumble recovery... Seven sacks ranked



6th in the BIG EAST... Appeared in all 13 games as a redshirt freshman... Started 12... Named Freshman All-American by Rivals. com... Finished second on the team with 69 tackles to go along with 2.5 sacks and 6.5 TFLs... Redshirted as a true freshman... Attended Cedar Shoals HS (Athens. GA)... Played on both sides of the ball as a running back and linebacker... Finished his senior season with 46 tackles, 9 TFLs, 4 sacks and 5 forced fumbles... Named to the 2008 Georgia all-Star team and the all-Northeast Georgia team... Garnered Defensive Player of the Year honors in Region 8-AAAA... Rushed for 631 yards and 6 TDs on 88 carries as a junior... Also had 118 total tackles, 18 TFLs, 12 sacks and 18 quarterback hurries in 10 games.





In three seasons at Boston College, played in 21 games, tallying 36 stops (26 solo), 1 interception, 4 pass deflections and 2 forced fumbles... Competed in 11 games in his sophomore campaign... Recorded 21 tackles (15 solo)... Added 1 forced fumbled and 1 PBU... Did not play his true sophomore year due to injury... Was granted a redshirt... As a true freshman, played in 10 games,

making 2 starts... Tallied 15 tackles on the season (11 solo)... Recorded 3 pass break-ups and an interception... Selected to the 2010 Massachusetts High School Coaches Association Super 26 All-State Team out of Brockton HS (Brockton, MA) ... Earned Boston Globe and Boston Herald All-Scholastic honors as a senior defensive... Earned team MVP honors ... Invited to participate in the Offense-Defense All-America Bowl ... Also lined up at wide receiver for the Boxers... Was a two-time Brockton Enterprise All-Scholastic choice... Made 60 tackles and 5 interceptions as a senior... Also had 30 receptions for 650 yards and 5 touchdowns in 2010... Completed his high school career with 12 interceptions... Set the school record for longest offensive play from scrimmage, a 98-yard reception in 2010... Also competed for the school's basketball and track teams.





In two seasons as a starter, led NIU to a 24-4 record with three wins over BCS teams... Leaves NIU with three single game, 16 single season and 6 career records... Set five NCAA FBS records for quarterback rushing... Accounted for 100 total touchdowns (51 passing, 48 rushing, 1 receiving) and averaged 7.1 yards per play for his career... Ranks second on the NIU career total of-

fense list, is the Huskies' No. 3 all-time rusher and is in the Top 10 in 24 career categories... Gained 4,344 yards on 662 rushing attempts (6.6 avg) and 48 touchdowns... A finalist for the Heisman Trophy as a senior... Placed third in the final vote to record the best finish in history by a player from the Mid-American Conference... Selected as one of five finalists for the Walter Camp Player of the Year Award... Finalist for the AT&T All-America Player of the Year honor... First team All-American at the all-purpose position by the Associated Press, Phil Steele and Lindy's... Earned second-team All-America honors from USA Today and CBSSports.com and was honorable mention by Sl.com... Won the Vern Smith Leadership Award, presented to the MAC's top player as voted by league coaches, for the second consecutive season... Also named the league's Offensive Player of the Year for the second time and was the first team all-MAC quarterback... Top five finalist for the Johnny Unitas Golden Arm Award and the 2013 Senior CLASS Award, which recognized seniors who excel in citizenship, leadership and the classroom as well as on the field... One of 10 finalists for the Manning Quarterback Award... Was a semifinalist for the Davey O'Brien National Quarterback Award... Accounted for 343.7 yards of offense per game and was responsible for 48 touchdowns, including 1 receiving... Averaged 137.1 rushing yards per game and his 1,920 rushing yards ranked second in the country and broke his own NCAA record for QB rushing... Set the school record for pass completions in a season with 253 and for points, touchdowns, rushing TDs and touchdowns responsible for... Named MAC West Offensive Player of the Week for a record eighth time and was a Manning Award



Star of the Week after breaking the NCAA and NIU record for most rushing yards in a game by an FBS quarterback with 321 vs. Western Michigan... In first year as a starter his junior season, broke four NCAA, two MAC and 14 NIU records en route to earning All-America honors as an all-purpose player from the Associated Press and Phil Steele's Magazine and as a quarterback from CBSSports.com and SI.com... Led Northern Illinois to the first BCS berth ever earned by a Mid-American Conference team... Won the Vern Smith Leadership Award as MAC MVP... Consensus first team All-MAC selection... Ranked second in the nation in total offense yards (4,953) and fourth in rushing yards (1,815)... Became the first player in NCAA Football Bowl Subdivision (FBS) history to run for more than 1,500 yards and pass for more than 3,000 (3,138) in a season... Set NCAA FBS records for rushing yards (1,815) and 100-yard rushing games (12) by a quarterback... Led the nation in 100-yard rushing games, three more than any other player in the country, and had a school-record 11 consecutive 100-yard days... Averaged 353.8 yards of total offense per game to rank fourth in the country, and tied for third in points responsible for with 264... Led the MAC in 10 offensive categories, including rushing yards, rushing average and passing efficiency... Set nearly every Northern Illinois single season total offense record... Responsible for 44 touchdowns with 25 passing and 19 rushing to set the NIU record and rank third in the league all-time... Averaged 57.5 yards on two punts on the season... As a sophomore, saw action in 13 games as a backup guarterback... Finished fourth on the team in rushing with 246 yards on 45 carries to average 5.5 yards per rush... Scored 3 rushing touchdowns... Completed 15-of-20 passes for 166 yards and 1 touchdown on the year... Saw action in 9 games as a redshirt freshman... Averaged 40.2 rushing yards a game with 362 yards on 31 carries to rank fourth on the team... Scored 3 rushing TDs and threw for 1... Recorded the longest run (90-yards) by any Huskie player since 1993, the longest ever by an NIU quarterback and the fourth-longest in school history... Completed 4-of-6 passes for 13 yards on the year... Redshirted as a true freshman... Team captain of USA Football's 2009 gold medal winning Junior National Team... Played safety and made 7 tackles and recovered 1 fumble in three games... Named to the Chicago Sun-Times All-Area first team and the Chicago Tribune All-State honorable mention team... Lawless Award recipient, which honors the top senior in the Chicago Catholic League... Team captain was named the Northwest Indiana Times Offensive Player of the Year after throwing for 1,221 yards on 75-of-125 passing with 16 touchdowns and rushing for 848 yards on 141 carries (a 6.0 average) with 15 touchdowns... Earned all-conference honors twice while leading his team to two Class 8A semifinal appearances... Threw for 1,120 passing yards on 69-of-135 attempts... Totaled 486 rushing yards on 94 carries as a junior... Scored 24 total touchdowns (15 passing, nine rushing) while helping his team to a 12-1 record in 2007... Also earned all-conference and all-area honors that year.





Started 18-of-34 games during his four year career at Rutgers (2010-13)... Collected 81 tackles (36 solo) - including 16 TFLs and 8.5 sacks... Added 1 forced fumble and 1 pass deflection... Played in 11 games with 1 start as a senior... Made 23 tackles with 2 sacks on the season... Had streak of 21 consecutive games played and 11 starts broken due to injury at season opener vs.

Fresno State (8/29)... Selected a team captain by his teammates... Joined Jamal Merrell as the first set of brothers to serve as team captains for Rutgers since 1893 (Gabe and George Ludlow)... Tabbed as a Athlon and Sl.com Preseason American Athletic All-Conference First Team member and a Phil Steele Preseason Second Team All-American Athletic Conference defensive end... As a sophomore, appeared in all 13 games with 11 starts... Second on the team with 5.5 sacks and third with 10.5 tackles for loss... Totaled 40 tackles and 1 forced fumble... Started the last 6 games of his sophomore season... Recorded 18 tackles, including 2.5 tackles-for-loss and 1.0 sack... Made collegiate debut against Norfolk State (9/2) in lone appearance of the season... Redshirted as a true freshman... Four-year letter winner for head coach Frank Moffett at Hodgson Vo-Tech High School (Newark, DE) ... Started all four years at defensive end and tight end... First team all-state selection at tight end and defensive end as a junior... First team all-state defensive end and second team tight end selection as a senior... Delaware Defensive Lineman of the Year as a junior... 73 tackles, 25 for loss and 11 sacks as a senior... Also caught 22 passes for 315 yards and 6 touchdowns... Rated as the No. 15 defensive end nationally by ESPN.com... No. 2 prospect in Delaware by Rivals.com... 98 tackles and 17 sacks as a junior... School record holder with 38 career sacks at the time of graduation... Finished standout career with over 300 tackles, including more than 100 TFLs.







Started 8-of-52 regular season games in four seasons at Wisconsin... Totaled 89 tackles including 6 TFLs and 2 sacks... Tacked on 2 forced fumbles, 1 fumble recovery, 1 interception and 4 pass deflections... Earned fourth letter, playing in 12 games with 9 starts - including the Capital One Bowl - as a senior... Set career-highs in almost every statistical category, tallying

39 tackles (21 solo), 4.5 TFLs, 2 sacks and 1 pass deflection... Earned third letter as a junior... Collected 15 tackles (10 solo), 1 interception and I pass deflection... As a sophomore, earned second letter... Played in all 14 games, mostly on special teams... Tallied 29 tackles (15 solo), 1.5 TFLs, a career-high 2 forced fumbles and 1 fumble recovery... Earned first letter as a redshirt freshman... Played in 12 games, totaling 6 tackles (4 solo) and 2 pass deflections... Redshirted as a true freshman... Named All-Broward Defensive Player of the Year by the Miami Herald out of St. Thomas Aquinas HS (Ft. Lauderdale, FL)... All-state and all-county selection as his team won 2008 state and national championships... Team captain... 77 tackles, 7.5 TFLs, 1.5 QB sacks, 2 forced fumbles, 1 fumble recovery and 2 interceptions as a senior... All-state and all-county selection and helped team to state title as a junior... 67 tackles, 16 TFLs, seven QB sacks, 3 forced fumbles, 2 fumble recoveries and an interception... Four-year letter winner in football and baseball... Honor Roll all four years.





A four-year letterman who was a two-year starter at the "boundary" end position... Appeared in 3 post-season bowl games during a career that spans 43 games and 27 starts... Recorded multiple tackles in 27 contests Credited with 102 tackles (41 solo)... Tallied 5.5 sacks (-27 yards) and 13.0 TFLs (-45 yards)... Forced a fumble, recovered a pair, had 1 batted pass and 6 quarterback

hurries... As a senior, started all 13 games at end... Earned All-Conference USA honors (second-team) after tallying 29 tackles (10 solo)... Fourth on the team with 4.5 sacks for -23 yards... A 2013 Preseason All-Conference USA selection by Phil Steele's College Football Preview Magazine (third team)... Was named an All-Conference USA selection (honorable mention) for play during junior season... Opened 12-of-13 contests at defensive end after a beginning the South Carolina game at nose tackle ... Booked 36 tackles (17 solo) with 4.5 TLFs (-9 vards)... Named team's "Defensive Lineman-of-the-Year" during program's annual awards banquet... Played a full season following late activation as a true freshman... Tallied 26 tackles (eight solo), including 1.5 hits for lost yardage and one sack... Also credited with one quarterback hurry... Played in 5 games after having redshirt removed prior to Navy game due to numerous injuries along the defensive line as a freshman... Was a four-year starter who was a three-time all-region selection out of Marlboro County HS (Bennettsville, SC)... Was credited with 90 tackles and 10 sacks as a senior... Helped Marlboro County and head coach Dean Boyd to a 13-1 record, falling just one game short of reaching the state (AAA) title game... Selected to play in the 2009 South Carolina North-South All-Star Game... Named to the High School Sports Report AAA All-State Team in 2009... Rated by scout.com as the 34th-best prospect in South Carolina... Made 112 tackles, 20 tackles for a lost yardage, 10 sacks and 1 interception during junior season, in which the Bulldogs fell in the state... Finished second in the Armed Forces Classic (weightlifting event) in his age division.







Closed out his collegiate career at Louisville rushing for 1,409 yards on 289 carries (4.9 avg)... Tallied 36 receptions for 359 yards... Scored 19 total touchdowns (18 rushing, 1 receiving)... Also spent time as a kick returner, recording 22 returns for 513 yards (23.3)... Set a career-high in

rushing attempts as a senior with 141... Rushed for 677 yards and 6 touchdowns... Added another 178 yards on 18 receptions... Scored his first receiving touchdown of his career... Returned 7 kickoffs for 166 yards... As a junior, played in 10 games before being sidelined for the season with a knee injury... Finished second on the team with 705 yards rushing... Led the team with 11 touchdowns... Had a career-best four rushing touchdowns versus Pittsburgh, becoming program's first running back to rush for four touchdowns in a game since Michael Bush... Caught 18 passes out of the backfield for 181 yards... Appeared in all 13 games as a sophomore... Rushed 12 times for 27 yards and a touchdown... Returned 8 kickoffs for 210 yards... Blocked a punt at Kentucky... Appeared in 10 games on special teams as a true freshman... Played for Jon Starr at Chattooga HS (Summerville, GA)... Two-star prospect by Scout.com... Scored 15 touchdowns as a senior... Rushed for 918 yards as a senior... Selected first-team All-State by the Associated Press as a return specialist... Won the state championship in the 100-meter run as a sophomore.





INTs - including 2 for TDs - 14 PBUs, 55 tackles, 1 TFL and 1 FF... As a junior, totaled a career-high 28.5 tackles, 5 PBUs and 1 INT in 11 games... Appeared in 9 contests during his sophomore campaign... Intercepted a career-high 3 passes, 2 of which he returned for TDs... Also set a career

high in PBUs (8), while accumulating 20.5 tackles, 1 TFL and 1 FF... Did not play in 2011... As a freshman, played in 5 games collecting 1 INT, 6 tackles and 1 PBU... Attended Trotwood-Madison High School in Trotwood, Ohio.





# Ht: 5-8 College: North Texas Age: 23

Acquired: Undrafted free agent in 2014



Played in 38 career games (25 for North Texas, 13 for Oklahoma), tallying 153 tackles, 11 TFLs, 1 sack, 10 pass deflections, 4 forced fumbles and 3 fumble recoveries... As a senior was named to the 2013 conference USA All-Conference First Team at defensive back... Named first-team all-conference by C-USA... Led NT with 5 interceptions and 8 PBU's... Tied for fourth in C-USA in

interceptions and seventh in PBU's... Finished third on the team in tackles with a career-high 90... Had 4.5 tackles for loss and 2 forced fumbles... Led NT with 3 blocked kicks on the year, 2 punts and 1 field goal... Started all 12 games and finished with 63 tackles and 6.5 tackles for a loss as a junior... Had 2 interceptions, 2 forced fumbles and 2 fumble recoveries... Sat out after transferring from Oklahoma in 2011... Made a member of the special teams as a freshman... Ranked nationally as the #174 best player coming out of Mesquite HS (Mesquite, TX) according to Rivals.com... Ranked No. 20 cornerback (Rivals.com), No. 20 overall player (Rivals.com), No. 25 cornerback (Scout.com), and No. 35 overall in southwest (SuperPrep)... Awarded 2008 second team all-class, all-star "Super Team' compiled by Texas Football Magazine... Unanimously voted first team all-district selection... Selected to participate in the Hawaii vs. Mainland All-American bowl game... Had 61 catches for 790 yards and five touchdowns in 2008... Had 60 total tackles, 40 solos, 14 pass breakups and seven sacks in 2007.

# AIR MILES

Planning to follow the Bears on the road? The following is a list of the round-trip air miles between Chicago's O'Hare Airport and the cities they will visit during the 2014 season:

Seattle Seahawks3,516
Cleveland Browns618
San Francisco 49ers 3,750
New York Jets1,438
Carolina Panthers (Charlotte)1,110
Atlanta Falcons
New England Patriots (Providence)1,688
Green Bay Packers208
Detroit Lions494
Minnesota Vikings (Minneapolis)708

2014 total14,692	
2013 total10,880	
2012 total14,258	
2011 total 20,118	
2010 total12,581	
2009 total14,324	
2008 total10,664	
2007 total16,802	
2006 total13,790	
2005 total9,356	
2004 total10,226	
2003 total16,890	
2002 total*12,763	
2001 total9,314	
2000 total12,560	
1999 total13,796	
1998 total12,140	
1997 total21,482	
1996 total11,862	

Totals include pre-season; the 1997 total includes the pre-season game in Dublin, Ireland. Dublin is 8,466 round-trip air miles from O'Hare. The 2011 total includes the regular season game in London, England. London is 7,900 round-trip air miles from O'Hare.

\*2002 total includes nine flights to Champaign for home games.



# FIRST YEAR PLAYERS\* (8)

No	Name	Pos	Ht	Wt	Age	Exp	College	Acq
11	Bellamy, Josh	WR	6-0	206	25	1	Louisville	WC-14 (WAS)
48	Hartson, Brandon	LS	6-2	238	24	1	Houston	UnFA-13
30	Hurst, Demontre	CB	5-10	183	23	1	Oklahoma	UnFA-13
79	Long, Joe	T	6-5	304	24	1	Wayne State	PS-13 (PIT)
72	Robertson, Tracy	DE	6-4	300	24	1	Baylor	WFA-13 (MIA)
81	Toliver, Terrence	WR	6-5	204	26	1	LSU	WFA-12 (DET)
1	Way, Tress	Р	6-1	215	24	1	Oklahoma	UnFA-13
82	Williams, Chris	WR	5-8	175	26	1	New Mexico State	PS-13 (NO)

# ROOKIES (24)

			11	COKI	.LJ (	ヒマノ		
No	Name	Pos	Ht	Wt	Age	Exp	College	Acq
73	Booth, Cody	T	6-4	292	23	R	Temple	UnFA-14
25	Carey, Ka'Deem	RB	5-10	207	21	R	Arizona	D4a-14
52	Dunbar, James	G	6-5	311	23	R	TCU	UnFA-14
79	Dunn, Brandon	DT	6-2	300	21	R	Louisville	UnFA-14
12	Fales, David	QB	6-1	228	23	R	San Jose State	D6a-14
95	Ferguson, Ego	DT	6-2	315	22	R	LSU	D2-14
23	Fuller, Kyle	CB	5-11	190	22	R	Virginia Tech	D1-14
53	Groy, Ryan	G	6-5	320	23	R	Wisconsin	UnFA-14
96	Jones, Christian	LB	6-3	240	23	R	Florida State	UnFA-14
60	Lattimore, DeDe	LB	6-1	237	23	R	South Florida	UnFA-14
72	Leno, Jr., Charles	T	6-3	302	22	R	Boise State	D7-14
39	Louis-Jean, Al	CB	6-1	187	20	R	Boston College	UnFA-14
36	Lynch, Jordan	RB	6-0	220	23	R	Northern Illinois	UnFA-14
70	Merrell, Jamil	DE	6-4	252	24	R	Rutgers	UnFA-14
16	O'Donnell, Patrick	Р	6-4	220	23	R	Miami (Fla.)	D6b-14
49	O'Neill, Conor	LB	6-0	230	26	R	Wisconsin	UnFA-14
70	Ola, Michael	T/G	6-4	312	23	R	Hampton	WC-14 (MIA)
71	Pegues, Lee	DT	6-2	291	22	R	East Carolina	UnFA-14
35	Perry, Senorise	RB	6-0	187	22	R	Louisville	UnFA-14
36	Purdy, Derricus	CB	6-0	190	24	R	Texas Southern	UnFA-14
46	Rempel, Chad	LS	6-2	229	32	R	Saskatchewan	UnFA-14
93	Sutton, Will	DT	6-0	303	22	R	Arizona State	D3-14
35	Trice, Marcus	S	5-8	193	23	R	North Texas	UnFA-14
45	Vereen, Brock	S	5-11	199	21	R	Minnesota	D4b-14

<sup>\*</sup> First year designation is for players who have previously been in a professional football league in either training camp, regular season, or post-season; but were not on the active roster (or IR) for at least six games.

# **BEARS PRONUNCIATION GUIDE**

Eben Britton (EBB-un) Chris Conte (CON-tee)

Shaun Draughn (DRAWN)

Armanti Edwards (are-MAUN-tee)

Tony Fiammetta (Fee-ah-met-uh)

Matt Forte (four-tay)

Isaiah Frey (Fry)

Robbie Gould (GOLD)

Demontre Hurst (DUH-mon-tray)

Alshon Jeffery (AL-shon)

Al Louis-Jean (LEWIS-Jean)

Jason Mastrud (MASS-trood)

Sherrick McManis (SHARE-rick mick-MAN-us)

Stephen Paea (pie-yah)

Lee Pegues (puh-GEESE)

Senorise Perry (suh-nor-iss)

Marquess Wilson (mar-keese)

COACHES

Sean Desai (d-sigh)



No	Name	Pos	Ht	Wt	Age	Exp	College	Acq
69	Allen, Jared	DE	6-6	270	32	11	Idaho State	UFA-14 (MIN)
91	Bass, David	DE	6-4	256	23	2	Missouri Western St.	WC-13 (OAK)
83	Bennett, Martellus	TE	6-6	265	27	7	Texas A&M	UFA-13 (NYG)
60	Boggs, Taylor	G/C	6-3	285	27	3	Humboldt State	WFA-13 (NYJ)
57	Bostic, Jonathan	LB	6-1	245	23	2	Florida	D2-13
55	Briggs, Lance	LB	6-1	244	33	12	Arizona	D3-03
62	Britton, Eben	G/T	6-6	308	26	6	Arizona	UFA-13 (JAX)
78	Brown, James	T/G	6-4	306	25	3	Troy	UnFA-12
74	Bushrod, Jermon	T	6-5	320	29	8	Towson	UFA-13 (NO)
8	Clausen, Jimmy	QB	6-2	210	26	5	Notre Dame	UFA-14 (CAR)
98	Collins, Nate	DT	6-2	296	26	5	Virginia	UFA-12 (JAX)
47	Conte, Chris	S	6-2	203	25	4	California	D3-11
6	Cutler, Jay	QB	6-3	220	31	9	Vanderbilt	TR-09 (DEN)
64	de la Puente, Brian	C	6-3	306	29	5	California	UFA-14 (NO)
38	Draughn, Shaun	RB	6-0	205	26	2	North Carolina	WFA-14 (IND)
80	Edwards, Armanti	WR/KR	5-11	190	26	5	Appalachian State	WFA-14 (CLE)
43	Fiammetta, Tony	FB	6-0	250	27	5	Syracuse	WFA-13 (NE)
32	Ford, Michael	RB	5-10	216	24	2	LSU	UnFA-13
22	Forté, Matt	RB	6-2	218	28	7	Tulane	D2-08
53	Franklin, Jerry	LB	6-1	245	26	2	Arkansas	PS-12 (DAL)
31	Frey, Isaiah	CB	6-0	190	24	2	Nevada	D6-12
63	Garza, Roberto	C/G	6-2	310	35	14	Texas A&M-Kingsville	UFA-05 (ATL)
9	Gould, Robbie	K	6-0	185	32	10	Penn State	WFA-05 (BAL)
52	Greene, Khaseem	LB	6-1	241	25	2	Rutgers	D4-13
24	Hayden, Kelvin	CB	6-0	195	30	10	Illinois	UFA-12 (ATL)
99	Houston, Lamarr	DE	6-3	300	27	5	Texas	UFA-14 (OAK)
17	Jeffery, Alshon	WR	6-3	216	24	3	South Carolina	D2-12
37	Jennings, M.D.	S	6-0	187	25	4	Arkansas State	UFA-14 (GB)
26	Jennings, Tim	CB	5-8	185	30	9	Georgia	UFA-10 (IND)
73	Lane, Austen	DE	6-6	265	26	4	Murray State	WFA-14 (DET)
75	Long, Kyle	G	6-6	313	25	2	Oregon	D1-13
15	Marshall, Brandon	WR	6-4	230	30	9	Central Florida	TR-12 (MIA)
87	Mastrud, Jeron	TE	6-6	255	26	5	Kansas State	UFA-14 (OAK)
50	McClellin, Shea	LB	6-3	245	24	3	Boise State	D1-12
29	McCray, Danny	S	6-1	221	26	5	LSU	UFA-14 (DAL)
27	McManis, Sherrick	CB	6-1	193	26	5	Northwestern	TR-12 (HOU)
86	Miller, Zach	TE	6-5	236	29	5	Nebraska-Omaha	WFA-13 (TB)
67	Mills, Jordan	T	6-5	316	23	2	Louisiana Tech	D5-13
19	Morgan, Josh	WR	6-1	220	29	7	Virginia Tech	UFA-14 (WAS)
85	Mulligan, Matthew	TE	6-4	267	29	6	Maine	UFA-14 (NE)
21	Mundy, Ryan	S	6-1	209	29	6	West Virginia	UFA-14 (NYG)
92	Paea, Stephen	DT	6-1	300	26	4	Oregon State	D2-11
2	Palmer, Jordan	QB	6-5	230	30	6	Texas-El Paso	UFA-13 (JAX)
90	Ratliff, Jeremiah	DT	6-4	303	32	10	Auburn	WFA-13 (DAL)
88	Rosario, Dante	TE	6-3	242	29	8	Oregon	TR-13 (DAL)
76	Scott, Trevor	DE	6-5	260	29	7	Buffalo	WFA-14 (TB)
59	Senn, Jordan	LB	5-11	225	30	7	Portland State	UFA-14 (CAR)
68	Slauson, Matt	G	6-5	315	28	6	Nebraska	UFA-13 (NYJ)
18	Spurlock, Micheal	WR/KR	5-11	210	31	8	Mississippi	UFA-14 (DET)
20	Steltz, Craig	S	6-1	210	28	7	LSU	D4-08
33	Tillman, Charles	CB	6-2	198	33	12	Louisiana-Lafayette	D2-03
94	Washington, Cornelius	DE	6-4	265	24	2	Georgia	D6-13
14	Weems, Eric	WR/KR	5-9	195	28	8	Bethune-Cookman	UFA-12 (ATL)
			0.1	242	31	11	Miami (Fla.)	WFA-13 (DEN)
58	Williams, D.J.	LB	6-1	L-1L				
	Williams, D.J. Wilson, Adrian	LB S	6-3	230	34	14	NC State	WFA-14 (NE)
58								
58 44	Wilson, Adrian	S	6-3	230	34	14	NC State	WFA-14 (NE)



### HOW THEY GOT TO THE NFL

### FIRST ROUND (5)

Jay Cutler (11), 2006 [DEN] Kyle Fuller (14), 2014 D.J. Williams (17), 2004 [DEN] Shea McClellin (19) 2012 Kyle Long (20), 2013

### SECOND ROUND (12) Charles Tillman (35), 2003

Eben Britton (39), 2009 [JAX] Lamarr Houston (44), 2010 [OAK] Matt Forté (44), 2008 Alshon Jeffery (45), 2012 Jimmy Clausen (48), 2010 Ionathan Bostic (50), 2013 Ego Ferguson (51), 2014 Stephen Paea (53), 2011 Kelvin Havden (60), 2005 [IND] Martellus Bennett (61), 2008 Tim Jennings (62), 2006 [IND]

### THIRD ROUND (5)

Adrian Wilson (64), 2001 [ARZ] Lance Briggs (68), 2003 Will Sutton (82) 2014 Armanti Edwards (89), 2010 [CAR] Chris Conte (93) 2011

### FOURTH ROUND (9)

Roberto Garza (99) 2001 [ATL] Ka'Deem Carey (117), 2014 Khaseem Greene (117), 2013 Brandon Marshall (119), 2006 [DEN] Craiq Steltz (120), 2008 Jermon Bushrod (125), 2007 [NO] lared Allen (126), 2004 [KC] Tony Fiammetta (128), 2009 [CAR] Brock Vereen (131), 2014

### FIFTH ROLIND (4)

Sherrick McManis (144), 2010 [HOU] Austen Lane (153), 2010 [JAX] Dante Rosario (155), 2007 [CAR] 1ordan Mills (163), 2013

### SIXTH ROUND (10)

Trevor Scott (169), 2008 [OAK] Josh Morgan (174), 2008 [SF] Zach Miller (180), 2009 [JAX] David Fales (183), 2014 Isaiah Frey (184), 2012 Cornelius Washington (188), Patrick O'Donnell (191), 2014

Matt Slauson (193), 2009 [NY1] Ryan Mundy (194), 2008 [PIT] lordan Palmer (205), 2007 [WAS]

### SEVENTH ROUND (5)

Willie Young (213), 2010 [DET] Jeremiah Ratliff (224), 2005 [ΠΔΙ] David Bass (233), 2013 [OAK] Marguess Wilson (236), 2013 Charles Leno. Jr. (246), 2014

UNDRAFTED F.A. ( 40 )

Cody Booth, 2014 James Dunbar, 2014 Brandon Dunn, 2014 Ryan Groy, 2014 Christian Jones, 2014 DeDe Lattimore, 2014 Al Louis-Jean, 2014 Jordan Lynch, 2014 1amil Morrell 2014 Michael Ola, 2014 [MIA] Conor O'Neill, 2014 Lee Peques, 2014 Senorise Perry, 2014 Derricus Purdy, 2014 Chad Rempel, 2014 Marcus Trice 2014 Michael Ford, 2013 Brandon Hartson, 2013 Demontre Hurst 2013 Tress Way, 2013 C.1. Wilson, 2013 Josh Bellamy, 2012 [KC] James Brown, 2012 Jerry Franklin, 2012 [DEN] Joe Long, 2012 [STL] Tracy Robertson, 2012 [HOU] Taylor Boggs, 2011 [NYJ] Shaun Draughn, 2011 [WAS] M.D. Jennings, 2011 [GB] Terrence Toliver, 2011 [HOU] Nate Collins, 2010 [NYG] Jeron Mastrud, 2010 [TB] Danny McCray, 2010 [DAL] Chris Williams, 2009 [MIA] Brian de la Puente, 2008 [SF] Matthew Mulligan, 2008 [MIA] Iordan Senn, 2008 [IND] Eric Weems, 2007 [ATL]

Michael Spurlock, 2006 [ARZ]

Robbie Gould, 2005 [NE]

### **HOW THEY GOT TO CHICAGO**

### FIRST ROUND (3)

Shea McClellin (19) 2012 Kyle Fuller (14), 2014 Kyle Long (20), 2013

#### SECOND ROUND (6)

Charles Tillman (35), 2003 Matt Forté (44) 2008 Alshon Jeffery (45), 2012 Jonathan Bostic (50), 2013 Eao Ferauson (51), 2014 Stephen Paea (53), 2011

### THIRD ROLLND (3)

Lance Briggs (68), 2003 Will Sutton (82) 2014 Chris Conte (93), 2011

### FOURTH ROUND (4)

Ka'Deem Carey (117), 2014 Khaseem Greene (117), 2013 Craig Steltz (120), 2008 Brock Vereen (131), 2014

### FIFTH ROUND (1)

Jordan Mills (163), 2013

### SIXTH ROUND (4)

David Fales (183) 2014 Isaiah Frey (184), 2012 Cornelius Washington (188), 2013 Patrick O'Donnell (191) 2014

### SEVENTH ROUND (2)

Marquess Wilson (236), 2013 Charles Leno. 1r. (246), 2014

### UNRESTRICTED F.A. (23)

lared Allen, 2014 [MIN] Jimmy Clausen, 2014 [CAR] Brian de la Puente, 2014 [NO] Lamarr Houston, 2014 [OAK] M.D. Jennings 2014 [GR] Jeron Mastrud, 2014 [OAK] Danny McCray, 2014 [DAL] Josh Morgan, 2014 [WAS] Matthew Mulligan, 2014 [NE] Ryan Mundy, 2014 [NYG] Jordan Senn, 2014 [CAR] Michael Spurlock, 2014 [DET] Willie Young, 2014 [DET] Martellus Bennett, 2013 [NYG] Eben Britton, 2013 [JAX] Jermon Bushrod, 2013 [NO] Jordan Palmer, 2013 [JAX] Matt Slauson, 2013 [NYJ] Nate Collins, 2012 [1AX] Kelvin Hayden, 2012 [ATL] Eric Weems, 2012 [ATL]

Tim Jennings, 2010 [IND] Roberto Garza, 2005 [ATL]

Cody Booth 2014

### UNDRAFTED F.A. (21)

James Dunbar, 2014 Brandon Dunn, 2014 Rvan Grov 2014 Christian Jones, 2014 DeDe Lattimore, 2014 Al Louis-Jean, 2014 Jordan Lynch, 2014 Jamil Merrell, 2014 Conor O'Neill 2014 Lee Peques, 2014 Senorise Perry, 2014 Derricus Purdy, 2014 Chad Remnel, 2014 Marcus Trice, 2014 Michael Ford, 2013 Brandon Hartson, 2013 Demontre Hurst, 2013 Tress Way, 2013 C.1. Wilson, 2013 James Brown, 2012

### WAIVED F.A. (13)

Shaun Draughn, 2014 [IND] Armanti Edwards 2014 [CLE] Austen Lane, 2014 [DFT] Trevor Scott, 2014 [TB] Adrian Wilson 2014 [NF] Taylor Boggs, 2013 [NYJ] Tony Fiammetta, 2013 [NE] Zach Miller, 2013 [TB] Jeremiah Ratliff, 2013 [DAL] Tracy Robertson, 2013 [MIA] Terrence Toliver, 2013 [SD] D.1. Williams, 2013 [DEN] Robbie Gould, 2005 [BALT]

### WAIVER CLAIM (3)

Josh Bellamy, 2014 [WAS] Michael Ola, 2014 [MIA] David Bass, 2013 [OAK]

### TRADE (4)

Dante Rosario, 2013 [DAI] Brandon Marshall, 2012 [MIA] Sherrick McManis 2012 [HOII] Jay Cutler, 2009 [DEN]

## PRACTICE SOLIAD F A (3)

Joe Long, 2013 [PIT] Chris Williams, 2013 [NO] Jerry Franklin, 2012 [DAL]





# CHICAGO BEARS 2013 FINAL STATISTICS

WON 8	, LOST 8			
09/08	CINCINNATI	W	24-21	62,213
09/15	MINNESOTA	W	31-30	62,181
09/22	at Pittsburgh	W	40-23	61,575
09/29	at Detroit	L	32-40	64,552
10/06	NEW ORLEANS	L	18-26	62,361
10/10	N.Y. GIANTS	W	27-21	62,374
10/20	at Washington	L	41-45	83,147
11/04	at Green Bay	W	27-20	78,122
11/10	DETROIT	L	19-21	62,431
11/17	BALTIMORE	W	23-20 OT	62,367
11/24	at St. Louis	L	21-42	66,024
12/01	at Minnesota	L	20-23 OT	64,134
12/09	DALLAS	W	45-28	62,229
12/15	at Cleveland	W	38-31	71,513
12/22	at Philadelphia	L	11-54	69,144
12/29	GREEN BAY	L	28-33	62,708

	Bears	Орр
Total First Downs	344	353
Rushing	102	147
Passing	215	184
Penalty	27	22
3rd Down: Made/Att	83/197	83/200
3rd Down Pct.	42.1%	41.5%
4th Down: Made/Att	8/13	12/16
4th Down Pct.	61.5%	75.0%
Possession Avg.	30:25	29:35
Total Net Yards	6109	6313
Avg. Per Game	381.8	394.6
Total Plays	1013	1021
Avg. Per Play	6.0	6.2
Net Yards Rushing	1828	2583
Avg. Per Game	114.3	161.4
Total Rushes	404	483
Net Yards Passing	4281	3730
Avg. Per Game	267.6	233.1
Sacked/Yards Lost	30/169	31/189
Gross Yards	4450	3919
Attempts/Completions	579/373	507/315
Completion Pct.	64.4%	62.1%
Had Intercepted	13	19
Punts/Average	69/40.0	58/44.5
Net Punting Avg.	37.3	38.4
Penalties/Yards	85/708	69/647
Fumbles/Ball Lost	21/10	25/9
Touchdowns	52	56
Rushing	13	22
Passing	32	25
Returns	7	9

SCORE BY PERIOD	1_	2	3	4	ОТ	Tot
BEARS	96	124	90	132	3	445
Opponents	112	147	97	119	3	478

SCORING	TDs:	Ru	-Pa	-Rt	K-PAT	FG	2Pt	Pts	
Gould	0	0	0	0	45/46	26/29	0	123	
Marshall	12	0	12	0			2	76	
Forté	12	9	3	0			1	74	
Jeffery	7	0	7	0			1	44	
M. Bennett	5	0	5	0			0	30	
E. Bennett	4	0	4	0			1	26	
Bush	4	3	1	0			0	24	
Jennings	2	0	0	2			0	12	
Bass	1	0	0	1			0	6	
Bowman	1	0	0	1			0	6	
Wright	1	0	0	1			0	6	
Hester	1	0	0	1			0	6	
Peppers	1	0	0	1			0	6	
McCown	1	1	0	0			0	6	
BEARS	52	13	32	7	45/46	26/29	5	445	
Opponents	56	22	25	9	54/54	28/30	1	478	
2-Pt. Conversions: BEARS: 5/6, Opponents: 1/2									

RUSHING	No	Yds	Avg	Lg	TD
Matt Forté	289	1339	4.6	55	9
Michael Bush	63	197	3.1	40t	3
Jay Cutler	23	118	5.1	18	0
Alshon Jeffery	16	105	6.6	38	0
Josh McCown	13	69	5.3	20	1
BEARS	404	1828	4.5	55	13
Opponents	483	2583	5.3	65t	22
RECEIVING	No	Yds	Avg	Lg	TD
Brandon Marshall	100	1295	13.0	44	12
Alshon Jeffery	89	1421	16.0	80t	7
Matt Forté	74	594	8.0	34	3
Martellus Bennett	65	759	11.7	43	5
Earl Bennett	32	243	7.6	17t	4
Tony Fiammetta	4	57	14.3	30	0
Michael Bush	4	48	12.0	17t	1
Marquess Wilson	2	13	6.5	10	0
Dante Rosario	1	13	13.0	13	0
Eric Weems	1	8	8.0	8	0
Kyle Long	1	-1	-1.0	-1	0
BEARS	373	4450	11.9	80t	32
Opponents	315	3919	12.4	48t	25

## **2013 FINAL STATISTICS**



INTERCEPTIONS	No	Yds	Avg	Lg	TD
Tim Jennings	4	111	27.8	48t	2
Charles Tillman	3	69	23.0	41	0
Zackary Bowman	3	67	22.3	43t	1
Chris Conte	3	48	16.0	35	0
Major Wright	2	46	23.0	38t	1
Khaseem Greene	1	49	49.0	49	0
David Bass	1	24	24.0	24t	1
Julius Peppers	1	14	14.0	14	0
Jonathan Bostic	1	0	0.0	0	0
BEARS	19	428	22.5	49	5
Opponents	13	225	17.3	54t	3
NICK DETUDNE	No	Vdo	Ave	۱a	TD
KICK RETURNS		Yds	Avg	Lg	TD
Devin Hester	52	1436	27.6	80	0
Joe Anderson	5	82	16.4	21	0
Eric Weems	5	57	11.4	19	0
Michael Ford	5	37	7.4	11	0
Dante Rosario	2	10	5.0	6	0
Brandon Marshall	1	-8	-8.0	0	0
BEARS	70	1614	23.1	80	0
Opponents	47	883	18.8	105t	1

Sacks: J.Peppers 7.0, J.Anderson 4.0, S.McClellin 4.0, C.Wootton 3.0, L.Briggs 3.0, J.Bostic 2.0, D.Williams 2.0, S.Paea 1.5, J.Ratliff 1.5, D.Bass 1.0, C.Ozougwu 1.0, N.Collins 1.0. BEARS: 31.0. Opponents: 30.0

PUNTING	No	Yds	Avg	Net	TB	In20	Lg	В
Adam Podlesh	68	2763	40.6	37.9	2	27	65	1
BEARS	68	2763	40.6	37.9	2	27	65	1
Opponents	58	2581	44.5	38.4	5	16	65	0

PUNT RETURNS	Ret	FC	Yds	Avg	Lg	TD
Devin Hester	18	11	256	14.2	81t	1
Eric Weems	0	1	0	0.0	0	0
BEARS	18	12	256	14.2	81t	1
Opponents	15	25	111	7.4	57	0

FIELD GOALS	1-19	20-293	30-39	40-49	50+
Robbie Gould	0/0	11/11	6/7	6/7	3/4
BEARS	0/0	11/11	6/7	6/7	3/4
Opponents	1/1	9/9	10/10	7/8	1/2

Gould: (58G)(20G)(47G,32G)(34G,28G,25G)(27G)(40G,52G) (47G,34N,49G)(24G,27G)(25G,32G)(20G,46G,38G)()(30G,40G, 66N,47N)(27G,34G,23G)(23G)(50G)()

Opponents: ()(28G,28G,22G)(27G,36G,44G)(23G,31G,41G, 43G)(47G,19G,36G,48G)()(38G)(30G,23G)(45N)(52G,21G) (29G,40G)(32G,30G,57N,34G)()(35G)(49G)(33G,27G)

Fumbles Lost: J.Cutler 3, M.Forte 2, M.Bennett 1, A.Jeffery 1, K.Long 1, D.Hester 1, J.McCown 1 Total: 10

Opponent Fumble Recoveries: C.Wootton 2, S.McClellin 1. J.Bostic 1. J.Peppers 1. B.Costanzo 1. T.Jennings 1. Ja.Anderson 1, H.Melton 1 Total: 9

PASSING	Att	Cmp	Yds	Cmp%	Yd/Att	TD	TD%	Int	Int%	Lg	Sack/Lost	Rating
Jay Cutler	355	224	2621	63.1%	7.4	19	5.4%	12	3.4%	67	19/132	89.2
Josh McCown	224	149	1829	66.5%	8.2	13	5.8%	1	0.4%	80t	11/37	109.0
BEARS	579	373	4450	64.4%	7.7	32	5.5%	13	2.2%	80t	30/169	96.9
Opponents	507	315	3919	62.1%	7.7	25	4.9%	19	3.7%	48t	31/189	86.9

## **GOULD STANDARD**

Bears K Robbie Gould connected on 26 of 29 field goal attempts (89.6 percent) during the 2013 season. Gould is the third-most accurate kicker in NFL history, connecting on 234 of 272 career field goal attempts (86.0 percent). The NFL recognizes career field goal accuracy based on 100 field goals made.

### CAREER FIELD GOAL ACCURACY (Minimum 100 FG Made)

	Player	Team(s)	FGM/A	Pct.	Lg
	Mike Vanderjagt	IND-DAL	230/266	86.5	54
2.	Nate Kaeding	SD	181/210	86.2	57
3.	Robbie Gould	CHI	234/272	86.0	58
4.	Rob Bironas	TEN	239/279	85.7	60
5	Stenhen Gostkowski	NF	245/287	85.4	53

Gould had also connected on 12 straight field goals of 50 yards or longer before missing a 66-yard attempt in Week 13 at Minnesota, which tied Vikings kicker Blair Walsh for longest such streak in NFL history.

### MOST CONSECUTIVE FGs MADE FROM 50 YARDS OR LONGER (among NFL kickers all-time)

	<u>Player</u>	Team(s)	<u>Years</u>	Consecutive FGs Made 50 Yards or longer
	Robbie Gould	CHI	2010-13	12
	Blair Walsh	MIN	2012-13	12
3	Tony Zendeias	HOU-I ARams	1988-93	11



## CHICAGO BEARS 2013 FINAL STATISTICS

Defense	TT	ST	AT	TFL	QBP	s	-	YL	INT	-	YR	PBU	FF	FR -	YR
James Anderson	129.5	76	42	7.5	10	4.0	-	27		-		3	-	1 -	0
Major Wright	117	97	20	-	-		-		2	-	46	1	2	-	
Chris Conte	95	70	24	1	-		-		3	-	48	7	1	-	
Lance Briggs	87	51	23	10	4	3.0	-	21		-		5	2	-	
Jonathan Bostic	75.5	46	24	4.5	2	1.0	-	3	1	-	0	-	-	1 -	0
Tim Jennings	66	54	47	-	-		-		4	-	111	12	3	1 -	0
Isaiah Frey	62	38	15	-	5		-			-		2	-	-	
Charles Tillman	52.5	30	14	2.5	-		-		3	-	69	4	3	-	
Zackary Bowman	49	39	17	2	-		-		3	-	67	10	-	-	
Julius Peppers	48.5	26	6	4	19	7.5	-	47	1	-	14	4	2	1 -	42
D.J. Williams	39	21	14	2	1	2.0	-	18		-		-	1	-	
Khaseem Greene	38.5	26	3	0.5	1		-		1	-	49	-	1	-	
Corey Wootton	31	19	7	4.5	12	3.5	-	21		-		5	1	2 -	1
Stephen Paea	29	13	11	4.5	8	1.5	-	11.5		-		4	-	-	
Shea McClellin	29	10	3	3	18	4.0	-	12.5		-		-	-	1 -	0
David Bass	20.5	7	6	2.5	4	1.0	-	9	1	-	24	-	-	-	
Jeremiah Ratliff	14.5	9	5	1	5	1.5	-	7		-		-	-	-	
Landon Cohen	14.5	7	3	1.5	3		-			-		-	-	-	
Craig Steltz	14	14	3	-	-		-			-		1	-	-	
Nate Collins	13	7	2	-	3	1.0	-	5		-		-	-	-	
Henry Melton	5	5	4	-	2		-			-		-	-	1 -	-1
Blake Costanzo	2	0	1	-	-		-			-		-	-	-	
Christian Tupou	2	0	0	-	-		-			-		-	-	-	
Sherrick McManis	1	1	0	-	-		-			-		1	-	-	
Derrick Martin	1	1	2	-	-		-			-		-	-	-	
Cheta Ozougwu	1	1	0	-	2	1.0	-	7		-		-	1	-	
Cornelius Washington	1	0	0	1	-		-			-		-	-	-	
Team Totals	1038	667	288	52	99	31.0	-	189	19	-	428	59	17	8 -	42

KEY: TT=Total Tackles; ST=Solo Tackles; AT=Assisted Tackles; TFL=Tackles for Loss; QBP=QB Pressures; S-YL=Sacks-Yards Lost; INT-YR=Interceptions-Yards Returned; PBU=Pass Break-Ups; FF=Forced Fumbles; FR-YR=Fumbles Recovered-Yards Returned.

Special Teams	TT E	ST	AT	BK	FF	FR
Costanzo	17	13	4	-	1	1
McManis	15	12	3	-	-	-
Steltz	14	13	1	-	-	-
Weems	13	11	2	-	1	-
Walters	10	8	2	-	-	-
Franklin	6	5	- 1	-	-	-
Martin	6	3	3	-	-	-
Rosario	5	4	- 1	-	-	-
Ozougwu	5	4	- 1	-	-	-
Ford	5	3	2	-	-	-
Bostic	3	3	0	-	-	-
Wright	3	3	0	-	-	-
Bowman	3	3	0	-	-	-
Greene	2	1	1	-	-	-
Grant	2	1	1	-	-	-
Mannelly	1	1	0	-	-	-
Anderson	- 1	1	0	-	-	-
Gould	- 1	1	0	-	-	-
Fiammetta	- 1	0	1	-	-	-
Team Totals	113	90	23	n	2	1

KEY: TT=Total Tackles; ST=Solo Tackles; AT=Assisted Tackles; BK=Blocked Kicks; FF=Forced Fumbles; FR=Fumble Recoveries

### **OUARTERBACKS SACKS (31.0)**

Peppers (7.0): at DET; at GB; 2 vs. BAL: 2 at MIN: vs. GB McClellin (4.0): 0.5 vs. CIN: 3 at GB: 0.5 at PHI Anderson (4.0): at WAS; at STL; vs. DAL; vs. GB Wootton (3.0): vs. MIN; at GB; at PHI

L. Briggs (3.0): at PIT; vs. NYG; vs. GB

Rostic (2 ft): 2 at MIN Williams (2.0): 2 at PIT Paea (1.5): 0.5 vs. CIN: at MIN Ratliff (1.5): vs. DAL; 0.5 at PHI Bass (1.0): at STL Collins (1.0): vs. NO Ozougwu (1.0): vs. BAL

### **OPPONENT FUMBLE RECOVERIES (9)**

Wootton (2): vs. MIN; at DET Anderson (1): at PIT Bostic (1): at PHI Jennings (1): vs. CIN

McClellin (1): at DET Melton (1): at PIT Peppers (1): at PIT (TD) Costanzo (1): vs. MIN (Special Teams)

### **INTERCEPTIONS (19)** Jennings (4): vs. MIN (TD); 2 vs. NYG

(TD); vs. GB Bowman (3): vs. NYG; 2 at CLE (TD) Conte (3): at PIT: vs. DFT: vs. GB Tillman (3): 2 vs. CIN; at WAS

Wright (2): at PIT (TD); at DET Bass (1): vs. BAL (TD) Bostic (1): vs. BAL Greene (1): at MIN Peppers (1): at GB

### **DEFENSIVE/SPECIAL TEAMS SCORES (7)**

Jennings (2): 44-yd INT return vs. MIN; 48-yd INT return vs. NYG Bass (1): 24-vd INT return vs. BAL Bowman (1): 43-yd INT return at CLE

Hester (1): 81-yd punt return at WAS Peppers (1): 42-yd fumble return at PIT Wright (1): 38-vd INT return at PIT

# 2013 FINAL STATISTICS



_	ular Season	CIN	MIN	@PIT	@DET	NO	NYG	@WAS	@GB	DET	BAL	@STL	@MIN	DAL	@CLE	@PHI	GB 12/20
86 Adams, K.	1-0-0-0	9/8 sub	9/15	9/22 Waived 9/9	9/29	10/6	10/10	10/20	11/4	11/10	11/17	11/24	12/1	12/9	12/15	12/22	12/29
50 Anderson, Ja.		SLB	SLB	SLB	SLB	SLB	SLB	SLB	SLB	SLB	SLB	SLB	SLB	SLB	SLB	SLB	SLB
19 Anderson, Jo.	6-0-0-2	sub	sub	sub	X	sub	sub	sub	X		ed on IR		SLB	SLD	SLB	SLD	JLD
91 Bass. D.	12-1-0-4	X	X	X	x	sub	sub	sub	sub	LE	sub	sub	sub	sub	sub	sub	sub
80 Bennett, E.	15-3-0-1	sub	sub	3WR	sub	3WR	sub	sub	sub	sub	sub	sub	sub	sub	3WR	sub	X
83 Bennett, M.	16-15-0-0	TE	TE	TE	TE	TE	sub	TE	TE	TE	TE	TE	TE	TE	TE	TE	TE
60 Boggs, T.	1-0-15-0	dnp	dnp	dnp	dnp	dnp	dnp	sub	dnp	dnp	dnp	dnp	dnp	dnp	dnp	dnp	dnp
57 Bostic, J.	16-9-0-0	sub	sub	sub	sub	sub	sub	MLB	MLB	MLB	MLB	MLB	MLB	MLB	MLB	MLB	sub
38 Bowman, Z.	16-7-0-0	sub	sub	sub	sub	sub	RCB	sub	sub	sub	RCB	sub	RCB	RCB	RCB	RCB	RCB
55 Briggs, L.	9-9-0-7	WLB	WLB	WLB	WLB	WLB	WLB	WLB	х	х	х	х	x	х	×	WLB	WLB
62 Britton, E.	13-4-3-0	dnp	dnp	dnp	sub	sub	TE	sub	sub	sub	TE	TE	sub	sub	sub	TE	sub
78 Brown, J.	0-0-0-16	х	х	х	х	×	х	×	х	х	х	х	x	х	×	х	х
29 Bush, M.	15-0-1-0	sub	sub	sub	sub	sub	sub	dnp	sub	sub	sub	sub	sub	sub	sub	sub	sub
74 Bushrod, J.	16-16-0-0	LT	LT	LT	LT	LT	LT	LT	LT	LT	LT	LT	LT	LT	LT	LT	LT
44 Cain, J.	2-0-0-0	nwt	nwt	nwt	nwt	nwt	nwt	nwt	nwt	sub	sub		Vaived 11/				
36 Cattouse, S.	1-0-0-2	nwt	nwt	nwt	nwt	ps	ps	ps	ps	ps	ps	ps	sub	X	X	ps	ps
97 Cohen, L. 93 Collins, N.	13-3-0-0 5-2-0-0	nwt	nwt	nwt	sub DT	sub	NT	sub ced on IR	sub	sub	DT	NT	sub	sub	sub	sub	sub
47 Conte. C.	16-16-0-0	sub	sub	sub	FS	FS	FS	FS	FS	FS	FS	FS	FS	FS	FS	FS	FS
52 Costanzo, B.	16-0-0-0	sub	sub	sub	sub	sub	sub	sub	sub	sub	sub	sub	sub	sub	sub	sub	sub
6 Cutler. J.	11-11-0-5	OB	OB	OB	OB	OB	OB	QB	X	OB	Х	X	Х	X	OB	OB	QB
43 Fiammetta. T.	16-7-0-0	FB	FB	sub	FB	sub	FB	sub	sub	FB	sub	FB	FB	sub	sub	sub	sub
32 Ford. M.	12-0-0-4	x	x	X	sub	sub	sub	×	sub	sub	sub	sub	sub	sub	sub	sub	sub
22 Forté, M.	16-16-0-0	RB	RB	RB	RB	RB	RB	RB	RB	RB	RB	RB	RB	RB	RB	RB	RB
53 Franklin, J.	10-0-0-0	ps	ps	ps	ps	ps	ps	sub	sub	sub	sub	sub	sub	sub	sub	sub	sub
31 Frey, I.	16-6-0-0	sub	sub	sub	3CB	3CB	sub	sub	3CB	3CB	3CB	sub	sub	sub	sub	sub	3CB
63 Garza, R.	16-16-0-0	С	С	С	С	С	С	С	С	С	С	С	С	С	С	С	С
9 Gould, R.	16-0-0-0	sub	sub	sub	sub	sub	sub	sub	sub	sub	sub	sub	sub	sub	sub	sub	sub
95 Grant, L.	2-0-0-0	nwt	nwt	nwt	nwt	nwt	nwt	nwt	sub	sub	V	Vaived 11/	16				
59 Greene, K.	15-4-1-0	sub	sub	sub	sub	sub	sub	sub	sub	sub	sub	WLB	WLB	WLB	WLB	sub	dnp
23 Hester, D.	16-0-0-0	sub	sub	sub	sub	sub	sub	sub	sub	sub	sub	sub	sub	sub	sub	sub	sub
17 Jeffery, A.	16-14-0-0	sub	WR	WR	WR	WR	WR	WR	WR	WR	WR	sub	WR	WR	WR	WR	WR
26 Jennings, T.	16-16-0-0	LCB	LCB	LCB	LCB	LCB	LCB	LCB	LCB	LCB	LCB	LCB	LCB	LCB	LCB	LCB	LCB
76 Long, J.	0-0-0-2	nwt	nwt	nwt	nwt	nwt	nwt	nwt	nwt	nwt	nwt	nwt	nwt	nwt	nwt	х	х
75 Long, K.	16-16-0-0	RG	RG	RG	RG	RG	RG	RG	RG	RG	RG	RG	RG	RG	RG	RG	RG
87 Maneri, S.	4-1-0-3	TE	sub	sub	sub	X	X	х		aived 10/2							
65 Mannelly, P. 15 Marshall, B.	14-0-0-2 16-16-0-0	sub WR	sub WR	sub	sub WR	sub	sub WR	sub WR	sub WR	X WR	WR	sub	sub	sub	sub	sub WR	sub
39 Martin. D.	7-0-0-0	nwt	nwt	nwt	nwt	nwt	nwt	nwt	nwt	nwt	sub	sub	sub	sub	sub	sub	sub
99 McClellin, S.	14-10-0-2	sub	LE	sub	sub	LE	LE	LE	LE	X	Х	LE	LE	sub	LE	LE	LE
12 McCown, J.	8-5-8-0	dnp	dnp	dnp	dnp	dnp	dnp	sub	OB	sub	OB	OB	OB	OB	dnp	sub	dnp
27 McManis, S.	15-1-0-1	sub	sub	sub	X	sub	sub	sub	sub	sub	sub	RCB	sub	sub	sub	sub	sub
69 Melton, H.	3-3-0-0	DT	DT	DT	Plac	ed on IR	9/27										
67 Mills, J.	16-16-0-0	RT	RT	RT	RT	RT	RT	RT	RT	RT	RT	RT	RT	RT	RT	RT	RT
96 Minter, Z.	2-0-1-5	х	х	х	x	dnp	sub	sub	х	l v	Vaived 11/	5					
95 Ozougwu, C.	7-0-0-0	nwt	nwt	nwt	ps	ps	ps	ps	ps	ps	sub	sub	sub	sub	sub	sub	sub
92 Paea, S.	13-10-0-3	NT	NT	NT	NT	×	х	NT	NT	NT	NT	х	NT	NT	sub	sub	sub
2 Palmer, J.	0-0-5-4	nwt	nwt	nwt	nwt	nwt	nwt	nwt	dnp	х	dnp	dnp	dnp	dnp	×	х	х
90 Peppers, J.	16-16-0-0	RE	RE	RE	RE	RE	RE	RE	RE	RE	RE	RE	RE	RE	RE	RE	RE
8 Podlesh, A.	16-0-0-0	sub	sub	sub	sub	sub	sub	sub	sub	sub	sub	sub	sub	sub	sub	sub	sub
96 Ratliff, J.	5-4-0-3	nwt	nwt	nwt	nwt	nwt	nwt	nwt	nwt	х	Х	х	sub	DT	NT	NT	NT
72 Robertson, T.	1-0-0-0	nwt	nwt	nwt	nwt	nwt	nwt	ps	ps	ps	ps	sub		aived 11/2			
88 Rosario, D.	15-3-0-1	X .	sub	sub	sub	sub	sub	TE	TE	sub	sub	sub	sub	TE	sub	sub	sub
79 Scott, J.	0-0-0-15	nwt	X	X	X	X	X	X	X	X	X	X	X	X	X	X	X
68 Slauson, M. 20 Steltz, C.	16-16-0-0 16-1-0-0	LG sub	LG sub	LG sub	LG sub	LG sub	LG sub	LG sub	LG sub	LG sub	LG sub	LG sub	LG SS	LG sub	LG sub	LG sub	LG sub
33 Tillman, C.	8-8-0-1	RCB	RCB	RCB	RCB	RCB	x	RCB	RCB	RCB			designate		n on 11/11	SUD	Sub
64 Tupou, C.*	5-0-0-4	nwt	nwt	nwt	nwt	nwt	dnp	х	sub	sub	sub	sub	sub	x to return	X	x	*
37 Walters, A.	13-0-0-3	sub	sub	sub	sub	X	Х	sub	sub	sub	sub	sub	Х	sub	sub	sub	sub
94 Washington, (		dnp	dnp	dnp	sub	x	x	X	x	sub	dnp	X	x	X	x	х	х
14 Weems, E.	16-0-0-0	sub	sub	sub	sub	sub	sub	sub	sub	sub	sub	sub	sub	sub	sub	sub	sub
82 Williams, C.	0-0-0-1	nwt	nwt	nwt	nwt	nwt	nwt	nwt	nwt	nwt	nwt	nwt	nwt	nwt	nwt	nwt	x
58 Williams, D.J.	6-4-0-0	MLB	MLB	MLB	sub	sub	MLB	Plac	ed on IR 1	0/18							
25 Wilson, C.J.	2-0-0-5	х	х	х	sub	х	sub	х	w	aived 10/2	8						
10 Wilson, M.	10-1-1-5	x	x	x	x	sub	dnp	sub	sub	sub	sub	sub	sub	sub	dnp	x	3WR
									DT	DT	LE	DT	DT	LE		DT	DT
98 Wootton, C.	16-15-0-0	LE	sub	LE	LE	DT	DT	DT	DI	DI	LE	DI	DI	LE	DT	DT	DI



# CHICAGO BEARS 2013 STARTING LINEUPS

OFFEN	ISE	<u>WR</u>	<u>LT</u>	<u>LG</u>	<u>C</u>	RG	RT
9/8	vs CIN	Marshall	Bushrod	Slauson	Garza	Long	Mills
9/15	vs MIN	Marshall	Bushrod	Slauson	Garza	Long	Mills
9/22	@ PIT	Marshall	Bushrod	Slauson	Garza	Long	Mills
9/29	@ DET	Marshall	Bushrod	Slauson	Garza	Long	Mills
10/6	vs NO	Marshall	Bushrod	Slauson	Garza	Long	Mills
10/10	vs NYG	Marshall	Bushrod	Slauson	Garza	Long	Mills
10/20	a WAS	Marshall	Bushrod	Slauson	Garza	Long	Mills
11/4	a GB	Marshall	Bushrod	Slauson	Garza	Long	Mills
11/10	vs DET	Marshall	Bushrod	Slauson	Garza	Long	Mills
11/17	vs BAL	Marshall	Bushrod	Slauson	Garza	Long	Mills
11/24	@ STL	Marshall	Bushrod	Slauson	Garza	Long	Mills
12/1	a MIN	Marshall	Bushrod	Slauson	Garza	Long	Mills
12/9	vs DAL	Marshall	Bushrod	Slauson	Garza	Long	Mills
12/15	@ CLE	Marshall	Bushrod	Slauson	Garza	Long	Mills
12/22	@ PHI	Marshall	Bushrod	Slauson	Garza	Long	Mills
12/29	vs GB	Marshall	Bushrod	Slauson	Garza	Long	Mills
		<u>TE</u>	<u>WR</u>	<u>OB</u>	RB	FB	<u>K</u>
9/8	vs CIN	Bennett	Maneri (2TE)	Cutler	Forté	Fiammetta	Gould
9/15	vs MIN	Bennett	Jeffery	Cutler	Forté	Fiammetta	Gould
9/22	@ PIT	Bennett	Jeffery	Cutler	Forté	E.Bennett (3WR)	Gould
9/29	@ DET	Bennett	Jeffery	Cutler	Forté	Fiammetta	Gould
10/6	vs NO	Bennett	Jeffery	Cutler	Forté	E.Bennett (3WR)	Gould
10/10	vs NYG	Britton	Jeffery	Cutler	Forté	Fiammetta	Gould
10/20	a WAS	Bennett	Jeffery	Cutler	Forté	Rosario (2TE)	Gould
11/4	a GB	Bennett	Jeffery	McCown	Forté	Rosario (2TE)	Gould
11/10	vs DET	Bennett	Jeffery	Cutler	Forté	Fiammetta	Gould
11/17	VS BAL	Bennett	Jeffery	McCown	Forté	Britton (T)	Gould
11/24	a STL	Bennett	Britton (2TE)	McCown	Forté	Fiammetta	Gould
12/1	a MIN	Bennett	Jeffery	McCown	Forté	Fiammetta	Gould
12/9	vs DAL	Bennett	Jeffery	McCown	Forté	Rosario (2TE)	Gould
12/15	a CLE	Bennett	Jeffery	Cutler	Forté	E.Bennett (3WR)	Gould
12/22	@ PHI	Bennett	Jeffery	Cutler	Forté	Britton (T)	Gould
12/29	vs GB	Bennett	Jeffery	Cutler	Forté	Wilson (3WR)	Gould
DEFEN 9/8		<b>LE</b> Wootton	<b>DT</b> Melton	NT Paea	RE Peppers	<u>WLB</u> Briggs	MLB Williams
9/8	vs CIN	Wootton	Melton	Paea	Peppers	Briggs	Williams
9/8 9/15	vs CIN vs MIN	Wootton McClellin	Melton Melton	Paea Paea	Peppers Peppers	Briggs Briggs	Williams Williams
9/8 9/15 9/22	vs CIN vs MIN @ PIT	Wootton McClellin Wootton	Melton Melton Melton	Paea Paea Paea	Peppers Peppers Peppers	Briggs Briggs Briggs	Williams Williams Williams
9/8 9/15 9/22 9/29	vs CIN vs MIN @ PIT @ DET	Wootton McClellin Wootton Wootton	Melton Melton Melton Collins	Paea Paea Paea Paea	Peppers Peppers Peppers Peppers	Briggs Briggs Briggs Briggs	Williams Williams Williams Frey (3CB)
9/8 9/15 9/22 9/29 10/6	vs CIN vs MIN a PIT a DET vs NO	Wootton McClellin Wootton Wootton McClellin	Melton Melton Melton Collins Wootton	Paea Paea Paea Paea Collins	Peppers Peppers Peppers Peppers Peppers	Briggs Briggs Briggs Briggs Briggs	Williams Williams Williams Frey (3CB) Frey (3CB)
9/8 9/15 9/22 9/29 10/6 10/10	vs CIN vs MIN @ PIT @ DET vs NO vs NYG	Wootton McClellin Wootton Wootton McClellin McClellin	Melton Melton Melton Collins Wootton Wootton	Paea Paea Paea Paea Collins Cohen	Peppers Peppers Peppers Peppers Peppers Peppers Peppers	Briggs Briggs Briggs Briggs Briggs Briggs	Williams Williams Williams Frey (3CB) Frey (3CB) Williams
9/8 9/15 9/22 9/29 10/6 10/10 10/20	vs CIN vs MIN @ PIT @ DET vs NO vs NYG @ WAS	Wootton McClellin Wootton Wootton McClellin McClellin McClellin	Melton Melton Melton Collins Wootton Wootton Wootton	Paea Paea Paea Paea Collins Cohen Paea	Peppers Peppers Peppers Peppers Peppers Peppers Peppers Peppers Peppers	Briggs Briggs Briggs Briggs Briggs Briggs Briggs	Williams Williams Williams Frey (3CB) Frey (3CB) Williams Bostic
9/8 9/15 9/22 9/29 10/6 10/10 10/20 11/4	VS CIN VS MIN  ® PIT  ® DET VS NO VS NYG  ® WAS  ® GB	Wootton McClellin Wootton Wootton McClellin McClellin	Melton Melton Melton Collins Wootton Wootton Wootton Wootton	Paea Paea Paea Paea Collins Cohen Paea Paea	Peppers Peppers Peppers Peppers Peppers Peppers Peppers Peppers Peppers	Briggs Briggs Briggs Briggs Briggs Briggs Briggs Briggs Frey (3CB)	Williams Williams Williams Frey (3CB) Frey (3CB) Williams Bostic Bostic
9/8 9/15 9/22 9/29 10/6 10/10 10/20 11/4 11/10	VS CIN VS MIN ® PIT ® DET VS NO VS NYG ® WAS ® GB VS DET	Wootton McClellin Wootton Wootton McClellin McClellin McClellin McClellin Bass	Melton Melton Melton Collins Wootton Wootton Wootton Wootton Wootton Wootton	Paea Paea Paea Paea Collins Cohen Paea Paea Paea	Peppers	Briggs Briggs Briggs Briggs Briggs Briggs Briggs Briggs Frey (3CB) Frey (3CB)	Williams Williams Williams Frey (3CB) Frey (3CB) Williams Bostic Bostic Bostic
9/8 9/15 9/22 9/29 10/6 10/10 10/20 11/4 11/10	VS CIN VS MIN ® PIT ® DET VS NO VS NYG ® WAS ® GB VS DET VS BAL	Wootton McClellin Wootton Wootton McClellin McClellin McClellin McClellin	Melton Melton Melton Collins Wootton Wootton Wootton Wootton Wootton Cohen	Paea Paea Paea Paea Collins Cohen Paea Paea Paea Paea Paea	Peppers	Briggs Briggs Briggs Briggs Briggs Briggs Briggs Frey (3CB) Frey (3CB) Frey (3CB)	Williams Williams Williams Frey (3CB) Frey (3CB) Williams Bostic Bostic Bostic Bostic
9/8 9/15 9/22 9/29 10/6 10/10 10/20 11/4 11/10 11/17	VS CIN VS MIN  ® PIT  ® DET VS NO VS NYG  ® WAS  ® GB VS DET VS BAL  ® STL	Wootton McClellin Wootton Wootton McClellin	Melton Melton Melton Collins Wootton Wootton Wootton Wootton Wootton Cohen Wootton	Paea Paea Paea Paea Collins Cohen Paea Paea Paea Paea Paea Cohen	Peppers	Briggs Briggs Briggs Briggs Briggs Briggs Briggs Frey (3CB) Frey (3CB) Greene	Williams Williams Williams Frey (3CB) Frey (3CB) Williams Bostic Bostic Bostic Bostic Bostic Bostic
9/8 9/15 9/22 9/29 10/6 10/10 10/20 11/4 11/10 11/17 11/24 12/1	VS CIN VS MIN  ® PIT  ® DET VS NO VS NYG  ® WAS  ® GB VS DET VS BAL  ® STL  ® MIN	Wootton McClellin Wootton Wootton McClellin McClellin McClellin McClellin Bass Wootton	Melton Melton Melton Collins Wootton Wootton Wootton Wootton Wootton Cohen	Paea Paea Paea Paea Paea Collins Cohen Paea Paea Paea Paea Paea Cohen Paea	Peppers	Briggs Briggs Briggs Briggs Briggs Briggs Briggs Frey (3CB) Frey (3CB) Frey (3CB) Greene Greene	Williams Williams Williams Frey (3CB) Frey (3CB) Williams Bostic Bostic Bostic Bostic Bostic Bostic
9/8 9/15 9/22 9/29 10/6 10/10 10/20 11/4 11/10 11/17	VS CIN VS MIN ® PIT ® DET VS NO VS NYG ® WAS ® GB VS DET VS BAL ® STI ® MIN VS DAL	Wootton McClellin Wootton Wootton McClellin McClellin McClellin McClellin Bass Wootton McClellin McClellin	Melton Melton Melton Collins Wootton	Paea Paea Paea Paea Collins Cohen Paea Paea Paea Paea Paea Cohen	Peppers	Briggs Briggs Briggs Briggs Briggs Briggs Briggs Frey (3CB) Frey (3CB) Frey (3CB) Greene Greene Greene	Williams Williams Williams Frey (3CB) Frey (3CB) Williams Bostic Bostic Bostic Bostic Bostic Bostic
9/8 9/15 9/22 9/29 10/6 10/10 10/20 11/4 11/10 11/17 11/24 12/1 12/9	VS CIN VS MIN  ® PIT  ® DET VS NO VS NYG  ® WAS  ® GB VS DET VS BAL  ® STL  ® MIN	Wootton McClellin Wootton Wootton McClellin McClellin McClellin McClellin Bass Wootton McClellin McClellin	Melton Melton Collins Wootton Wootton Wootton Wootton Wootton Wootton Wootton Cohen Wootton Wootton Ratliff	Paea Paea Paea Paea Collins Cohen Paea Paea Paea Paea Paea Paea Paea Pa	Peppers	Briggs Briggs Briggs Briggs Briggs Briggs Briggs Frey (3CB) Frey (3CB) Frey (3CB) Greene Greene Greene	Williams Williams Williams Frey (3CB) Frey (3CB) Williams Bostic Bostic Bostic Bostic Bostic Bostic Bostic Bostic
9/8 9/15 9/22 9/29 10/6 10/10 10/20 11/4 11/10 11/17 11/24 12/1 12/9 12/15	VS CIN VS MIN ® PIT ® DET VS NO VS NYG ® WAS ® GB VS DET VS BAL ® STL ® MIN VS DAL ® CLE	Wootton McClellin Wootton McClellin McClellin McClellin McClellin McClellin McClellin McClellin Bass Wootton McClellin McClellin McClellin McClellin	Melton Melton Melton Collins Wootton Wootton Wootton Wootton Wootton Cohen Wootton Wootton Ratliff Wootton	Paea Paea Paea Paea Collins Cohen Paea Paea Paea Paea Paea Paea Paea Ratliff	Peppers	Briggs Briggs Briggs Briggs Briggs Briggs Briggs Frey (3CB) Frey (3CB) Frey (3CB) Greene Greene Greene Briggs	Williams Williams Williams Frey (3CB) Frey (3CB) Williams Bostic
9/8 9/15 9/22 9/29 10/6 10/10 10/20 11/4 11/10 11/17 11/24 12/1 12/9 12/15 12/22	VS CIN VS MIN ® PIT ® DET VS NO VS NYG ® WAS ® GB VS DET VS BAL ® STL ® MIN VS DAL ® CLE ® PHI	Wootton McClellin Wootton Wootton McClellin McClellin McClellin McClellin Bass Wootton McClellin McClellin McClellin McClellin McClellin McClellin McClellin McClellin McClellin	Melton Melton Melton Collins Wootton Ratliff Wootton Wootton Wootton	Paea Paea Paea Paea Paea Collins Cohen Paea Paea Paea Paea Paea Ratliff Ratliff	Peppers	Briggs Briggs Briggs Briggs Briggs Briggs Briggs Briggs Frey (3CB) Frey (3CB) Frey (3CB) Greene Greene Greene Greene Briggs Briggs	Williams Williams Williams Williams Williams Frey (3CB) Frey (3CB) Williams Bostic Bostic Bostic Bostic Bostic Bostic Bostic Bostic Fostic Bostic Bostic Frey (3CB)
9/8 9/15 9/22 9/29 10/6 10/10 10/20 11/4 11/17 11/17 12/1 12/1 12/9 12/15 12/22 12/29	VS CIN VS MIN OB PIT OB DET VS NO VS NYG OB WAS OB OB VS DET VS BAL OB	Wootton McClellin Wootton McClellin McClellin McClellin McClellin McClellin Bass Wootton McClellin	Melton Melton Melton Collins Wootton Ratliff Wootton Wootton Wootton Wootton	Paea Paea Paea Paea Paea Collins Cohen Paea Paea Paea Paea Paea Paea Paea Pa	Peppers	Briggs Briggs Briggs Briggs Briggs Briggs Briggs Briggs Frey (3CB) Frey (3CB) Frey (3CB) Greene Greene Greene Greene Briggs Briggs	Williams Williams Williams Frey (3CB) Frey (3CB) Frey (3CB) Williams Bostic Bostic Bostic Bostic Bostic Bostic Bostic Bostic Bostic Frey (3CB) Frey (3CB)
9/8 9/15 9/22 9/29 10/6 10/10 10/20 11/4 11/10 11/17 11/24 12/1 12/1 12/9 12/22 12/29	VS CIN VS MIN ® PIT ® DET VS NO VS NYG ® WAS © GB VS DET VS BAL © STL ® MIN VS DAL © CLE © PHI VS GB	Wootton McClellin Wootton McClellin McClellin McClellin McClellin Bass Wootton McClellin McClellin Bass Wootton McClellin	Melton Melton Melton Collins Wootton LCB Jennings	Paea Paea Paea Paea Collins Cohen Paea Paea Paea Paea Paea Paea Paea Ratliff Ratliff Ratliff RtCB Tillman	Peppers Wright	Briggs Briggs Briggs Briggs Briggs Briggs Briggs Briggs Frey (3CB) Frey (3CB) Frey (3CB) Greene Greene Greene Briggs Briggs Briggs Briggs Briggs Briggs Briggs Briggs ES Conte	Williams Williams Williams Williams Williams Bostic
9/8 9/15 9/22 9/29 10/6 10/10 10/20 11/4 11/10 11/17 11/24 12/1 12/1 12/1 12/22 12/29 9/8 9/15	VS CIN VS MIN ® PIT ® DET VS NO VS NYG ® WAS ® GB VS DET VS BAL ® STL ® MIN VS DAL © CLE ® PHI VS GB VS CIN VS MIN	Wootton McClellin Wootton McClellin Acclellin McClellin McClellin McClellin McClellin	Melton Melton Melton Collins Wootton Ratliff Wootton Wootton Wootton LCB Jennings	Paea Paea Paea Paea Collins Cohen Paea Paea Paea Paea Paea Paea Paea Ratliff Ratliff Ratliff RCB Tillman	Peppers Wright Wright	Briggs Briggs Briggs Briggs Briggs Briggs Briggs Briggs Frey (3CB) Frey (3CB) Frey (3CB) Greene Greene Greene Briggs Briggs Briggs Briggs ES Conte	Williams Williams Williams Williams Frey (3CB) Frey (3CB) Williams Bostic Bostic Bostic Bostic Bostic Bostic Bostic Fostic Bostic Fostic Fostic Fostic Fostic Fostic Frey (3CB) Podlesh Podlesh
9/8 9/15 9/22 9/29 10/6 10/10 10/20 11/4 11/10 11/17 12/1 12/9 12/15 12/22 12/29 9/8 9/15 9/22	VS CIN VS MIN OP PIT OF DET VS NO VS NYG OF WAS OF GB VS DET VS BAL OF STI OF MIN VS DAL OF CLE OF PHI VS GB VS CIN VS MIN OF PIT	Wootton McClellin Wootton McClellin McClellin McClellin McClellin McClellin Bass Wootton McClellin Acclellin McClellin Acclellin	Melton Melton Melton Collins Wootton Ratliff Wootton Wootton Wootton Jennings Jennings Jennings	Paea Paea Paea Paea Paea Collins Cohen Paea Paea Paea Paea Paea Ratliff	Peppers Wright Wright	Briggs Briggs Briggs Briggs Briggs Briggs Briggs Briggs Frey (3CB) Frey (3CB) Frey (3CB) Greene Greene Greene Greene Briggs Briggs Briggs Frey Conte Conte	Williams Williams Williams Frey (3CB) Frey (3CB) Frey (3CB) Williams Bostic Bos
9/8 9/15 9/22 9/29 10/6 10/10 10/20 11/4 11/10 11/17 11/24 12/1 12/1 12/15 12/22 12/29 9/8 9/15 9/22 9/29	VS CIN VS MIN ® PIT © DET VS NO VS NYG © WAS © GB VS DET VS BAL © STL © MIN VS DAL © CLE © PHI VS GB VS CIN VS MIN © PIT © DET	Wootton McClellin Wootton McClellin Acclellin McClellin Acclellin	Melton Melton Melton Collins Wootton LCB Jennings Jennings Jennings	Paea Paea Paea Paea Paea Collins Cohen Paea Paea Paea Paea Paea Paea Paea Pa	Peppers Wight Wright Wright	Briggs Briggs Briggs Briggs Briggs Briggs Briggs Briggs Frey (3CB) Frey (3CB) Frey (3CB) Greene Greene Greene Briggs Briggs Briggs Briggs Briggs Briggs Briggs ES Conte Conte	Williams Williams Williams Frey (3CB) Frey (3CB) Frey (3CB) Williams Bostic Bostic Bostic Bostic Bostic Bostic Frey (3CB) Frey (3CB) Frey (3CB) Podlesh Podlesh Podlesh
9/8 9/15 9/22 9/29 9/29 10/6 10/10 10/20 11/4 11/17 11/24 12/1 12/1 12/15 12/22 12/29 9/8 9/15 9/29 10/6	VS CIN VS MIN ® PIT ® DET VS NO VS NYG ® WAS ® GB VS DET VS BAL ® STL ® MIN VS DAL © CLE ® PHI VS GB VS CIN VS MIN ® PIT © DET VS NO	Wootton McClellin Wootton McClellin McClellin McClellin McClellin Bass Wootton McClellin Addellin McClellin McClellin McClellin McClellin McClellin McClellin Adderson Anderson Anderson Anderson Anderson	Melton Melton Melton Collins Wootton Ratliff Wootton Wootton Wootton LCB Jennings Jennings Jennings Jennings	Paea Paea Paea Paea Collins Cohen Paea Paea Paea Paea Paea Paea Paea Ratliff Ratliff RCB Tillman Tillman Tillman	Peppers Wight Wright Wright Wright	Briggs Briggs Briggs Briggs Briggs Briggs Briggs Briggs Frey (3CB) Frey (3CB) Frey (3CB) Greene Greene Greene Greene Greene Cortent Conte	Williams Williams Williams Williams Williams Bostic
9/8 9/15 9/22 9/29 10/6 10/10 10/20 11/4 11/10 11/17 11/24 12/1 12/15 12/22 12/29 9/8 9/15 9/22 9/22 9/29 10/6	VS CIN VS MIN ® PIT ® DET VS NO VS NYG ® WAS ® GB VS DET VS BAL ® STL ® MIN VS DAL © CLE ® PHI VS GB VS CIN VS MIN ® PIT ® DET VS NO VS NYG	Wootton McClellin Wootton McClellin McClellin McClellin McClellin Bass Wootton McClellin McClellin McClellin McClellin McClellin McClellin McClellin McClellin McClellin Acclellin McClellin McClellin McClellin Acclellin Acclell	Melton Melton Melton Collins Wootton Ratliff Wootton Wootton Wootton Jennings Jennings Jennings Jennings Jennings Jennings Jennings	Paea Paea Paea Paea Paea Collins Cohen Paea Paea Paea Paea Paea Cohen Paea Ratliff Rat	Peppers Wright Wright Wright Wright Wright Wright Wright Wright	Briggs Briggs Briggs Briggs Briggs Briggs Briggs Briggs Frey (3CB) Frey (3CB) Frey (3CB) Greene Greene Greene Greene Coreene Briggs Briggs FS Conte Conte Conte Conte	Williams Williams Williams Frey (3CB) Frey (3CB) Frey (3CB) Williams Bostic Fostic Bostic Bos
9/8 9/15 9/22 9/29 10/6 10/10 10/20 11/4 11/17 11/24 12/15 12/22 12/29 9/8 9/15 9/22 9/29 10/10 10/10	VS CIN VS MIN OB PIT OB DET VS NO VS NYG OB WAS OB GB VS DET VS BAL OB STI OB MIN VS DAL OB CLE OB PHI VS GB VS CIN VS MIN OB PIT OB DET VS NO VS NYG OB WAS	Wootton McClellin Wootton McClellin McClellin McClellin McClellin McClellin Bass Wootton McClellin Acclellin McClellin Acclellin Acclell	Melton Melton Melton Collins Wootton Ratliff Wootton Wootton Wootton LCB Jennings Jennings Jennings Jennings Jennings Jennings Jennings	Paea Paea Paea Paea Paea Collins Cohen Paea Paea Paea Paea Paea Paea Paea Pa	Peppers Vight Wright Wright Wright Wright Wright Wright Wright Wright	Briggs Briggs Briggs Briggs Briggs Briggs Briggs Briggs Frey (3CB) Frey (3CB) Frey (3CB) Greene Greene Greene Greene Greene Corene Conte Conte Conte Conte Conte Conte	Williams Williams Williams Frey (3CB) Frey (3CB) Frey (3CB) Williams Bostic Bostic Bostic Bostic Bostic Bostic Bostic Fostic Bostic Fostic Fos
9/8 9/15 9/12 9/12 10/6 10/10 11/14 11/10 11/17 12/9 12/15 12/29 12/29 9/8 9/15 9/15 10/10 10/10 10/10 11/14	VS CIN VS MIN OB PIT OB DET VS NO VS NYG OB WAS OB OB VS DET VS BAL OB OB OB OB VS DET VS BAL OB OB OB OB VS CIN VS MIN OB OB OB VS CIN VS MIN OB OB VS NO VS NYG OB	Wootton McClellin Wootton McClellin McClellin McClellin McClellin Bass Wootton McClellin Anderson	Melton Melton Melton Collins Wootton Ratliff Wootton Wootton Wootton UCB Jennings Jennings Jennings Jennings Jennings Jennings Jennings Jennings	Paea Paea Paea Paea Paea Collins Cohen Paea Paea Paea Paea Paea Paea Paea Pa	Peppers Vight Wright	Briggs Briggs Briggs Briggs Briggs Briggs Briggs Briggs Briggs Frey (3CB) Frey (3CB) Frey (3CB) Greene Greene Greene Greene Corene Briggs Briggs FS Conte Conte Conte Conte Conte Conte Conte Conte Conte	Williams Williams Williams Williams Williams Bostic Bostic Bostic Bostic Bostic Bostic Frey (3CB) Bostic Bo
9/8 9/15 9/22 10/6 10/10 10/20 11/4 11/17 11/24 12/15 12/22 12/29 9/8 9/15 9/22 10/6 10/10 10/10 11/17 12/15 12/29 12/29 12/15 12/29 12/29 10/6 10/10	VS CIN VS MIN ® PIT ® DET VS NO VS NYG ® WAS ® GB VS DET VS BAL ® STL ® MIN VS DAL © CLE ® PHI VS GB VS CIN VS MIN ® PIT VS NO VS NYG ® WAS ® GB VS CIN VS MIN S PIT VS NO VS NYG WAS ® GB	Wootton McClellin Wootton McClellin McClellin McClellin McClellin Bass Wootton McClellin Anderson	Melton Melton Melton Collins Wootton Ratliff Wootton Wootton LCB Jennings	Paea Paea Paea Paea Paea Collins Cohen Paea Paea Paea Paea Paea Paea Paea Pa	Peppers Vight Wright	Briggs Briggs Briggs Briggs Briggs Briggs Briggs Briggs Briggs Frey (3CB) Frey (3CB) Frey (3CB) Greene Greene Greene Greene Coreene Briggs Briggs Briggs ES Conte	Williams Williams Williams Williams Williams Bostic
9/8 9/15 9/22 9/22 10/6 10/10 11/4 11/10 11/17 12/9 12/15 12/22 12/29 9/8 9/15 9/22 9/29 10/6 10/6 10/20 11/4 11/24 12/1 12/9 12/1 12/1 12/1 12/1 12/1 12/1	VS CIN VS MIN OP PIT OF DET VS NO VS NYG OF WAS OF GE	Wootton McClellin Wootton McClellin Anderson	Melton Melton Melton Collins Wootton Uce Jennings	Paea Paea Paea Paea Paea Paea Collins Cohen Paea Paea Paea Paea Paea Ratliff Ratliff Ratliff Ratliff Ratliff Ratliff Ratliff Rillman Tillman Tillman Bowman Tillman Bowman Bowman	Peppers Vight Wright	Briggs Briggs Briggs Briggs Briggs Briggs Briggs Briggs Frey (3CB) Frey (3CB) Frey (3CB) Greene Greene Greene Greene Content Conte	Williams Williams Williams Frey (3CB) Frey (3CB) Frey (3CB) Frey (3CB) Williams Bostic
9/8 9/15 9/22 10/6 10/10 10/10 11/14 11/10 11/17 12/9 12/12 12/29 9/8 9/15 9/15 9/12 9/29 10/6 10/10 10/20 11/4 11/10 11/17 11/24	VS CIN VS MIN OP PIT OF DET VS NO VS NYG OF WAS OF GE	Wootton McClellin Wootton McClellin McClellin McClellin McClellin McClellin Bass Wootton McClellin Anderson	Melton Melton Melton Collins Wootton UCB Jennings	Paea Paea Paea Paea Paea Collins Cohen Paea Paea Paea Paea Paea Paea Paea Pa	Peppers Viight Wright	Briggs Briggs Briggs Briggs Briggs Briggs Briggs Briggs Briggs Frey (3CB) Frey (3CB) Frey (3CB) Greene Greene Greene Greene Coreene Briggs Briggs FS Conte	Williams Williams Williams Williams Frey (3CB) Frey (3CB) Frey (3CB) Williams Bostic Bostic Bostic Bostic Bostic Bostic Bostic Fostic Bostic Fostic Bostic Fostic F
9/8 9/15 9/22 10/6 10/10 10/10 11/14 11/10 11/17 12/19 12/15 12/29 12/29 12/29 10/6 10/10 10/10 11/17 11/17 11/17 11/17 11/17 11/17 11/17 11/17 11/17 11/17 11/17 11/17	VS CIN VS MIN OP PIT OP DET VS NO VS NYG OP WAS OP GB VS DET VS BAL OP STL OP MIN VS DAL OP CLE OP PHI VS GB VS CIN VS MIN OP PIT VS NO VS NYG OP GB VS DET VS BAL OP GB VS DET VS BAL OP GB VS DET VS BAL OP GB O	Wootton McClellin Wootton McClellin McClellin McClellin McClellin McClellin Bass Wootton McClellin Anderson	Melton Melton Melton Collins Wootton Uce Jennings	Paea Paea Paea Paea Paea Paea Collins Cohen Paea Paea Paea Paea Paea Paea Paea Pa	Peppers Viright Wright Steltz	Briggs Briggs Briggs Briggs Briggs Briggs Briggs Briggs Briggs Frey (3CB) Frey (3CB) Frey (3CB) Greene Greene Greene Briggs Briggs FS Conte	Williams Williams Williams Williams Williams Bostic Bostic Bostic Bostic Bostic Bostic Bostic Frey (3CB) Williams Postic Bostic Frey (3CB) Pollesh Podlesh
9/8 9/15 9/22 9/29 10/6 10/10 10/20 11/4 11/10 11/17 11/24 12/9 12/15 12/22 12/29 9/8 9/15 9/22 10/6 10/10 10/20 10/10 11/17 11/14 11/10 11/17 11/12 11/24	VS CIN VS MIN  ® PIT  ® DET VS NO VS NYG  ® WAS  ® GB VS DET VS BAL  ® STL  ® MIN VS DAL  © CLE  ® PHI VS GB  VS CIN VS MIN  ® PHI © DET VS NO VS NYG  © WAS  © GB VS CIN VS NYG  © WAS  © GB VS DET VS NO VS NYG  © WAS  © GB VS DET VS BAL  © STL  © MIN VS DAL	Wootton McClellin Wootton McClellin McClellin McClellin McClellin McClellin Bass Wootton McClellin Anderson	Melton Melton Melton Collins Wootton Jennings	Paea Paea Paea Paea Paea Paea Collins Cohen Paea Paea Paea Paea Paea Paea Ratliff Ratl	Peppers Vight Wright	Briggs Briggs Briggs Briggs Briggs Briggs Briggs Briggs Briggs Frey (3CB) Frey (3CB) Frey (3CB) Greene Greene Greene Greene Coreene Briggs Briggs FS Conte	Williams Williams Williams Williams Frey (3CB) Frey (3CB) Frey (3CB) Williams Bostic Bostic Bostic Bostic Bostic Bostic Bostic Bostic Frey (3CB) Podlesh
9/8 9/15 9/22 9/29 10/6 10/10 10/10 11/17 11/10 11/17 12/9 9/8 9/8 9/15 9/22 9/29 10/6 10/10 10/20 11/4 11/17 11/24 12/1 12/19 12/15	VS CIN VS MIN OP PIT OF DET VS NO VS NYG OF WAS OF GE	Wootton McClellin Wootton McClellin McClellin McClellin McClellin Bass Wootton McClellin Anderson	Melton Melton Melton Collins Wootton Uce Jennings	Paea Paea Paea Paea Paea Paea Collins Cohen Paea Paea Paea Paea Paea Cohen Paea Paea Ratliff Ratliff Ratliff Ratliff Ratliff Ratliff Ratliff Roman Tillman Tillman Tillman Tillman Tillman Tillman Bowman Bowman Bowman	Peppers Viright Wright	Briggs Briggs Briggs Briggs Briggs Briggs Briggs Briggs Briggs Frey (3CB) Frey (3CB) Frey (3CB) Greene Greene Greene Greene Greene Conte	Williams Williams Williams Frey (3CB) Frey (3CB) Frey (3CB) Frey (3CB) Williams Bostic Bostic Bostic Bostic Bostic Bostic Bostic Bostic Fostic Bostic Frey (3CB) Podlesh
9/8 9/15 9/22 9/29 9/29 10/6 10/10 11/4 11/10 11/17 11/29 12/15 12/29 12/29 9/8 9/15 9/22 9/29 10/6 10/10 10/20 11/4 11/10 11/17 11/17 11/17 11/17 11/17	VS CIN VS MIN  ® PIT  ® DET VS NO VS NYG  ® WAS  ® GB VS DET VS BAL  ® STL  ® MIN VS DAL  © CLE  ® PHI VS GB  VS CIN VS MIN  ® PHI © DET VS NO VS NYG  © WAS  © GB VS CIN VS NYG  © WAS  © GB VS DET VS NO VS NYG  © WAS  © GB VS DET VS BAL  © STL  © MIN VS DAL	Wootton McClellin Wootton McClellin McClellin McClellin McClellin McClellin Bass Wootton McClellin Anderson	Melton Melton Melton Collins Wootton Jennings	Paea Paea Paea Paea Paea Paea Collins Cohen Paea Paea Paea Paea Paea Paea Ratliff Ratl	Peppers Vight Wright	Briggs Briggs Briggs Briggs Briggs Briggs Briggs Briggs Briggs Frey (3CB) Frey (3CB) Frey (3CB) Greene Greene Greene Greene Coreene Briggs Briggs FS Conte	Williams Williams Williams Frey (3CB) Frey (3CB) Frey (3CB) Frey (3CB) Williams Bostic Bostic Bostic Bostic Bostic Bostic Bostic Bostic Frey (3CB) Podlesh

# PRESEASON STATS



WON 2. L	nst 2										
08/09		arolina				L	17	-24	70	0,700	
08/15		DIEGO				w		3-28		0,926	
08/23		akland				w		4-26		.946	
08/29		/ELAND				L	16	5-18		9,868	
							Bea	rs		Opp	
Total Fire	st Dow	ns					6	64		76	
Rushi	ng						2	27		23	
Passii	ng						3	35		49	
Penalt	ty							2		4	
3rd Do	own: N	lade/At	t				20/5	54	16	/49	
3rd Do	own Po					37.0	1%	32	2.7%		
4th Do	own: N	lade/At	t				0	/1		2/4	
4th Do	own P	ct.					0.0	1%	50	.0%	
Possess	ion Av	g.					31:1	14	28	3:47	
Total Net		-					116	-	-	363	
Avg. P	er Gan	ne					292		-	8.04	
Total I	Plays						23	-		250	
Avg. P	er Play	/						.9		5.5	
Net Yard							49		412		
	er Gar						123	103.0			
	Rushe						11	111			
Net Yard							67	951			
	er Gan						168		37.8		
		ls Lost					13/10		/69		
	Yards				776			-	1020		
		ompleti	ons				113/7	-		)/79	
	letion						64.6	60	.8%		
	iterce						9/43	5	17/4	9	
Punts/Av Net Punt							37			16.5 16.4	
Penaltie							رد 28/21		_	180	
Fumbles								/4	23/	8/5	
Touchdo		.031						10		12	
Rushi								6		3	
Passii	5							3		7	
Returi								1		2	
										_	
SCORE B	Y PER	OD			1	2	3	4	OT	Tot	
BEARS				4	-	26	10	23	0	100	
Opponer	nts				7	20	44	25	0	96	
SCORING	i	TDs:			Rt K			FG		Pts	
R.Gould		0	0	0	0	10/		10/11	0	40	
M.Bush		3	3	0	0	0/	0	0/0	0	18	

opponents				,	20	44	23	U	30
SCORING	TDs:	Ru	-Pa-	Rt K	PA	ιT	FG	2Pt	Pts
R.Gould	0	0	0	0	10/1	10	10/11	0	40
M.Bush	3	3	0	0	0/0	0	0/0	0	18
M.Forte	2	1	1	0	0/0	0	0/0	0	12
M.Ford	2	2	0	0	0/0	0	0/0	0	12
B.Marshall	1	0	1	0	0/0	0	0/0	0	6
J.Anderson	1	0	1	0	0/0	0	0/0	0	6
J.Bostic	1	0	0	1	0/0	כ	0/0	0	6
BEARS	10	6	3	1	10/	10	10/11	0	100
Opponents	12	3	7	2	9/9	9	5/7	0	96
2-Pt. Conversions: BEARS: 0/0, Opponents: 0/3									
SACKS: N Collin	< 2 n f	٦ Ws	shir	nator	10	K Mor	re 1 N	S McI	Clellin

**SACKS:** N.Collins 2.0, C.Washington 1.0, K.Moore 1.0, S.McClellin 1.0, C.Wootton 1.0, J.Thomas 1.0, C.Tillman 1.0, C.Tupou 1.0 **Team:** 9.0, Opponents: 13.0

<u> </u>
0
0
0
1
50+
2/3
2/3

 $\begin{array}{l} \textbf{Gould:} \ (356) (236,256,286,486) (456,536) (526,216,446,57N) \\ \textbf{Opponents:} \ (506) (\ ) (49N,586,306) (41N,326,406) \end{array}$ 

	No	Yds	Avg	Lg	TD
M.Ford	39	149	3.8	27	2
M.Forté	15	149	9.9	58	1
M.Bush	22	59	2.7	10t	3
A.Allen	13	51	3.9	18	0
H.Unga M.Blanchard	11 5	46 30	4.2 6.0	13 10	0
J.Cutler	2	13	6.5	13	0
J.McCown	4	0	0.0	1	0
J.Palmer	2	-2	-1.0	-1	0
BEARS	113	495	4.4	58	6
Opponents	111	412	3.7	25t	3
RECEIVING	No	Yds	Avg	Lg	TD
A.Jeffery M.Ford	8 8	90 65	11.3 8.1	22 13	0
T.Toliver	7	63	9.0	14	0
J.Anderson	6	91	15.2	37	1
M.Wilson	5	96	19.2	58	Ö
F.Onobun	4	45	11.3	20	0
E.Weems	4	39	9.8	11	Ö
B.Marshall	4	38	9.5	19	1
H.Unga	4	31	7.8	11	0
B.Golden	4	28	7.0	14	0
M.Forté	3	38	12.7	32t	1
D.Aromashodu	3	18	6.0	7	0
M.Bush	3	18	6.0	13	0
J.Lenz	2	47	23.5	40	0
S.Maneri	2	16	8.0	8	0
G.Miller	2	9	4.5	8	0
J.Jackson M.Bennett	1 1	23 16	23.0 16.0	23 16	0
A.Allen	1	3	3.0	3	0
K.Adams	i	2	2.0	2	0
BEARS	73	776	10.6	58	3
Opponents	79	1020	12.9	45	7
INTERCEPTIONS	No	Yds	Avg	Lg	TD
INTERCEPTIONS J.Bostic	<b>No</b>	<b>Yds</b> 51	<b>Avg</b> 51.0	<b>Lg</b> 51t	<u>TD</u>
INTERCEPTIONS J.Bostic J.Franklin	No 1 1	<b>Yds</b> 51 21	<b>Avg</b> 51.0 21.0	<b>Lg</b> 51t 21	<b>TD</b> 1 0
INTERCEPTIONS J.Bostic J.Franklin D.Hurst	No 1 1 1	<b>Yds</b> 51 21 17	<b>Avg</b> 51.0 21.0 17.0	<b>Lg</b> 51t 21 17	1 0 0
INTERCEPTIONS J.Bostic J.Franklin D.Hurst C.Wilson	No 1 1 1	Yds 51 21 17 12	51.0 21.0 17.0 12.0	<b>Lg</b> 51t 21 17 12	1 0 0 0
INTERCEPTIONS J.Bostic J.Franklin D.Hurst C.Wilson Z.Bowman	No 1 1 1 1	7ds 51 21 17 12 9	51.0 21.0 17.0 12.0 9.0	<b>Lg</b> 51t 21 17 12	1 0 0 0 0
INTERCEPTIONS J.Bostic J.Franklin D.Hurst C.Wilson Z.Bowman T.Jennings	No 1 1 1 1 1	7ds 51 21 17 12 9	Avg 51.0 21.0 17.0 12.0 9.0 2.0	51t 21 17 12 9 2	1 0 0 0 0
INTERCEPTIONS  J.Bostic  J.Franklin  D.Hurst  C.Wilson  Z.Bowman  T.Jennings  C.Conte	No 1 1 1 1 1 1 1 1 1 1 1	Yds 51 21 17 12 9 2	Avg 51.0 21.0 17.0 12.0 9.0 2.0	Lg 51t 21 17 12 9 2	1 0 0 0 0 0
INTERCEPTIONS  J.Bostic J.Franklin D.Hurst C.Wilson Z.Bowman T.Jennings C.Conte S.McManis	No 1 1 1 1 1	7ds 51 21 17 12 9	51.0 21.0 17.0 12.0 9.0 2.0 1.0	51t 21 17 12 9 2	1 0 0 0 0
INTERCEPTIONS  J.Bostic  J.Franklin  D.Hurst  C.Wilson  Z.Bowman  T.Jennings  C.Conte	No 1 1 1 1 1 1 1 1 1 1 1 1 1 1 1 1 1 1 1	7ds 51 21 17 12 9 2 1 0	Avg 51.0 21.0 17.0 12.0 9.0 2.0	Lg 51t 21 17 12 9 2 1	1 0 0 0 0 0
INTERCEPTIONS J.Bostic J.Franklin D.Hurst C.Wilson Z.Bowman T.Jennings C.Conte S.McManis I.Frey	No 1 1 1 1 1 1 1 1 1 1 1 1 1 1 1 1 1 1 1	7ds 51 21 17 12 9 2 1 0 0	51.0 21.0 17.0 12.0 9.0 2.0 1.0 0.0	51t 21 17 12 9 2 1 0	1 0 0 0 0 0 0
INTERCEPTIONS J.Bostic J.Franklin D.Hurst C.Wilson Z.Bowman T.Jennings C.Conte S.McManis I.Frey BEARS Opponents PUNT RETURNS	No 1 1 1 1 1 1 1 1 9 5	Yds 51 21 17 12 9 2 1 0 0 113 91	Avg 51.0 21.0 17.0 12.0 9.0 2.0 1.0 0.0 12.6 18.2 Yds	Lg 51t 21 17 12 9 2 1 0 0 51t 60t	TD 1 0 0 0 0 0 0 0 0 1 2 Lg TD
INTERCEPTIONS  J.Bostic J.Franklin D.Hurst C.Wilson Z.Bowman T.Jennings C.Conte S.McManis L.Frey BEARS Opponents  PUNT RETURNS J.Lenz	No 1 1 1 1 1 1 1 1 9 5	Yds 51 21 17 12 9 2 1 0 0 113 91	Avg 51.0 21.0 17.0 12.0 9.0 2.0 1.0 0.0 12.6 18.2 Yds	Lg 51t 21 17 12 9 2 1 1 0 0 0 51t 60t Avg 8.6	TD 1 0 0 0 0 0 0 0 0 1 2 Lg TD 23 0
INTERCEPTIONS  J.Bostic J.Franklin D.Hurst C.Wilson Z.Bowman T.Jennings C.Conte S.McManis I.Frey BEARS Opponents  PUNT RETURNS J.Lenz D.Hester	No 1 1 1 1 1 1 1 1 1 1 1 5 8 5 Rec	Yds 51 21 17 12 9 2 1 0 0 113 91 et FC 7 0 2	Avq 51.0 21.0 17.0 12.0 9.0 2.0 1.0 0.0 0.0 12.6 18.2 Yds 60 2	Lg 51t 21 17 12 9 2 1 0 0 51t 60t Avg 8.6 1.0	10000000000000000000000000000000000000
INTERCEPTIONS J.Bostic J.Franklin D.Hurst C.Wilson Z.Bowman T.Jennings C.Conte S.McManis I.Frey BEARS Opponents  PUNT RETURNS J.Lenz D.Hester E.Weems	No 1 1 1 1 1 1 1 1 1 9 5	Yds 51 21 17 12 9 2 1 0 0 113 91 et FC 2 1 1 0	Avg 51.0 21.0 17.0 9.0 2.0 1.0 0.0 0.0 12.6 18.2 Yds 60 2	Lg 51t 21 17 12 9 2 1 0 0 51t 60t 60t 61.0 13.0	TD 1 0 0 0 0 0 0 0 0 0 0 1 2 2 Lg TD 23 0 1 0 13 0
INTERCEPTIONS  J.Bostic J.Franklin D.Hurst C.Wilson Z.Bowman T.Jennings C.Conte S.McManis I.Frey BEARS Opponents  PUNT RETURNS J.Lenz D.Hester	No 1 1 1 1 1 1 1 1 1 1 1 5 8 5 Rec	Yds 51 21 17 12 9 2 1 0 0 113 91 ext FC 7 0 1 1 1 1 1 1 1 1 1 1 1 1 1 1 1 1 1 1	Avq 51.0 21.0 17.0 12.0 9.0 2.0 1.0 0.0 0.0 12.6 18.2 Yds 60 2	Lg 51t 21 17 12 9 2 1 1 0 0 51t 60t 60t 60t 7.5 12 13.0 7.5	10000000000000000000000000000000000000
INTERCEPTIONS J.Bostic J.Franklin D.Hurst C.Wilson Z.Bowman T.Jennings C.Conte S.McManis L.Frey BEARS Opponents  PUNT RETURNS J.Lenz D.Hester E.Weems BEARS BEARS	No 1 1 1 1 1 1 1 1 1 1 9 5	Yds 51 21 17 12 9 2 1 0 0 113 91 ext FC 7 0 1 1 1 1 1 1 1 1 1 1 1 1 1 1 1 1 1 1	Avg 51.0 21.0 17.0 12.0 9.0 2.0 0.0 0.0 12.6 18.2 Yds 60 2 13 75 73	Lg 51t 21 17 12 9 2 1 1 0 0 51t 60t 60t 60t 7.5 12 13.0 7.5	TD 1 0 0 0 0 0 0 0 0 0 0 1 2 2 3 0 0 13 0 23 0
INTERCEPTIONS J.Bostic J.Franklin D.Hurst C.Wilson Z.Bowman T.Jennings C.Conte S.McManis L.Frey BEARS Opponents  PUNT RETURNS J.Lenz D.Hester E.Weems BEARS Opponents  DOPponents	No 1 1 1 1 1 1 1 1 1 9 5	Yds 511 21 17 12 9 2 1 0 0 13 193 91 22 1 0 1 1 1 1 1 1 1 1 1 1 1 1 1 1 1 1	Avg 51.0 21.0 21.0 17.0 12.0 9.0 0.0 0.0 12.6 60 2 13 75	51t 21 17 12 9 2 2 1 0 0 51t 60t 60t 13.0 7.5 6.1	TD 1 0 0 0 0 0 0 1 2 Lg TD 23 0 1 0 13 0 23 0 23 0
INTERCEPTIONS J.Bostic J.Franklin D.Hurst C.Wilson Z.Bowman T.Jennings C.Conte S.McManis L.Frey BEARS Opponents  PUNT RETURNS J.Lenz D.Hester E.Weems BEARS Opponents  KICK RETURNS	No 1 1 1 1 1 1 1 1 1 9 5 Res 2 10 12 No	Yds 51 21 17 12 9 2 1 0 0 113 91 2t FC 7 0 1 1 1 1 1 1 1 1 1 1 1 1 1 1 1 1 1 1	8vg 51.0 21.0 17.0 12.0 9.0 0.0 0.0 12.6 60 2 13 75 73	Lg 51t 211 17 12 9 2 2 1 0 0 51t 60t 60t 1.0 13.0 7.5 6.1 Lg	TD 1 0 0 0 0 0 0 1 2 1 0 1 0 1 2 1 0 1 0 1
INTERCEPTIONS J.Bostic J.Franklin D.Hurst C.Wilson Z.Bowman T.Jennings C.Conte S.McManis LFrey BEARS Opponents PUNT RETURNS J.Lenz D.Hester E.Weems BEARS Opponents  KICK RETURNS M.Ford	No N	Yds 51 21 17 12 9 2 1 0 0 13 91 22 1 1 0 10 13 91 23 4 4 368 92 22	Avg 51.0 21.0 17.0 12.0 9.0 2.0 0.0 0.0 0.0 12.6 18.2 Yds 60 2 13 75 73 Avg 33.5 30.7 22.0	Lg 51t 21 17 12 9 2 1 0 0 51t 60t 60t 1.0 13.0 7.5 6.1 100 455 22	TD 1 0 0 0 0 0 0 0 0 0 0 0 0 0 0 0 0 0 0
INTERCEPTIONS J.Bostic J.Franklin D.Hurst C.Wilson Z.Bowman T.Jennings C.Conte S.McManis L.Frey BEARS Opponents  PUNT RETURNS J.Lenz D.Hester E.Weems BEARS Opponents  KICK RETURNS M.Ford D.Hester B.Golden T.Toliver	No N	Yds 51 21 17 12 9 2 1 1 0 0 113 91 2 1 0 2 1 1 0 2 1 1 0 2 1 1 0 2 1 1 1 0 1 1 1 1	Avg 51.0 21.0 17.0 12.0 9.0 0.0 0.0 0.0 12.6 60 2 13 75 73 Avg 33.5 30.7 22.0 14.0	Lg 51t 21 17 12 9 2 2 1 1 0 0 51t 60t 13.0 13.0 13.0 145 222 14	TD 1 1 0 0 0 0 0 0 0 0 0 1 1 2 2 3 0 0 23 0 0 0 0 0 0 0 0 0 0 0 0 0
INTERCEPTIONS J.Bostic J.Franklin D.Hurst C.Wilson Z.Bowman T.Jennings C.Conte S.McManis L.Frey BEARS Opponents  PUNT RETURNS J.Lenz D.Hester E.Weems BEARS Opponents  KICK RETURNS M.Ford D.Hester B.Golden T.Toliver BEARS	No N	Yds 51 21 17 12 9 2 1 0 0 113 91 2t FC 7 0 1 1 1 0 0 1 1 2 1 0 0 1 4 4 496	Avg 51.0 21.0 12.0 9.0 0.0 0.0 12.6 18.2 Yds 60 2 13 75 73 33.5 30.7 22.0 14.0 31.0	Lg 51t 21 177 122 9 9 2 2 1 1 0 0 51t 60t 13.0 13.0 13.0 145 22 2 14 100 145 22 2 14 100 100 100 100 100 100 100 100 100	TD 1 1 0 0 0 0 0 0 0 0 0 0 0 0 0 0 0 0 0
INTERCEPTIONS J.Bostic J.Franklin D.Hurst C.Wilson Z.Bowman T.Jennings C.Conte S.McManis L.Frey BEARS Opponents  PUNT RETURNS J.Lenz D.Hester E.Weems BEARS Opponents  KICK RETURNS M.Ford D.Hester B.Golden T.Toliver	No N	Yds 51 21 17 12 9 2 1 1 0 0 113 91 2 1 0 2 1 1 0 2 1 1 0 2 1 1 0 2 1 1 1 0 1 1 1 1	Avg 51.0 21.0 17.0 12.0 9.0 0.0 0.0 0.0 12.6 60 2 13 75 73 Avg 33.5 30.7 22.0 14.0	Lg 51t 21 17 12 9 2 2 1 1 0 0 51t 60t 13.0 13.0 13.0 145 222 14	TD 1 1 0 0 0 0 0 0 0 0 0 1 1 2 2 3 0 0 23 0 0 0 0 0 0 0 0 0 0 0 0 0

PASSING	Att	Cmp	Yds	Cmp%	Yd/Att	TD	TD%	Int	Int%	Lg	Sack/Lost	Rating
J.Cutler	34	22	236	64.7%	6.9	2	5.9%	2	5.9%	32t	3/18	80.0
M.Blanchard	19	16	192	84.2%	10.1	0	0.0%	1	5.3%	58	6/52	86.8
T.Edwards	17	10	135	58.8%	7.9	0	0.0%	1	5.9%	40	2/15	59.7
J.Palmer	18	12	116	66.7%	6.4	1	5.6%	0	0.0%	37	1/9	103.0
J.McCown	25	13	97	52.0%	3.9	0	0.0%	1	4.0%	16	1/8	44.9
BEARS	113	73	776	64.6%	6.9	3	2.7%	5	4.4%	58	13/102	74.9
Opponents	130	79	1020	60.8%	7.8	7	5.4%	9	6.9%	45	9/69	74.5



### CHICAGO BEARS 2013 GAME SUMMARIES



CINCINNATI 7 7 7 0 21 CHICAGO 7 3 7 7 24

BEARS - M. Bennett 8 pass from J. Cutler (R. Gould kick) (7-36, 3:10). BENGALS - A. Green 2 pass from A. Dalton (M. Nugent kick) (9-97, 4:17). BENGALS - A. Green 45 pass from A. Dalton (M. Nugent kick) (8-91, 4:09). BEARS - R. Gould 58 FG (4-4, 0:31). BENGALS - B. Green-Ellis 5 run (M. Nugent kick) (12-80, 7:08). BEARS - M. Forte 1 run (R. Gould kick) (9-80, 4:30). BEARS - B. Marshall 19 pass from J. Cutler (R. Gould kick) (8-81 4-41)

	Bengals	Bears
First downs	18	17
Total net yards	340	323
Rushes-yards	21-63	28-81
Att-comp-net	33-26-277	33-21-242
Times thrown-yds lost	1-5	0-0
Int-Total TDs	2-3	1-3
Punts - avg	4-48.3	5-46.4
Penalties-yards	8-84	4-59
Fumbles-lost	2-1	0-0
Time of possession	28:30	31:30

### RUSHING

BENGALS - B. Green-Ellis 14-25, TD; G. Bernard 4-22; M. Jones 1-14: A. Dalton 2-2.

BEARS - M. Forte 19-50, TD; J. Cutler 3-16; M. Bush 6-15.

#### RECEIVING

BENGALS - A. Green 9-162, 2 TDs; T. Eifert 5-47; J. Gresham 5-35: M. Sanu 4-19: G. Bernard 1-8: M. Jones 1-7: B. Green-Ellis

BEARS - B. Marshall 8-104, TD; A. Jeffery 5-42; M. Forte 4-41; M. Bennett 3-49. TD: E. Bennett 1-6.

BENGALS - A. Dalton 33-26-282, 2 TDs. 2 INTs. BEARS - J. Cutler 33-21-242, 2 TDs, INT.

#### PUNT RETURNS

BENGALS - A. Jones 1-13. BEARS - D. Hester 2-1.

#### KICKOFF RETURNS

BENGALS - None. BEARS - D. Hester 1-31.

#### INTERCEPTIONS

BENGALS - V. Burfict 1-12. BEARS - C. Tillman 2-41.

#### SACKS

BENGALS - None.

BEARS - S. McClellin 0.5-2.5; S. Paea 0.5-2.5.



### Game 2

Bears 31, Vikings 30 Soldier Field (62,181) Sunday, September 15, 2013

MINNESOTA	7	14	3	6	30
CHICAGO	14	10	0	7	31

VIKINGS - C. Patterson 105 kickoff return (B. Walsh kick). BEARS - M. Bennett 1 pass from J. Cutler (R. Gould kick) (5-32, 2:35). BEARS - B. Marshall 34 pass from J. Cutler (R. Gould kick) (3-86, 1:06). VIKINGS - B. Robinson 61 fumble return (B. Walsh kick). BEARS - T. Jennings 44 INT return (R. Gould kick). VIKINGS - K. Rudolph 20 pass from C. Ponder (B. Walsh kick) (6-75, 1:40). BEARS - R. Gould 20 FG (9-78, 1:11). VIKINGS - B. Walsh 28 FG (13-81, 5:45). VIKINGS - B. Walsh 28 FG (13-79, 6:49). VIKINGS - B. Walsh 22 FG (8-43, 3:13). BEARS - M. Bennett 16 pass from J. Cutler (R. Gould kick) (10-66, 3:05).

	Vikings	Bears
First downs	19	24
Total net yards	350	411
Rushes-yards	33-123	27-127
Att-comp-net	30-16-227	38-27-284
Times thrown-yds lost	1-0	1-8
Int-Total TDs	1-3	2-4
Punts - avg	3-56.7	3-37.0
Penalties-yards	3-25	4-35
Fumbles-lost	2-2	2-2
Time of possession	29:26	30:34

#### RUISHING

VIKINGS - A. Peterson 26-100; C. Ponder 6-18; T. Gerhart 1-5. BEARS - M. Forte 20-88; A. Jeffery 2-30; J. Cutler 3-9; M. Bush 2-0.

### RECEIVING

VIKINGS - G. Jennings 5-84; K. Rudolph 3-42, TD; J. Simpson 2-49: C. Patterson 2-14; J. Wright 1-21; A. Peterson 1-7; J. Carlson 1-7: T. Gerhart 1-3.

BEARS - M. Forte 10-73; B. Marshall 7-113, TD; M. Bennett 7-76, 2 TDs; E. Bennett 2-19; A. Jeffery 1-11.

VIKINGS - C. Ponder 30-16-227, TD, INT. BEARS - J. Cutler 38-27-292, 3 TDs, 2 INTs.

#### **PUNT RETURNS**

VIKINGS - None. BEARS - None.

#### KICKOFF RETURNS

VIKINGS - C. Patterson 3-149, TD; J. Carlson 1-1. BEARS - D. Hester 5-249; Jo. Anderson 1-14.

### INTERCEPTIONS

VIKINGS - K. Williams 1-0; H. Smith 1-0. BEARS - T. Jennings 1-44, TD.

### SACKS

VIKINGS - J. Allen 1-8. BEARS - C. Wootton 1-0.

### 2013 GAME SUMMARIES





CHICAGO	17	7	3	13	40
PITTSBURGH	0	10	10	3	23

BEARS - R. Gould 47 FG (13-51, 6:58). BEARS - M. Forte 5 run (R. Gould kick) (4-17, 1:37). BEARS - M. Bush 1 run (R. Gould kick) (5-60, 1:56). STEELERS - S. Suisham 27 FG (9-71, 3:25). BEARS - M. Wright 38 INT return (R. Gould kick), STEELERS - A. Brown 33 pass from B. Roethlisberger (S. Suisham kick) (6-75, 2:30). BEARS - R. Gould 32 FG (6-14, 3:23). STEELERS - S. Suisham 36 FG (10-62, 5:16). STEELERS - A. Brown 21 pass from B. Roethlisberger (S. Suisham kick) (3-69, 1:30). STEELERS - S. Suisham 44 FG (11-52, 4:31). BEARS - E. Bennett 17 pass from J. Cutler (R. Gould kick) (9-74, 4:50). BEARS - J. Peppers 42 fumble return (kick blocked).

	Bears	Steelers
First downs	15	21
Total net yards	258	459
Rushes-yards	28-107	21-80
Att-comp-net	30-20-151	41-26-379
Times thrown-yds lost	2-8	3-27
Int-Total TDs	0-5	2-2
Punts - avg	6-47.0	2-29.5
Penalties-yards	3-25	6-59
Fumbles-lost	1-0	4-3
Time of possession	31:36	28:24

BEARS - M. Forte 16-87, TD; J. Cutler 4-11; M. Bush 8-9, TD. STEELERS - J. Dwyer 12-39; F. Jones 7-34; B. Roethlisberger 2-7.

### RECEIVING

BEARS - A. Jeffery 7-51; B. Marshall 5-52; M. Forte 4-24; E. Bennett 2-22, TD: M. Bennett 2-10

STEELERS - A. Brown 9-196, 2 TDs; E. Sanders 4-39; J. Cotchery 3-52; H. Miller 3-35; D. Johnson 2-51; F. Jones 2-13; J. Dwyer 1-9; D. Paulson 1-6; W. Johnson 1-5.

### PASSING

BEARS - J. Cutler 30-20-159, TD.

STEELERS - B. Roethlisberger 41-26-406, 2 TDs, 2 INTs.

### **PUNT RETURNS**

BEARS - None.

STEELERS - A. Brown 2-4.

#### KICKOFF PETLIPNS

BEARS - J. Anderson 2-32: D. Hester 2-26. STEELERS - F. Jones 2-48.

### INTERCEPTIONS

BEARS - M. Wright 1-38, TD; C. Conte 1-13 STEELERS - None.

### SACKS

BEARS - D. Williams 2-18; L. Briggs 1-9. STEELERS - L. Woodley 1-6; B. Keisel 1-2.



# Game 4 Lions 40, Bears 32 Ford Field (64,552) Sunday, September 29, 2013

CHICAGO	3	10	3	16	32
DETROIT	3	27	7	3	40

BEARS - R. Gould 34 FG (7-54, 3:21). LIONS - D. Akers 23 FG (11-78, 5:56). LIONS - D. Akers 31 FG (5-18, 1:46). BEARS - M. Forte 53 run (R.Gould kick) (2-80, 0:44). LIONS - D. Akers 41 FG (8-61, 3:25). LIONS - M. Stafford 1 run (D. Akers kick) (4-22, 2:03). LIONS - C. Johnson 2 pass from M. Stafford (D. Akers kick) (1-2, 0:04). LIONS - R. Bush 37 run (D. Akers kick) (2-51, 0:52). BEARS - R. Gould 28 FG (4-36, 0:20). BEARS - R. Gould 25 FG (6-73, 2:22). LIONS - N. Fairley 4 fumble return (D. Akers kick). LIONS - D. Akers 43 FG (8-56, 4:17). BEARS - A. Jeffery 14 pass from J. Cutler (J. Cutler-A. Jeffery pass) (12-77, 4:57). BEARS - E. Bennett 10 pass from J. Cutler (J. Cutler-B. Marshall pass) (8-60, 2:16).

	Bears	Lions
First downs	18	23
Total net yards	417	387
Rushes-yards	16-131	30-159
Att-comp-net	47-27-286	35-23-228
Times thrown-yds lost	3-31	1-14
Int-Total TDs	3-3	1-4
Punts - avg	5-40.2	3-50.0
Penalties-yards	4-30	3-25
Fumbles-lost	2-1	4-2
Time of possession	28:11	31:49

### RUSHING

BEARS - M. Forte 14-95, TD; A. Jeffery 1-27; J. Cutler 1-9. LIONS - R. Bush 18-139, TD; J. Bell 7-12; M. Stafford 5-8, TD.

BEARS - M. Bennett 8-90; B. Marshall 7-79; A. Jeffery 5-107, TD M. Forte 5-22: F. Bennett 2-19. TD:

LIONS - B. Pettigrew 7-54; C. Johnson 4-44, TD; R. Bush 4-34; J. Bell 4-30; K. Durham 3-58; T. Scheffler 1-22.

### PASSING

BEARS - J. Cutler 47-27-317, 2 TDs. 3 INTs LIONS - M. Stafford 35-23-242, TD, INT.

### PUNT RETURNS

BEARS - D. Hester 2-17.

LIONS - M. Spurlock 1-57.

### KICKOFF RETURNS

BEARS - D. Hester 6-147. LIONS - M. Spurlock 3-62.

### INTERCEPTIONS

BEARS - M. Wright 1-8.

LIONS - L. Delmas 2-2; G. Quinn 1-42.

BEARS - J. Peppers 1-14.

LIONS - N. Suh 2-22; S. Tulloch 1-9.



### CHICAGO BEARS 2013 GAME SUMMARIES



# Game 5 Saints 26, Bears 18

Soldier Field (62,361) Sunday, October 6, 2013

NEW ORLEANS	6	14	3	3	26
CHICAGO	0	7	3	8	18

SAINTS - G. Hartley 47 FG (10-39, 5:23). SAINTS - G. Hartley 19 FG (4-5, 1:27). SAINTS - P. Thomas 2 pass from D. Brees (G. Hartley kick) (6-72, 3:22). BEARS - A. Jeffery 3 pass from J. Cutler (R. Gould kick) (7-80, 3:16). SAINTS - P. Thomas 25 pass from D. Brees (G. Hartley kick) (7-71, 2:18). SAINTS - G. Hartley 36 FG (13-60, 6:57). BEARS - R. Gould 27 FG (9-71, 3:07). SAINTS - G. Hartley 48 FG (12-44, 5:39). BEARS - B. Marshall 2 pass from J. Cutler (M. Forte run) (4-82, 0:50).

	Saints	Bears
First downs	17	20
Total net yards	347	434
Rushes-yards	29-64	18-94
Att-comp-net	35-29-283	33-24-340
Times thrown-yds lost	1-5	3-18
Int-Total TDs	0-2	0-2
Punts - avg	4-48.8	4-45.3
Penalties-yards	2-10	6-43
Fumbles-lost	0-0	2-1
Time of possession	36:00	24:00

### RUSHING

SAINTS - P. Thomas 19-36; J. Collins 3-11; D. Sproles 3-10; K. Robinson 3-9: D. Brees 1-(-2).

BEARS - M. Forte 12-55; J. Cutler 4-27; M. Bush 2-12.

### DECEIVING

SAINTS - J. Graham 10-135; P. Thomas 9-55, 2 TDs; J. Collins 4-17; D. Sproles 3-31; M. Colston 2-15; N. Toon 1-35. BEARS - A. Jeffery 10-218, TD; M. Bennett 5-56; M. Forte 4-40;

B. Marshall 4-30, TD; E. Bennett 1-14.

SAINTS - D. Brees 35-29-288, 2 TDs.

BEARS - J. Cutler 33-24-358, 2 TDs.

### **PUNT RETURNS**

SAINTS - D. Sproles 1-2. BEARS - D. Hester 1-17.

### KICKOFF RETURNS

SAINTS - D. Sproles 2-38. BEARS - D. Hester 2-49.

### INTERCEPTIONS

SAINTS - None. BEARS - None.

### SACKS

SAINTS - K. Vaccaro 1-8; D. Hawthorne 1-7; M. Jenkins 1-3. BEARS - N. Collins 1-5.



# Game 6 Bears 27, Giants 21

Soldier Field (62,374) Thursday, October 10, 2013

NY GIANTS	7	7	7	0	21
CHICAGO	7	17	3	0	27

BEARS - T. Jennings 48 INT return (R. Gould kick). GIANTS - B. Jacobs 4 run (J. Brown kick) (10-80, 6:02). BEARS - B. Marshall 10 pass from J. Cutler (R. Gould kick) (8-86, 4:30). GIANTS - R. Randle 37 pass from E. Manning (J. Brown kick) (7-80, 3:47). BEARS - B. Marshall 3 pass from J. Cutler (R. Gould kick) (9-80, 5:11). BEARS - R. Gould 40 FG (10-58, 3:32). BEARS - R. Gould 52 FG (8-40, 3:37). GIANTS - B. Jacobs 1 run (J. Brown kick) (9-91, 5:15).

	Giants	Bears
First downs	21	26
Total net yards	355	372
Rushes-yards	26-123	29-110
Att-comp-net	26-14-232	36-24-262
Times thrown-yds lost	1-7	0-0
Int-Total TDs	3-3	0-3
Punts - avg	3-46.3	3-36.7
Penalties-yards	4-31	5-51
Fumbles-lost	0-0	1-0
Time of possession	27:05	32:55

### RUSHING

GIANTS - B. Jacobs 22-106, 2 TDs; D. Scott 4-17. BEARS - M. Forte 19-67; J. Cutler 3-20; A. Jeffery 1-15; M. Bush 6-8.

#### DECEIVING

GIANTS - H. Nicks 4-70; V. Cruz 4-68; R. Randle 3-75, TD; B. Pascoe 1-14; B. Jacobs 1-8; D. Scott 1-4.

BEARS - B. Marshall 9-87, 2 TDs: M. Bennett 6-68; M. Forte 6-44; T. Fiammetta 1-30; A. Jeffery 1-27; M. Bush 1-6.

#### PASSING

GIANTS - E. Manning 26-14-239, 1 TD, 3 INTs.

BEARS - J. Cutler 36-24-262, 2 TDs.

### **PUNT RETURNS**

GIANTS - None.

BEARS - D. Hester 1-0.

### KICKOFF RETURNS

GIANTS - J. Jernigan 2-72; B. Mosley 1-0.

BEARS - D. Hester 3-73.

### INTERCEPTIONS

GIANTS - None.

BEARS - T. Jennings 2-64, TD; Z. Bowman 1-24.

### SACKS

GIANTS - None.

BEARS - L. Briggs 1-7.

### 2013 GAME SUMMARIES





# Game 7 Redskins 45, Bears 41

FedExField (83,147) Sunday, October 10, 2013

CHICAGO	10	7	7	17	41
WASHINGTON	3	21	7	14	45

REDSKINS - K. Forbath 38 FG (7-60, 3:32). BEARS - R. Gould 47 FG (5-18, 1:27). BEARS - M. Forte 2 run (R. Gould kick) (2-10, 0:49). REDSKINS - R. Helu 14 run (K. Forbath kick) (13-80, 7:18). REDSKINS - B. Orakpo 29 INT return (K. Forbath kick). BEARS -D. Hester 81 punt return (R. Gould kick). REDSKINS - J. Reed 3 pass from R. Griffin (K. Forbath kick) (11-74, 5:25), BEARS - M. Forte 50 run (R. Gould kick) (3-80, 1:32). REDSKINS - R. Helu 3 run (K. Forbath kick) (8-83, 3:15). BEARS - M. Forte 6 run (R. Gould kick) (9-89, 5:35). REDSKINS - A. Robinson 45 pass from R. Griffin (K. Forbath kick) (5-80, 1:49). BEARS - R. Gould 49 FG (6-34, 2:16). BEARS - M. Bennett 7 pass from J. McCown (R. Gould kick) (4-67, 2:30). REDSKINS - R. Helu 3 run (K. Forbath kick) (12-80, 3:12).

	Bears	Redskins
First downs	21	28
Total net yards	359	499
Rushes-yards	22-140	43-209
Att-comp-net	28-17-219	29-18-290
Times thrown-yds lost	2-13	1-8
Int-Total TDs	1-5	1-6
Punts - avg	3-49.0	5-43.6
Penalties-yards	5-30	5-47
Fumbles-lost	0-0	2-0
Time of possession	26:04	33:56

### DITCHING

BEARS - M. Forte 16-91, 3 TDs; J. McCown 4-33; A. Jeffery 2-16.

REDSKINS - A. Morris 19-95: R. Griffin 11-84: R. Helu 11-41. 3 TDs; D. Young 1-0; A. Robinson 1-(-11).

#### RECEIVING

BEARS - B. Marshall 6-75; A. Jeffery 4-105; E. Bennett 3-24; M. Forte 2-18; M. Bennett 1-7, TD; M. Wilson 1-3.

REDSKINS - J. Reed 9-134. TD: P. Garcon 5-58: A. Robinson 2-75, TD; L. Hankerson 1-26; R. Helu 1-5.

### DASSING

BEARS - J. McCown 20-14-204, TD; J. Cutler 8-3-28, INT. REDSKINS - R. Griffin 29-18-298. 2 TDs, INT.

### PUNT RETURNS

BEARS - D. Hester 3-85, TD.

REDSKINS - None.

### KICKOFF RETURNS

BEARS - D. Hester 2-40; Jo. Anderson 2-36; E. Weems 2-23; D. Rosario 1-6.

REDSKINS - J. Morgan 3-53..

### INTERCEPTIONS

BEARS - C. Tillman 1-28.

REDSKINS - B. Orakpo 1-29, TD.

### SACKS

BEARS - Ja. Anderson 1-8.

REDSKINS - C. Baker 1-6; B. Cofield 1-3.5; R. Kerrigan 1-3.5.



# Game 8

Bears 27, Packers 20 Lambeau Field (78,122) Monday, November 4, 2013

CHICAGO	7	10	7	3	27
GREEN BAY	10	0	10	0	20

PACKERS - M. Crosby 30 FG (8-68, 2:36). BEARS - B. Marshall 23 pass from J. McCown (R. Gould kick) (8-71, 2:36). PACKERS - J. Starks 32 run (M. Crosby kick) (1-32, 0:07). BEARS - M. Forte 1 run (R. Gould kick) (6-60, 3:36). BEARS - R. Gould 24 FG (12-93, 4:16). PACKERS - E. Lacy 1 run (M. Crosby kick) (2-57, 0:53). PACKERS - M. Crosby 23 FG (10-46, 4:19). BEARS - A. Jeffery 6 pass from J. McCown (R. Gould kick) (7-47, 2:38). BEARS - R. Gould 27 FG (18-80, 8:58).

	Bears	Packers
First downs	25	17
Total net yards	442	312
Rushes-yards	33-171	29-199
Att-comp-net	41-22-271	21-12-113
Times thrown-yds lost	1-1	5-28
Int-Total TDs	0-3	1-2
Punts - avg	6-35.0	6-41.7
Penalties-yards	4-45	0-0
Fumbles-lost	0-0	2-0
Time of possession	33:09	26:51

### RUSHING

BEARS - M. Forte 24-125, TD; M. Bush 7-25; J. McCown 1-20;

PACKERS - E. Lacy 22-150, TD; J. Starks 6-40, TD; A. Rodgers 1-9.

#### RECEIVING

BEARS - B. Marshall 7-107, TD; A. Jeffery 5-60, TD; M. Forte 5-54; M. Bennett 4-36; M. Bush 1-15.

PACKERS - A. Quarless 5-34; J. Nelson 4-67; J. Jones 1-17; J. Boykin 1-15; M. White 1-8.

BEARS - J. McCown 41-22-272, 2 TDs.

PACKERS - S. Wallace 19-11-114, INT; A. Rodgers 2-1-27.

### PUNT RETURNS

BEARS - D. Hester 1-23.

PACKERS - M. Hyde 2-12.

### KICKOFF RETURNS

BEARS - D. Hester 4-90.

PACKERS - M. Hyde 2-50 C. Banjo 1-12.

#### INTERCEPTIONS

BEARS - J. Peppers 1-14.

PACKERS - None.

### SACKS

BEARS - S. McClellin 3-8; C. Wootton 1-17; J. Peppers 1-3. PACKERS - D. Jones 1-1.



### CHICAGO BEARS 2013 GAME SUMMARIES

CHICAGO



# Game 9 Lions 21, Bears 19

Soldier Field (62,431) Sunday, November 10, 2013

DETROIT	7	0	7	7	21
CHICAGO	7	0	3	9	19

BEARS - B. Marshall 32 pass from J. Cutler (R. Gould kick) (5-65, 2:23). LIONS - K. Durham 5 pass from M. Stafford (D. Akers kick) (12-85, 6:40). LIONS - C. Johnson 4 pass from M. Stafford (D. Akers kick) (5-66, 2:02). BEARS - R. Gould 25 FG (8-69, 2:27). BEARS - R. Gould 32 FG (4-(-5), 1:40). LIONS - C. Johnson 14 pass from M. Stafford (D. Akers kick) (9-74, 3:06). BEARS -B. Marshall 11 pass from J. McCown (run failed) (10-74, 1:42).

	Lions	Bears
First downs	21	19
Total net yards	364	338
Rushes-yards	26-145	20-38
Att-comp-net	35-18-219	49-27-300
Times thrown-yds lost	0-0	2-12
Int-Total TDs	1-3	1-2
Punts - avg	4-44.5	5-42.6
Penalties-yards	5-51	5-39
Fumbles-lost	1-0	0-0
Time of possession	28:25	31:35

### RUSHING

LIONS - R. Bush 14-105; J. Bell 10-41; M. Stafford 2-(-1). BEARS - M. Forte 17-33; A. Jeffery 2-5; M. Bush 1-0.

### RECEIVING

LIONS - C. Johnson 6-83, 2 TDs; B. Pettigrew 5-70; R. Bush 3-8; J. ross 2-28; J. Fauria 1-25; K. Durham 1-5, TD. BEARS - A. Jeffery 9-114; B. Marshall 7-139, 2 TDs; M. Bennett 4-29; M. Forte 4-16; E. Bennett 2-10; T. Fiammetta 1-4.

### PASSING

LIONS - M. Stafford 35=18=219, 3 TDs. 1 INT. BEARS - J. Cutler 40-21-250, TD, INT: J. McCown 9-6-62, TD.

### **PUNT RETURNS**

LIONS - None. BEARS - D. Hester 1-16.

#### KICKOFF RETURNS

LIONS - M. Spurlock 3-71. BEARS - D. Hester 4-114.

### INTERCEPTIONS

LIONS - D. Levy 1-0 BEARS - C. Conte 1-35.

#### SACKS

LIONS - N. Suh 1-9; N. Fairley 1-3. BEARS - None.



13

Ω

3

23

7

RAVENS - R. Rice 1 run (J. Tucker kick) (6-66, 2:16). RAVENS -J. Tucker 52 FG (8-38, 3:53). BEARS - R. Gould 20 FG (12-88, 4:33). BEARS - D. Bass 24 INT return (R. Gould kick). RAVENS - T. Smith 5 pass from J. Flacco (J. Turner kick) (9-80, 4:30). BEARS - R. Gould 46 FG (5-22, 1:00). BEARS - M. Forte 14 pass from 1 McCown (R Gould kick) (11-83 5:59) RAVENS - 1 Tucker 21 FG (15-81, 4:45). BEARS - R. Gould 38 FG (7-60, 3:38).

	Ravens	Bears
First downs	23	18
Total net yards	317	319
Rushes-yards	41-174	26-104
Att-comp-net	31-17-143	31-19-215
Times thrown-yds lost	3-19	2-1
Int-Total TDs	2-2	0-2
Punts - avg	4-44.3	6-38.7
Penalties-yards	5-46	13-111
Fumbles-lost	2-0	2-0
Time of possession	35:41	30:38

### RUSHING

RAVENS - R. Rice 25-131, TD; J. Flacco 4-20; B. Pierce 10-18; J. Jones 1-4; V. Leach 1-1.

BEARS - M. Forte 18-83; A. Jeffery 3-17; M. Bush 3-5; J. Mc-Cown 2-(-1).

#### DECEIVING

RAVENS - T. Smith 5-32, TD; T. Doss 3-37; R. Rice 3-17; D. Clark 2-31; J. Jones 2-18; E. Dickson 1-16; D. Thompson 1-11. BEARS - A. Jeffery 7-83; M. Forte 5-42, TD; B. Marshall 4-42; M. Bennett 2-48; E. Bennett 1-1.

RAVENS - J. Flacco 31-17-162, TD, 2 INTs BEARS - J. McCown 31-19-216, TD.

### **PUNT RETURNS**

**RAVENS -** T. Doss 1-4; J. Jones 1-3. BEARS - D. Hester 1-0.

### KICKOFF RETURNS

RAVENS - J. Jones 2-39; K. Juszczyk 1-8; E. Dickson 1-0. BEARS - D. Hester 1-28; D. Rosario 1-4; M. Ford 1-0.

### INTERCEPTIONS

RAVENS - None. BEARS - D. Bass 1-24, TD; J. Bostic 1-0.

### SACKS

RAVENS - D. Tyson 1-1; C. Graham 1-0. BEARS - J. Peppers 2-12; C. Ozougwu 1-7.

### 2013 GAME SUMMARIES



# Game 11 Rams 42, Bears 21 Edward Jones Dome (66,024) Sunday, November 24, 2013

CHICAGO	7	7	0	7	21
ST. LOUIS	21	3	3	15	42

RAMS - T. Austin 65 run (G. Zuerlein kick) (3-81, 1:30). RAMS -Z. Stacy 1 run (G. Zuerlein kick) (3-7, 0:43). BEARS - M. Bennett 7 pass from J. McCown (R. Gould kick) (11-80, 6:20). RAMS - J. Cook 6 pass from K. Clemens (G. Zuerlein kick) (9-80, 4:47). BEARS - B. Marshall 3 pass from J. McCown (R. Gould kick) (12-68, 5:58), RAMS - G. Zuerlein 29 FG (10-69, 4:08), RAMS -G. Zuerlein 40 FG (11-73, 4:17). BEARS - M. Bush 1 run (R. Gould kick) (12-72, 7:24). RAMS - B. Cunningham 9 run (K. Clemens - I. Pead pass) (7-80, 4:10). **RAMS** - R. Quinn 31 fumble return (G. Zuerlein).

	Bears	Rams
First downs	30	20
Total net yards	424	406
Rushes-yards	26-80	29-258
Att-comp-net	47-36-344	22-10-148
Times thrown-yds lost	1-8	2-19
Int-Total TDs	1-3	0-5
Punts - avg	3-40.3	2-48.5
Penalties-yards	10-84	6-39
Fumbles-lost	3-2	0-0
Time of possession	36:09	23:51

### RUSHING

BEARS - M. Forte 16-77; J. McCown 2-4; A. Jeffery 1-4; M. Bush 7-(-5), TD.

RAMS - B. Cunningham 13-109, TD; Z. Stacy 12-87, TD; T. Austin 1-65, TD; K. Clemens 3-(-3).

#### RECEIVING

BEARS - B. Marshall 10-117, TD; E. Bennett 8-58; M. Forte 7-40; M. Bennett 4-62, TD; A. Jeffery 4-42; T. Fiammetta 2-23; M. Bush 1-10.

RAMS - J. Cook 4-80, TD; T. Austin 2-39; B. Quick 2-19; S. Bailey 1-19; Z. Stacy 1-10.

### PASSING

BEARS - J. McCown 47-36-352, 2 TDs, INT.

RAMS - K. Clemens 22-10-167, TD.

### PUNT RETURNS

RFARS - D Hester 1-0 RAMS - T. Austin 1-1.

### KICKOFF RETURNS

BEARS - D. Hester 4-90.

**RAMS -** T. Austin 1-24.

### INTERCEPTIONS

BEARS - None. RAMS - R. McLeod 1-0.

### SACKS

BEARS - Ja. Anderson 1-10; D. Bass 1-9.

**RAMS -** R. Quinn 1-8.



### Game 12

Vikings 23, Bears 20 (ot) H.H.H. Metrodome (64,134) Sunday, December 1, 2013

CHICAGO	3	3	14	0	0	20
MINNESOTA	0	7	3	10	3	23

BEARS - R. Gould 30 FG (9-54,5:10). VIKINGS - C. Patterson 33 run (B. Walsh kick) (5-90, 2:33). BEARS - R. Gould 40 FG (10-58, 4:40). BEARS - A. Jeffery 80 pass from J. McCown (R. Gould kick) (2-80, 0:52). VIKINGS - B. Walsh 32 FG (13-66, 7:00). BEARS - A. Jeffery 46 pass from J. McCown (R. Gould kick) (4-83, 1:53). VIKINGS - G. Jennings 8 pass from M. Cassel (B. Walsh kick) (13-89, 6:25). VIKINGS - B. Walsh 30 FG (12-79, 2:20). VIKINGS - B. Walsh 34 FG (7-47, 2:24).

	Bears	Vikings
First downs	20	28
Total net yards	480	496
Rushes-yards	25-135	40-246
Att-comp-net	36-23-345	41-23-250
Times thrown-yds lost	4-10	5-33
Int-Total TDs	0-2	1-2
Punts - avg	7-35.6	6-44.0
Penalties-yards	6-51	6-60
Fumbles-lost	2-1	1-0
Time of possession	34:08	39:09

### RUSHING

BEARS - M. Forte 23-120; M. Bush 1-15; A. Jeffery 1-0. VIKINGS - A. Peterson 35-211: C. Patterson 2-27. TD: T. Gerhart 2-8; M. Cassel 1-0.

#### DECEIVING

BEARS - A. Jeffery 12-249, 2 TDs; B. Marshall 4-35; M. Forte 2-31; E. Bennett 2-17; M. Bennett 2-14; K. Long 1-(-1). VIKINGS - G. Jennings 7-78, TD; J. Carlson 4-61; J. Simpson 3-76; J. Wright 3-53; A. Peterson 2-0; J. Felton 1-5; C. Patterson 1-4; T. Gerhart 1-4; C. Ford 1-2.

BEARS - J. McCown 36-23-355, 2 TDs.

VIKINGS - M. Cassell 33-20-243. TD. INT: C. Ponder 8-3-40.

### **PUNT RETURNS**

BFARS - D Hester 2-8 VIKINGS - M. Sherels 2-13.

#### KICKOFF RETURNS

BEARS - D. Hester 2-78: M. Ford 1-9. VIKINGS - M. Asiata 1-8; R. Ellison 1-7.

#### INTERCEPTIONS

BEARS - K. Greene 149. VIKINGS - None.

### SACKS

BEARS - J. Peppers 2-18; S. Paea 1-9; J. Bostic 2-9. VIKINGS - S. Floyd 1-4; C. Greenway 1-4; J. Allen 1-2; B. Robison 1-0.



### CHICAGO REARS 2013 GAME SUMMARIES

CHICVEU

CLEVELAND

(5-80, 1:18).



## Game 13

# Bears 45, Cowboys 28

Soldier Field (62,229) Monday, December 9, 2013

DALLAS	7	7	0	14	28
CHICAGO	7	17	11	10	45

COWBOYS - D. Bryant 2 pass from T. Romo (D. Bailey kick) (12-75, 5:58). BEARS - E. Bennett 4 pass from J. McCown (R. Gould kick) (12-78, 7:27). BEARS - J. McCown 7 run (R. Gould kick) (10-65, 5:44). COWBOYS - J. Witten 10 pass from T. Romo (D. Bailey kick) (7-68, 3:36). BEARS - R. Gould 27 FG (9-68, 3:49). BEARS - A. Jeffery 25 pass from J. McCown (R. Gould kick) (5-60, 0:37), BEARS - R. Gould 34 FG (7-58, 2:58), BEARS - M. Forte 4 pass from J. McCown (J. McCown-B. Marshall pass) (14-90, 8:10). BEARS - M. Bush 17 pass from J. McCown (R. Gould kick) (3-58, 0:58). COWBOYS - C. Beasley 9 pass from T. Romo (D. Bailey kick) (8-68, 3:32). BEARS - R. Gould 23 FG (11-49, 7:05). COWBOYS - J. Randle 1 run (D. Bailey kick) (11-75, 3:41).

	Cowboys	Bears
First downs	24	33
Total net yards	328	490
Rushes-yards	28-198	32-149
Att-comp-net	25-14-130	36-27-341
Times thrown-yds lost	2-14	1-7
Int-Total TDs	0-4	0-5
Punts - avg	3-37.3	0-0.0
Penalties-yards	4-50	2-15
Fumbles-lost	0-0	0-0
Time of possession	23:16	36:44

### RUSHING

COWBOYS - D. Murray 18-146; J. Randle 9-53, TD; T. Romo 1-(-1).

BEARS - M. Forte 20-102; M. Bush 8-38; J. McCown 3-16, TD; A. Jeffery 1-(-7).

### RECEIVING

COWBOYS - T. Williams 2-36; G. Escobar 2-32; C. Beasley 2-20, TD; M. Austin 2-19; D. Bryant 2-12, TD; D. Murray 2-9; J. Witten 1-10, TD: 1, Hanna 1-6,

BEARS - M. Forte 7-73, TD; B. Marshall 6-100; A. Jeffery 5-84, TD; M. Bennett 5-43; E. Bennett 2-18, TD; M. Bush 1-17, TD; D. Rosario 1-13.

#### PASSING

COWBOYS - T. Romo 20-11-104. 3 TDs; K. Orton 3-5-40. BEARS - J. McCown 36-27-348, 4 TDs.

#### PHINT RETHRAS

COWROVS - None BEARS - D. Hester 1-19.

### KICKOFF RETURNS

COWBOYS - D. Harris 4-103; T. Williams 1-14; T. Clutts 1-12; J. Randle 1-7: G. Escobar 1-0.

BEARS - D. Hester 2-52; M. Ford 1-10; B. Marshall 1-0.

### INTERCEPTIONS

COWBOYS - None. BEARS - None.

#### SACKS

COWBOYS - D. Ware 1-7. BEARS - Ja. Anderson 1-9; J. Ratliff 1-5.

Game 14 Bears 38, Browns 31 FirstEnergy Stadium (71,513) Sunday, December 15, 2013

38

31

0 10 7 21

3 7 14

BROWNS - B. Cundiff 35 FG (7-56, 3:11). BEARS - R. Gould 23 FG (15-75, 9:31). BROWNS - D. Gipson 44 INT return (B. Cundiff kick). BEARS - B. Marshall 5 pass from J. Cutler (R. Gould kick) (4-66, 1:05), BEARS - Z. Bowman 43 INT return (R. Gould kick). BROWNS - E. Baker 2 run (B. Cundiff kick) (10-85, 5:28). BROWNS - T. Ward 51 fumble return (B. Cundiff kick). BEARS - A. Jeffery 45 pass from J. Cutler (R. Gould kick) (6-95, 2:33). BEARS - E. Bennett 4 pass from J. Cutler (R. Gould kick) (6-36, 3:28). BEARS - M. Bush 40 run (R. Gould kick) (5-78, 1:55).

BROWNS - J. Gordon 43 pass from J. Campbell (B. Cundiff kick)

	Bears	Browns
First downs	23	20
Total net yards	440	366
Rushes-yards	31-179	17-93
Att-comp-net	31-22-261	39-23-273
Times thrown-yds lost	2-4	0-0
Int-Total TDs	2-5	2-4
Punts - avg	3-36.7	5-42.2
Penalties-yards	7-40	9-90
Fumbles-lost	1-1	0-0
Time of possession	34:48	25:12

#### RUSHING

BEARS - M. Forte 24-127; M. Bush 3-44, TD; J. cutler 3-11; A. Jeffery 1-(-3).

BROWNS - E. Baker 8-38, TD; M. Gray 2-30; J. Campbell 1-17; C. Ogbonnaya 5-7; F. Whittaker 1-1.

### RECEIVING

BEARS - B. Marshall 6-95, TD; M. Bennett 6-71; A. Jeffery 5-72, TD; E. Bennett 4-23, TD; M. Forte 1-4.

BROWNS - C. Ogbonnaya 5-39; G. Little 4-68; E. Baker 4-46; J. Gordon 3-67, TD; J. Cameron 3-23; F. Whittaker 2-4; G. Barnidge 1-17; D. Bess 1-9.

### PASSING

BEARS - J. Cutler 31-22-265, 3 TDs, 2 INTs. BROWNS - J. Campbell 39-23-273. TD: 2 INTs.

#### PUNT RETURNS

BEARS - D. Hester 1-21. BROWNS - None.

### KICKOFF RETURNS

BEARS - D. Hester 3-105; B. Marshall 1-(-8).

BROWNS - F. Whittaker 4-44.

#### INTERCEPTIONS

BEARS - Z. Bowman 2-43, TD. BROWNS - T. Gipson 2-79, TD.

### SACKS

BEARS - None.

BROWNS - J. Sheard 1-1; J. Posey 1-3.

### 2013 GAME SUMMARIES





### Game 15

# Eagles 54, Bears 11

Lincoln Financial Field (69,144) Sunday, December 22, 2013

CHICAGO	0	3	8	0	11
PHILADELPHIA	21	3	9	21	54

EAGLES - R. Cooper 5 pass from N. Foles (A. Henery kick) (6-43, 2:59). EAGLES - L. McCoy 1 run (A. Henery kick) (5-39, 1:58). EAGLES - B. Celek 10 pass from N. Foles (A. Henery kick) (10-72. 4:33). EAGLES - A. Henery 49 FG (9-60, 3:59). BEARS - R. Gould 50 FG (8-49, 1:07). EAGLES - M. Forte tackled in end zone by C. Thornton for safety. EAGLES - L. McCoy 1 run (A. Henery kick) (6-67, 2:41). BEARS - B. Marshall 6 pass from J. Cutler (J. Cutler-E. Bennett pass). EAGLES - C. Polk 10 run (A. Henery kick) (6-70, 3:41). EAGLES - B. Boykin 54 INT return (A. Henery kick). EAGLES - B. Brown 65 run (A. Henery kick) (1-65. 0:10).

	Bears	Eagles
First downs	18	28
Total net yards	257	514
Rushes-yards	19-61	36-289
Att-comp-net	39-22-196	25-21-225
Times thrown-yds lost	5-46	2-5
Int-Total TDs	1-1	0-7
Punts - avg	6-37.8	2-44.0
Penalties-yards	2-10	2-15
Fumbles-lost	3-1	1-1
Time of possession	29:40	30:20

#### RUSHING

BEARS - M. Forte 9-29; M. Bush 7-20; J. Cutler 2-15; J. Mc-Cown 1-(-3).

EAGLES - L. McCoy 18-133, 2 TDs; B. Brown 9-115, TD; N. Foles 2-17; D. Jackson 2-12; C. Polk 2-12, TD; B. Smith 1-2; M. Vick 2-(-2).

### RECEIVING

BEARS - A. Jeffery 6-76; M. Bennett 5-85; B. Marshall 4-36, TD: M. Forte 4-25: E. Bennett 2-12: E. Weems 1-8. EAGLES - L. McCoy 6-29; D. Jackson 4-29; B. Celek 3-58, TD; R. Cooper 3-53, TD; J. Avant 3-26; Z. Ertz 1-27; C. Polk 1-8.

### PASSING

BEARS - J. Cutler 35-20-222, TD, INT; J. McCown 4-2-20. EAGLES - N. Foles 25-21-230, 2 TDs.

#### PUNT RETURNS

BEARS - None.

EAGLES - D. Johnson 1-5; D. Jackson 1-(-3).

### KICKOFF RETURNS

BEARS - D. Hester 6-143; E. Weems 1-19; M. Ford 1-7. EAGLES - B. Smith 1-17; C. Polk 1-8; R. Cooper 1-(-4).

#### INTERCEPTIONS

BEARS - None.

EAGLES - B. Bovkin 1-54. TD

### SACKS

BEARS - C. Wootton 1-1: S. McClellin 0.5-2: J. Ratliff 0.5-2. EAGLES - T. Cole 3-29; M. Kendricks 2-17.

# Game 16

Packers 33, Bears 28

Soldier Field (62,708) Sunday, December 29, 2013

GREEN BAY	0	13	7	13	33
CHICAGO	7	0	14	7	28

BEARS - M. Forte 4 pass from J. Cutler (R. Gould kick) (8-80, 3:36). PACKERS - M. Crosby 33 FG (10-49, 4:46). PACKERS - J. Boykin 15 fumble return (M. Crosby kick) (6-41, 2:41). PACKERS - M. Crosby 27 FG (7-19, 1:45). BEARS - M. Forte 5 run (R. Gould kick) (5-30, 2:32). PACKERS - R. Cobb 7 pass from A. Rodgers (M. Crosby kick) (7-80, 3:19). BEARS - B. Marshall 5 pass from J. Cutler (R. Gould kick) (7-68, 3:32). PACKERS - E. Lacy 6 run (M. Crosby kick) (6-77, 3:17). PACKERS - R. Cobb 48 pass from A. Rodgers (pass failed) (15-87, 5:46).

	Packers	Bears
First downs	25	17
Total net yards	473	345
Rushes-yards	160	121
Att-comp-net	39-25-313	24-15-224
Times thrown-yds lost	3-5	1-2
Int-Total TDs	2-4	1-4
Punts - avg	2-40.0	4-34.3
Penalties-yards	1-15	5-40
Fumbles-lost	2-0	2-1
Time of possession	35:09	24:51

#### RUSHING

PACKERS - J. Starks 11-88; E. Lacy 21-66, TD; A. Rodgers 1-5; 1 Kuhn 1-1

BEARS - M. Forte 22-110, 2 TDs; M. Bush 2-11.

### RECEIVING

PACKERS - J. Nelson 10-161; J. Jones 6-41; R. Cobb 2-55, 2 TDs; A. Quarless 2-31; E. Lacy 2-15; J. Boykin 2-8; J. Starks 1-7. BEARS - B. Marshall 6-74, TD; M. Forte 4-47, TD; A. Jeffery 3-80; M. Bennett 1-15; M. Wilson 1-10.

PACKERS - A. Rodgers 39-25-318, 2 TDs, 2 INTs. BEARS - J. Cutler 24-15-226, 2 TDs, INT.

### PLINT RETURNS

PACKERS - M. Hyde 1-0.

BEARS - D. Hester 1-49.

#### KICKOFF RETURNS

PACKERS - K. Bell 1-22: M. Hvde 1-18.

BEARS - D. Hester 5-121; M. Ford 1-11; E. Weems 1-0.

### INTERCEPTIONS

PACKERS - S. Shields 1-7.

BEARS - T. Jennings 1-3; C. Conte 1-0.

#### SACKS

PACKERS - A. Mulumba 1-2.

BEARS - L. Briggs 1-5; J. Peppers 1-0; Ja. Anderson 1-0.

z-Division Winner



### CHICAGO BEARS 2013 NFL STANDINGS

NATION	CONFE	AMER	ICAN F	ООТЕ	BALL	CONFE	RENC	Ε					
	North Division								North Division				
	W	L	Т	Pct.	PF	PA		W	L	T	Pct.	PF	PA
Green Bay-z	8	7	1	.531	417	428	Cincinnati-z	11	5	0	.688	430	305
CHICAGO	8	8	0	.500	445	478	Pittsburgh	8	8	0	.500	379	370
Detroit	7	9	0	.438	395	376	Baltimore	8	8	0	.500	320	352
Minnesota	5	10	1	.344	391	480	Cleveland	4	12	0	.250	308	406
East Division								East Division					
Philadelphia-z	10	6	0	.625	442	382	New England-z	12	4	0	.750	444	338
Dallas	8	8	0	.500	439	432	N.Y. Jets	8	8	0	.500	290	387
N.Y. Giants	7	9	0	.438	294	383	Miami	8	8	0	.500	317	335
Washington	3	13	0	.188	334	478	Buffalo	6	10	0	.375	339	388
	S	outh	Divis	ion				South Division					
Carolina-z	12	4	0	.750	366	241	Indianapolis-z	11	5	0	.688	391	336
New Orleans-y	11	5	0	.688	414	304	Tennessee	7	9	0	.438	362	381
Atlanta	4	12	0	.250	353	443	Jacksonville	4	12	0	.250	247	449
Tampa Bay	4	12	0	.250	288	389	Houston	2	14	0	.125	276	428
		West I	Divisi	on				,	West I	Divisi	on		
Seattle-z	13	3	0	.813	417	231	Denver-z	13	3	0	.813	606	399
San Francisco-y	12	4	0	.750	406	272	Kansas City-y	11	5	0	.688	430	305
Arizona	10	6	0	.625	379	324	San Diego-y	9	7	0	.563	396	348
St. Louis	7	9	0	.438	348	364	Oakland	4	12	0	.250	322	453

y-Wild Card qualifier for playoffs

# 2014 NFL POST-SEASON

Home team in CARS

### NFC Wild Card Playoff Games

New Orleans 26, PHILADELPHIA 24 San Francisco 23, GREEN BAY 20

## **NFC Divisional Playoff Games**

SEATTLE 23, New Orleans 15 San Francisco 23, CAROLINA 10

### NFC Championship Game

SEATTLE 23, San Francisco 17

## **AFC Wild Card Playoff Games**

INDIANAPOLIS 45, Kansas City 44 San Diego 27, CINCINNATI 10

### **AFC Divisional Playoff Games**

NEW ENGLAND 43, Indianapolis 22 DENVER 24, San Diego 17

### **AFC Championship Game**

DENVER 26, New England 16

### PRO BOWL at Aloha Stadium, Honolulu, Hawaii

Team Rice (Matt Forté, Alshon Jeffery, Brandon Marshall) 22, Team Sanders (Tim Jennings, Kyle Long) 21

### SUPER BOWL XLVIII at MetLife Stadium. East Rutherford. New Jersev

Seattle Seahawks (NFC) 43, Denver Broncos (AFC) 8

- Chicago wins tie break over Dallas based on head-to-head win percentage.
- New York Giants wins tie break over Detroit based on head-to-head win percentage.
- New York Giants wins tie break over St. Louis based on best win percentage in conference games.
- Detroit wins tie break over St. Louis based on best win percentage in conference games.
- Atlanta wins tie break over Tampa Bay based on best win percentage in conference games.
- Cincinnati wins tie break over Indianapolis based on head-to-head win percentage.
- Pittsburgh Wins tie break over NY Jets based on head-to-head win percentage. Division tie break was initially used to eliminate Miami (NY Jets wins tie break over Miami based on best win percentage in division games). Division tie break was initially used to eliminate Baltimore (Pittsburgh wins tie break over Baltimore based on best win percentage in division games).
- Baltimore wins tie break over NY Jets based on head-to-head win percentage. Division tie break was initially used to eliminate Miami (NY Jets wins tie break over Miami based on best win percentage in division games).
- New York Jets wins wins tie break over Miami based on best win percentage in division games.
- Oakand wins tie break over Jacksonville based on head-to-head win percentage. Wins tie break over Cleveland based on best win percentage in conference games.
- Jacksonville wins tie break over Cleveland based on head-to-head win percentage.





#### TEAM

### Won in Overtime:

By BEARS - 11/17/2013 vs. Baltimore (23-20)

By Opp. - 12/1/2013 at Minnesota (23-20)

### Won in Regulation by Scoring Go-Ahead Points in the Last 2 Minutes

By BEARS - 9/15/2013 (31-30, M. Bennett 16-yd TD pass from J. Cutler with 0:10 remaining)

12/29/2013 vs. GB (33-28, R. Cobb 48-yd TD pass from A. Rodgers with 0:38 remaining)

### Sent Game to Overtime by Scoring in the Last Two Minutes of Regulation

By BEARS - 12/2/2012 vs. Seattle (R. Gould 46-yd FG with :00 remaining; SEA won 23-17 in 0T)

By Opp. - 12/1/2013 at Minnesota (B. Walsh 30-yd FG with 0:20 remaining; MIN won 23-20 in 0T)

### Shutout

By BEARS - 11/18/2010 at Miami (16-0)

By Opp. - 12/29/2002 vs. Tampa Bay (15-0)

### Did Not Allow Opponent to Score a Touchdown (non-shutout)

By BEARS - 10/7/2012 (held Jacksonville to 1 FG; 41-3 CHI)

By Opp. - 11/11/2012 vs. Houston (held Chicago to 2 FGs; 13-6 HOU)

### Won By 20-or-More Points

By BEARS - 11/4/2012 at Tennessee (31 points; 51-20)

By Opp. - 12/22/2013 at Philadelphia (43 points; 54-11)

### Won Game After Trailing by 20-or-More Points

By BEARS - 10/16/2006 at Arizona (24-23 after trailing 20-0 and 23-3)

By Opp. - 11/10/2002 vs. New England (33-30 after trailing 27-6)

### Won After Trailing at End of the 1st Quarter

By BEARS - 12/15/2013 at Cleveland (38-31 after trailing 3-0)

By Opp. - 12/29/2013 vs. Green Bay (33-28 after trailing 7-0)

### Won After Trailing at Halftime

By BEARS - 9/8/2013 vs. Cincinnati (24-21 after trailing 10-14)

By Opp. - 12/18/2011 vs. Seattle (38-14 after trailing 7-14)

### Won After Trailing at End of the 3rd Quarter

By BEARS - 12/15/2013 at Cleveland (38-31 after trailing 24-17)

By Opp. - 12/29/2013 vs. Green Bay (33-28 after trailing 21-20)

### Won After Trailing By 10-Plus Points in 4th Quarter

By BEARS - 10/28/2012 vs. Carolina (23-22 after trailing by 12, 19-7)

By Opp. - 12/1/2013 at Minnesota (23-20 in OT after trailing by 10, 20-10)

\* NFL Record

† Tied NFL Record

Regular season games only

### THE LAST TIME...



### Scored 20 or More Points in a Quarter

By BEARS - 12/15/2013 at Cleveland (21 in 4th quarter; 38-31 CHI)

By Opp. - 12/22/2013 at Philadelphia (21 in 4th guarter; 54-11 PHI)

### Scored 30 or More Points in a Half

By BEARS - 11/4/2012 at Tennessee (31 in 1st half; 51-20 CHI)

12/22/2013 at Philadelphia (30 in 2nd half; 54-11 PHI)

### Scored Touchdowns on Offense and Defense

By BEARS - 12/15/2013 at Cleveland (4 offense: 1 defense: 38-31 CHI)

- 12/22/2013 at Philadelphia (6 offense; 1 defense; 54-11 PHI) Bv Opp.

### Scored Touchdowns on Offense, Defense and Special Teams

By BEARS - 11/4/2012 at Tennessee (4 offense; 1 defense; 1 special teams; 51-20 CHI)

By Opp. – 9/15/2013 vs. Minnesota (1 offense; 1 defense; 1 special teams; 31-30 CHI)

### Won on Monday Night Football

By BEARS - 12/9/2013 vs. Dallas (45-28 on ESPN's Monday Night Football)

11/19/2012 at San Francisco (32-7 on ESPN's Monday Night Football)

### Won on Sunday Night Football

By BEARS - 9/22/2013 at Pittsburgh (40-23 on NBC's Sunday Night Football)

By Opp. - 12/22/2013 at Philadelphia (54-11 on NBC's Sunday Night Football)

### Won on Thursday Night Football

By BEARS - 10/10/2013 vs. N.Y. Giants (27-21 CHI on NFLN's Thursday Night Football)

By Opp. - 9/13/2012 at Green Bay (23-10 on NFLN's Thursday Night Football)

### No Turnovers

By BEARS - 12/9/2013 vs. Dallas (CHI 45-28)

By Opp. - 12/9/2013 vs. Dallas (CHI 45-28)

### OFFENSE

### Touchdown Scored on First Offensive Possession to Start Game

By BEARS - 12/9/2013 vs. Dallas (E. Bennett 4-yd pass from J. McCown; 45-28 CHI)

By Opp. 12/22/2013 at Philadelphia (R. Cooper 5-yd pass from N. Foles; 54-11 PHI)

### Touchdown Scored on First Offensive Possession of 2nd Half

By BEARS - 12/29/2013 vs. Green Bay (M. Forte 5-yd run; GB 33-28)

By Opp. - 11/10/2013 vs. Detroit (C. Johnson 4-yd pass from M. Stafford; 21-19 DET)

### No Sacks Allowed

By BEARS - 10/10/2013 vs. N.Y. Giants

By Opp. - 12/15/2013 at Cleveland

### No Turnovers and No Sacks Allowed

By BEARS - 10/10/2013 vs. N.Y. Giants

By Opp. - 10/17/2010 vs. Seattle



#### Successful Two-Point Conversion

By BEARS - 12/9/2013 vs. Dallas (B. Marshall pass from J. McCown)

By Opp. - 11/24/2013 at St. Louis (I. Pead pass from K. Clemens)

### **Failed Two-Point Conversion**

By BEARS - 11/10/2013 vs. Detroit (run failed)

By Opp. - 12/29/2013 vs. Green Bay (pass failed)

### 500-or-More Total Net Yards of Offense

By BEARS - 10/7/2012 at Jacksonville (501; 214 rushing, 287 passing)

12/22/2013 at Philadelphia (514; 289 rushing, 225 passing)

### 400-or-More Total Net Yards of Offense

By BEARS - 12/15/2013 at Cleveland (440; 179 rushing, 261 passing)

By Opp. - 12/29/2013 vs. Green Bay (473; 160 rushing, 313 passing)

### 300-or-More Net Rushing Yards by Team

By BEARS - 9/9/1984 vs. Denver (302 yds on 50 carries, 2 TDs)

By Opp. - 10/14/2007 vs. Minnesota (311 yds on 43 carries, 3 TDs)

### 200-or-More Net Rushing Yards by Team

By BEARS - 10/7/2012 at Jacksonville (214 yards on 33 carries, 1 TD)

By Opp. - 12/22/2013 at Philadelphia (289 yards on 36 carries, 4 TDs)

### Individual 200-Yard Rushing Game

By BEARS - 10/2/2011 vs. Carolina (Matt Forte, 205 yds on 25 carries, TD)

By Opp. – 12/1/2013 at Minnesota (Adrian Peterson, 211 yds on 35 carries, 0 TDs)

### Individual 150-Yard Rushing Game

By BEARS - 10/2/2011 vs. Carolina (Matt Forte, 205 yds on 25 carries, TD)

By Opp. - 12/1/2013 at Minnesota (Adrian Peterson, 211 yds on 35 carries, 0 TDs)

### Individual 100-Yard Rushing Game

By BEARS - 12/29/2013 vs. Green Bay (Matt Forte, 110 yds on 22 carries, 2 TDs)

By Opp. - 12/22/2013 at Philadelphia (LeSean McCoy, 133 yds on 18 carries, 2 TDs)

### Two 100-Yard Rushers in the Same Game

By BEARS - 11/10/1985 vs. Detroit (Walter Payton - 105, Matt Suhey - 102)

By Opp. - 12/22/2013 at Philadelphia (249 total; LeSean McCoy - 133, Bryce Brown - 115)

### Consecutive 100-Yard Rushing Games

By BEARS - 12/9/2013 vs. DAL & 12/15/2013 at CLE (Matt Forte. 102 vs. DAL, 127 at CLE)

By Opp. - 12/1/2013 at MIN & 12/9/2013 vs. DAL (A. Peterson, MIN - 211; D. Murray, DAL - 146)

### Combined 200-Yards Rushing by Two Players (Non 200-Yard rusher, top 2 rushers)

By BEARS - 10/10/2010 at Carolina (209 total; Matt Forte - 166 and Chester Taylor - 43)

By Opp. - 12/22/2013 at Philadelphia (249 total; LeSean McCoy -133, Bryce Brown -115)

### THE LAST TIME...



### 60 Team Rushing Attempts

By BEARS - 11/8/1981 at Kansas City (61 for 201 yards, 0 TDs)

By Opp. Never

### 50 Team Rushing Attempts

By BEARS - 9/25/1988 at Green Bay (51 for 252 yards, 3 TDs) By Opp. - 10/30/1988 at New England (54 for 185 yards, 0 TDs)

### 40 Team Rushing Attempts

By BEARS - 12/25/2011 at Green Bay (42 for 199 yards, 0 TDs)

By Opp. - 12/1/2013 at Minnesota (40 for 246, 1 TD)

### **Individual 40 Rushing Attempts**

By BEARS - 11/20/1977 vs. Minnesota (Walter Payton, 40 for 275 yards, TD)

By Opp. Never

### Individual 30 Rushing Attempts

By BEARS - 12/23/2007 vs. Green Bay (Adrian Peterson, 30 for 102 yards, TD)

By Opp. – 12/1/2013 at Minnesota (Adrian Peterson, 35 for 211 yards, 0 TDs)

### Individual 20 Rushing Attempts

By BEARS - 12/29/2013 vs. Green Bay (Matt Forte, 22 for 110 yards, 2 TDs)

By Opp. - 12/29/2013 vs. Green Bay (Eddie Lacy, 21 for 66 yards, 1 TD)

### Rushing Play of 75-Plus Yards

By BEARS - 11/27/1988 vs. Green Bay (Neal Anderson, 80-yard TD run)

By Opp. - 11/4/2012 at Tennessee (Chris Johnson, 80-yard TD run)

### Rushing Play of 50-Plus Yards

By BEARS - 10/20/2013 at Washington (Matt Forte, 50-yard TD run)

By Opp. – 12/22/2013 at Philadelphia (B. Brown, 65-yard TD run)

### Rushing Play of 25-Plus Yards

By BEARS - 12/15/2013 at Cleveland (Michael Bush, 40-yard TD run)

By Opp. - 12/29/2013 vs. Green Bay (J. Starks, 41-yard run)

### 3-Plus Rushing Touchdowns by Team

By BEARS - 10/20/2013 at Washington (3, M. Forte - 3)

By Opp. - 12/22/2013 at Philadelphia (4, L. McCoy - 2, C. Polk - 1, B. Brown - 1)

### 3-Plus Rushing Touchdowns by Individual

By BEARS - 10/20/2013 at Washington (Matt Forte, 3)

By Opp. -10/20/2013 at Washington (Roy Helu, 3)

### 2-Plus Rushing Touchdowns by Individual

By BEARS - 12/29/2013 vs. Green Bay (Matt Forte, 2)

By Opp. - 12/22/2013 at Philadelphia (LeSean McCoy, 2)



### 400 Gross Yards Passing by Team

By BEARS - 11/14/1999 vs. Minnesota (422; 34 of 48, 3 TDs, INT) 9/22/2013 at Pittsburgh (406; 26 of 41, 2 TDs, 2 INTs)

### 300 Gross Yards Passing by Team

By BEARS - 12/9/2013 vs. Dallas (348; 27 of 36, 4 TDs, 0 INTs) 12/29/2013 vs. Green Bay (318; 25 of 39, 2 TDs, 2 INTs)

### 400 Yards Passing by Individual

By BEARS - 11/14/1999 vs. Minnesota (Jim Miller - 422; 34 of 48, 3 TDs, INT)

9/22/2013 at Pittsburgh (Ben Roethlisberger - 406; 26 of 41, 2 TDs, 2 INTs)

### 300 Yards Passing by Individual

By BEARS - 12/9/2013 vs. Dallas (Josh McCown - 348; 27 of 36, 4 TDs, 0 INTs)

12/29/2013 vs. Green Bay (Aaron Rodgers - 318; 25 of 39, 2 TDs, 2 INTs)

### Consecutive 300 Yards Passing by Individual

By BEARS - 12/1/2013 at Minnesota & 12/9/2013 vs. Dallas (Josh McCown 355 at MIN, 348 vs. DAL)

By Opp. — 9/19/2010 at Dallas & 9/27/2010 vs. GB (Tony Romo 374 at DAL, Aaron Rodgers 316 vs. GB)

### 60-Plus Passing Attempts by Individual

By BEARS - 11/16/1997 vs. NY Jets (Erik Kramer - 60; 32 of 60, 354 yards, 2 TDs, 3 INTs)

By Opp. - 11/13/2011 vs. Detroit (Matthew Stafford - 63; 33 of 63, 329 yards, 1 TD, 4 INTs)

### 50-Plus Passing Attempts by Individual

By BEARS - 11/12/2009 at San Francisco (Jay Cutler - 52; 29 of 52, 307 yards, 0 TDs, 5 INTs)

11/13/2011 vs. Detroit (Matthew Stafford - 63; 33 of 63, 329 yards, 1 TD, 4 INTs)

### 40-Plus Passing Attempts by Individual

By BEARS - 11/24/2013 at St. Louis (Josh McCown - 47; 36 of 47, 352 yards, 2 TDs, 1 INT)

By Opp. - 9/22/2013 at Pittsburgh (Ben Roethlisberger - 41; 26 of 41, 406, 2 TDs, 2 INTs)

### 30-Plus Passing Completions by Individual

By BEARS - 11/24/2013 at St. Louis (Josh McCown - 36; 36 of 47, 352 yards, 2 TDs, INT)

10/1/2012 at Dallas (Tony Romo - 31; 31 of 43, 307 yards, 1 TD, 5 INTs)

### 25-Plus Passing Completions by Individual

By BEARS - 12/9/2013 vs. Dallas (Josh McCown - 27; 27 of 36, 348 yards, 4 TDs, 0 INTs)

 12/29/2013 vs. Green Bay (Aaron Rodgers - 25; 25 of 39, 318 yards, 2 TDs, 2 INTs) By Opp.

### 4-Or-More Passing Touchdowns by Individual

By BEARS - 12/9/2013 vs. Dallas (Josh McCown - 4, 27 of 36, 348 yards, 4 TDs, 0 INTs)

By Opp. - 12/25/2011 at Green Bay (Aaron Rodgers - 5, 21 of 29, 283 yards, 5 TDs, 0 INTs)

### 3-Or-More Passing Touchdowns by Individual

By BEARS - 12/15/2013 at Cleveland (Jay Cutler - 3, 22 of 31, 265 yards, 3 TDs, 2 INTs)

By Opp. - 12/9/2013 vs. Dallas (Tony Romo - 3, 11 of 20, 104 yards, 3 TDs, 0 INTs)

### THE LAST TIME...



### 10-Or-More Receptions by Indivdual

By BEARS - 12/1/2013 at Minnesota (Alshon Jeffery, 12 receptions, 249 yards, 2 TDs)

By Opp. - 12/29/2013 vs. Green Bay (Jordy Nelson, 10 receptions, 161 yards, 0 TDs)

### 200-Plus Receiving Yards by Indivdual

By BEARS - 12/1/2013 at Minnesota (Alshon Jeffery, 245 yards, 12 receptions 2 TDs)

By Opp. — 12/17/2000 at San Francisco (Terrell Owens, 283 yards, 20 receptions, 1 TD)

### 150-Plus Receiving Yards by Indivdual

By BEARS - 12/1/2013 at Minnesota (Alshon Jeffery, 245 yards, 12 receptions 2 TDs)

By Opp. - 12/29/2013 vs. Green Bay (Jordy Nelson, 161 yards, 10 receptions, 0 TDs)

### 100-Plus Receiving Yards by Indivdual

By BEARS - 12/9/2013 vs. Dallas (Brandon Marshall, 6 receptions 100 yards, 0 TDs)

By Opp. – 12/29/2013 vs. Green Bay (Jordy Nelson, 161 yards, 10 receptions, 0 TDs)

### Two 100-Yard Receivers

By BEARS — 11/10/2013 vs. Detroit (Brandon Marshall 139 yards and Alshon Jeffery 114 yards)

By Opp. – 12/12/2010 vs. New England (Deion Branch 151 yards & Wes Welker 115 yards)

### Three 100-Yard Receivers

By BEARS - Never

By Opp. - 12/26/1982 at L.A. Rams (George Farmer 183, Preston Dennard 122 & Wendell Tyler 102)

### Consecutive 100 Yards Receiving by Individual

By BEARS - 11/4/2013 at Green Bay & 11/10/13 vs. Detroit (Brandon Marshall 107 at GB; 139 vs. DET)

By Opp. - 12/16/2012 vs. GB & 12/23/2012 at Arizona (R. Cobb 115 vs. GB; L. Fitzgerald 111 at ARZ)

### Pass Play of 80-Plus Yards

By BEARS - 12/1/2013 at Minnesota (Josh McCown to Alshon Jeffery, 80 yards, TD)

By Opp. — 11/30/2008 at Minnesota (Gus Frerotte to Bernard Berrian, 99 yards, TD)

### Pass Play of 60-Plus Yards

By BEARS - 12/29/2013 vs. Green Bay (Jay Cutler to Alshon Jeffery, 67 yards)

By Opp. — 10/28/2012 vs. Carolina (Cam Newton to Brandon LaFell, 62 yards)

### Pass Play of 40-Plus Yards

By BEARS — 12/29/2013 vs. Green Bay (Jay Cutler to Alshon Jeffery, 67 yards)

By Opp. 12/29/2013 vs. Green Bay (Aaron Rodgers to Randall Cobb., 48 yards, TD)

### Offensive Lineman Caught a Pass

By BEARS - 12/1/2013 at Minnesota (Josh McCown to Kyle Long, -1 yard)

By Opp. - 11/16/2003 vs. St. Louis (Marc Bulger to Adam Timmerman, -7 yards)

### Quarterback Caught a Pass

By Bears — 9/10/2006 at Green Bay (Rex Grossman from Thomas Jones, -4 yards)

By Opp. — 12/16/2012 vs. Green Bay (Aaron Rodgers from Rodgers, -1 yard)



### 3-Plus Receiving Touchdowns by Team

By BEARS - 12/15/2013 at Cleveland (3, Earl Bennett, Alshon Jeffery and Brandon Marshall - 1 each)

By Opp. - 12/9/2013 vs. Dallas (3, Cole Beasley, Dez Bryant and Jason Witten - 1 each)

### 3-Plus Receiving Touchdowns by Individual

By BEARS - 11/4/2012 at Tennessee (Brandon Marshall, 3)

By Opp. - 12/16/2012 vs. Green Bay (James Jones, 3)

### 2-Plus Receiving Touchdowns by Individual

By BEARS - 12/1/2013 at Minnesota (Alshon Jeffery, 2)

By Opp. - 12/29/2013 vs. Green Bay (Randall Cobb, 2)

### Offensive Lineman Scored a Touchdown

By BEARS - 12/25/2011 at Green Bay, Edwin Williams (fumble recovery in end zone)

By Opp. – 11/16/1969 at Atlanta, Mal Snider (48-yard kickoff return)

#### **DEFENSE**

### Held Opponent Under 150 Total Net Yards

By BEARS - 10/10/2010 at Carolina (147 total; 85 rushing & 62 passing)

By Opp. - 11/19/2012 at San Francisco (143 total; 85 rushing & 58 passing)

### Held Opponent Under 100 Total Net Yards

By BEARS - 11/26/1978 vs. Tampa Bay (92 total; 99 rushing & -7 passing)

By Opp. - 12/27/1992 at Dallas (92 total; 28 rushing & 64 passing)

### Held Opponent Under 50 Net Rushing Yards

By BEARS - 12/23/2012 at Arizona (29)

By Opp. - 11/10/2013 vs. Detroit (38)

### Held Opponent Under 25 Net Rushing Yards

By BEARS - 9/12/2010 vs. Detroit (20)

By Opp. - 9/25/2011 vs. Green Bay (13)

### Held Opponent Under 100 Net Passing Yards

By BEARS - 12/9/2012 at Minnesota (77)

By Opp. - 10/10/2010 at Carolina (29)

## Held Opponent Under 50 Net Passing Yards

By BEARS - 11/13/2005 vs. San Francisco (28)

By Opp. - 10/10/2010 at Carolina (29)

### Held Opponent Under 100 Gross Passing Yards

By BEARS - 12/9/2012 at Minnesota (91)

By Opp. - 10/10/2010 at Carolina (51)

### Held Opponent Under 50 Gross Passing Yards

By BEARS - 11/13/2005 vs. San Francisco (28)

By Opp. - 12/3/2006 vs. Minnesota (34)

### THE LAST TIME...



### 8-Plus Takeaways by Team

By BEARS - 9/2/1984 vs. Tampa Bay (8; 6 INTs, 2 FRs; CHI 34-14)

By Opp. - 10/11/1998 at Arizona (8; 4 INTs, 4 FRs; ARZ 20-7)

### 7-Plus Takeaways by Team

By BEARS - 9/17/1995 at Tampa Bay (7; 4 INTs, 3 FRs; CHI 25-6) By Opp. - 10/11/1998 at Arizona (8; 4 INTs, 4 FRs; ARZ 20-7)

### 6-Plus Takeaways by Team

By BEARS - 11/13/2011 vs. Detroit (6; 4 INTs, 2 FRs; CHI 37-13)

By Opp. - 10/24/2010 vs. Washington (6: 4 INTs. 2 FRs: WAS 17-14)

### 5-Plus Interceptions by Team

By BEARS - 10/1/2012 at Dallas (5; CHI 34-18)

By Opp. - 11/12/2009 at San Francisco (5; SF 10-6)

### 4-Plus Interceptions by Team

By BEARS - 10/1/2012 at Dallas (5; CHI 34-18)

By Opp. - 9/13/2012 at Green Bay (4; GB 23-10)

### 2-Plus Interceptions by Individual

By BEARS - 12/15/2013 at Cleveland (Zackary Bowman, 2)

By Opp. - 12/15/2013 at Cleveland (Tashaun Gipson, 2)

### 2-Plus Opponent Fumble Recoveries by Individual

By BEARS - 11/4/2012 at Tennessee (Kelvin Hayden)

By Opp. - Unknown

### Intercepted Pass Returned for a Touchdown

By BEARS - 12/15/2013 at Cleveland (Zackary Bowman, 43 yards)

By Opp. - 12/22/2013 at Philadelphia (Brandon Boykin, 54 yards)

### Opponent Fumble Returned for a Touchdown

By Bears - 9/22/2013 at Pittsburgh (Julius Peppers, 42 yards)

By Opp. - 12/15/2013 at Cleveland (T.J. Ward, 51 yards)

## Defensive Lineman Scored a Touchdown

By BEARS — 11/17/2013 vs. Baltimore (David Bass, 24-yard interception return)

By Opp. – 11/24/2013 at St. Louis (Robert Quinn, 31-yard fumble return)

### Linebacker Scored a Touchdown

By BEARS - 11/4/2012 at Tennessee (Brian Urlacher, 46-yard INT return)

By Opp. – 10/20/2013 at Washington (Brian Orakpo, 29-yard INT return)

### **Defensive Back Scored a Touchdown**

By BEARS - 12/15/2013 at Cleveland (Zackary Bowman, 43 yards)

By Opp. – 12/22/2013 at Philadelphia (Brandon Boykin, 54-yard INT return)



### CHICAGO BEARS THE LAST TIME...

### Safety

By Bears - 10/16/2011 vs. Minnesota (Stephen Paea sacks Donovan McNabb in end zone)

12/22/2013 at Philadelphia (Matt Forte tackled in end zone by Cedric Thornton)

### 8-Plus Sacks by Team

By BEARS - 11/20/2005 vs. Carolina (8; CHI 13-3)

By Opp. - 10/3/2010 at N.Y. Giants (10; NYG 17-3)

### 7-Plus Sacks by Team

By BEARS - 11/20/2005 vs. Carolina (8; CHI 13-3)

By Opp. - 9/13/2012 at Green Bay (7; GB 23-10)

### 3-Plus Sacks by Individual

By BEARS - 11/4/2013 at Green Bay (Shea McClellin, 3)

By Opp. - 12/22/2013 at Philadelphia (Trent Cole, 3)

### 2-Plus Sacks by Individual

By BEARS - 12/1/2013 at Minnesota (Julius Peppers, 2.5)

By Opp. - 12/22/2013 at Philadelphia (Mychal Kendricks, 2)

### SPECIAL TEAMS

### **Blocked Extra Point**

By BEARS - 11/7/2010 at Buffalo (Israel Idonije, Rian Lindell was the kicker)

By Opp. — 9/22/2013 at Pittsburgh (Troy Polamalu, Robbie Gould was the kicker)

### Blocked Field Goal

By BEARS - 11/25/2012 vs. Minnesota (Julius Peppers blocks Blair Walsh's 30-yard attempt)

By Opp. - 12/23/2012 at Arizona (Adrian Wilson blocks Olindo Mare's 20-yard attempt)

### **Blocked Field Goal for TD**

By BEARS - 10/1/1978 vs. Oakland (Mike Spivey 71-yard return; blocked by Virgil Livers)

By Opp. - 12/23/2012 at Arizona (Justin Bethel 82-yard return; blocked by Adrian Wilson)

### **Blocked Punt**

By BEARS - 11/4/2012 at Tennessee (Sherrick McManis blocks Brett Kern's punt)

By Opp. - 11/4/2013 at Green Bay (Jamari Lattimore blocks Adam Podlesh's punt)

### **Blocked Punt for TD**

By BEARS - 11/4/2012 at Tennessee (Corey Wootton 5-yard return; blocked by Sherrick McManis)

By Opp. — 9/14/1987 vs. N.Y. Giants (Tom Flynn recovered in end zone; blocked by Eric Howard)

### **Fake Field Goal for TD**

By BEARS - 12/1/2002 at Green Bay (Brad Maynard 12-yard pass to Dustin Lyman)

By Opp. - 9/13/2012 at Green Bay (Tim Masthay 27-yard pass to Tom Crabtree)

### Missed Extra Point (kick not blocked)

By BEARS - 12/11/2005 at Pittsburgh (Robbie Gould, wide left)

By Opp. 12/12/2010 vs. New England (Shane Graham, wide right)

### THE LAST TIME...



### Missed Field Goal Returned

By BEARS - 11/12/2006 at N.Y. Giants (Devin Hester, 108-yard TD)

By Opp. - 11/8/2009 vs. Arizona (Antrel Rolle, 59 yards)

#### Muff Recovered for TD

By BEARS - 10/19/2008 vs. Minnesota (Zackary Bowman, muffed punt recovered in end zone)

By Opp. - Never

### **Punt Returned for TD**

By BEARS - 10/20/2013 at Washington (Devin Hester, 81 yards)

By Opp. - 9/19/2010 at Dallas (Dez Bryant, 62 yards)

### **Kickoff Returned for TD**

By BEARS - 10/16/2011 vs. Minnesota (Devin Hester, 98 yards)

By Opp. - 9/15/2013 vs. Minnesota (Cordarrelle Patterson, 105 yards)

### Recovered Own Onside Kick

By BEARS - 9/29/2003 vs. Green Bay (Ahmad Merritt recovered Paul Edinger kick)

By Opp. - 12/4/2013 at Green Bay (Jamari Lattimore recovered Mason Crosby kick)

### 5 Field Goals Made

By BEARS - 10/20/1968 at Philadelphia (Mac Percival, 5 for 5)

By Opp. - 10/28/2012 vs. Carolina (Justin Medlock, 5 for 5)

## 4 Field Goals Made

By BEARS - 12/30/2012 at Detroit (Olindo Mare, 4 for 5)

By Opp. - 10/6/2013 vs. New Orleans (Garrett Hartley, 4 for 4)

### 3 Field Goals Made

By BEARS - 12/9/2013 vs. Dallas (Robbie Gould, 3 for 3)

By Opp. - 12/1/2013 at Minnesota (Blair Walsh, 3 for 4)

# 1,000-YARD RUSHING SEASONS

RB Matt Fortè rushed for 1,339 yards in 2013, the fourth 1,000-yard season of his career. It was the 28th 1,000-yard rushing season in Bears history.

### CHICAGO BEARS 1,000-YARD RUSHING SEASONS

	Player	Season	Rush Yds	Player	Season	Rush Yds	Player	Season	Rush Yds
	Walter Payton	1977	1,852	11. Walter Payton	1986	1,333	21. Matt Fortè	2012	1,094
2.	Walter Payton	1984	1,684	12. Neal Anderson	1989	1,275	22. Neal Anderson	1990	1,078
3.	Walter Payton	1979	1,610	13. Matt Fortè	2008	1,238	23. Rashaan Salaam	1995	1,074
4.	Walter Payton	1985	1,551	14. Gale Sayers	1966	1,231	24. Matt Fortè	2010	1,069
5.	Walter Payton	1980	1,460	15. Walter Payton	1981	1,222	25. Raymont Harris	1997	1,033
6.	Walter Payton	1983	1,421	16. Thomas Jones	2006	1,210	26. Gale Sayers	1969	1,032
7.	Walter Payton	1978	1,395	17. Anthony Thomas	2001	1,183	27. Anthony Thomas	2003	1,024
8.	Walter Payton	1976	1,390	18. Rick Casares	1956	1,126	28. Beattie Feathers	1934	1,004
9.	Matt Fortè	2013	1,339	19. James Allen	2000	1,120			
10	. Thomas Jones	2005	1,335	20. Neal Anderson	1988	1,106			

Number of 1,000-yard rushing seasons: Walter Payton-10, (1976-81, '83-86); Neal Anderson-3, (1988-90); Matt Fortè-4, (2008, '10, '12 & '13); Thomas Jones-2, (2005 & '06); Gale Sayers-2, (1966 & '69); Anthony Thomas-2, (2001 & '03); James Allen-1, (2000); Rick Casares-1, (1956); Beattie Feathers-1, (1934); Raymont Harris-1, (1997); Rashaan Salaam-1, (1995).

### CHICAGO BEARS ROOKIE SEASON RECORDS

### **SCORING**

### **Points**

\*144 Kevin Butler, 1985 (51 XPs, 31 FGs)

132 Gale Sayers, 1965 (22 TDs)

84 Paul Edinger, 2000 (21 XPs, 21 FGs)

### Touchdowns

\*22 Gale Sayers, 1965

12 Matt Forté, 2008

Mike Ditka, 1961

Harlon Hill, 1954

### Field Goals

31 Kevin Butler, 1985

21 Robbie Gould, 2005 Paul Edinger, 2000

### RUSHING

### **Attempts**

316 Matt Forté, 2008

296 Rashaan Salaam, 1995

278 Anthony Thomas, 2001

### Yards

1,238 Matt Forté, 2008

1,183 Anthony Thomas, 2001

1,074 Rashaan Salaam, 1995

### Touchdowns

14 Gale Sayers, 1965


10 Rashaan Salaam, 1995

8 Matt Forté, 2008

Hugh Gallarneau, 1941

Beattie Feathers, 1934





### **PASSING**

### Attempts

368 Kyle Orton, 2005

235 Cade McNown, 1999

210 Jim McMahon, 1982

## Completions

190 Kyle Orton, 2005

127 Cade McNown, 1999

120 Jim McMahon, 1982

### Yards

1,869 Kyle Orton, 2005

1,501 Jim McMahon, 1982

1,465 Cade McNown, 1999

### Touchdowns

9 Kyle Orton, 2005 Jim McMahon, 1982

8 Cade McNown, 1999 Zeke Bratkowski, 1954

### Interceptions

17 Zeke Bratkowski, 1954

13 Kyle Orton, 2005

11 Bob Avellini, 1975

\* NFL Record

<sup>†</sup> Tied NFL Record

### **ROOKIE SEASON RECORDS**



### RECEIVING

### Receptions

63 Matt Forté, 2008

56 Mike Ditka, 1961

45 Johnny Knox, 2009 Harlon Hill, 1954

### Yards

1.124 Harlon Hill, 1954

1,076 Mike Ditka, 1961

836 Willie Gault, 1983

### Touchdowns

12 Mike Ditka, 1961 Harlon Hill, 1954

8 Willie Gault, 1983

### SACKS

12.0 Mark Anderson, DE, 2006

Wally Chambers, DT, 1973# 9.0

8.0 Brian Urlacher, LB, 2000

# All sack statistics prior to 1982 are unofficial.

### INTERCEPTIONS

10 Mark Carrier, 1990

8 Johnny Lujack, 1948

7 Charlie Sumner, 1955

### **PUNTS**


### **Punts**

83 Dave Finzer, 1984

57 Fred Morrison, 1950

55 Todd Sauerbrun, 1995





#### Average

44.8 George Gulyanics, 1947

43.3 Sid Luckman, 1939 Fred Morrison, 1950

### **PUNT RETURNS**

### Returns

\*57 Lew Barnes, 1986

47 Devin Hester, 2006

43 Jeff Fisher, 1981

### Yards

600 Devin Hester, 2006

509 Jeff Fisher, 1981

482 Lew Barnes, 1986

#### Touchdowns

3 Devin Hester, 2006

1 Four; Last: Johnny Bailey, 1990

### KICKOFF RETURNS

### Returns

32 Johnny Knox, 2009

29 Brian Baschnagel, 1976

27 Ike Hill, 1973

### Yards

927 Johnny Knox, 2009

Brian Baschnagel, 1976

660 Gale Sayers, 1965

### Touchdowns

2 Devin Hester, 2006

1 Four; Last: Johnny Knox, 2009

## CHICAGO BEARS INDIVIDUAL RECORDS

### **SERVICE**

### **PLAYER**

Pro Bowls (years are when Pro Bowl was played)

- 10 Mike Singletary, 1984-93
- 9 Walter Payton, 1976; 78-81; 84-87
- 8 Brian Urlacher, 2001-04; 06-07; 11-12 Dick Butkus, 1966-73 Doug Atkins, 1958-64; 66 Bill George, 1955-62

#### Seasons

- 16 Patrick Mannelly, 1998-2013
- 14 Doug Buffone, 1966-79 Bill George, 1952-65
- 13 Brian Urlacher, 2000-12 Olin Kreutz, 1998-2010 Keith Van Horne, 1981-93 Steve McMichael, 1981-93 Walter Payton, 1975-87 Jim Osborne, 1972-84 Clyde (Bulldog) Turner, 1940-52

### Games

245 Patrick Mannelly, 1998-2013

George Trafton, 1920-32

191 Olin Kreutz, 1998-2010

Steve McMichael, 1981-93

### Starts

- 184 Walter Payton, 1975-87
- 183 Olin Kreutz, 1998-2010
- 180 Brian Urlacher, 2000-12

### Consecutive games

- 191 Steve McMichael, 1981-93
- 186 Walter Payton, 1975-87
- 179 Mike Hartenstine, 1975-86

### COACH

### Seasons

- \*40 George Halas, 1920-29, 1933-42, 1946-55, 1958-67
  - 11 Mike Ditka, 1982-92
  - 9 Lovie Smith, 2004-12

### Consecutive seasons

- 11 Mike Ditka, 1982-92
- 10 George Halas, 1958-67 George Halas, 1946-55 George Halas, 1933-42 George Halas, 1920-29
- 9 Lovie Smith, 2004-12

## **SCORING**

### **POINTS** Lifetime

- 1,116 Kevin Butler, 1985-95 (387 XP, 243 FG)
- 1,025 Robbie Gould, 2005-13 (323 XP, 234 FG)
- 750 Walter Payton, 1975-87 (125 TD)

#### Season

- 144 Kevin Butler, 1985 (51 XP, 31 FG)
- 143 Robbie Gould, 2006 (47 XP, 32 FG)
- 132 Gale Sayers, 1965 (22 TD)

### Game

- 36 Gale Sayers, vs. SF, 12/12/65 (6 TD)
- 24 Last: Bobby Douglass, at GB, 11/4/73

### Consecutive games

- 138 Robbie Gould, 10/9/05-current
- 83 George Blanda, 10/28/51-11/9/58
- 66 Kevin Butler, 9/9/90-9/12/94



### **TOUCHDOWNS**

(Rushes, receptions, & returns)

### Lifetime

- 125 Walter Payton, 1975-87 (110-15-0)
- 71 Neal Anderson, 1986-93 (51-20-0)
- 59 Rick Casares, 1955-64 (49-10-0)

### Season

- 22 Gale Sayers, 1965 (14-6-2)
- 16 Walter Payton, 1977; 1979 (14-2-0)
- 15 Neal Anderson, 1989 (11-4-0)

### Game

- <sup>†</sup>6 Gale Sayers, vs. SF, 12/12/65 (4-1-1)
- 4 Last: Bobby Douglass, at GB, 11/4/73 (4-0-0)

### INDIVIDUAL RECORDS



### Consecutive games

- 8 Rick Casares, 11/1/59-9/25/60
- 7 Last: Curtis Conway, 9/24-11/12/95

### EXTRA POINTS MADE

### Lifetime

- 387 Kevin Butler, 1985-95
- 323 Robbie Gould, 2005-13
- 247 George Blanda, 1949-58

### Season

- 52 Roger Leclerc, 1965
- 51 Kevin Butler, 1985
- 47 Robbie Gould, 2006

#### Game

- 8 Bob Snyder, at NYG, 11/14/43
- 7 Last: Bob Thomas, vs. GB, 12/7/80

### **EXTRA POINT ATTEMPTS**

#### Lifetime

- 397 Kevin Butler, 1985-95
- 325 Robbie Gould, 2005-13
- 268 Bob Thomas, 1975-84

#### Season

- 52 Roger Leclerc, 1965 Ray (Scooter) McLean, 1947
- 51 Kevin Butler, 1985
- 47 Robbie Gould, 2006 George Blanda, 1956

### Game

- 9 Bob Thomas, vs. GB, 12/7/80
- 8 Roger Leclerc, at BAL, 11/25/62 George Blanda, vs. BAL, 10/21/56 Bob Snyder, at NYG, 11/14/43

### **CONSECUTIVE EXTRA POINTS**

### Lifetime

- 275 Robbie Gould, 12/18/05 9/22/13
- 156 George Blanda, 10/28/51 10/21/56
- 143 Mac Percival, 11/19/67 11/4/73

### Season

- 52 Roger Leclerc, 1965
- 51 Kevin Butler, 1985
- 47 Robbie Gould, 2006

### Game

- 8 Bob Snyder, at NYG, 11/14/43
- 7 Last: Bob Jencks, at LA Rams, 10/13/63

### FIELD GOALS MADE

### Lifetime

- 243 Kevin Butler, 1985-95
- 234 Robbie Gould, 2005-13
- 128 Bob Thomas, 1975-84

#### Season

- 32 Robbie Gould, 2006
- 31 Robbie Gould, 2007
  - Kevin Butler, 1985
- 28 Robbie Gould, 2011
- Kevin Butler, 1986

### Game

- 5 Mac Percival, at PHI, 10/20/68 Roger Leclerc, vs. DET, 12/3/61
- 4 Last: Olindo Mare, at DET, 12/30/12

### Long

- 58 Robbie Gould, vs. CIN, 9/8/13
- 57 Robbie Gould, at DEN, 12/11/11
- 55 Kevin Butler, at TB, 12/12/93 Kevin Butler, vs. MIN, 10/25/93 Bob Thomas, at LA Rams, 11/23/75

#### 50+ Yards (lifetime)

- 16 Robbie Gould, 2005-13 Kevin Butler, 1985-95
- 13 Paul Edinger, 2000-04

### 50+ Yards (season)

- 6 Robbie Gould, 2011
- 5 Paul Edinger, 2002 Kevin Butler, 1993
- 4 Kevin Butler, 1990

### FIELD GOAL ATTEMPTS

### Lifetime

- 333 Kevin Butler, 1985-95
- 272 Robbie Gould, 2005-13
- 205 Bob Thomas, 1975-84

### Season

- 41 Kevin Butler, 1986
- 38 Kevin Butler, 1985
- 37 Kevin Butler, 1990

### Game

- 7 Roger Leclerc, vs. GB, 11/17/63
- 6 Last: Kevin Butler, at GB, 11/8/87
- 5 Last: Olindo Mare, vs. DET, 12/30/12

\* NFL Record

<sup>†</sup> Tied NFL Record



### CHICAGO BEARS INDIVIDUAL RECORDS

### CONSECUTIVE FIELD GOALS

### Lifetime

- 26 Robbie Gould, 12/25/05 11/19/06
- 24 Kevin Butler, 10/16/88 12/3/89
- 21 Jeff Jaeger, 11/3/96 11/16/97

#### Game (no misses)

- 5 Mac Percival, at PHI, 10/20/68 Roger Leclerc, vs. DET, 12/3/61
- 4 Last: Robbie Gould, at MIN, 12/20/10

#### Games

- 22 Robbie Gould, 10/23/05 11/26/06
- 16 Robbie Gould, 11/11/07 11/6/08 Robbie Gould, 12/20/10 - 12/11/11
- 13 Kevin Butler, 9/9 12/9/90 Kevin Butler, 11/10/85 - 10/12/86

### FIELD GOAL PCT.

### Lifetime (25+ attempts)

- 86.0 Robbie Gould, 2005-13 (234-of-272)
- 75.9 Jeff Jaeger, 1996-99 (63-of-83)
- 75.3 Paul Edinger, 2000-04 (110-of-146)

#### Season (10+)

- 89.7 Robbie Gould, 2013 (26-of-29) Robbie Gould, 2008 (26-of-29)
- 88.9 Robbie Gould, 2006 (32-of-36)

### MISSED FIELD GOAL RETURNS

### Touchdowns

1 Nathan Vasher, vs. SF, 11/13/05 (108 yards) Devin Hester, at NYG, 11/12/06 (108 yards)

# TWO-POINT CONVERSIONS (Since 1994)

### Lifetime

- 3 Matt Forté, 2008-13
- 2 Brandon Marshall, 2012-13 Earl Bennett, 2008-13
- 1 18 times, Last: Alshon Jeffery, 2012-13

### Season

- 2 Brandon Marshall, 2013
- 1 23 times, Last: Earl Bennett, 2013

#### Game

1 25 times, Last: Earl Bennett, 2013

### **SAFETIES**

### Lifetime

3 Steve McMichael, 1981-93

### **NET YARDS**

(Rushes, receptions, & returns)

### **ATTEMPTS**

#### Lifetime

- 4,368 Walter Payton, 1975-87
- 1,892 Matt Forté, 2008-13
- 1,619 Neal Anderson, 1986-93

#### Season

- 427 Walter Payton, 1984
- 402 Walter Payton, 1979
- 383 Walter Payton, 1978

#### Game

- 41 Walter Payton, vs. MIN, 11/20/77; at BUF, 10/7/79
- 40 James Allen, vs. NE, 12/10/00 Walter Payton, at DAL, 11/26/81
- 39 Walter Payton, vs. SD, 10/25/81

### YARDS

### Lifetime

- 21,803 Walter Payton, 1975-87
- 10,196 Devin Hester, 2006-13
- 9.585 Matt Forté, 2008-13

### Season

- 2,440 Gale Sayers, 1966
- 2.272 Gale Savers, 1965
- 2,216 Walter Payton, 1977

- 339 Gale Sayers, vs. MIN, 12/18/66
- 336 Gale Sayers, vs. SF, 12/12/65
- 317 Devin Hester, at DET, 9/30/07

### RUSHING

# **ATTEMPTS**

### Lifetime

- 3,838 Walter Payton, 1975-87
- 1,551 Matt Forté, 2008-13
- 1,515 Neal Anderson, 1986-93

#### Season

- 381 Walter Payton, 1984
- 369 Walter Payton, 1979
- 339 Walter Payton, 1977; 1981

## **INJURED RESERVE**

Chicago finished the 2013 season with four players on the team's Injured Reserve list. The following is a year-by-year breakdown (since 2000) of the number of Bears players to conclude their seasons on Injured Reserve.

2013: 4 2010: 2 2007: 13 2004: 12 2001: 1 2012: 8 2009: 8 2006: 7 2003: 10 2000: 15

2011: 10 2008: 8 2005: 7 2002: 11

### INDIVIDUAL RECORDS



### Game

- 40 Walter Payton, vs. MIN, 11/20/77
- 39 Walter Payton, at BUF, 10/7/79
- 38 Walter Payton, at DAL, 11/26/81

### YARDS GAINED

### Lifetime

- 16,726 Walter Payton, 1975-87
- 6,666 Matt Forté, 2008-13
- 6,166 Neal Anderson, 1986-93

#### Season

- 1,852 Walter Payton, 1977
- 1,684 Walter Payton, 1984
- 1.610 Walter Payton, 1979

### Game

- 275 Walter Payton, vs. MIN, 11/20/77
- 205 Matt Forté, vs. CAR, 10/2/11 Walter Payton, at GB, 10/30/77 Gale Sayers, at GB, 11/3/68

### Long

- 86 Bill Osmanski, (TD) 10/15/39
- 85 Pete Stinchcomb, (TD) 11/20/21
- 82 Beattie Feathers, (TD) 10/10/34

### 1.000 YARDS

### Seasons

- 10 Walter Payton, 1976-81, 1983-86
  - 4 Matt Forté, 2008, 2010, 2012-13
  - 3 Neal Anderson, 1988-90
  - 2 Thomas Jones, 2005-06 Anthony Thomas, 2001, 2003 Gale Savers, 1966, 1969

### Consecutive seasons

- 6 Walter Payton, 1976-81
- 4 Walter Payton, 1983-86
- 3 Neal Anderson, 1988-90

### 200-YARD GAMES

### Lifetime

- 2 Walter Payton, 1975-87
- 1 Matt Forté, 2008-13 Gale Sayers, 1965-71

### Season

- 2 Walter Payton, 1977
- 1 Matt Forté, 2011 Gale Sayers, 1968

### **100-YARD GAMES**

### Lifetime

- 77 Walter Payton, 1975-87
- 20 Gale Sayers, 1965-71 Matt Forté, 2008-13

#### Season

- 10 Walter Payton, 1977, 1985
- 9 Walter Payton, 1979, 1984
- 8 Walter Payton, 1980

### Consecutive games

- 10 Walter Payton, 10/13-12/8/85
- 6 Walter Payton, 9/9-10/14/84
- 5 Walter Payton, 11/13-12/11/77

### AVERAGE GAIN

### Lifetime (250+ attempts)

- 6.6 Bobby Douglass, 1969-75
- 5.8 Beattie Feathers, 1934-37
- 5.0 Gale Savers, 1965-71

### Season (100+)

- \*8.4 Beattie Feathers, 1934
- 6.9 Bobby Douglass, 1972
- 6.2 Gale Sayers, 1968

### Game (10+)

- 11.8 Joe Maniaci, at PIT, 10/2/39
- 11.6 Gale Sayers, vs. MIN, 12/18/66
- 11.2 Rick Casares, vs. DET, 12/16/56

### TOUCHDOWNS

### Lifetime

- 110 Walter Payton, 1975-87
  - 51 Neal Anderson, 1986-93
- 49 Rick Casares, 1955-64

## Season

- 14 Walter Payton, 1977; 1979 Gale Sayers, 1965
- 13 Walter Payton, 1976
- 12 Neal Anderson, 1988 Rick Casares, 1956

#### Game

- 4 Bobby Douglass, at GB, 11/4/73 Gale Sayers, vs. SF, 12/12/65 Rick Casares, vs. PIT, 12/6/59 at SF, 10/28/56
- 3 Last: Matt Forté, at WAS, 10/20/13

### Consecutive games

- 7 Walter Payton, 10/3-11/14/76 Gale Sayers, 10/26-12/6/69
- 6 Gale Sayers, 11/14-12/19/65
  - Rick Casares, 11/1-12/6/59
  - Johnny Lujack, 10/1-11/12/50
- Beattie Feathers, 9/30-10/28/34 5 Last: Neal Anderson, 10/7-11/11/90

\* NFL Record

Tied NFL Record

## CHICAGO BEARS INDIVIDUAL RECORDS

### **PASSING**

### **OB RATING**

### Lifetime (400+ attempts)

83.1 Jay Cutler, 2009-13

80.7 Erik Kramer, 1994-98

80.4 Jim McMahon, 1982-88

### Season (100+ attempts)

109.0 Josh McCown, 2013

107.8 Sid Luckman, 1943

97.8 lim McMahon, 1984

### **ATTEMPTS**

#### Lifetime

2,090 Jay Cutler, 2009-13

1,759 Jim Harbaugh, 1987-93

1,744 Sid Luckman, 1939-50

#### Season

555 Jay Cutler, 2009

522 Erik Kramer, 1995

480 Rex Grossman, 2006


#### Game

60 Erik Kramer, vs NYJ, 11/16/97

57 Bill Wade, at WAS, 10/25/64

52 Jay Cutler, at SF, 11/12/09 Brian Griese, at DET, 9/30/07

Johnny Lujack, at NYG, 10/23/49



### COMPLETIONS

### Lifetime

1,258 Jay Cutler, 2009-13

1,023 Jim Harbaugh, 1987-93

913 Erik Kramer, 1994-98

#### Season

336 Jay Cutler, 2009

315 Erik Kramer, 1995

275 Erik Kramer, 1997 Jim Harbaugh, 1991

#### Game

36 Josh McCown, at STL, 11/24/13

34 Brian Griese, at DET, 9/30/07

Jim Miller, vs MIN, 11/14/99

33 Bill Wade, at WAS, 10/25/64

#### Consecutive

15 Shane Matthews, vs. NE, 12/10/00

14 Steve Walsh, at MIN, 12/1/94

13 Jim Harbaugh, at GB, 10/23/92 Rudy Bukich, 11/22-11/26/64

### Long

98 Bill Wade, at DET, 10/8/61 (TD to Farrington)

93 Jack Concannon, vs. StL Cards, 11/19/67 (TD to Gordon)

91 Ed Brown, vs. SF, 10/16/60 (TD to Dewveall)

### COMPLETION PERCENTAGE

### Lifetime (300+ completions)

61.1 Shane Matthews, 1996, 99-01 (366 of 599)

60.2 Jay Cutler, 2009-13 (1,258 of 2,090)

58.6 Erik Kramer, 1994-98 (913 of 1,557)

### Season (75+ completions)

66.5 Josh McCown, 2013 (149 of 224)

65.1 Shane Matthews, 2001 (84 of 129)

64.0 Chris Chandler, 2002 (103 of 161)

## Game (10+ completions)

86.7 Bob Williams, vs. DAL, 10/12/52 (13 of 15)

83.3 Bill Wade, vs. BAL, 11/8/64 (10 of 12) Ed Brown, at DET, 11/20/55 (15 of 18) Gene Ronzani, vs. DET, 10/22/44 (10 of 12)

#### YARDS

### Lifetime

14,913 Jay Cutler, 2009-13

14,686 Sid Luckman, 1939-50

11,567 Jim Harbaugh, 1987-93

#### Season

3,838 Erik Kramer, 1995

3,666 Jay Cutler, 2009

3,274 Jay Cutler, 2010

#### Game

468 Johnny Lujack, vs. Chi. Cards, 12/11/49

466 Bill Wade, at DAL, 11/18/62

433 Sid Luckman, at NYG, 11/14/43

\* NFL Record

Tied NFL Record

### INDIVIDUAL RECORDS



### 300-YARD GAMES

#### Lifetime

9 Jay Cutler, 2009-13 Bill Wade, 1961-66

7 Erik Kramer, 1994-98

#### Season

4 Bill Wade, 1962

3 Josh McCown, 2013

Jay Cutler, 2009 Erik Kramer, 1995 Bill Wade, 1961

### Consecutive games

3 Josh McCown, 11/24-12/9/13

2 Jay Cutler, 9/29-10/6/13

Jay Cutler, 11/8-11/12/09

Brian Griese, 10/14-10/21/07

Jim Miller, 11/14-11/21/99

Bill Wade, 10/14-10/21/62;11/18-11/25/62

George Blanda, 10/17-10/24/54 Sid Luckman, 10/12-10/19/47

### TOUCHDOWN PASSES

### Lifetime

137 Sid Luckman, 1939-50

101 Jay Cutler, 2009-13

68 Bill Wade, 1961-66

#### Season

29 Erik Kramer, 1995

28 Sid Luckman, 1943

27 Jay Cutler, 2009

### Game

<sup>†</sup>7 Sid Luckman, at NYG, 11/14/43

6 Johnny Lujack, vs. Chi. Cards, 12/11/49

5 Ray Buivid, vs. Chi. Cards, 12/5/37

### Consecutive games

19 Sid Luckman, 11/22/42-11/26/44

14 Sid Luckman, 10/12/47-10/17/48

### PASSES INTERCEPTED

#### Lifetime

132 Sid Luckman, 1939-50

88 Ed Brown, 1954-61

75 Jay Cutler, 2009-13

#### Season

31 Sid Luckman, 1947

26 Jay Cutler, 2009

24 Bill Wade, 1962

George Blanda, 1953

### Game

7 Edmund (Zeke) Bratkowski, at BAL, 10/2/60

5 Last: Jay Cutler, at SF, 11/12/09

### † Tied NFL Record

### PASSES NOT INTERCEPTED

#### Consecutive

205 Kyle Orton, 9/28-11/30/08

174 Erik Kramer, 11/19-12/24/95

173 Jim Harbaugh, 10/28-12/9/90

### Game

50 Erik Kramer, at MIA, 10/27/97

47 Jim Miller, vs. GB, 11/11/01

46 Rex Grossman, vs. NYG, 12/2/07 Bill Wade, vs. LA Rams, 10/11/64

### LOWEST INTERCEPTION PCT.

### Lifetime (400+ attempts)

2.69 Jim Miller, 1998-2002 (26 int. 965 att)

2.89 Erik Kramer, 1994-98 (45 int, 1,557 att)

2.95 Kyle Orton, 2005-08 (27 int, 913 att)

#### Season (100+)

0.40 Josh McCown, 2013 (1 int, 224 att)

1.40 Jim McMahon, 1984 (2 int. 143 att)

1.90 Chad Hutchinson, 2004 (3 int. 161 att)

### **AVERAGE GAIN PER ATTEMPT**

### Lifetime (400+ passes)

8.42 Sid Luckman, 1939-50

8.23 Bernie Masterson, 1934-40

7.79 Johnny Lujack, 1948-51

### Season (100+)

10.860 Sid Luckman, 1943

9.924 Sid Luckman, 1941

9.923 Ed Brown, 1956

### Game (10+)

17.1 Charlie O'Rourke, at DET, 11/22/42

16.9 Sid Luckman, at Cle. Rams, 10/5/41

16.7 Gene Ronzani, vs. DET, 10/22/44

### RECEIVING

### RECEPTIONS Lifetime

492 Walter Payton, 1975-87

356 Johnny Morris, 1958-67

329 Marty Booker, 1999-2003; 2008 Curtis Conway, 1993-99

### Season

118 Brandon Marshall, 2012

Brandon Marshall, 2013

Marty Booker, 2001

Marty Booker, 2002

#### Game

14 Jim Keane, at NYG, 10/23/49

Bobby Engram, at STL, 12/26/99 Mike Ditka, at WAS, 10/25/64

12 Last: Alshon Jeffery, at MIN, 12/1/13

### CHICAGO BEARS INDIVIDUAL RECORDS

### **Consecutive Games**

- 60 Marty Booker, 9/24/00 12/28/03: 9/7-9/21/08
- 57 Bobby Engram, 10/6/96 9/17/00
- 49 Mike Ditka, 12/3/61 10/10/65

### YARDS

### Lifetime

- 5,059 Johnny Morris, 1958-67
- 4,616 Harlon Hill, 1954-61
- 4,538 Walter Payton, 1975-87

### Season

- 1,508 Brandon Marshall, 2012
- 1,421 Alshon Jeffery, 2013
- 1,400 Marcus Robinson, 1999

### Game

- 249 Alshon Jeffery, at MIN, 12/1/13
- 218 Alshon Jeffery, vs. NO, 10/6/13
- 214 Harlon Hill, at SF, 10/31/54

### Lona

- 98 John Farrington (TD), 10/8/61
- 93 Dick Gordon (TD), 11/19/67
- 91 Willard Dewyeall (TD), 10/16/60

### 1.000 YARDS

### Seasons

- 2 Brandon Marshall, 2012-13 Marty Booker, 2001-02 Curtis Conway, 1995-96
- Harlon Hill, 1954, 1956 1 Last: Alshon Jeffery, 2013

### 100-YARD GAMES

### Lifetime

- 19 Harlon Hill, 1954-61
- 15 Johnny Morris, 1958-67
- 14 Mike Ditka, 1961-66

### Season

- 7 Brandon Marshall, 2012
  - Jeff Graham, 1995
  - Harlon Hill, 1954
  - Ken Kavanaugh, 1947
- 6 Brandon Marshall, 2013
  - Johnny Morris, 1964
  - Harlon Hill, 1956
- 5 Alshon Jeffery, 2013
  - Marcus Robinson, 1999
  - Mike Ditka, 1961

### Consecutive games

- 3 Jeff Graham, 11/5-11/19/95 Harlon Hill, 11/11-11/25/56
- 2 Last: Brandon Marshall, 11/4-11/10/13

#### \* NFL Record

† Tied NFL Record

### AVERAGE GAIN

### Lifetime (100+ attempts)

- 22.4 Ken Kavanaugh, 1940-41, 45-50
- 21.7 Ray (Scooter) McLean, 1940-47
- 20.4 Harlon Hill, 1954-61

### Season (30+)

- 25.6 Ken Kavanaugh, 1947
- 25.0 Harlon Hill, 1954
- 24.0 Harlon Hill, 1956

### Game (4+)

- 44.8 Dick Gordon, vs. StL Cards, 11/19/67
- 41.0 Ricky Proehl, at DET, 11/27/97
- 37.5 Gene Schroeder, vs. Chi. Cards, 12/16/51

### **TOUCHDOWNS**

#### Lifetime

- 50 Ken Kavanaugh, 1940-41, 45-50
- 40 Harlon Hill, 1954-61
- 35 Dick Gordon, 1965-71

### Season

- 13 Dick Gordon, 1970 Ken Kavanaugh, 1947
- 12 Brandon Marshall, 2013
  - Curtis Conway, 1995
  - Mike Ditka, 1961
  - Harlon Hill, 1954

### Game

- 4 Mike Ditka, at L.A. Rams, 10/13/63 Harlon Hill, at SF, 10/31/54
- 3 Last: Brandon Marshall, at TEN, 11/4/12

### Consecutive games

- 7 Curtis Conway, 9/24-11/12/95 Ken Kavanaugh, 11/2-12/14/47
- 5 Dennis McKinnon, 9/8-10/5/85 Mike Ditka, 10/22-11/19/61

### INTERCEPTIONS

### INTERCEPTIONS BY

### Lifetime

- 38 Gary Fencik, 1976-87
- 37 Richie Petitbon, 1959-68
- 36 Charles Tillman, 2003-13

#### Season

- 10 Mark Carrier, 1990
- 9 Tim Jennings, 2012 Roosevelt Taylor, 1963
- 8 Nathan Vasher, 2005
  - Vestee Jackson, 1988
  - Richie Petitbon, 1963
  - Johnny Lujack, 1948
  - Clyde (Bulldog) Turner, 1942

### INDIVIDUAL RECORDS



#### Game

- 3 Mark Carrier, at WAS, 12/9/90 Ross Brupbacher, vs. DEN, 12/12/76 Curtis Gentry, vs. StL Cards, 11/19/67 Richie Petitbon, at GB, 9/24/67 Johnny Lujack, at GB, 9/26/48 Bob Margarita, vs. DET, 11/11/45
- 2 Last: Zach Bowman, at CLE, 12/15/13

### Consecutive games

4 Last: Tim Jennings, 1/1-9/23/12

### YARDS RETURNED

### Lifetime

- 675 Charles Tillman, 2003-13
- 643 Richie Petitbon, 1959-68
- 485 Bennie McRae, 1962-70

### Season


- 212 Richie Petitbon, 1962
- 182 JC Caroline, 1956
- 177 Nathan Vasher, 2004

#### Game

- 101 Richie Petitbon, vs. LA Rams, 12/9/62 (TD)
- 96 Roosevelt Taylor, at PHI, 10/20/68 (TD) Clyde (Bulldog) Turner, at WAS, 10/26/47 (TD)
- 95 Charles Tillman, vs. GB, 12/4/05

### Long

(Same as "Game")



### **TOUCHDOWNS**

#### Lifetime

- 8 Charles Tillman, 2003-13
- 5 Lance Briggs, 2003-13
- 4 Mike Brown, 2000-07 Bennie McRae, 1962-70

#### Season

- 3 Charles Tillman, 2012
- 2 Last: Tim Jennings, 2013

#### Game

1 Last: Zack Bowman, at CLE, 12/15/13

### **PUNTING**

### **PUNTS**

### Lifetime

- 884 Bob Parsons, 1972-83
- 878 Brad Maynard, 2001-10
- 833 Bobby Joe Green, 1962-73

#### Season

- <sup>†</sup>114 Bob Parsons, 1981
- 108 Brad Maynard, 2004
- 99 Bob Parsons, 1976

### Game

- 14 Keith Molesworth, 12/10/33
- 12 Todd Sauerbrun, 10/5/97
- 11 Last: Adam Podlesh, 12/11/11

### YARDS

### Lifetime

- 36,781 Brad Maynard, 2001-10
- 35,057 Bobby Joe Green, 1962-73
  - 34.180 Bob Parsons, 1972-83

#### Season

- 4,638 Brad Maynard, 2004
- 4,531 Bob Parsons, 1981
- 4.059 Todd Sauerbrun, 1997

### Game

- 526 Adam Podlesh, at DEN, 12/11/11
- 524 Todd Sauerbrun, vs. NO, 10/5/97
- 517 Keith Molesworth, vs. GB, 12/10/33

### Long

- 94 Joe Lintzenich, vs. NYG, 11/15/31
- 87 Dave Finzer, vs. NO, 10/7/84
- 81 Bob Parsons, vs. NE, 12/5/82

### **GROSS AVERAGE**

### Lifetime (75+ punts)

- 44.5 George Gulyanics, 1947-52
- 42.3 Adam Podlesh, 2011-13
- 42.2 Todd Sauerbrun, 1995-98

### CHICAGO BEARS INDIVIDUAL RECORDS

### Season (30+)

46.5 Bobby Joe Green, 1963

44.8 Todd Sauerbrun, 1996

44.5 Bobby Joe Green, 1964

### Game (4+)

57.3 Fred Morrison, vs. LA Rams, 11/16/52

54.6 Maury Buford, vs. GB, 10/21/85

54.0 Maury Buford, at TB, 10/6/85

### **INSIDE 20**

### Lifetime

284 Brad Maynard, 2001-10

158 Bob Parsons, 1972-83

94 Maury Buford, 1985-86; 89-91

### Season

40 Brad Maynard, 2008

36 Brad Maynard, 2001

34 Adam Podlesh, 2012 Brad Maynard, 2004

#### Game

6 Brad Maynard, at GB, 12/9/01

5 Brad Maynard, at MIN, 11/30/08 Brad Maynard, vs. TB, 12/17/06 Bob Parsons, at HOU, 11/6/77

### HAD BLOCKED

## Lifetime

5 Ed Brown, 1954-61 Bob Parsons, 1972-83 Maury Buford, 1985-86; 89-91

4 Fred (Curley) Morrison, 1950-53

#### Season

2 Brad Maynard, 2003 Ray Stachowicz, 1983 Jon Kilgore, 1968

#### Game

2 Ray Stachowicz, at MIN, 12/11/83 Jon Kilgore, at LA Rams, 12/8/68

1 Last: Adam Podlesh, at GB, 11/4/13

## **PUNT RETURNS**

### RETURNS

### Lifetime

264 Devin Hester, 2006-13

127 Dennis McKinnon, 1983-85; 87-89

123 Jeff Fisher, 1981-84

### Season

58 Jeff Fisher, 1984

57 Lew Barnes, 1986

47 Devin Hester, 2006

### Game

8 Jeff Fisher, at DET, 12/16/84

7 R.W. McOuarters, vs. WAS, 10/17/04

Dennis McKinnon, at GB, 12/4/83

Steve Schubert, at TB, 12/4/77

Ron Smith, at CLE, 10/15/72

George McAfee, vs. GB, 10/15/50

6 Last: Devin Hester, at OAK, 11/11/07

### YARDS

### Lifetime

3,241 Devin Hester, 2006-13

1,431 George McAfee, 1940-41; 45-50

1.171 Dennis McKinnon, 1983-85; 87-89

### Season

Devin Hester, 2007 651

600 Devin Hester, 2006

564 Devin Hester, 2010

#### Game

152 Devin Hester, at ARZ, 10/16/06

143 Devin Hester, vs. KC, 9/16/07

134 Gale Sayers, vs. SF, 12/12/65 Dennis McKinnon, vs. NYG, 9/14/87

#### Long

95 Johnny Bailey (TD), vs. KC, 12/29/90

94 Dennis McKinnon (TD), vs. NYG, 9/14/87

93 Glyn Milburn (TD), at TB, 9/20/98



### **AVERAGE**

### Lifetime (50+ returns)

\*12.8 George McAfee, 1940-41; 45-50

12.3 Devin Hester, 2006-13

11.3 J.R. Boone, 1948-51

#### Season (15+ returns)

17.1 Devin Hester, 2010

16.2 Devin Hester, 2011

15.5 Devin Hester, 2007

### INDIVIDUAL RECORDS



#### Game (3+)

- 40.7 Devin Hester, vs. DET, 11/13/11
- 36.0 George McAfee, vs. LA Rams, 10/10/48
- 34.0 Ray (Scooter) McLean, vs. Chi. Cards 10/11/42

#### TOUCHDOWNS

### Lifetime

- \*13 Devin Hester, 2006-13
  - 3 Dennis McKinnon, 1983-85; 87-89 Steve Schubert, 1975-79
  - Ray (Scooter) McLean, 1940-47 2 R.W. McQuarters, 2000-04
  - Gale Sayers, 1965-71

# George McAfee, 1940-41; 45-50

#### Season

- <sup>†</sup>4 Devin Hester, 2007
- 3 Devin Hester, 2010 Devin Hester, 2006
- 2 Devin Hester, 2011 Dennis McKinnon, 1987

#### Game

1 Last: Devin Hester, at WAS, 10/20/13

### **FAIR CATCHES**

# Lifetime

- 79 Devin Hester, 2006-13
- 66 Glyn Milburn, 1998-2001
  - 47 Steve Schubert, 1975-79

#### Season

- 26 Glyn Milburn, 2000
- 21 Steve Schubert, 1978
- 20 Terry Obee, 1993 Jeff Fisher, 1981

### Game

- 6 Bobby Engram, vs. MIN, 9/15/96
- 5 Last: Devin Hester, at DEN, 12/11/11
- 4 Last: Terry Obee, vs. MIN, 10/25/93

### KICKOFF RETURNS

### RETURNS

### Lifetime

- 222 Devin Hester, 2006-13
- 192 Glyn Milburn, 1998-2001 Dennis Gentry, 1982-92
- 119 Jerry Azumah, 1999-2005

#### Season

- 63 Glyn Milburn, 2000
- 62 Glyn Milburn, 1998
- 61 Glyn Milburn, 1999

#### Game

- 9 Ahmad Merritt, at SF, 9/7/03
- 8 Brian Baschnagel, at HOU, 11/6/77
- 7 Last: Johnny Knox, at CIN, 10/25/09

#### **YARDS**

### Lifetime

- 5,504 Devin Hester, 2006-13
- 4.596 Glvn Milburn, 1998-2001
- 4.353 Dennis Gentry, 1982-92

### Season

- 1.550 Glvn Milburn, 1998
- 1.468 Glvn Milburn, 2000
- 1,436 Devin Hester, 2013

#### Game

- 249 Devin Hester, vs. MIN, 9/15/13
- 225 Devin Hester, at STL, 12/11/06
- 221 Nate Lewis, at MIN, 12/1/94

#### Lona

- 103 Gale Sayers, at PIT, 9/17/67 (TD)
- 102 Johnny Knox, vs. DET, 10/4/09 (TD)
- 100 Don Bingham, vs. LA Rams, 11/18/56 (TD)

### **AVERAGE**

### Lifetime (50+ returns)

- \*30.6 Gale Sayers, 1965-71
  - 26.8 Danieal Manning, 2006-10
- 26.6 Ron Smith, 1965; 70-72

### Season (1+ per game)

- 37.7 Gale Sayers, 1967
- 32.7 Cecil Turner, 1970
- 31.7 Walter Payton, 1975

#### Game (3+)

- 56.3 Devin Hester, at STL, 12/11/06
- 52.0 Cecil Turner, at NYG, 9/19/70
- 48.7 Dick Gordon, at LA Rams, 9/16/66

# TOUCHDOWNS

#### Lifetime

- <sup>†</sup>6 Gale Sayers, 1965-71
- 5 Devin Hester, 2006-13
- 4 Cecil Turner, 1968-73

#### Season

- <sup>†</sup>4 Cecil Turner, 1970
- 3 Gale Sayers, 1967
- 2 Last: Devin Hester, 2007

#### Game

- <sup>†</sup>2 Devin Hester, at STL, 12/11/06
- 1 Last: Devin Hester, vs. MIN, 10/16/11

# **COMBINED RETURNS**

### RETURNS

### Season

- 98 Glyn Milburn, 2000, p-35, k-63
  - 91 Glyn Milburn, 1999, p-30, k-61
  - 87 Glyn Milburn, 1998, p-25, k-62

### CHICAGO BEARS INDIVIDUAL RECORDS

### YARDS

#### Lifetime

- 8,745 Devin Hester, 2006-13, p-3,241, k-5,504
- 5,566 Glyn Milburn, 1998-2001, p-970, k-4,596
- 4,477 Dennis Gentry, 1982-92, p-124, k-4,353

#### Season

- 1.841 Glyn Milburn, 1999, p-291, k-1,550
- 1.772 Glvn Milburn, 1998, p-346, k-1,426
- 1,768 Glyn Milburn, 2000, p-300, k-1,468

#### Game

- 314 Devin Hester, at DET, 9/30/07, p-95, k-219
- 249 Devin Hester, vs. MIN, 9/15/13, p-0, k-249
- 246 Devin Hester, at STL, 12/11/06, p-21, k-225

#### **TOUCHDOWNS**

#### Lifetime

- \*18 Devin Hester, 2006-13, p-13, k-5
  - 8 Gale Sayers, 1965-71, p-2, k-6
- 4 Cecil Turner, 1968-73, p-0, k-4

#### Season

- \*6 Devin Hester, 2007, p-4, k-2
- 5 Devin Hester, 2006, p-3, k-2
- 4 Cecil Turner, 1970, k-4 Gale Sayers, 1967, p-1, k-3

### Game

<sup>†</sup>2 Devin Hester, vs. DEN, 11/25/07 Devin Hester, at STL, 12/11/06

### **FUMBLES**

# **FUMBLES**

### Lifetime

- 85 Walter Payton, 1975-87
- 39 Jay Cutler, 2009-13
- 38 Jim Harbaugh, 1987-93

#### Season

- 15 Jim Harbaugh, 1993
- 14 Garv Huff, 1974
- 13 Carl Garrett, 1973

#### Game

- 4 Last: Bobby Wade, vs. SF, 11/13/05
- 3 Last: Jav Cutler, at NYG, 10/3/10

#### **OWN TEAM RECOVERED**

### Lifetime

- 18 Walter Payton, 1975-87
- 14 Devin Hester, 2006-13
- 13 Gale Sayers, 1965-71

#### Season

- 7 Garv Huff, 1974
- 6 Jack Concannon, 1970
- 5 Jay Cutler, 2009 Walter Payton, 1977 Bobby Douglass, 1972

#### Game

3 Garv Huff, vs. DET, 9/15/74

#### OPPONENTS' RECOVERED

#### Lifetime

- 25 Dick Butkus, 1965-73
- 22 Joe Fortunato, 1955-66
- 17 Mike Hartenstine, 1975-86

#### Season

- 6 Dick Butkus, 1965
- 5 Ed O'Bradovich, 1962
- 4 Last: Julius Peppers & Kelvin Hayden, 2012

#### Game

- <sup>†</sup>3 John Thierry, vs. HOU, 10/22/95 Virgil Livers, at MIN, 10/5/75
- 2 Last: Kelvin Hayden, at TEN, 11/4/12

### YARDS RETURNED OWN FUMBLES

#### Lifetime

- 47 Roosevelt Williams, 2002
- 36 John Adams, 1959-62
- 24 Ike Hill, 1973-74

### Season

- 47 Roosevelt Williams, 2002
- 36 John Adams, 1959-62
- 24 Ike Hill, 1973-74

Game (Same as "Season") Lona (Same as "Season")

#### YARDS RETURNED OPPONENTS' FUMBLES

### Lifetime

- 221 Mike Brown, 2000-08
- Brian Urlacher, 2000-12 191
- 128 Charlie Sumner, 1955; 58-60

#### Season

- 106 Mike Brown, 2002
- 101 Brian Urlacher, 2001 Charlie Sumner, 1958

#### Game

- 98 George Halas, (TD) vs. Oorang, 11/4/23
- 95 Mike Brown, (TD) at GB, 9/19/04
- 90 Brian Urlacher, (TD) at ATL, 11/7/01

Long (Same as "Game")

#### TOUCHDOWNS OWN FUMBLES

### Lifetime

<sup>†</sup>2 Ken Kavanaugh, 1940-41; 45-50 Mike Ditka, 1961-66

#### Season

1 Last: Edwin Williams, 2011

### Game

1 Last: Edwin Williams, at GB 12/25/11

### INDIVIDUAL RECORDS



### TOUCHDOWNS OPPONENTS' FUMBLES

#### Lifetime

- 3 Mike Brown, 2000-08
- 2 Brian Urlacher, 2000-12

Fred Evans, 1948

Ed Sprinkle, 1944-55

Zack Bowman, 2008-13

#### Season

<sup>†</sup>2 Fred Evans, 1948

#### Game

- \*2 Fred Evans, vs. WAS, 11/28/48
  - 1 Last: Julius Peppers, at PIT, 9/22/13

### SACKS

(Since 1970)

### Lifetime

- 124.5 Richard Dent. 1983-93: 95
- 92.5 Steve McMichael, 1981-93
- 82.0 Dan Hampton, 1979-90

#### Season

- 17.5 Richard Dent, 1984 (16 games)
- 17.0 Richard Dent, 1985 (16 games)
- 15.0 Jim Osborne, 1976 (14 games)

#### Game

By

- 4.5 Richard Dent, vs. LA Raid, 11/4/84; at LA Raid, 12/27/87
- 4.0 Jim Osborne, vs. MIN, 9/23/73 Alex Brown, at NYG, 11/7/04

#### Consecutive games (at least .5 sack)

- 8 Rosevelt Colvin, 12/23/01-10/7/02
- 7 Alonzo Spellman, 12/1/94-9/17/95
- 6 Steve McMichael, 10/29-12/3/89

# **TAKEAWAYS**

(Int & Opp. Fumbles Recovered)

#### Lifetime


- 50 Gary Fencik, 1976-87 (38 int, 12 fum)
- 47 Dick Butkus, 1965-73 (22 int, 25 fum)
- 44 Charles Tillman, 2003-13 (36 int, 8 fum) Richie Petitbon, 1959-68 (37 int, 7 fum)

#### Season

- 12 Mark Carrier, 1990 (10 int. 2 fum) Roosevelt Taylor, 1963 (9 int, 3 fum)
- 11 Dick Butkus, 1965 (5 int, 6 fum)

#### Game

- 4 Bill George, vs. DET, 12/3/61 (2 int, 2 fum)
- 3 Last: John Thierry, vs. HOU, 10/22/95 (3 fum)



# **SHUTOUTS**

The Bears have been involved in 192 shutouts in their 94-year history. Chicago has won 118 of the shutouts and lost 57, while 17 of the blankings resulted in a 0-0 tie (all before 1933). The last shutout the Bears were a part of was a 16-0 win at Miami (11/18/10) during the 2010 season. Previously, the last time the Bears shut out an opponent was during the 2006 season, a 10-0 win at the New York Jets (11/19/06). The Bears were last shut out in the final game of the 2002 season, a 15-0 loss to Tampa Bay (12/29/02), a span of 182 games (includes six postseason games).

y Month:		By Decade:		
September	11-12-4	1920-29	48-15-13	
October	43-15-4	1930-39	25-10-4	
November	45-14-4	1940-49	12-2-0	
December	17-15-5	1950-59	2-1-0	
January	2-1-0	1960-69	5-11-0	
TOTAL	118-57-17	1970-79	7-11-0	
		1980-89	10-4-0	
At home:	67-23-10	1990-99	4-0-0	
On the road:	51-34-7	2000-09	4-3-0	
		2010-13	1-0-0	
		TOTAL	118-57-17	

The above breakdowns include playoff games; the Bears are 4-1 in postseason shutouts.



### CHICAGO BEARS OPPONENT'S INDIVIDUAL RECORDS

### **SCORING**

#### Points

- \*40 Ernie Nevers, at Chi. Cards, 11/28/29
- 36 Dub Jones, at CLE, 11/25/51
- 24 Jim Taylor, vs. GB, 11/4/62 Lenny Moore, at BAL, 10/4/58

#### Touchdowns

- <sup>†</sup>6 Dub Jones, at CLE, 11/25/51 Ernie Nevers, at Chi. Cards, 11/28/29
- 4 Jim Taylor, vs. GB, 11/4/62 Lenny Moore, at BAL, 10/4/58

### Field goals

- 6 Sebastian Janikowski, at OAK, 11/27/11
- 5 Last: Justin Medlock, vs. CAR, 10/28/12
- 4 Last: Garrett Hartley, vs. NO, 10/6/13

#### Field goal attempts

- 7 Mike Clark, vs. DAL, 11/24/68
- 6 Last: Sebastian Janikowski, at OAK, 11/27/11
- 5 Last: Justin Medlock, vs. CAR, 10/28/12

#### Long field goal

- 60 Morten Andersen, at NO, 10/27/91
- 59 Matt Prater, at DEN, 12/11/11
- 57 Adam Vinatieri, vs. NE. 11/10/02

# RUSHING

### Attempts

- 39 Jerome Bettis, at LA Rams, 1/2/94
- 37 Cedric Benson, at CIN, 10/25/09
- 36 Edgerrin James, at ARZ, 10/16/06 Clinton Portis, vs. WAS, 10/17/04

### Yards

- 224 Adrian Peterson, vs. MIN, 10/14/07
- 216 Ricky Williams, at MIA, 12/9/02
- 211 Adrian Peterson, at MIN, 12/1/13

#### Touchdowns

- <sup>†</sup>6 Ernie Nevers, at Chi. Cards, 11/28/29
- 4 Jim Taylor, vs. GB, 11/4/62 Dub Jones, at CLE, 11/25/51
- 3 Last: Roy Helu, at WAS, 10/20/13

### Long

- 97 Bobby Gage, vs. PIT, 12/4/49 (TD)
- 90 Johnny Johnson, at NYJ, 9/25/94
- 88 Jahvid Best, at DET, 10/10/11 (TD)

### PASSING

## Attempts

- Brian Griese, vs. TB, 9/21/08
- 63 Matthew Stafford, vs. DET, 11/13/11
- 62 Randall Cunningham, vs. PHI, 10/2/89

#### Completions

- 40 Brad Johnson, at TB, 11/18/01
- 38 Brian Griese, vs. TB, 9/21/08
- 36 Tom Brady, vs. NE, 11/10/02 Jeff Garcia, at SF, 12/17/00 Brett Favre, vs. GB, 12/5/93

#### **Vards**

- 509 Vince Ferragamo, at LA Rams, 12/26/82
- 436 Tommy Kramer, at MIN, 9/19/85
- 407 Brian Griese, vs. TB, 9/21/08

# Touchdowns

- 5 Aaron Rodgers, at GB, 12/25/11
  - Kurt Warner, vs. ARZ, 11/8/09
  - Carson Palmer, at CIN, 10/25/09
  - Brett Favre, at GB, 11/12/95 Tommy Kramer, at MIN, 11/28/82
  - Steve Spurrier, vs. SF, 11/19/72
- 4 Last: P. Manning, vs. IND, 11/21/04

\* NFL Record

<sup>†</sup> Tied NFL Record

# LONGEST PLAYS AT SOLDIER FIELD

(Bears moved from Wrigley Field after the 1970 season and played in Champaign in 2002.)

### RUN

- Bears 80 Neal Anderson, vs GB. 11/27/88
- Adrian Peterson, MIN, 10/14/07 **Opp.** - 73

# PASS

- Jay Cutler, vs. DET, 9/12/10 Bears - 89
- Vince Evans, vs. MIN, 9/21/80 **Opp.** - 99<sup>†</sup> Brett Favre, GB, 9/11/95

# CATCH

- Bears 89 Matt Forté, vs. DET, 9/12/10 Rickey Watts, vs. MIN, 9/21/80
- **Opp.** 99<sup>†</sup> Robert Brooks, GB, 9/11/95 PHINT
- - Bears 87 Dave Finzer, vs. NO, 10/7/84
  - Opp. 75 Harold Alexander, ATL, 10/3/93
- Tied NFL Record
- \* NFL record

### **PUNT RETURN**

- Bears 95 Johnny Bailey, vs KC, 12/29/90
- Opp. 77 Lee Nelson, StL Cards, 12/16/79

# KICKOFF RETURN

- Bears 102 Johnny Knox, vs DET, 10/4/09
- Opp. 105 Cordarrelle Patterson, MIN, 9/15/13 INTERCEPTION RETURN

- Bears 95 Charles Tillman, vs. GB, 12/4/05
- Opp. 99 Rick Sanford, NE, 12/5/82

#### FIELD GOAL

- Bears 58 Robbie Gould, vs CIN, 9/8/13
  - Opp. 52 Last: Josh Tucker, BAL, 11/17/13

#### MISSED FIELD GOAL RETURNED

- Bears 108 Nathan Vasher, vs SF, 11/13/05
- Opp. Never

### OPPONENT'S INDIVIDUAL RECORDS



#### Interceptions

- 5 Last: Tony Romo, at DAL, 10/1/12
- 4 Last: Matthew Stafford, vs. DET, 11/13/11

#### Consecutive completions

12 Brad Johnson, at MIN, 1/1/06 Jim Hart, at StL Cards, 9/25/77

#### Long

- †99 Gus Frerotte, at MIN, 11/30/08 (TD) Brett Favre, vs. GB, 9/11/95 (TD) Sonny Jurgensen, vs. WAS, 9/15/68 (TD)
- 98 Charlie Batch, vs. DET, 10/4/98 (TD)
- 97 Bernie Kosar, at CLE, 10/23/89 (TD) Pat Coffee, vs. Chi. Cards, 12/5/37 (TD)

#### Times sacked

- 11 Archie Manning, vs. MIN, 10/28/84
- 10 Guido Merkins, at PHI, 10/4/87
- 9 Fran Tarkenton, vs. MIN, 12/17/61

### RECEIVING

### Receptions

- 20 Terrell Owens, at SF, 12/17/00
- 14 Steve Smith, vs. CAR, 11/20/05 Herman Moore, at DET, 12/4/95
- 13 Jason Witten, at DAL, 10/1/12 Bob Anderson, at DEN, 9/30/73

### Yards

- 283 Terrell Owens, at SF, 12/17/00
- 225 Bernie Casey, vs. SF, 11/13/66
- 204 Marshall Faulk, at STL, 12/26/99 Randy Moss. vs. MIN. 11/14/99

### Touchdowns

3 Last: James Jones, vs. GB, 12/16/12

#### Long

- <sup>†</sup>99 Bernard Berrian, at MIN, 11/30/08 (TD) Robert Brooks, vs. GB, 9/11/95 (TD) Gerry Allen, vs. WAS, 9/15/68 (TD)
- 98 Johnnie Morton, vs. DET, 10/4/98 (TD)
- 97 Webster Slaughter, at CLE, 10/23/89 (TD) Gaynell Tinsley, vs. Chi. Cards, 12/5/37 (TD)

# INTERCEPTIONS

#### Interceptions

- 4 DeAngelo Hall, vs. WAS, 10/24/10
- 3 Last: Kurt Schulz, vs. DET, 9/24/00

#### Yards

- 167 Dick Jauron, vs. DET, 11/18/73
- 121 Milt Davis, vs. BAL, 11/17/57
- 115 Bernie Parrish, at CLE, 12/11/60

### Touchdowns

<sup>†</sup>2 Bobby Franklin, at CLE, 12/11/60

#### I ona

- 102 Bob Smith, at DET, 11/24/49 (TD)
- 99 Rick Sanford, vs. NE, 12/5/82 (TD)
- Darryll Lewis, vs. HOU, 10/22/95 (TD)

### **PUNTING**

#### Punts

- Dick Nesbitt, vs. Chi. Cards. 11/30/33
- 11 Last: Dustin Colquitt, vs. KC, 12/4/11

### Average

- \*61.8 Bob Cifers, vs. DET, 11/24/46
- Craig Hentrich, at TEN, 10/25/98 57.5
- 56.7 Jeff Locke, vs. MIN, 9/15/13

#### Lona

- Doug Russell, vs. Chi. Cards, 9/11/38 84
- Shane Lechler, at OAK, 11/27/11
- Tommy Davis, at SF, 11/19/61

### **PUNT RETURNS**

### Returns

- 8 Ouan Cosby, at DEN, 12/11/11
- 7 Mark Jones, vs. TB, 12/17/06 Nate Jacquet, at MIN, 11/25/01 Danny Reece, at TB, 12/2/79

### **Vards**

- 122 Hugh McElhenny, vs. SF, 10/19/52
- 118 Jon Arnett, at LA Rams, 11/2/58
- 116 Karl Williams, at TB, 12/21/97

# LONGEST WINNING/LOSING STREAKS

<u>Gms</u>	Tea	m	<u>Years</u>
13	Pitts	sburgh Pirates/Steelers	1934-49
12	Tarr	pa Bay Buccaneers	1983-88
11	Deti	roit Lions	1946-51
	Phil	adelphia Eagles	1935-4
Current:	3	Carolina Panthers	2010-13
		Dallas Cowboys	2010-13
		New York Jets	2002-13

Bears Longest Losing Streaks				
Tear	n	<u>Years</u>		
Gree	n Bay Packers	1994-98		
Minr	nesota Vikings	1972-76		
Balti	more Colts	1966-83		
Gree	n Bay Packers	1928-30		
5	Washington Redskins	2004-13		
3	Houston Texans	2004-13		
	New England Patriots	2002-13		
	Tear Gree Minr Balti Gree	Team Green Bay Packers Minnesota Vikings Baltimore Colts Green Bay Packers  5 Washington Redskins 3 Houston Texans		



### CHICAGO BEARS OPPONENT'S INDIVIDUAL RECORDS

#### Fair catches

- 7 Lem Barney, at DET, 11/21/76
- 5 Marcus Sherels, at MIN, 1/1/12 Darren Sproles, at NO, 9/18/11 Vai Sikahema, at PHI, 10/10/93 Willie Wood, at GB, 11/15/70

#### Long

- 95 Steve Odom, at GB, 11/10/74 (TD)
- 94 Hugh McElhenny, vs. SF, 10/19/52 (TD)
- 93 Veryl Switzer, vs. GB, 11/7/54 (TD)

### **KICKOFF RETURNS**

- 8 Lorenzo Booker, at MIN, 12/20/10 Aaron Brown, vs. DET, 10/4/09
- 7 Last: Darius Revnaud, at TEN, 11/4/12

#### **Vards**

- 202 Carver Shannon, at LA Rams, 10/13/63
- 195 Derek Stanley, at STL, 11/23/08
- 184 Al Carmichael, at GB, 10/2/55

#### Long

- <sup>†</sup>106 Al Carmichael, at GB, 10/7/56 (TD)
- 105 Cordarrelle Patterson, vs. MIN, 9/15/13 (TD)
- 102 Mel Gray, at DET, 10/23/94 (TD) Ron Jessie, at DET, 10/24/71 (TD)

# **NFL 2013 TV RECAP**

Football fans tuned into the 2013 NFL season in BIG numbers. According to The Nielsen Company, the 2013 regular season reached 205 million unique viewers, representing 81 percent of all television homes and 70 percent of potential viewers in the U.S.

The 2013 NFL Regular Season averaged 17.6 million viewers per game telecast, the second most-watched season ever behind the 2010 season (17.9 million). NFL games accounted for 34 of the 35 most-watched TV shows among all programming last fall. Twenty-two NFL game telecasts this season were watched by at least 25 million viewers nearly triple the total for the full 2012 season (eight). For the second consecutive year, an NFL game was the week's most-watched TV show in all 17 weeks of the season.

NFL games nearly tripled broadcast primetime viewership. NFL games on CBS, FOX and NBC averaged 20.3 million viewers - 190 percent higher than the average primetime viewership among the four major over-the-air networks (7.0 million average on ABC, CBS, FOX, NBC). That NFL advantage is more than triple the 56 percent edge of a decade ago.

Over the past decade, average viewership of NFL games on broadcast television has increased 31% from 15.5 million in 2003 to 20.3 million in 2013.

### More 2013 NFL TV highlights:

- · NBC Sunday Night Football ranked as the most-watched primetime program for the fourth consecutive fall season averaging 21.7 million viewers. For the past two years, Sunday Night Football ranked as the most watched television show for the full fall-spring TV season, becoming the first sports series to ever hold that position.
- FOX had its most-viewed season ever with an average of 21.1 million viewers per game.
- CBS' Thanksgiving Day Game (Oakland Raiders-Dallas Cowboys) was the most-watched show of the fall season with 31.7 million viewers. 2013 was CBS' second most-watched season ever with an average of 18.6 million viewers.
- NFL games accounted for 46 of the 50 most-watched telecasts (since Sept. 5) among adults aged 18-49 with CBS, FOX, ESPN and NBC each represented on that list.
- ESPN's Monday Night Football was the most-watched series on cable for the eighth consecutive year with an average of 13.7 million viewers.
- NFL Network wrapped up its eighth season of Thursday Night Football with a record average of 8.1 million viewers (including the audience from over-the-air stations in local markets) and ranked as the most-watched Thursday program on cable last fall.
- NFL Network's average weekday primetime viewership jumped eight percent from a record 2012.

### **TEAM RECORDS - OFFENSE**



### **WON - LOST**

#### WINS

### Highest winning percentage, season

<sup>†</sup>1.000 1942 (11 games) 11-0

1934 (13 games) 13-0

.938 1985 (16 games) 15-1

.923 1926 (16 games) 12-1-3

### Lowest winning percentage, season

.071 1969 (14 games) 1-13

.214 1973 (14 games) 3-11

.250 Last: 2002 (16 games) 4-12

#### Wins at home, season

9 1926 (11 games at Wrigley Field)

8 1985 (8 games at Soldier Field)

1922 (9 games at Wrigley Field)

1921 (10 games at Wrigley Field)

7 2005 (8 games at Soldier Field) 2001 (8 games at Soldier Field)

1990 (8 games at Soldier Field)

1988 (8 games at Soldier Field)

1986 (8 games at Soldier Field)

1933 (7 games at Wrigley Field)

#### Wins on the road, season

7 2006 (8 road games)

1986 (8 road games)

1985 (8 road games)

1934 (7 road games)

1920 (9 road games)

## CONSECUTIVE GAMES

#### Won

17 11/26/33-12/2/34

16 11/9/41-12/6/42

### Without losing

24 11/9/41-11/14/43 (23-0-1)

#### Wins at home

19 11/20/32-10/20/35

#### Wins on the road

10 9/28/41-12/6/42

### Lost

8 Last: 9/22/02-11/18/02

# Without winning

11 11/3/29-10/5/30 (0-9-2)

#### Losses at home

8 11/23/69-11/8/70

### Losses on the road

16 11/12/73-11/30/75

\*\*Indicates 16-game record, reflecting NFL schedule format since 1978. If a 16-game record does not fall within the top three listed, the 16-game record is also included.

### **SCORING**

#### POINTS

### Most, season

456 1985 (16 games)

445 2013 (16 games)

427 2006 (16 games)

#### Fewest, season

119 1929 (15 games)

123 1922 (12 games)

1923 (12 games)

216 2000 (16 games)\*\*

### Most, game

61 vs. GB, 12/7/80 (win, 61-7)

vs. SF, 12/12/65 (win, 61-20)

58 vs. BAL, 10/21/56 (win, 58-27)

57 at BAL, 11/25/62 (win, 57-0)

### Most, first half

41 vs. SF, 10/29/06 (24, 17)

vs. WAS. 11/28/48 (20, 21)

31 at TEN, 11/4/12 (28.3)

vs. DET, 9/18/05 (10, 21)

vs. WAS, 9/29/85 (0, 31)

### Most, second half

49 at PHI, 11/30/41 (21, 28)

38 at JAX, 10/7/12 (10, 28)

#### Most, first quarter

28 at TEN, 11/4/12

24 vs. SF. 10/29/06

21 vs. CIN, 9/28/86

vs. CLE, 9/7/86

vs. WAS. 11/9/80

vs. Chi. Cards, 10/11/42

### Most, second quarter

31 vs. WAS, 9/29/85

28 vs. TB, 9/26/93 vs. GB, 12/7/80

# Most, third quarter

27 vs. Chi. Cards, 9/5/37

24 at MIN, 9/19/85

### Most, fourth quarter

28 Last: at JAX, 10/7/12

22 at PHI, 9/12/94

21 Last: at CLE 12/15/13

#### Margin of victory

57 at BAL, 11/25/62 (57-0)

54 vs. GB, 12/7/80 (61-7)

49 at NYG, 11/14/43 (56-7) vs. DET, 10/19/41 (49-0)

### Margin of defeat

52 at BAL, 9/27/64 (52-0)

49 at GB, 9/30/62 (49-0)

47 at HOU, 11/6/77 (47-0)

### CHICAGO BEARS TEAM RECORDS - OFFENSE

### **TOUCHDOWNS**

#### Most, season

56 1941 (11 games)

54 1965 (14 games)

53 1942 (11 games)

1947 (12 games)

1948 (12 games)

52 2013 (16 games)\*\*

### Fewest, season

16 1982 (9 games)

1933 (13 games)

18 1974 (14 games)

22 2000 (16 games)\*\* 1993 (16 games)\*\*

#### Most, game

9 vs. GB. 12/7/80

vs. SF. 12/12/65

8 at WAS, 10/26/47 at NYG. 11/14/43

#### EXTRA POINTS MADE

#### Most, season

52 1965 (14 games)

51 1985 (16 games)\*\*

1948 (12 games)

50 2013 (16 games)

### Fewest, season

15 1933 (13 games)

1932 (14 games)

16 1982 (9 games)

20 1997 (16 games)\*\*

### Most, game

8 at WAS, 10/26/47 (8 of 8)

at NYG, 11/14/43 (8 of 8)

7 vs. GB, 12/7/80 (7 of 9)

vs. SF, 12/12/65 (7 of 9)

at Rams, 10/13/63 (7 of 7)

6 Last: at TEN, 11/4/12 (6 of 6)

### Most, season (no misses)

51 1985 (16 games)

47 2006 (16 games)

45 1995 (16 games)

### **EXTRA POINTS MISSED**

### Most, season

11 1941 (11 games)

1939 (11 games)

4 1976 (14 games) 27 of 31

1975 (14 games) 18 of 22

3 1983 (16 games) 35 of 38

1979 (16 games) 34 of 37

1978 (16 games) 26 of 29

1977 (14 games) 27 of 30

#### Most, game

3 Last: vs CLF 11/9/41

2 Last: vs. GB. 12/7/80

### FIELD GOALS MADE

#### Most, season

32 2006 (16 games)

31 2007 (16 games)

1985 (16 games)

28 2011 (16 games) 1986 (16 games)

### Fewest, season

<sup>†</sup>0 1947 (12 games)

1944 (10 games)

8 1969 (14 games)

9 1982 (9 games)

1974 (14 games)

12 1981 (16 games)\*\*

### Most, game

5 at PHI, 10/20/68 vs. DET, 12/3/61

4 Last: at DET, 12/30/12

## **FIELD GOALS ATTEMPTED**

# Most, season

41 1986 (16 games)

38 1985 (16 games)

37 1990 (16 games)

# Fewest, season

0 1944 (10 games)

13 1974 (14 games)

18 1980 (16 games)\*\*

#### Most, game

7 vs. GB, 11/17/63

6 Last: at GB, 11/8/87

### **FIELD GOALS MISSED**

### Most, season

18 1971 (14 games) 15 of 33 made

15 1999 (16 games) 17 of 32 made\*\* 1965 (14 games) 11 of 26 made

14 1970 (14 games) 20 of 34 made

### Fewest, season

3 2013 (16 games) 26 of 29 made 2008 (16 games) 26 of 29 made

4 2011 (16 games) 28 of 32 made 2009 (16 games) 24 of 28 made

2006 (16 games) 32 of 36 made

1989 (16 games) 15 of 19 made

1988 (16 games) 15 of 19 made

1974 (16 games) 9 of 13 made

\*\*Indicates 16-game record

### **TEAM RECORDS - OFFENSE**



#### Most, game

- 4 Last: vs. PHI, 9/14/86 (2 of 6)
- 3 Last: at MIN, 10/10/99 (1 of 4)

# TWO-POINT CONVERSIONS (since 1994)

#### Most. season

- 5 2013 (16 games)
  - 1997 (16 games)
- 2 2009 (16 games)
  - 2003 (16 games)
- 1994 (16 games)

### Most, game

- 2 at DET, 9/29/13
- 1 Last: at PHI, 12/22/13

#### SAFETIES

#### Most, season

- 3 2004 (16 games)
  - 1985 (16 games)
  - 2 Last: 1986 (16 games)

#### Most, game

- 2 vs. PIT, 11/9/69
- 1 Last: vs. MIN, 10/16/11

### TIME OF POSSESSION

(since 1978)

#### Highest average, season

- 35:08 1984 (16 games)
- 34:33 1985 (16 games)
- 33:38 1994 (16 games)

### Lowest average, season

- 27:42 2002 (16 games)
- 28:07 2008 (16 games)
- 28:20 2004 (16 games)

### Highest, game

- 48:50 vs. SD, 10/25/81 (0T)
- 45:32 vs. MIA, 9/4/88
- 44:53 at MIA, 10/27/97 (OT)

#### Lowest, game

- 18:01 at DAL. 12/27/92
- 18:57 at MIN, 10/27/02
- 19:05 at MIN, 11/29/09

### FIRST DOWNS

### TOTAL

# Most, season

- 344 2013 (16 games)
- 343 1985 (16 games)
- 340 1995 (16 games)

#### Fewest, season

- 114 1937 (11 games)
- 115 1933 (13 games)
- 140 1944 (10 games)
- 226 1993 (16 games)\*\*

#### Most, game

- 33 vs. DAL, 12/9/13
  - vs. GB, 12/7/80
- 30 at STL, 11/24/13
  - at NY Yanks, 12/9/51
- 29 vs. SF, 10/28/01
- vs. CLE. 11/4/01

# Fewest, game

- 2 vs. GB, 12/10/33
- 4 vs. DET, 11/22/81
- 5 vs. NE, 10/14/79

### RUSHING

#### Most, season

- 176 1985 (16 games)
  - 166 1986 (16 games)
- 164 1984 (16 games)

#### Fewest, season

- 55 1970 (14 games)
- 56 1982 (9 games)
- 63 1954 (12 games)
- 71 2009 (16 games)\*\*

## Most, game

- 19 at GB, 10/30/77
  - vs. GB, 11/6/55
- 18 vs. DET, 11/10/85
- 17 Last: vs. MIA, 9/4/88

### Fewest, game

- 0 at MIN, 11/29/09
  - at JAX, 12/12/04
  - at GB, 12/11/94
  - at BAL, 10/5/57
  - vs. Chi. Cards, 10/14/45
- 1 Eight times; last vs. DET, 11/10/13

#### PASSING

### Most, season

- 215 2013 (16 games)
- 203 1999 (16 games)
- 201 1995 (16 games)

### Fewest, season

- 41 1940 (11 games)
- 48 1942 (11 games)
- 54 1972 (14 games)
- 98 1979 (16 games)\*\*

#### Most, game

- 21 vs. NYJ, 11/16/97
  - at DAL, 11/18/62
- 20 vs. CLE, 11/4/01
  - at STL, 12/26/99
- 19 vs. DAL, 12/9/13 at STL, 11/24/13
- \* NFL Record

† Tied NFL Record



## CHICAGO BEARS TEAM RECORDS - OFFENSE

### Fewest, game

0 at GB, 9/28/41

vs. GB. 11/7/37

1 vs. MIN, 12/3/06

2 Last: at CAR, 10/10/10

#### BY PENALTY

#### Most, season

\*42 1987 (15 games)

36 2006 (16 games)\*\*

32 1988 (16 games)

1963 (14 games)

#### Fewest, season

5 1939 (11 games)

7 2000 (16 games)\*\*

9 1942 (11 games)

#### Most, game

9 at CLE, 11/25/51

7 at TB, 9/8/91

6 vs. MIA, 11/5/06 at GB, 10/25/92

vs. DET. 11/22/87

## **NET YARDS**

(Rushing and passing)

### YARDS

#### Most, season

6,109 2013 (16 games)

5,837 1985 (16 games)

5,830 1983 (16 games)

### Fewest, season

2,493 1982 (9 games)

2,591 1932 (14 games)

2,626 1937 (11 games)

3,717 1993 (16 games)\*\*

### Most, game

682 at NYG, 11/14/43

596 vs. Chi. Cards, 12/11/49

594 vs. GB, 12/7/80

#### Fewest, game

24 vs. DET, 11/22/81

66 at DEN, 12/5/71

75 at DET, 10/28/62

### RUSHING

#### **ATTEMPTS**

# Most, season

674 1984 (16 games)

634 1978 (16 games)

627 1979 (16 games)

\*\*Indicates 16-game record

#### Fewest, season

275 1982 (9 games)

353 1970 (14 games)

1954 (12 games)

356 1964 (14 games)

373 2009 (16 games)\*\*

#### Most, game

\*72 vs. Brooklyn, 10/20/35

63 vs. MIN, 10/20/77

62 vs. BUF, 10/7/79

### Fewest, game

11 at MIN, 11/29/09

at PHI, 9/12/94

12 Six times, last vs. GB, 9/25/11

# YARDS

#### Most, season

2,974 1984 (16 games)

2,847 1934 (13 games)

2,811 1977 (14 games)

#### Fewest, season

988 1982 (9 games)

1,092 1970 (14 games)

1,142 1954 (12 games)

1,330 2007 (16 games)\*\*

#### Most, game

408 vs. Brooklyn, 10/20/35

406 vs. GB. 11/6/55

375 at GB, 10/30/77

### Fewest, game

1 at LA Rams, 10/26/52

12 at NYG, 11/25/56

13 vs. GB, 9/25/11

### AVERAGE

#### Highest, season

5.02 1934 (13 games)

4.90 1955 (12 games)

4.75 1968 (14 games)

4.67 1983 (16 games)\*\*

#### Lowest, season

3.08 1953 (12 games)

3.09 1970 (14 games)

3.14 2007 (16 games)\*\*

### Highest, game

13.75 at CIN, 9/30/34

8.18 at DET, 9/29/13 (16 for 131)

7.55 vs. DET, 10/4/09 (20 for 151)

### Lowest, game

0.03 at LA Rams, 10/26/52 (33 for 1)

1.08 vs. GB, 9/35/11 (12 for 13)

1.72 vs. GB, 11/11/01 (25 for 43)

# **TEAM RECORDS - OFFENSE**



### **TOUCHDOWNS**

#### Most, season

30 1941 (11 games)

27 1985 (16 games)\*\*

1965 (14 games)

### Fewest, season

3 1970 (14 games)

1933 (13 games)

4 1999 (16 games)\*\*

### Most, game

6 vs. DET, 10/19/41

5 vs. MIA, 9/4/88

4 Last: vs. TB, 12/14/91

### **FUMBLES**

#### Most, season

<sup>†</sup>56 1938 (11 games)

40 1973 (14 games)

1972 (14 games)

37 1988 (16 games)\*\*

#### Fewest, season

16 1982 (9 games)

1963 (14 games)

19 2010 (16 games)\*\*

2008 (16 games)

21 2013 (16 games)

2001 (16 games)

1994 (16 games) 1979 (16 games)

# Most, game

8 at NYG, 12/18/77

at Chi. Cards. 9/11/38

7 vs. GB. 10/21/85

at BAL, 12/5/65

#### **FUMBLES LOST**

### Most, season

26 1973 (14 games)

22 1986 (16 games)\*\*

#### Fewest, season

7 2009 (16 games)

8 2012 (16 games)

2001 (16 games)

1982 (9 games)

1978 (16 games)

9 2011 (16 games)

2003 (16 games) 1996 (16 games)

### Most, game

5 vs. DET, 10/4/98

vs. DAL, 9/16/73

4 Last: at CAR, 12/22/02

#### OWN RECOVERED

#### Most, season

\*37 1938 (11 games)

21 2007 (16 games)\*\*

20 1981 (16 games)

### Fewest, season

5 1963 (14 games)

1955 (12 games)

6 2008 (16 games)\*\*

1989 (16 games)\*\*

# Most, game

7 at NYG, 12/18/77

at Chi. Cards, 9/11/38

6 at GB, 11/15/81

5 at DET, 9/30/07

at MIN, 10/5/75

# **PASSING**

# **ATTEMPTS**

#### Most, season

684 1999 (16 games)

595 1997 (16 games)

579 2013 (16 games)

### Fewest, season

147 1937 (11 games)

148 1932 (14 games)

170 1936 (12 games)

352 1978 (16 games)\*\*

### Most, game

65 vs NYJ, 11/16/97

63 at WAS, 10/31/99

59 at NYG, 10/23/49

#### Fewest, game

4 vs. DET, 10/15/67

7 vs. TB, 11/26/78

8 vs. DET, 10/19/80

vs. BUF, 10/7/79

### COMPLETIONS

### Most, season

404 1999 (16 games)

373 2013 (16 games)

340 2009 (16 games)

### Fewest, season

56 1937 (11 games)

57 1934 (13 games)

58 1936 (12 games) 186 1978 (16 games)\*\*

\*\*Indicates 16-game record

### CHICAGO BEARS TEAM RECORDS - OFFENSE

### Most, game

36 at STL, 11/24/13

at WAS, 10/31/99

34 at DET, 9/30/07

vs. MIN, 11/14/99

at NYG, 10/23/49

33 vs. NYJ, 11/16/97

at WAS, 10/25/64

#### Fewest, game

1 Last: at PHI, 12/10/72

### COMPLETION PERCENTAGE

#### Highest, season

64.4 2013 (16 games) 373 of 579

61.4 1994 (16 games) 308 of 502

60.4 2009 (16 games) 340 of 563

#### Lowest, season

29.7 1934 (13 games) 57 of 192

33.2 1935 (12 games) 73 of 220 34.1 1936 (12 games) 58 of 170

45.4 1981 (16 games) 222 of 469\*\*

### Highest, game (10+)

83.3 vs. GB, 12/7/80 (20 of 24)

81.5 vs. NYJ, 12/15/02 (22 of 27)

vs. NE. 12/10/00 (22 of 27)

80.8 at DET, 12/5/10 (21 of 26)

### Lowest, game (10+)

11.7 vs. DEN. 12/12/76 (2 of 17)

16.7 vs. GB, 12/31/06 (2 of 12)

21.7 vs. KC, 12/29/90 (5 of 23)

# NET YARDS (Gross yards minus sack yards)

# Most, season

4,281 2013 (16 games)

4,136 1999 (16 games)

3,743 1995 (16 games)

#### Fewest, season

955 1934 (13 games)

971 1932 (14 games)

1,014 1937 (11 games)

1,933 1978 (16 games)\*\*

# Most, game

488 at NYG, 11/14/43

468 vs. Chi. Cards, 12/11/49

### Fewest, game

-20 vs. DET, 11/22/81

-16 at HOU, 11/6/77

### **TIMES SACKED**

#### Most, season

66 2004 (16 games)

56 2010 (16 games)

55 1969 (14 games)

#### Fewest, season

15 1995 (16 games)

17 2001 (16 games)

20 1963 (14 games)

### Most, game

10 at NYG, 10/3/10

9 vs. GB, 1/2/05

vs. MIN, 10/25/93

at DEN, 12/5/71

at MIN, 11/2/69

### YARDS LOST

### Most, season

449 2004 (16 games)

439 1969 (14 games)

395 1973 (14 games)

### Fewest, season

95 1995 (16 games)

109 1947 (12 games)

120 2001 (16 games)

### Most, game

78 at MIN. 11/2/69

70 at DEN, 12/5/71

### TOUCHDOWN PASSES

#### Most, season

32 2013 (16 games)

29 1995 (16 games)

1947 (12 games)

28 1943 (11 games)

### Fewest, season

5 1950 (12 games)

7 1993 (16 games)\*\*

1978 (16 games)\*\*

### Most, game

<sup>†</sup>7 at NYG, 11/14/43

4 Last: vs. DAL, 12/9/13

# HAD INTERCEPTED

### Most, season

35 1954 (12 games)

1947 (12 games)

32 1960 (14 games)

28 1978 (16 games)\*\*

### Fewest, season

7 1932 (14 games)

10 1995 (16 games)\*\*

11 1982 (9 games)

1941 (11 games)

### **TEAM RECORDS - OFFENSE**



### Most, game

8 at DET, 9/22/68

7 at CLE, 12/22/60

at BAL, 10/2/60

vs. LA Rams, 10/9/49

#### Returned for TD, season

\*6 1992 (16 games)

#### INTERCEPTION PERCENTAGE

#### Highest, season

14.95 1942 (11 games) 29 int., 194 att.

13.67 1933 (13 games) 29 int., 212 att.

7.95 1978 (16 games) 28 int., 352 att.

#### Lowest, season

1.91 1995 (16 games) 10 int., 523 att.

2.24 2013 (16 games) 13 int., 579 att.

2.58 2008 (16 games) 12 int., 465 att.

### **PUNTING**

#### **PUNTS**

#### Most. season

114 1981 (16 games)

110 2004 (16 games)

100 1976 (14 games)

### Fewest, season

32 1941 (11 games)

38 1947 (12 games)

44 1945 (10 games)

58 1995 (16 games)\*\*

#### Most, game

17 vs. GB, 10/22/33

14 vs. GB. 12/10/33

12 vs NO. 10/5/97

### Fewest, game

0 vs. DAL, 12/9/13

vs. DET, 10/1/72

at NYG, 11/28/65

vs. GB, 11/6/55

### **GROSS AVERAGE**

### Highest, season

46.5 1963 (14 games)

44.8 1996 (16 games)\*\*

44.5 1964 (14 games)

### Lowest, season

35.7 1945 (10 games)

36.2 1983 (16 games)\*\*

36.9 1976 (14 games)

### Highest, game (4+ punts)

57.3 vs. LA Rams, 11/16/52

54.6 vs. GB, 10/21/85

54.0 at TB, 10/6/85

#### Lowest, game (4+)

22.1 at MIN, 10/10/76

25.0 at Card-Pitt, 12/3/44

26.4 vs. GB. 10/21/74

# **PUNT RETURNS**

#### RETURNS

#### Most, season

64 1984 (16 games)

60 1950 (12 games)

57 1986 (16 games)

#### Fewest, season

18 2013 (16 games)

19 1968 (14 games)

22 1967 (14 games)

### Most, game

11 vs. Chi. Cards, 10/8/50

8 vs. NE, 9/16/85

at DET. 12/16/84

# YARDS

### Most, season

781 1948 (12 games)

651 2007 (16 games)\*\*

607 2006 (16 games)

#### Fewest, season

81 1968 (14 games)

97 1966 (14 games)

142 1982 (9 games)

176 1992 (16 games)\*\*

### Most, game

152 at ARZ, 10/16/06

151 vs. Chi. Cards. 10/12/41

143 vs. KC, 9/16/07

#### Fewest, game

-6 vs. MIN, 12/19/65

-5 at DAL, 9/19/10

vs. DAL, 11/24/68

vs. GB, 10/16/66

#### AVERAGE

### Highest, season

20.2 1941 (11 games)

17.1 2010 (16 games)\*\*

15.7 2011 (16 games)

#### Lowest, season

3.4 1957 (12 games)

3.8 1953 (12 games)

3.9 1966 (14 games)

6.7 2008 (16 games)\*\*

\* NFL Record

Tied NFL Record



# CHICAGO BEARS TEAM RECORDS - OFFENSE

### TOUCHDOWNS

#### Most, season

4 2007 (16 games)

3 2010 (16 games)

2006 (16 games)

2 2011 (16 games)

1987 (15 games)

1941 (11 games)

### Most, game

1 Last: at WAS, 10/20/13

### FAIR CATCHES

#### Most. season

28 1967 (14 games)

#### Fewest, season

3 1975 (14 games)

### Most, game

6 vs. MIN, 9/15/96

vs. MIN. 12/10/67

at StL Cards, 10/31/66

5 Last: at DEN, 12/11/11

### KICK RETURNS

#### RETURNS

#### Most, season

83 2002 (16 games)

80 2009 (16 games)

79 1997 (16 games)

#### Fewest, season

20 1942 (11 games)

26 1963 (14 games)

29 1941 (11 games)

1948 (12 games)

1943 (10 games)

43 1985 (16 games)\*\*

\* NFL Record

<sup>†</sup> Tied NFL Record

#### Most, game

10 at Chi. Cards, 11/27/55

9 at SF, 9/7/03

at GB, 12/11/94

at SF, 12/23/91

8 Last: at MIN, 11/29/09

### Fewest, game

0 Last: at TB, 11/6/94

### **YARDS**

#### Most, season

1,999 2009 (16 games)

1,919 2008 (16 games)

1,762 2002 (16 games)

### Fewest, season

424 1963 (14 games)

537 1942 (11 games)

632 1982 (9 games) 763 1991 (16 games)\*\*

# Most, game

304 vs. GB, 11/9/52

263 vs. MIN, 9/15/13

251 at PIT, 9/17/67

### Fewest, game

-1 vs. GB, 12/23/07

# AVERAGE

### Highest, season

\*29.4 1972 (14 games)

27.9 1966 (14 games)

26.9 1942 (11 games)

25.4 2010 (16 games)\*\*

# Lowest, season

16.3 1990 (16 games)

1963 (14 games)

16.4 1983 (16 games)

# **BEARS SET MULTIPLE OFFENSIVE RECORDS IN 2013**

The Bears set a number of franchise single-season records in 2013 under first-year head coach Marc Trestman and ranked in the top five in many single-season offensive categories.

# ALL-TIME SINGLE-SEASON RECORDS

Bears Franchise History

	Current	All-time		Current	All-time
Category	Stat (Rank)	Record (Year)	Category	Stat (Rank)	Record (Year)
Points Scored	445 (2nd)	456 (1985)	Passing Attempts	579 (3rd)	684 (1999)
Total Net Yards Gained	6,109 (1st)		Completions	373 (2nd)	404 (1999)
Gross Passing Yards	4,450 (1st)		Completion %	64.4 (1st)	
Net Passing Yards	4,281 (1st)		Passer Rating	96.9 (1st)	
Passing Touchdowns	32 (1st)		First Downs	344 (1st)	
Offensive Touchdowns	45 (5th)	50 (1947)			

# **TEAM RECORDS - OFFENSE**



### **TOUCHDOWNS**

#### Most, season

- <sup>†</sup>4 1970 (14 games)
- 3 1967 (14 games)
- 2 Last: 2007 (16 games)\*\*

#### Most, game

- <sup>†</sup>2 at STL, 12/11/06
  - vs. GB. 11/9/52
  - at GB, 9/22/40

### **PENALTIES**

#### Most. season

- 124 2004 (16 games)
- 122 1948 (12 games)
- 121 1981 (16 games)
  - 1944 (10 games)

#### Fewest, season

- 57 1955 (12 games)
- 58 1982 (9 games)
- 61 1953 (12 games)
- 63 2001 (16 games)\*\*

#### Most, game

- <sup>†</sup>22 at PHI, 11/26/44
- 17 at OAK, 9/26/99
- 16 at TB, 10/21/84
  - at DEN, 10/16/78 at BAL, 12/5/65

- Fewest, game
  - <sup>†</sup>0 5 times, last vs. PHI, 12/24/95
  - 1 Last: at BAL, 12/20/09

#### YARDS PENALIZED

#### Most, season

- 1,194 1968 (14 games)
- 1.107 1951 (12 games)
- 1,066 1948 (12 games)
- 966 1981 (16 games)\*\*

#### Fewest, season

- 350 1938 (11 games)
- 354 1935 (12 games)
- 416 1939 (11 games)
- 503 1994 (16 games)\*\*

### Most, game

- 170 at PHI. 11/26/44
- 147 at DEN, 10/16/78
- vs. WAS, 10/3/67 144 vs. LA Rams, 10/10/77

# Fewest, game

- <sup>†</sup>0 vs. PHI, 12/24/95
  - at STL, 9/24/95
  - at DET, 11/28/91
  - vs. MIN, 10/23/72
  - at CLE, 10/9/38
- 5 Last: vs. JAX, 12/7/08

# **GOOD AS GOULD FROM LONG DISTANCE**

Bears K Robbie Gould was short on a 66-yard field goal attempt at the end of the regulation in Week 13 of the 2013 season at Minnesota, snapping his streak of 12-straight field goal attempts from 50 yards or longer dating back to the

That streak is tied with Vikings kicker Blair Walsh for the longest such streak in NFL history as both kickers broke Tony Zendejas' record during the 2013 season. Walsh's streak came to an end in Week 7 of the the 2013 season at the New York Giants.

For his career, Gould is 16-of-21 on 50-plus yard field goal attempts (76.2 percent), tied for the third-most accurate kicker in NFL history from that range among kickers with at least 10 attempts from 50-plus yards. Gould's 16 field goals made of 50 yards or longer are tied for the most in franchise history with Kevin Butler (42 attempts).

# FG ACCUARACY FROM 50+ YARDS

Among NFL Kickers All-Time

		50+		
<u>Player</u>	<u>Team</u>	FGM/A	Pct.	<u>Lg</u>
1. Justin Tucker	BAL	10/11	90.9	61
2. Blair Walsh	MIN	12/15	80.0	56
3. Matt Prater	ATL-DEN	21/27	77.8	64
4. Robbie Gould	CHI	16/21	76.2	58
5. Stephen Gostkows	ski NE	12/16	75.0	54

\* Minimum 10 attempts

# MOST CONSECUTIVE FGs MADE FROM 50 YDs OR LONGER

Among NFL Kickers All-Time

				Consecutive
				FGs Made of
Pla	ayer	<u>Team</u>	<u>Years</u>	50 Yds or longer
1.	Robbie Gould	CHI	2010-13	12
	Blair Walsh	MIN	2012-13	12
3.	Tony Zendejas	HOU-LAN	1988-93	11

# CHICAGO BEARS TEAM RECORDS - DEFENSE

# **SCORING**

### POINTS ALLOWED

#### Most, season

478 2013 (16 games)

421 1997 (16 games)

379 2002 (16 games)

1975 (14 games)

1964 (14 games)

### Fewest, season

21 1920 (13 games)

35 1923 (12 games)

\*44 1932 (14 games) \*Modern Era Record

1922 (12 games)

187 1986 (16 games)\*\*

#### Most, game

55 at DET, 11/27/97

54 at PHI, 12/22/13

53 at Chi. Cards, 11/27/55

#### Most, first half

34 at BAL, 10/4/58 (27, 7)

33 vs. NE, 12/12/10 (7, 26)

at SF, 9/7/03 (10, 23)

31 Last: vs. ARZ. 11/8/09 (14. 17)

# Most, second half

38 at DET, 11/27/97 (17, 21)

35 at GB, 9/30/62 (21, 14)

34 at DET, 9/30/07 (0, 34)

# Most, first quarter

27 at BAL, 10/4/58

21 at PHI, 12/22/13

at STL, 11/24/13

20 at TB, 10/25/87

### Most, second quarter

31 at MIA, 12/2/85

27 at DET, 9/29/13

26 vs. NF. 12/12/10

#### Most, third quarter

24 at DAL, 12/27/92

21 Last: at SEA, 9/23/84

#### Most, fourth quarter

\*34 at DET, 9/30/07

28 at SF, 12/23/91

vs. GB, 11/6/55

at LA Rams, 10/26/52

21 Last: at PHI, 12/22/13

# \*\*Indicates 16-game record

### TOUCHDOWNS ALLOWED

#### Most, season

56 2013 (16 games)

50 1997 (16 games)

48 1975 (14 games)

### Fewest, season

<sup>†</sup>6 1932 (14 games)

18 1963 (14 games)

20 2005 (16 games)\*\* 1986 (16 games)\*\*

1982 (9 games)

### Most, game

7 Last: at PHI, 12/22/13

6 Last: at WAS, 10/20/13

### EXTRA POINTS ALLOWED

#### Most. season

55 2013 (16 games) 55 of 56

47 1975 (14 games) 47 of 48

46 1964 (14 games) 46 of 47

### Fewest, season

4 1932 (14 games)

18 1982 (9 games) 18 of 20

1963 (14 games) 18 of 18 19 2005 (16 games) 19 of 20\*\*

2001 (16 games) 19 of 20\*\*

1986 (16 games) 19 of 20\*\*

### Most, game

7 Last: at PHI, 12/22/13

6 Last: at WAS, 10/20/13

#### OPPONENTS' EXTRA POINTS MISSED

#### Most. season

6 1955 (12 games)

4 1978 (16 games) 28 of 32

1974 (14 games) 29 of 33

1970 (14 games) 27 of 31

3 Last: 1990 (16 games) 28 of 31

### Most, game

3 vs. CLE, 11/24/40

2 Last: at TB, 10/22/79

### FIELD GOALS MADE ALLOWED

# Most, season

38 2008 (16 games)

37 2002 (16 games)

31 2003 (16 games)

### **TEAM RECORDS - DEFENSE**



#### Fewest, season

<sup>†</sup>0 1942 (11 games)

1932 (14 games)

1 1943 (12 games)

2 1944 (12 games)

12 1979 (16 games)\*\*

1985 (16 games)\*\*

### Most, game

6 at OAK, 11/27/11

5 vs. CAR, 10/28/12

at ATL, 10/12/08

vs. OAK, 10/5/03

at SF, 9/7/03

vs. TB, 12/29/02

at MIN, 10/10/99

vs. KC. 12/29/90

vs. MIN, 9/23/73

vs. WAS, 11/14/71

### FIELD GOAL ATTEMPTS ALLOWED

#### Most. season

44 2002 (16 games)

41 1994 (16 games)

1971 (14 games)

39 1973 (14 games)

#### Fewest, season

2 1942 (11 games)

5 1951 (12 games)

6 1944 (10 games)

19 1985 (16 games)\*\*

### Most, game

7 vs. DAL. 11/24/68

6 Last: at OAK, 11/27/11

5 Last: vs. CAR, 10/28/12

#### OPPONENTS' FIELD GOALS MISSED

### Most, season

18 1968 (14 games) 13 of 31

15 1971 (14 games) 24 of 39

14 1967 (14 games) 10 of 24

13 1987 (16 games) 18 of 31 1980 (16 games) 14 of 27

#### Fewest, season

2 2013 (16 games) 28 of 30

3 1978 (16 games) 16 of 19

### Most, game

5 vs. DAL, 11/24/68 (2 of 7)

4 vs. ATL, 9/26/76 (1 of 5) at NO, 10/7/73 (0 of 4)

3 Last: vs. GB. 10/7/02 (2 of 5)

### \*\*Indicates 16-game record

### OPPONENTS' SAFETIES AGAINST

#### Most. season

2 Last: 1988 (16 games)

#### Most, game

1 Last: at PHI, 12/22/13

# FIRST DOWNS

### **TOTAL ALLOWED**

#### Most. season

353 2013 (16 games)

332 1989 (16 games)

328 2002 (16 games)

#### Fewest, season

98 1942 (11 games)

166 1982 (9 games)

196 1963 (14 games) 216 1984 (16 games)\*\*

# Most, game

35 at WAS, 11/26/89

31 at MIN, 11/29/09 vs. IND. 11/21/04

at CLE, 11/3/80

### Fewest, game

3 at DET, 11/23/41

at CLE, 10/9/38

5 at GB, 10/17/91

6 Last: vs. SEA, 9/9/90

### RUSHING ALLOWED

### Most, season

147 2013 (16 games)\*\*

138 1973 (14 games)

124 1977 (14 games)

### Fewest, season

\*35 1942 (11 games)

49 1943 (10 games)

1944 (10 games)

53 1982 (9 games)

67 1986 (16 games)\*\*

### Most, game

19 vs. DEN, 12/12/76

at MIN. 10/17/65

17 vs. LA Rams, 12/2/73

16 at PHI, 12/22/13

### Fewest, game

<sup>†</sup>0 at ARZ, 12/23/12

vs. DET, 11/20/94

vs. BUF, 10/2/88

at TB. 10/6/85

at DET. 10/28/45

at Chi. Cards, 12/6/42

at CLE, 10/10/37



# CHICAGO BEARS TEAM RECORDS - DEFENSE

#### PASSING ALLOWED

### Most, season

212 1995 (16 games)

208 2008 (16 games)

199 2011 (16 games)

#### Fewest, season

\*33 1943 (10 games)

38 1944 (10 games)

44 1945 (10 games)

122 1984 (16 games)\*\*

#### Most, game

24 at DAL, 10/1/12

23 at SF. 12/17/00

22 vs. TB. 9/21/08

at MIN, 9/19/85

#### Fewest, game

<sup>†</sup>0 Last: vs. ATL, 11/24/85

### BY PENALTY

#### Most, season

36 1968 (14 games)

33 2002 (16 games)\*\*

30 1988 (16 games)

#### Fewest, season

10 1953 (12 games)

11 2010 (16 games)\*\*

1982 (9 games)

1977 (14 games)

12 1994 (16 games)

#### Most, game

7 at PHI, 11/26/44

5 vs. WAS, 9/15/68

4 Last: vs. BAL. 11/17/13

### **NET YARDS**

# YARDS ALLOWED (Rushing & passing)

#### Most. season

6,313 2013 (16 games)

5,729 1989 (16 games)

5,704 1999 (16 games)

### Fewest, season

1,703 1942 (11 games)

2,006 1944 (10 games)

2,133 1938 (11 games)

3,860 1984 (16 games)\*\*

#### Most, game

583 at LA Rams, 12/26/82

557 at LA Rams, 10/24/54

550 at CLE, 11/25/61

### Fewest, game

33 vs. PHI. 10/25/42

54 at PIT. 10/2/39

86 vs. PIT, 11/9/69

# RUSHING

### ATTEMPTS ALLOWED

#### Most, season

564 1978 (16 games)

563 1973 (14 games)

547 1975 (14 games)

#### Fewest, season

260 1982 (9 games)

294 1942 (11 games) 298 1944 (10 games)

359 1985 (16 games)\*\*

#### Most, game

59 vs. DEN. 12/12/76

55 at DAL, 10/24/76

54 at NE. 10/30/88

### Fewest, game

10 vs. ATL, 9/27/92

vs. BUF. 10/2/88

vs. MIA, 9/4/88

11 vs. TB, 10/23/11 (Wembley Stadium)

vs. GB. 11/27/88

12 vs. DET, 11/22/87

#### YARDS ALLOWED

### Most, season

2,583 2013 (16 games)

2,509 1973 (14 games)

2,157 1977 (14 games)

### Fewest, season

\*519 1942 (11 games)

812 1939 (11 games)

902 1982 (9 games)

1.313 2001 (16 games)\*\*

#### Most, game

393 at DET, 11/26/36

356 vs. DEN, 12/12/76

311 vs. MIN, 10/14/07

#### Fewest, game

-36 vs. PHI, 11/19/39

-17 at Chi. Cards, 12/6/42

0 vs. BUF. 10/2/88

11 at MIN. 10/28/96

#### AVERAGE ALLOWED

### Highest, season

5.34 2013 (16 games)

5.28 1955 (12 games)

5.26 1951 (12 games)

4.73 1962 (14 games)

\* NFL Record

Tied NFL Record

### **TEAM RECORDS - DEFENSE**



#### Lowest, season

- 1.77 1942 (11 games)
- 2.26 1937 (11 games)
- 2.30 1939 (11 games)
- 3.41 1988 (16 games)\*\*

### Highest, game

- 9.52 at DEN, 11/23/03 (21 for 200 yards)
- 9.11 at NYJ, 9/25/94 (18 for 164 yards)
- 9.05 at DET, 10/10/11 (20 for 181 yards)

#### Lowest, game

- -0.89 at Chi. Cards, 12/6/42 (19 for -17 yards)
- 0.00 vs. BUF, 10/2/88 (10 for 0 yards)
- 0.69 vs. TEN, 11/9/08 (29 for 20 yards)

#### **TOUCHDOWNS ALLOWED**

#### Most, season

- 25 1975 (14 games)
- 22 2013 (16 games)\*\*
- 21 1989 (16 games)

#### Fewest, season

- 3 1942 (11 games)
  - 1932 (14 games)
- 4 1986 (16 games)\*\*
  - 1982 (9 games)
  - 1933 (13 games)

# Most, game

- 6 at Chi. Cards, 11/28/29
- 5 vs. GB, 11/4/62
  - at GB, 9/30/62
- 4 Last: at PHI, 12/22/13

### **PASSING**

### ATTEMPTS ALLOWED

### Most, season

- 631 2011 (16 games)
- 622 2008 (16 games)
- 602 2001 (16 games)

#### Fewest, season

- 187 1933 (13 games)
- 190 1938 (11 games)
- 194 1935 (12 games)
- 435 1984 (16 games)\*\*

#### Most, game

- 67 vs. TB, 9/21/08
- 63 vs. DET. 11/13/11
- 62 vs. PHI, 10/2/89

### Fewest, game

- 3 at DET, 11/28/35
  - vs. NYG, 11/17/35
- 9 vs. ATL, 9/17/72
- 10 vs. GB, 11/12/72

#### COMPLETIONS ALLOWED

#### Most. season

- 383 2011 (16 games)
  - 2008 (16 games)
- 374 1995 (16 games)
- 363 2010 (16 games)

### Fewest, season

- 59 1935 (12 games)
- 63 1933 (13 games)
- 64 1943 (12 games)
- 197 1984 (16 games)\*\*

# Most, game

- 41 at TB, 11/18/01
- 40 at DAL, 10/1/12
- 38 vs. TB. 9/21/08

### Fewest, game

- <sup>†</sup>0 at GB, 9/25/49
  - at Boston, 11/5/33
    - vs. Chi. Cards. 10/15/33
- 1 vs. SF, 11/13/05
- 3 vs. ATL, 11/24/85
  - vs. GB, 12/16/73 at GB, 11/4/73

# OPPONENTS' COMPLETION PERCENTAGE

### Highest, season

- 64.2 2009 (16 games)
- 64.0 1998 (16 games)
- 63.4 2007 (16 games)

#### Lowest, season

- 30.4 1935 (12 games)
- 31.5 1943 (10 games)
- 32.3 1934 (13 games)
- 44.4 1981 (16 games)\*\*

### Highest, game (10+ attempts)

- 86.7 at BAL. 9/27/64
- 85.0 at ATL, 10/14/73
- 84.0 at PHI. 12/22/13

### Lowest, game (10+)

- 0.0 at GB, 9/25/49
- 7.7 vs. SF. 11/13/05
- 17.4 vs. ATL, 11/24/85
  - at DET, 11/5/67

#### **NET YARDS ALLOWED**

### Most, season

- 4,065 2011 (16 games)
- 4,001 1995 (16 games)
- 3,859 2008 (16 games)

## CHICAGO BEARS TEAM RECORDS - DEFENSE

#### Fewest, season

691 1933 (13 games)

1,674 1973 (14 games)

1,765 1963 (14 games)

2,486 1984 (16 games)\*\*

#### Most, game

506 at LA Rams, 12/26/82

411 at MIN. 9/19/85

407 vs. TB, 9/21/08

### Fewest, game

-22 vs. ATL, 11/24/85

-12 at GB, 11/4/73

-7 vs. TB, 11/26/78

### SACKS (since 1972)

#### Most, season

72 1984 (16 games)

70 1987 (15 games)

64 1985 (16 games)

#### Fewest, season

18 2003 (16 games)

23 1972 (14 games)

25 1974 (14 games)

#### Most. game

12 at DET, 12/16/84

11 at PHI, 10/4/87

vs. MIN. 10/28/84

9 Last: at LA Raiders, 12/27/87

### YARDS LOST

### Most, season

583 1984 (16 games)

503 1986 (16 games)

484 1987 (15 games)

### Fewest, season

105 2003 (16 games)

154 1953 (12 games)

171 1974 (14 games)

#### Most, game

114 vs. MIN, 12/17/61

107 vs. DET. 11/20/60

101 vs. MIN. 10/28/84

#### TD PASSES ALLOWED

### Most, season

29 2009 (16 games)

27 1998 (16 games)

1995 (16 games)

1964 (14 games)

1961 (14 games)

### \* NFL Record

† Tied NFL Record

#### Fewest, season

2 1934 (13 games)

3 1936 (12 games)

1932 (14 games)

4 1933 (13 games)

10 2005 (16 games)\*\*

### Most, game

5 at GB. 12/25/11

vs. ARZ, 11/8/09

at CIN, 10/25/09

at GB, 11/12/95

at MIN, 11/28/82

at PIT, 9/28/80

vs. SF, 11/19/72

4 Last: vs. IND, 11/21/04

# **TURNOVERS**

#### **TAKEAWAYS**

### Most. season

58 1947 (12 games)

54 1985 (16 games)\*\*

51 1963 (14 games)

### Fewest, season

20 2003 (16 games); 15 INTs, 5 FRs

2000 (16 games); 11 INTs, 9 FRs

1982 (9 games): 13 INTs, 7 FRs

22 1994 (16 games); 12 INTs, 10 FRs

#### Most, game

<sup>†</sup>12 at DET, 11/22/42 (7 int, 5 fum)

9 vs. StL Cards, 11/19/67 (7 int, 2 fum)

8 vs. TB, 9/2/84 (6 int, 2 fum)

at GB, 9/24/67 (5 int, 3 fum)

vs. PHI, 10/27/63 (4 int, 4 fum)

at LA Rams, 10/13/63 (6 int, 2 fum)

# **FUMBLES**

# OPPONENTS' FUMBLES

#### Most. season

44 1952 (12 games)

38 1990 (16 games)\*\*

37 2010 (16 games)

1987 (15 games)

1983 (16 games)

1976 (14 games)

1972 (14 games)

### Fewest, season

13 1960 (12 games)

17 2008 (16 games)\*\*

1988 (16 games)

### **TEAM RECORDS - DEFENSE**



### Most, game

7 at GB, 9/16/90

vs. GB. 12/18/83

at LA Rams, 9/16/66

at LA Rams, 11/15/64

6 at TEN, 11/4/12

vs. DET, 10/22/12

vs. WAS, 10/24/10

### OPPONENTS' FUMBLES LOST

#### Most, season

26 1952 (12 games)

24 1965 (14 games)

1962 (14 games)

23 1976 (14 games)

1971 (14 games)

22 1981 (16 games)\*\*

#### Fewest, season

5 2003 (16 games)

6 1945 (10 games)

1943 (10 games)

7 1982 (9 games)

#### Most, game

5 at OAK, 9/26/99

at KC, 11/8/81

at DEN, 9/30/73

4 Last: at TEN, 11/4/12

### **TOUCHDOWNS ON FUMBLES**

#### Most. season

5 1942 (11 games)

2 Last: 2011 (16 games)\*\*

#### Most, game

2 at ARZ, 10/16/06

vs. WAS, 11/28/48

1 Last: at PIT. 9/22/13

# INTERCEPTIONS

### INTERCEPTIONS

### Most, season

37 1935 (12 games)

36 1963 (14 games)

35 1936 (12 games)

34 1985 (16 games)\*\*

#### Fewest, season

9 2002 (16 games)

10 1964 (14 games)

1960 (12 games)

#### Most, game

7 vs. StL Cards, 11/19/67

at Chi. Cards. 12/5/54

at DET, 11/22/42

at GB, 9/22/40

6 vs. TB, 9/2/84 at LA Rams, 10/13/63

#### YARDS RETURNED

#### Most, season

585 1941 (11 games)

546 2004 (16 games)\*\*

537 1963 (14 games)

#### Fewest, season

60 1997 (16 games)

69 1987 (15 games)

99 1982 (9 games)

#### Most, game

149 vs. LA Rams, 10/11/64

140 vs. GB. 12/4/05

#### TOUCHDOWNS

### Most. season

8 2012 (16 games)

5 2013 (16 games) 2004 (16 games)

4 Last: 2011 (16 games)

#### Most. game

2 Last: at JAX, 10/7/12

# **PUNTING**

#### **PUNTS ALLOWED**

### Most. season

100 2006 (16 games)

1986 (16 games)

1984 (16 games)

99 1983 (16 games) 98 1981 (16 games)

### Fewest, season

42 1945 (10 games)

49 1982 (9 games)

56 1941 (11 games)

58 2013 (16 games)\*\*

### Most, game

16 vs. Chi. Cards, 11/30/33

15 vs. NYG. 11/17/35

11 vs. KC, 12/4/11

vs. TB, 12/17/07

at CAR, 12/22/02

vs. NE, 9/16/85

at CLE, 10/15/72

#### Fewest, game

<sup>†</sup>0 vs. GB, 12/17/89

at MIA, 9/23/79

at GB, 9/24/67

at DET, 12/2/56

### CHICAGO BEARS TEAM RECORDS - DEFENSE

#### GROSS AVERAGE ALLOWED

### Highest, season

46.6 1964 (14 games)

44.5 2013 (16 games)

43.7 2006 (16 games)

#### Lowest, season

35.4 1978 (16 games)

36.3 1976 (14 games)

37.3 1995 (16 games)

#### Highest, game (4+ punts)

61.8 vs. DET, 11/24/46

55.3 at DAL, 9/28/97

54.6 at OAK, 11/27/11

#### Lowest, game (4+)

19.0 vs. GB, 12/23/07

23.6 vs. ATL, 11/19/78

25.5 at PIT, 11/30/58

# **PUNT RETURNS**

#### RETURNS ALLOWED

#### Most, season

66 1981 (16 games)

58 1974 (14 games)

57 2004 (16 games)

### Fewest, season

15 2013 (16 games)

20 1941 (11 games)

22 1993 (16 games)

1965 (14 games)

#### Most, game

9 at Chi. Cards, 11/29/59

8 at DEN, 12/11/11

at OAK, 11/11/07

vs. WAS, 10/11/81

at ATL, 10/13/74

7 Last: vs. TB, 12/17/06

# Fewest, game

<sup>†</sup>0 Last: vs. GB, 12/29/13

#### YARDS ALLOWED

### Most, season

727 1997 (16 games)

633 1974 (14 games)

612 1952 (12 games)

### Fewest, season

84 2012 (16 games)

106 1969 (14 games)

110 1972 (14 games)

### Most, game

147 vs. GB, 11/8/59

117 at ATL, 10/13/74

116 at TB, 12/21/97

#### AVERAGE RETURN ALLOWED

### Highest, season

17.0 1941 (11 games)

16.1 1952 (12 games)

16.0 1947 (10 games)

14.0 1997 (16 games)\*\*

#### Lowest, season

3.4 2012 (16 games)

3.8 1969 (14 games)

4.1 1967 (14 games)

### TOUCHDOWNS ALLOWED

#### Most, season

2 1997 (16 games)

1996 (16 games)

1954 (12 games)

1952 (12 games)

1947 (12 games)

1941 (11 games)

1933 (13 games)

#### Most, game

1 Last: at DAL, 9/19/10

### **FAIR CATCHES FORCED**

### Most, season

38 1993 (16 games)

33 2000 (16 games)

27 2011 (16 games)

2008 (16 games)

#### Fewest, season

5 1989 (16 games)

6 1990 (16 games)

7 1987 (15 games)

1982 (9 games)

1980 (16 games)

#### Most, game

7 vs. DET, 11/21/76

6 at GB. 12/16/73

# KICKOFF RETURNS

### **RETURNS ALLOWED**

### Most, season

83 2006 (16 games)

78 1985 (16 games)

73 1990 (16 games)

### Fewest, season

30 1982 (9 games)

32 1971 (14 games) 33 1957 (12 games)

1973 (14 games)

35 2011 (16 games)\*\*

# **TEAM RECORDS - DEFENSE**



#### Most, game

10 at DET, 9/24/89

9 vs. TB. 9/25/93

vs. GB, 12/7/80

vs. BAL, 10/21/56

at Boston, 11/21/48

8 Last: at MIN, 12/20/10

### Fewest, game

<sup>†</sup>0 Last: vs. SEA, 12/2/12

### YARDS ALLOWED

#### Most, season

1,827 1985 (16 games)

1,730 2006 (16 games)

1,656 2008 (16 games)

#### Fewest, season

435 1940 (11 games)

537 1982 (9 games)

688 1945 (10 games)

767 2012 (16 games)\*\*

### Most, game

275 at DET, 9/24/89

254 at LA Rams, 10/13/63

234 vs. GB, 12/7/80

### Fewest, game

<sup>†</sup>O Last: at DEN. 12/11/11

### **AVERAGE ALLOWED**

### Highest, season

27.8 1960 (12 games)

26.6 1956 (12 games)

26.1 1957 (12 games)

24.4 2011 (16 games)\*\*

2008 (16 games)\*\*

#### Lowest, season

16.0 1946 (11 games)

16.6 1999 (16 games)\*\*

17.3 1993 (16 games)

### **TOUCHDOWNS ALLOWED**

### Most. season

1 Last: 2013

#### Most, game

1 Last: vs. MIN, 9/15/13

### **PENALTIES**

### **OPPONENTS' PENALTIES**

#### Most, season

132 2006 (16 games)

129 1980 (16 games)

120 2004 (16 games)

1987 (15 games)

#### Fewest, season

34 1942 (11 games)

43 1941 (11 games)

52 1982 (9 games)

69 2013 (16 games)\*\*

### Most, game

21 at CLE, 11/25/51

18 vs. GB. 9/27/10

16 at GB, 11/8/87

#### Fewest, game

<sup>†</sup>0 Last: at GB, 11/4/13

1 Last: vs. GB, 12/29/13

### OPPONENTS' YARDS PENALIZED

#### Most, season

1,109 1980 (16 games)

1,103 1987 (15 games)

1,084 2006 (16 games)

#### Fewest, season

110 1937 (11 games)

451 1982 (9 games)

601 1974 (14 games)

645 1994 (16 games)\*\*

#### Most, game

209 at CLE, 11/25/51

152 vs. GB. 9/27/10

149 vs. NO, 10/8/00

## Fewest, game

<sup>†</sup>0 Last: at GB, 11/4/13

5 Last: vs. LA Rams, 12/18/94

\*\*Indicates 16-game record



### CHICAGO BEARS INDIVIDUAL POSTSEASON RECORDS

# SERVICE

#### Games

- 13 Mark Bortz, 1983-94
- 12 Kevin Butler, 1985-95 Dennis Gentry, 1982-91 Dan Hampton, 1979-90 Jay Hilgenberg, 1981-91 Steve McMichael, 1981-93 Ron Rivera, 1984-92 Mike Singletary, 1981-92 Keith Van Horne, 1981-93
- 11 Jim Covert, 1983-90

#### Starts

- 12 Mark Bortz, 1983-94 Jay Hilgenberg, 1981-91 Mike Singletary, 1981-92 Keith Van Horne, 1981-93
- 11 Jim Covert, 1983-90 Dan Hampton, 1979-90 Steve McMichael, 1981-93
- 10 Richard Dent. 1983-93, 95 Tom Thayer, 1985-92

# SCORING

### Points, career

- 74 Kevin Butler, 1985-95
- 37 Robbie Gould, 2005-13
- 33 Jack Manders, 1933-41

### Points, game

- 15 Jack Manders, vs. WAS, 12/12/37
- 14 Kevin Butler, vs. NE, 1/26/86
- 13 Robbie Gould, vs. NO, 1/21/07

### Touchdowns, career

- 4 Thomas Jones, 2004-06 Dennis McKinnon, 1983-85, 87-89 Norm Standlee, 1941 Harry Clark, 1940-43
- 3 Willie Gault, 1983-87 Jim McMahon, 1982-88 Ken Kavanaugh, 1940-41, 45-50 Dante Magnani, 1943, 46, 49

#### Touchdowns, game

2 Last: Jay Cutler, vs. SEA, 1/16/11

### Field Goals, career

- 16 Kevin Butler, 1985-95
- 6 Robbie Gould, 2005-13 Bob Snyder, 1939-41, 43 Jack Manders, 1933-40
- 2 Bob Thomas, 1975-84

#### Field Goals, game

- 3 Last: Robbie Gould, vs. NO. 1/21/07
- 2 Last: Robbie Gould, vs. SEA, 1/14/07

### Field Goals, long

- 49 Robbie Gould, vs. SEA, 1/14/07
- Kevin Butler, vs. PHI, 12/31/88
- 44 Robbie Gould, vs. IND, 2/4/07



Robbie Gould converts a 49-yard field goal in overtime against the Seattle Seahawks to give the Bears a 27-24 win on Jan. 14, 2007 in the NFC Divisional playoff.

# INDIVIDUAL POSTSEASON RECORDS



### RUSHING

#### Attempts, career

- 180 Walter Payton, 1975-87
- 81 Neal Anderson, 1986-93
- 75 Thomas Jones, 2004-06

#### Attempts, game

- Neal Anderson, vs. N0, 1/6/91
   Walter Payton, vs. NYG, 1/5/86
- 25 Matt Forté, vs. SEA, 1/16/11
- 24 Last: Cedric Benson, vs. NO, 1/21/07

#### Yards, career

- 632 Walter Payton, 1975-87
- 381 Thomas Jones, 2004-06
- 279 Neal Anderson, 1986-93

#### Yards, game

- 123 Thomas Jones, vs. NO, 1/21/07
- 119 George McAfee, vs. GB, 12/14/41
- 112 Thomas Jones, vs. IND, 2/4/07

#### Touchdowns, career

- 4 Thomas Jones, 2004-06 Norm Standlee, 1941
- 3 Jim McMahon, 1982-88
- 2 Last: Jay Cutler, 2009-13

### Touchdowns, game

2 Last: Jay Cutler, vs. SEA, 1/16/11

### Long

- 68 Bill Osmanski, at WAS, 12/8/40
- 58 Thomas Sanders, vs. PHI, 12/31/88
- 52 Thomas Jones, vs. IND, 2/4/07

### PASSING

# Attempts, career

- 133 Rex Grossman, 2003-08
- 127 Jim McMahon, 1982-88
- 93 Mike Tomczak, 1985-90

### Attempts, game

- 44 Jim Harbaugh, vs. DAL, 12/29/91
- 41 Rex Grossman, vs. CAR, 1/15/06
- 38 Rex Grossman, vs. SEA, 1/14/07

#### Completions, career

- 70 Jim McMahon, 1982-88
- 69 Rex Grossman, 2003-08
- 45 Mike Tomczak, 1985-90 Sid Luckman, 1939-50

# Completions, game

- 22 Jim Harbaugh, vs. DAL, 12/29/91
- 21 Rex Grossman, vs. SEA, 1/14/07
- 20 Rex Grossman, vs. IND, 2/4/07

#### Yards, career

- 967 Jim McMahon, 1982-88
- 783 Rex Grossman, 2003-08
- 721 Sid Luckman, 1939-50

#### Yards, game

- 286 Sid Luckman, vs. WAS, 12/26/43
- 282 Rex Grossman, vs. SEA, 1/14/07
- 274 Jay Cutler, vs. SEA, 1/16/11

### Touchdowns, career

- 9 Sid Luckman, 1939-50
- 4 Jim McMahon, 1982-88
  - Rex Grossman, 2003-08
- 2 Last: Jay Cutler, 2009-13

# Touchdowns, game

- 5 Sid Luckman, vs. WAS, 12/26/43
- 2 Last: Jay Cutler, vs. SEA, 1/16/11
- Last: Caleb Hanie, vs. GB, 1/23/11

### Interceptions, career


- 5 Mike Tomczak, 1985-90
- 4 Jim McMahon, 1982-88 Bob Avellini, 1975-84 Sid Luckman, 1939-50 Rex Grossman, 2003-08
- 3 Johnny Lujack, 1948-51 Steve Walsh, 1994

#### Interceptions, game

- 4 Bob Avellini, at DAL, 12/26/77
- 3 Mike Tomczak, vs. PHI, 12/31/88 Jim McMahon, vs. WAS, 1/10/88 Johnny Lujack, at LA Rams, 12/17/50
- 2 Last: Caleb Hanie, vs. GB, 1/23/11

#### Lona

- 75t Steve Fuller, at WAS, 12/30/84
- 68t Rex Grossman, vs. SEA, 1/14/07
- 67t George Corbett, vs. NYG, 12/17/33



Thomas Jones is the Bears second leading rusher in Bears playoff history with 381 yards and tied for first in career playoff touchdowns with four.



### CHICAGO BEARS INDIVIDUAL POSTSEASON RECORDS

### RECEIVING

#### Receptions, career

- 22 Walter Payton, 1975-87
- 20 Dennis McKinnon, 1983-85, 87-88
- 19 Bernard Berrian, 2004-07

#### Receptions, game

- 10 Matt Forté, vs. GB, 1/23/11
- 9 Tom Waddle, vs. DAL, 12/29/91
- 7 Wendell Davis, vs. DAL, 12/29/91 Walter Payton, vs. LA Rams, 1/12/86

#### Yards, career

- 454 Willie Gault, 1983-87
- 345 Dennis McKinnon, 1983-85, 87-88
- 296 Bernard Berrian, 2004-07

#### Yards, game

- 129 Willie Gault, vs. NE, 1/26/86
- 122 Dante Magnani, vs. WAS, 12/26/43
- 113 Greg Olsen, vs. SEA, 1/16/11

#### Touchdowns, career

- 4 Dennis McKinnon, 1983-85, 87-89
- 3 Willie Gault, 1983-88
- 2 Bernard Berrian, 2004-07 Ken Kavanaugh, 1940-41, 45-50 Dante Magnani, 1943, 46, 49 Harry Clark, 1940-43 Bill Karr, 1933-38

#### Touchdowns, game

- 2 Dennis McKinnon, vs. NYG, 1/5/86 Harry Clark, vs. WAS, 12/26/43 Dante Magnani, vs. WAS, 12/26/43 Bill Karr. vs. NYG. 12/17/33
- 1 Last: Earl Bennett, vs. GB, 1/23/11

#### Long

- 75t Willie Gault, at WAS, 12/30/84
- 68t Bernard Berrian, vs. SEA, 1/14/07
- 67t Carl Brumbaugh, vs. NYG, 12/17/33

### PUNTING

#### Punts. career

- 44 Brad Maynard, 2001-10
- 29 Maury Buford, 1985-86, 89-91
- 22 Sid Luckman, 1939-50

#### Punts, game

- 10 Maury Buford, vs. LA Rams, 1/12/86 Keith Molesworth, vs. NYG, 12/17/33
- 9 Brad Maynard, vs. GB, 1/23/11 Keith Molesworth, vs. NYG, 12/9/34
- 7 Last: Brad Maynard, vs. NO, 1/21/07

#### Yards, career

1,766 Brad Maynard, 2001-10 1,102 Maury Buford, 1985-91 863 Sid Luckman, 1939-50

### Yards, game

- 398 Keith Molesworth, vs. NYG, 12/17/33
- Keith Molesworth, vs. NYG, 12/9/34 366
- 363 Maury Buford, vs. LA Rams, 1/12/86

### Long

- 66 Brad Maynard, vs. NO, 1/21/07
- 63 Sam Francis, vs. WAS, 12/12/37
- George McAfee, vs. GB, 12/21/41

## PUNT RETURNS

#### Returns, career

- 11 Devin Hester, 2006-13 Keith Ortego, 1985-87
- 9 George McAfee, 1940-41, 45-50

#### Returns, game

- 6 George McAfee, at LA Rams, 12/17/50
- 5 Keith Ortego, vs. NYG, 1/5/86 Lew Barnes, vs. WAS, 1/3/87
- 4 Keith Ortego, vs. LA Rams, 1/12/86 Keith Molesworth, at NYG, 12/9/34

#### Yards, career

- 108 George McAfee, 1940-41, 45-50
- 100 Keith Molesworth, 1931-38
- 94 Hugh Gallarneau, 1941-46

#### Yards, game

- 81 Hugh Gallarneau, vs. GB, 12/14/41
- 79 George McAfee, at LA Rams, 12/17/50
- 67 Keith Molesworth, at NYG, 12/9/34

### Touchdowns, career

1 Shaun Gayle (5 yards), vs. NYG, 1/5/86 Hugh Gallarneau (81 yards), vs. GB, 12/14/41

#### Long

- 81t Hugh Gallarneau, vs. GB, 12/14/41
- 28 Keith Molesworth, at NYG, 12/9/34
- 26 Devin Hester, vs. SEA, 1/16/11

### KICKOFF RETURNS

#### Returns, career

- Dennis Gentry, 1982-92
- Willie Gault, 1983-87
- 9 Devin Hester, 2006-13

### Returns, game

- Don Bingham, at NYG, 12/30/56
- Autry Denson, vs. PHI, 1/19/02
- 5 Rashied Davis, vs. CAR, 1/15/06 Nate Lewis, at SF, 1/7/95

### Yards, career

- Dennis Gentry, 1982-92 435
- 214 Devin Hester, 2006-13
- 191 Willie Gault, 1983-87

### Yards, game

- 127 Dennis Gentry, vs. WAS, 1/3/87
- 125 Nate Lewis, at SF, 1/7/95
- 120 Autry Denson, vs. PHI, 1/19/02

### INDIVIDUAL POSTSEASON RECORDS



#### Touchdowns, career

1 Devin Hester, 2006-13

#### Long

- 92t Devin Hester, vs. IND, 2/4/07
- 60 Dennis Gentry, vs. WAS, 1/3/87
- 49 Dennis Gentry, vs. WAS, 1/10/88

# **INTERCEPTIONS**

#### Interceptions, career

- 4 George McAfee, 1940-41, 45-50 Clyde Turner, 1940-52
- 3 Mike Richardson, 1983-88 Sid Luckman, 1939-50

### Interceptions, game

- 2 Gary Fencik, at SF, 1/5/85 George McAfee, at NYG, 12/15/46 Dante Magnini, at NYG, 12/15/46 Sid Luckman, vs. WAS, 12/26/43 George Wilson, vs. GB, 12/14/41 Joe Maniaci, at WAS, 12/8/40
- 1 Last: Urlacher/Briggs, vs. GB, 1/23/11

#### Yards, career

- 68 George McAfee, 1940-41, 45-50
- 61 Larry Morris, 1959-65
- 59 Brian Urlacher, 2000-12

#### Yards, game

- 61 Larry Morris, vs. NYG, 12/29/63
- 51 Vestee Jackson, vs. PHI, 12/31/88
- 49 Dante Magnani, at NYG, 12/15/46

#### Touchdowns, career

1 Jerry Azumah (39 yards), vs. PHI, 1/19/02 Reggie Phillips (38 yards), vs. NE, 1/26/86 Dante Magnani (19 yards), at NYG, 12/15/46 Hampton Pool (15 yards), at WAS, 12/8/40 George McAfee (34 yards), at WAS, 12/8/40 Clyde Turner (24 yards), at WAS, 12/8/40

#### Long

- 51 Vestee Jackson, vs. PHI, 12/31/88
- 47 Maurice Douglass vs. PHI, 12/31/88 Jim Morrissey, vs. NE, 1/26/86
- 39 Brian Urlacher, vs. GB, 1/23/11 Jerry Azumah, vs. PHI, 1/19/02


# SACKS

### Sacks, career

- 10.5 Richard Dent, 1983-93, 95
- 8.0 Dan Hampton, 1979-90
- 5.5 Steve McMichael, 1981-93

#### Sacks, game

- 3.5 Richard Dent, vs. NYG, 1/5/86
- 3.0 Richard Dent. at WAS, 12/30/84
- 2.0 Trace Armstrong, at MIN, 1/1/95 Otis Wilson, vs. NE, 1/26/86 Dan Hampton, at WAS, 12/30/84 Dan Hampton, at PHI, 12/23/79
- 1.5 Tommie Harris, vs. SEA, 1/16/11



Devin Hester returned the opening kickoff of Super Bowl XLI 92 yards for a touchdown.



### CHICAGO BEARS POSTSEASON TEAM - OFFENSE

Team Postseason Records inclusive of Super Bowl Era only

### SCORING

### Most Points. Game

- 46 (W) vs. NE (1/26/86)
- 39 (W) vs. NO (1/21/07)
- 35 (W) vs. SEA (1/16/11)
  - (W) at MIN (1/1/95)

### Fewest Points, Game

- 0 (L) at SF (1/6/85)
- 3 (L) at NYG (1/13/91)
  - (L) vs. SF (1/8/89)
- 7 (L) at DAL (12/26/77)

#### Most Points, Both Teams, Game

- 59 (35-24) vs. SEA (1/16/11)
  - (15-44) at SF (1/7/95)
- 56 (46-10) vs. NE (1/26/86)
- 53 (39-14) vs. NO (1/21/07)
  - (35-18) at MIN (1/1/95)

#### Fewest Points, Both Teams, Game

- 21 (21-0) vs. NYG (1/5/86)
- 22 (16-6) vs. NO (1/6/91)
- 23 (0-23) at SF (1/6/85)

### Largest Margin of Victory, Game

- 36 (46-10) vs. NE (1/26/86)
- 25 (39-14) vs. NO (1/21/07)
- 24 (24-0) vs. LA Rams (1/12/86)

#### Most Points. Shutout Victory. Game

- 24 vs. LA Rams (1/12/86)
- 21 vs. NYG (1/5/86)

### Most Points Overcome to Win Game 3 vs. SEA (1/14/07)

- vs. MIN (1/1/95)
- vs. NE (1/26/86)
- at WAS (12/30/84)

#### Most Points, Each Half

- 1st: 23 vs. NE (1/26/86)
  - 21 vs. SEA (1/16/11)
    - vs. SEA (1/14/07)
- 2nd: 23 vs. NO (1/21/07)
  - vs. NE (1/26/86)
  - 21 at MIN (1/1/95)
  - Last: vs. GB (1/23/11) 1/1

#### Most Points, Each Quarter

- 1st: 14 vs. SEA (1/16/11)
  - 13 vs. NE (1/26/86)
- 2nd: 14 vs. SEA (1/14/07)
  - at MIN (1/1/95)
- 3rd: 21 vs. NE (1/26/86)
  - 14 vs. NYG (1/5/86)
- 4th: 21 vs. NO (1/21/07)
- OT: 3 vs. SEA (1/14/07)

14 Last: vs. GB (1/23/11)

#### TOUCHDOWNS

### Most Touchdowns, Game

- 5 Last: vs. SEA (1/16/11)
- 4 vs. N0 (1/21/07)
- 3 Last: vs. SEA (1/14/07)

#### Fewest Touchdowns, Game

- 0 at NYG (1/13/91)
  - vs. SF (1/8/89)
  - at SF (1/6/85)
- 1 Last: vs. DAL (12/29/91)

### Most Touchdowns, Both Teams, Game

- 8 (5 and 3) vs. SEA (1/16/11)
  - (2 and 6) at SF (1/7/95)
- 7 (5 and 2) at MIN (1/1/95)

## 6 Last: (4 and 2) vs. NO (1/21/07)

- Fewest Touchdowns, Both Teams, Game 1 (1 and 0) vs. NO (1/6/91)
  - 2 (2 and 0) vs. PHI (12/31/88)
    - (0 and 2) at SF (1/6/85)
  - 3 Last: vs. DAL (12/29/91)

#### FIELD GOALS

#### Most Field Goals Made, Game

- 3 Last: vs. N0 (1/21/07)
- 2 Last: vs. SEA (1/14/07)

# Most Field Goals Made, Both Teams, Game

- 6 (2 and 4) vs. PHI (12/31/88)
- 5 (1 and 4) vs. PHI (1/19/02)
  - (3 and 2) vs. NO (1/6/91)
- 4 Last: (2 and 2) vs. WAS (1/3/87)

### Most Field Goals Attempted, Game

- 4 vs. NO (1/6/91)
  - vs. PHI (12/31/88)
- 3 Last: vs. N0 (1/21/07)

### Most Field Goals Attempted, Both Teams, Game

- 9 (4 and 5) vs. PHI (12/31/88)
- 8 (4 and 4) vs. NO (1/6/91)
- 6 (3 and 3) vs. WAS (1/3/87)

# FIRST DOWNS

### OVERALL FIRST DOWNS

### Most First Downs, Game

- 26 vs. DAL (12/29/91)
- 23 vs. CAR (1/15/06)
  - vs. NE (1/26/86)
- 21 vs. SEA (1/16/11)
  - vs. SEA (1/14/07)

#### Fewest First Downs, Game

- 10 vs. PHI (1/19/02)
- 11 at NYG (1/13/91) vs. IND (2/4/07)
- 13 Last: vs. LA Rams (1/12/86)

### POSTSEASON TEAM - OFFENSE



Team Postseason Records inclusive of Super Bowl Era only

#### Most First Downs, Both Teams, Game

- 47 (20 and 27) at SF (1/7/95)
- 44 (23 and 21) vs. CAR (1/15/06)
- 41 (26 and 15) vs. DAL (12/29/91)

### Fewest First Downs, Both Teams, Game

- 22 (13 and 9) vs. LA Rams (1/12/86)
- 27 (17 and 10) vs. NYG (1/5/86)
- 29 (10 and 19) vs. PHI (1/19/02)
  - (18 and 11) vs. NO (1/6/91)

### FIRST DOWNS BY RUSHING

#### Most First Downs, Rushing, Game

- 13 vs. NE (1/26/86)
- 12 vs. NO (1/21/07)
- vs. DAL (12/29/91)
- 11 vs. SEA (1/16/11)

#### Fewest First Downs, Rushing, Game

- 0 at NYG (1/13/91)
- 3 vs. IND (2/4/07)
- 4 at SF (1/7/95)
  - at DAL (12/26/77)

#### Most First Downs, Rushing, Both Teams, Game

- 20 (8 and 12) vs. SEA (1/14/07)
- 18 (12 and 6) vs. DAL (12/29/91)
  - (9 and 9) at SF (1/6/85)
- 17 Last: (4 and 13) at SF (1/7/95)

### Fewest First Downs, Rushing, Both Teams, Game

- 8 (5 and 3) at MIN (1/1/95)
- 9 (8 and 1) vs. PHI (12/31/88)
- 10 (5 and 5) vs. LA Rams (1/12/86)
  - (9 and 1) vs. NYG (1/5/86)

### FIRST DOWNS BY PASSING

#### Most First Downs, Passing, Game

- 14 vs. DAL (12/29/91)
- 13 at SF (1/7/95)
- 11 Last: vs. GB (1/23/11)

#### Fewest First Downs, Passing, Game

- 2 vs. PHI (1/19/02)
- 3 at SF (1/6/85)
- 5 vs. WAS (1/3/87)

#### Most First Downs, Passing, Both Teams, Game

- 29 (11 and 18) at MIN (1/1/95)
- 27 (6 and 21) vs. PHI (12/31/88)
- 25 (14 and 11) vs. CAR (1/15/06)

### Fewest First Downs, Passing, Both Teams, Game

- 11 (8 and 3) vs. LA Rams (1/12/86)
- 13 (5 and 8) vs. WAS (1/3/87)
- 15 Last: (2 and 13) vs. PHI (1/19/02)

#### FIRST DOWNS BY PENALTY

#### Most First Downs, Penalty, Game

- 6 vs. CAR (1/15/06)
- 3 vs. SEA (1/14/07)
  - at SF (1/7/95)
- 2 Last: vs. PHI (1/19/02)

#### Most First Downs, Penalty, Both Teams, Game

- 7 (6 and 1) vs. CAR (1/15/06)
- 6 (3 and 3) at SF (1/7/95)
- 4 (1 and 3) vs. GB (1/23/11)
  - (1 and 3) vs. WAS (1/3/87)

# **NET YARDS GAINED**

### Most Net Yards Gained, Game

- 437 vs. SEA (1/16/11)
- 408 vs. NE (1/26/86)
- 372 vs. DAL (12/29/91)

### Fewest Net Yards Gained, Game

- 184 vs. PHI (1/19/02)
- 186 at SF (1/6/85)
- 220 vs. WAS (1/3/87)

## Most Net Yards Gained, Both Teams, Game

- 771 (341 and 430) vs. PHI (12/31/88)
- 716 (282 and 434) vs. CAR (1/15/06)
- 715 (340 and 375) vs. NO (1/21/07)

### Fewest Net Yards Gained, Both Teams, Game 362 (232 and 130) vs. LA Rams (1/12/86)

- 520 (184 and 336) vs. PHI (1/19/02)
  - (232 and 288) at NYG (1/13/91)
- 522 (220 and 302) vs. WAS (1/3/87)

# OFFENSIVE PLAYS

### Most Offensive Plays, Game

- 82 vs. DAL (12/29/91)
- 77 vs. SEA (1/16/11)
- 76 vs. NE (1/26/86)

### Fewest Offensive Plays, Game

- 47 vs. PHI (1/19/02)
- 48 vs. IND (2/4/07)
- 52 at NYG (1/13/91)

# Most Offensive Plays, Both Teams, Game

- 142 (75 and 67) vs. SEA (1/14/07)
- 137 (77 and 60) vs. SEA (1/16/11)
- 136 (72 and 64) vs. NO (1/21/07)

# (54 and 82) at MIN (1/1/95)

- Fewest Offensive Plays, Both Teams, Game 119 (55 and 64) at DAL (12/26/77)
  - 120 (47 and 73) vs. PHI (1/19/02)
    - (52 and 68) at NYG (1/13/91)
  - 121 (61 and 60) vs. LA Rams (1/12/86)
    - (66 and 55) vs. NYG (1/5/86)



### CHICAGO BEARS POSTSEASON TEAM - OFFENSE

Team Postseason Records inclusive of Super Bowl Era only

#### VARDS PER PLAY

### Highest Yards Per Play Average, Game

- 5.98 (341 yds, 57 plays) vs. PHI (12/31/88)
- 5.70 (308 yds, 54 plays) at MIN (1/1/95)
- 5.67 (437 yds, 77 plays) vs. SEA (1/16/11)

#### Lowest Yards Per Play Average, Game

- 2.95 (186 yds, 63 plays) at SF (1/6/85)
- 3.58 (247 yds, 69 plays) at SF (1/7/95)
- 3.80 (232 yds, 61 plays) vs. LA Rams (1/12/86)

### Highest Yards Per Play Average, Both Teams, Game

- 5.84 (771 yds, 132 plays) vs. PHI (12/31/88)
- 5.38 (695 yds, 129 plays) vs. IND (2/4/07) 5.36 (713 yds, 133 plays) vs. SEA (1/16/11)

#### Lowest Yards Per Play Average, Both Teams, Game

- 2.99 (362 yds, 121 plays) vs. LA Rams (1/12/86)
- 4.05 (522 yds, 129 plays) vs. WAS (1/3/87)
- 4.08 (531 yds, 130 plays) vs. NE (1/26/86)

### RUSHING

#### RUSHING ATTEMPTS

#### Most Rushing Attempts, Game

- 49 vs. NE (1/26/86)
- 46 vs. N0 (1/21/07)
- 45 vs. SEA (1/16/11)

#### Fewest Rushing Attempts, Game

- 16 at NYG (1/13/91)
- 18 at SF (1/7/95)
- 19 vs. IND (2/4/07)

### Most Rushing Attempts, Both Teams, Game

- 75 (27 and 48) at DAL (12/26/77)
- 66 (29 and 37) at PHI (12/23/79)
- 65 (34 and 31) vs. SEA (1/14/07)

#### Fewest Rushing Attempts, Both Teams, Game

- 49 (30 and 19) at MIN (1/1/95)
  - (33 and 16) vs. PHI (12/31/88)
- 54 (23 and 31) vs. PHI (1/19/02)

# 55 (18 and 37) at SF (1/7/95)

### RUSHING YARDS GAINED

### Most Rushing Yards Gained, Game

- 196 vs. NO (1/21/07)
- 189 vs. NO (1/6/91)
- 176 vs. SEA (1/16/11)

### Fewest Rushing Yards Gained, Game

- 27 at NYG (1/13/91)
- 39 at SF (1/7/95)
- 81 at DAL (12/26/77)

### Most Rushing Yards Gained, Both Teams, Game

- 314 (81 and 233) at DAL (12/26/77)
- 308 (149 and 159) at SF (1/6/85)
- 302 (111 and 191) vs. IND (2/4/07)

# Fewest Rushing Yards Gained, Both Teams, Game

- 143 (94 and 49) at MIN (1/1/95)
- 174 (167 and 7) vs. NE (1/26/86)
- 177 (91 and 86) vs. LA Rams (1/12/86)

#### YARDS PER CARRY

#### Highest Yards Per Carry Average, Game

- 5.84 (111 yds, 19 carries) vs. IND (2/4/07)
- 4.97 (164 yds, 33 carries) vs. PHI (12/31/88)
- 4.83 (111 yds, 23 carries) vs. PHI (1/19/02)

#### Lowest Yards Per Carry Average, Game

- 1.69 (27 yds, 16 carries) at NYG (1/13/91)
- 2.17 (39 vds. 18 carries) at SF (1/7/95)
- 2.76 (91 yds, 33 carries) vs. LA Rams (1/12/86)

# Highest Yards Per Carry Average, Both Teams, Game

- 5.05 (308 vds. 61 carries) at SF (1/6/85)
- 4.95 (302 yds, 61 carries) vs. IND (2/4/07)
- 4.41 (216 yds, 49 carries) vs. PHI (12/31/88)

# Lowest Yards, Per Carry Average, Both Teams

- 2.90 (174 yds, 60 carries) vs. NE (1/26/86) 2.92 (143 yds, 49 carries) at MIN (1/1/95)
- 3.00 (177 yds, 59 carries) vs. LA Rams (1/12/86)

### RUSHING TOUCHDOWNS

#### Most Rushing Touchdowns, Game

- 4 vs. NE (1/26/86)
- 3 vs. SEA (1/16/11)
  - vs. NO (1/21/07)
- 2 Last: vs. SEA (1/14/07)

### Fewest Rushing Touchdowns, Game

0 10 times; Last: vs. IND (2/04/07)

#### Most Rushing Touchdowns, Both Teams, Game

- 6 (1 and 5) at SF (1/7/95)
- 4 (2 and 2) vs. SEA (1/14/07)
  - (4 and 0) vs. NE (1/26/86)
- 3 Last: (1 and 2) vs. GB (1/23/11)

#### Fewest Rushing Touchdowns, Both Teams, Game

- 0 vs. NO (1/6/91)
  - vs. NYG (1/5/86)
- 1 Seven times; Last: vs. IND (2/4/07)

### **PASSING**

#### ATTEMPTS

#### Most Passing Attempts, Game

- 47 at SF (1/7/95)
- 45 vs. DAL (12/29/91)
  - vs. SF (1/8/89)
- 41 Last: vs. CAR (1/15/06)

#### Fewest Passing Attempts, Game

- 17 at WAS (12/30/84)
- 21 vs. NYG (1/5/86)
- 22 Last: vs. PHI (1/19/02)

### POSTSEASON TEAM - OFFENSE



### Most Passing Attempts, Both Teams, Game

- 84 (23 and 61) at MIN (1/1/95)
- 78 (23 and 55) vs. PHI (12/31/88)
- 75 (29 and 46) vs. SEA (1/16/11)
  - (26 and 49) vs. NO (1/21/07)

### Fewest Passing Attempts, Both Teams, Game

- 39 (25 and 14) at DAL (12/26/77)
- 53 (36 and 17) at NYG (1/13/91)
  - (30 and 23) at PHI (12/23/79)
- 56 (25 and 31) vs. LA Rams (1/12/86)
  - (21 and 35) vs. NYG (1/5/86)

#### COMPLETIONS

#### Most Completions, Game

- 29 at SF (1/7/95)
- 23 vs. DAL (12/29/91)
- 21 vs. SEA (1/14/07)

### Fewest Completions, Game

- 10 at WAS (12/30/84)
- 11 Last: vs. NO (1/21/07)

### Most Completions, Both Teams, Game

- 48 (15 and 33) at MIN (1/1/95)
- 47 (29 and 18) at SF (1/7/95)
- 45 (20 and 25) vs. IND (2/4/07)

### Fewest Completions, Both Teams, Game

- 23 (15 and 8) vs. NO (1/6/91)
- 25 (11 and 14) vs. NYG (1/5/86) (13 and 12) at PHI (12/23/79)
- 26 (11 and 15) vs. WAS (1/3/87)
  - (16 and 10) vs. LA Rams (1/12/86)

### Highest Completion Percentage, Game

- 71.4% (20-28) vs. IND (2/4/07)
- 65.2% (15-23) at MIN (1/1/95)
- 64.0% (16-25) vs. LA Rams (1/12/86)

### Lowest Completion Percentage, Game

- 35.5% (11-31) vs. WAS (1/3/87)
- 41.5% (17-41) vs. CAR (1/15/06)
- 42.3% (11-26) vs. NO (1/21/07)

### Highest Completion Percentage, Both Teams, Game

- 68.8% (45-66) vs. IND (2/4/07)
- 64.4% (47-73) at SF (1/7/95)
- 59.7% (37-62) vs. PHI (1/19/02)

#### Lowest Completion Percentage, Both Teams, Game

- 40.0% (24-60) vs. NO (1/6/91)
- 41.3% (26-63) vs. WAS (1/3/87)
- 44.6% (25-56) vs. NYG (1/5/86)

### NET PASSING YARDS GAINED

### Most Net Passing Yards, Game

- 261 vs. SEA (1/16/11)
- 251 vs. SEA (1/14/07)
- 241 vs. NE (1/26/86)

#### Team Postseason Records inclusive of Super Bowl Era only

#### Fewest Net Passing Yards, Game

- 37 at SF (1/6/85)
- 73 vs. PHI (1/19/02)
- 127 vs. WAS (1/3/87)

### Most Net Passing Yards, Both Teams, Game

- 555 (177 and 378) vs. PHI (12/31/88)
- 554 (214 and 340) at MIN (1/1/95)
- 503 (261 and 242) vs. SEA (1/16/11)

# Fewest Net Passing Yards, Both Teams, Game

- 185 (141 and 44) vs. LA Rams (1/12/86)
- 265 (37 and 228) at SF (1/6/85)
- 275 (143 and 132) at DAL (12/26/77)

#### SACKS

#### Fewest Times Sacked, Game

- 0 Last: vs. NO (1/21/07)
- 1 Last: vs. IND (2/4/07)

#### Most Times Sacked, Game

- 9 at SF (1/6/85)
- 5 vs. WAS (1/10/88)
- at WAS (12/30/84) 4 at SF (1/7/95)

#### Fewest Times Sacked, Both Teams, Game

- 2 (1 and 1) vs. IND (2/4/07)
  - (0 and 2) vs. SF (1/8/89)
- 3 Last: (2 and 1) vs. GB (1/23/11)

# Most Times Sacked, Both Teams, Game

- 12 (5 and 7) at WAS (12/30/84)
- 12 (9 and 3) at SF (1/6/85)
- 10 (3 and 7) vs. NE (1/26/86)

#### **GROSS YARDS GAINED**

### Most Gross Passing Yards, Game

- 282 vs. SEA (1/14/07)
- 274 vs. SEA (1/16/11)
- 256 vs. NE (1/26/86)

#### Fewest Gross Passing Yards, Game

- 87 at SF (1/6/85)
- 89 vs. PHI (1/19/02)
- 134 vs. WAS (1/3/87)

#### Most Gross Passing Yards, Both Teams, Game

- 592 (185 and 407) vs. PHI (12/31/88)
- 572 (221 and 351) at MIN (1/1/95)
- 532 (274 and 258) vs. SEA (1/16/11)

### Fewest Gross Passing Yards, Both Teams, Game

- 230 (164 and 66) vs. LA Rams (1/12/86)
- 311 (177 and 134) at DAL (12/26/77)
- 317 (205 and 112) at NYG (1/13/91)

#### CHICAGO BEARS POSTSEASON TEAM - OFFENSE

Team Postseason Records inclusive of Super Bowl Era only

#### **TOUCHDOWNS**

#### Most Passing Touchdowns, Game

- 3 at WAS (12/30/84)
- 2 3 times; Last: vs. SEA (1/16/11)
- 1 11 times; Last: vs. IND (2/4/07)

#### Fewest Passing Touchdowns, Game

0 Six times; Last vs. vs. PHI (1/19/02)

### Most Passing Touchdowns, Both Teams, Game

- 5 (2 and 3) vs. SEA (1/16/11)
- 4 (1 and 3) vs. CAR (1/15/06)
  - (2 and 2) at MIN (1/1/95)
- 3 5 times: Last: (1 and 2) vs. NO (1/21/07)

#### Fewest Passing Touchdowns, Both Teams, Game

1 6 times; Last: (1 and 0) vs. GB (1/23/11)

#### INTERCEPTIONS

#### Fewest Interceptions Thrown, Game

0 Last: vs. N0 (1/21/07)

#### Most Interceptions Thrown, Game

- 4 at DAL (12/26/77)
- 3 vs. GB (1/23/11)
  - vs. PHI (1/19/02)
  - vs. PHI (12/31/88)
  - vs. WAS (1/10/88)
- 2 Last: vs. IND (2/4/07)

#### Fewest Interceptions Thrown, Both Teams, Game

- 0 vs. NYG (1/5/86)
- 1 Four times; Last: (0 and 1) vs. NO (1/21/07)

## Most Interceptions Thrown, Both Teams, Game

- 6 (3 and 3) vs. PHI (12/31/88)
- 5 (3 and 2) vs. GB (1/23/11)
  - (4 and 1) at DAL (12/26/77)
- 4 (3 and 1) vs. PHI (1/19/02)
  - (3 and 1) vs. WAS (1/10/88)

### PUNTING

### PUNTS

#### Most Punts, Game

- 10 vs. LA Rams (1/12/86)
- 9 vs. GB (1/23/11)
- 7 Last: vs. N0 (1/21/07)

#### **Fewest Punts, Game**

- 1 vs. DAL (12/29/91)
- 2 at NYG (1/13/91)
  - vs. NO (1/6/91)
  - vs. PHI (12/31/88)
- 3 at MIN (1/1/95)

### Most Punts, Both Teams, Game

- 21 (10 and 11) vs. LA Rams (1/12/86)
- 17 (9 and 8) vs. GB (1/23/11)
- 15 (6 and 9) vs. NYG (1/5/86)

#### Fewest Punts. Both Teams. Game

- 4 (1 and 3) vs. DAL (12/29/91)
- 5 (2 and 3) at NYG (1/13/91)
- (2 and 3) vs. NO (1/6/91) 6 (4 and 2) at SF (1/7/95)
  - (2 and 4) vs. PHI (12/31/88)

#### **GROSS PUNT AVERAGE**

#### Highest Gross Punt Average (MIN. 3 punts), Game

- 47.43 (7 punts, 332 yds) vs. NO (1/21/07)
- 45.20 (5 punts, 226 yds) vs. IND (2/4/07)
- 43.25 (4 punts, 173 yds) vs. NE (1/26/86)

### Lowest Gross Punt Average (MIN. 3 punts), Game

- 31.43 (7 punts, 220 yds) vs. SF (1/8/89)
- 35.14 (7 punts, 246 yds) vs. CAR (1/15/06)
- 36.30 (10 punts, 363 yds) vs. LA Rams (1/12/86)

### **PUNT RETURNS**

#### RETURNS

#### Most Punt Returns, Game

- 6 vs. NYG (1/5/86)
- 5 vs. WAS (1/3/87)
  - vs. LA Rams (1/12/86)
- 4 vs. GB (1/23/11)

# Fewest Punt Returns. Game

- 0 at SF (1/7/95)
  - at PHI (12/23/79)
- 1 Five times; Last: vs. IND (2/4/07)

#### Most Punt Returns, Both Teams, Game

- 9 (5 and 4) vs. LA Rams (1/12/86)
- 8 (5 and 3) vs. WAS (1/3/87)
  - (6 and 2) vs. NYG (1/5/86)
- 7 (4 and 3) vs. GB (1/23/11)

#### Fewest Punt Returns, Both Teams, Game

- 1 (1 and 0) at MIN (1/1/95)
- 2 (0 and 2) at SF (1/7/95)
  - (2 and 0) vs. DAL (12/29/91)
  - (1 and 1) vs. PHI (12/31/88)
- 3 (2 and 1) at NYG (1/13/91)
  - (2 and 1) vs. NO (1/6/91)

#### **PUNT RETURN YARDS GAINED**

#### Most Punt Return Yards, Game

- 38 vs. GB (1/23/11)
- 30 vs. SEA (1/16/11)
- 27 vs. WAS (1/3/87) vs. NYG (1/5/86)

### POSTSEASON TEAM - OFFENSE



Team Postseason Records inclusive of Super Bowl Era only

#### Fewest Punt Return Yards, Game

0 at SF (1/7/95)

vs. PHI (12/31/88)

at PHI (12/23/79)

1 vs. CAR (1/15/06)

at MIN (1/1/95) vs. SF (1/8/89)

### Most Punt Return Yards, Both Teams, Game

81 (12 and 69) at SF (1/6/85)

77 (12 and 65) vs. WAS (1/10/88)

51 (38 and 13) vs. GB (1/23/11)

(0 and 51) at PHI (12/23/79)

#### Fewest Punt Return Yards, Both Teams, Game

0 (1 and -1) vs. CAR (1/15/06)

1 (1 and 0) at MIN (1/1/95)

3 (0 and 3) vs. PHI (12/31/88)

#### **PUNT RETURN AVERAGE**

### Highest Punt Return Average (MIN. 2 returns), Game

15.0 (2 returns, 30 yds) vs. SEA (1/16/11)

12.0 (2 returns, 24 yds) vs. NO (1/21/07)

10.0 (2 returns, 20 yds) vs. NE (1/26/86)

#### Lowest Punt Return Average (MIN. 2 returns), Game

0.5 (2 returns, 1 yd) vs. CAR (1/15/06)

1.5 (2 returns, 3 vds) at NYG (1/13/91)

1.7 (3 returns, 5 yds) vs. SEA (1/14/07)

#### PUNT RETURN TOUCHDOWNS

## Most Punt Return Touchdowns, Game

1 vs. NYG (1/5/86)

### Most Punt Return Touchdowns, Both Teams, Game

1 (0 and 1) vs. WAS (1/10/88)

(1 and 0) vs. NYG (1/5/86)

### **KICKOFF RETURNS**

#### RETURNS

#### Most Kickoff Returns, Game

8 vs. PHI (1/19/02)

at DAL (12/26/77) 6 Last: vs. IND (2/4/07)

### Fewest Kickoff Returns, Game

1 Last: vs. NO (1/6/91)

3 Last: vs. SEA (1/16/11)

#### Most Kickoff Returns, Both Teams, Game

12 (8 and 4) vs. PHI (1/19/02)

11 (4 and 7) vs. NE (1/26/86)

10 Last: (6 and 4) vs. IND (2/4/07)

#### Fewest Kickoff Returns, Both Teams, Game

5 Last: (1 and 4) vs. WAS (1/10/88)

6 Last: vs. DAL (12/29/91)

#### KICKOFF RETURN YARDS

#### Most Kickoff Return Yards, Game

180 vs. PHI (1/19/02)

162 at DAL (12/26/77)

159 vs. WAS (1/3/87)

# Fewest Kickoff Return Yards, Game

21 vs. NYG (1/5/86)

22 vs. LA Rams (1/12/86)

24 vs. SEA (1/16/11)

### Most Kickoff Return Yards, Both Teams, Game

264 (180 and 84) vs. PHI (1/19/02)

239 (73 and 166) vs. SEA (1/14/07)

232 (132 and 100) vs. CAR (1/15/06) Fewest Kickoff Return Yards. Both Teams. Game

82 (67 and 15) at SF (1/6/85)

85 (29 and 56) vs. WAS (1/10/88)

93 (59 and 34) vs. DAL (12/29/91)

# KICKOFF RETURN AVERAGE

### Highest Kickoff Return Avg. (MIN. 2 returns), Game

26.5 (6 returns, 159 yds) vs. WAS (1/3/87)

24.7 (3 returns, 74 vds) at WAS (12/30/84)

23.0 (6 returns, 138 yds) vs. IND (2/4/07)

# Lowest Kickoff Return Avg. (MIN. 2 returns), Game

8.0 (3 returns, 24 yds) vs. SEA (1/16/11) 12.3 (4 returns, 49 yds) vs. NE (1/26/86)

13.0 (3 returns, 39 yds) vs. NO (1/21/07)

### **PENALTIES**

### **PENALTIES**

### Fewest Penalties, Game

1 vs. NO (1/21/07)

vs. PHI (1/19/02)

vs. PHI (12/31/88)

2 vs. NYG (1/5/86)

3 vs. SF (1/8/89)

### Most Penalties. Game

9 vs. GB (1/23/11)

8 vs. SEA (1/16/11)

7 vs. NO (1/6/91)

vs. NE (1/26/86)

at SF (1/6/85)

#### Fewest Penalties, Both Teams, Game

3 (3 and 0) vs. SF (1/8/89)

6 (4 and 2) vs. DAL (12/29/91)

(4 and 2) at NYG (1/13/91)

(2 and 4) vs. NYG (1/5/86)

7 Three times: Last: vs. PHI (1/19/02)

### CHICAGO BEARS POSTSEASON TEAM - OFFENSE

Team Postseason Records inclusive of Super Bowl Era only

#### Most Penalties, Both Teams, Game

- 17 (6 and 11) at MIN (1/1/95)
- 15 (9 and 6) vs. GB (1/23/11)
- 13 (4 and 9) vs. CAR (1/15/06)
  - (6 and 7) at WAS (12/30/84)

#### **PENALTY YARDS**

### Fewest Penalty Yards, Game

- 5 vs. N0 (1/21/07)
  - vs. PHI (1/19/02)
  - vs. PHI (12/31/88)
- 16 vs. DAL (12/29/91)
- 19 vs. CAR (1/15/06)

## Most Penalty Yards, Game

- 89 vs. GB (1/23/11)
- 71 vs. SEA (1/16/11)
- 57 vs. NO (1/6/91)

### Fewest Penalty Yards, Both Teams, Game

- 32 (16 and 16) vs. DAL (12/29/91)
- 35 (35 and 0) vs. SF (1/8/89)
- 45 (30 and 15) at NYG (1/13/91) (20 and 25) vs. NYG (1/5/86)

#### Most Penalty Yards. Both Teams. Game

- 129 (89 and 40) vs. GB (1/23/11)
- 115 (30 and 85) at MIN (1/1/95)
- 107 (42 and 65) vs. WAS (1/3/87)

### **FUMBLES**

### FUMBLES

#### Fewest Fumbles, Game

- 0 vs. CAR (1/15/06)
  - at NYG (1/13/91)
  - vs. NYG (1/5/86)
- 1 Eight times: Last: vs. GB (1/23/11)

### Most Fumbles, Game

- 4 vs. IND (2/4/07)
  - vs. SEA (1/14/07)
- 3 Four times; Last: vs. WAS (1/3/87)

#### Fewest Fumbles, Both Teams, Game

- 1 (1 and 0) vs. PHI (1/19/02)
  - (0 and 1) at NYG (1/13/91)
  - (1 and 0) vs. PHI (12/31/88)
- 2 (1 and 1) vs. WAS (1/10/88)
- (1 and 1) at SF (1/6/85)

#### Most Fumbles. Both Teams. Game

- 7 (3 and 4) vs. NE (1/26/86)
  - (3 and 4) vs. LA Rams (1/12/86)
- 6 (4 and 2) vs. IND (2/4/07)
- 5 Five times: Last: at SF (1/7/95)

#### LOST FUMBLES

### Fewest Lost Fumbles, Game

0 Nine times; Last: vs. GB (1/23/11)

#### Most Lost Fumbles. Game

- 3 vs. IND (2/4/07)
  - at DAL (12/26/77)
- 2 vs. WAS (1/3/87) vs. NE (1/26/86)
- 1 Ten times: Last: vs. SEA (1/14/07)

#### Fewest Lost Fumbles. Both Teams. Game

- 0 Five times; Last: vs. GB (1/23/11)
- 1 Eight times; Last: vs. SEA (1/14/07)

#### Most Lost Fumbles, Both Teams, Game

- 6 (2 and 4) vs. NE (1/26/86)
- 5 (3 and 2) vs. IND (2/4/07)
  - (3 and 2) at DAL (12/26/77)
- 3 Four times; Last: vs. NO (1/21/07)

# NAMING THE BEARS

George Halas originally named the team the Decatur Staleys after A.E. Staley, a starch manufacturer and enthusiastic sports fan who sponsored a semi-pro team and commissioned Halas to organize the new squad.

One year later, trying to match the profitability of Chicago's baseball franchises, Staley asked Halas if he would take the team off Staley's hands and move it to Chicago for \$5,000, while keeping the name Staleys for another year. With the help of legendary baseball pioneers Bill Veeck, Sr. and William Wrigley, Halas soon acquired a lease to play at Wrigley Field.

When Halas' obligation to Staley terminated in 1922, he considered re-naming the team the Chicago Cubs out of respect for Veeck and Wrigley who, according to Halas in his biography, "had been such a great help."

But, as Halas continued, "I noted football players are much bigger players than baseball players, so if baseball players are cubs, then football players must be bears!"

On January 28, 1922, the franchise was renamed the Chicago Bears.

The team colors have always been navy blue and orange after those of Halas' alma mater, the University of Illinois. Halas lettered in football, basketball and baseball for the Fighting Illini, and is honored as one of U of I's most distinguished alumni in the Illini Union in Urbana-Champaign.

### POSTSEASON TEAM - DEFENSE



## Team Postseason Records inclusive of Super Bowl Era only

### **SCORING**

### SCORING

#### Fewest Points Allowed, Game

- 0 (W) vs. LA Rams (1/12/86) (W) vs. NYG (1/5/86)
- 6 (W) vs. NO (1/6/91)
- 10 (W) vs. NE (1/26/86)

#### Most Points Allowed, Game

- 44 (L) at SF (1/7/95)
- 37 (L) at DAL (12/26/77)
- 33 (L) vs. PHI (1/19/02)

#### Fewest Touchdowns Allowed, Game

- 0 vs. NO (1/6/91)
  - vs. PHI (12/31/88)
  - vs. LA Rams (1/12/86)
  - vs. NYG (1/5/86)
- 1 vs. NE (1/26/86)

#### Most Touchdowns Allowed, Game

- 6 at SF (1/7/95)
- 4 at NYG (1/13/91)
  - vs. SF (1/8/89)
  - at DAL (12/26/77)
- 3 Last: vs. SEA (1/14/07)

### **TAKEAWAYS**

### **TOTAL TAKEAWAYS**

### Most Takeaways, Game

- 6 vs. NE (1/26/86)
- 4 vs. N0 (1/21/07)
  - at MIN (1/1/95)
- 3 Last: vs. IND (2/4/07)

### Fewest Takeaways, Game

- 0 vs. SEA (1/16/11)
  - vs. DAL (12/29/91)
- 1 Last: vs. SEA (1/14/07)

### INTERCEPTIONS

#### Most Passes Intercepted By, Game

- 3 vs. NO (1/6/91)
  - vs. PHI (12/31/88)
- 2 vs. GB (1/23/11)
  - at MIN (1/1/95)
  - vs. NE (1/26/86)
  - at SF (1/6/85)

### Fewest Passes Intercepted By, Game

- 0 vs. SEA (1/16/11)
  - at SF (1/7/95)
  - vs. DAL (12/29/91)
  - at NYG (1/13/91)
  - vs. SF (1/8/89)
  - vs. NYG (1/5/86)

#### **FUMBLE RECOVERIES**

### Most Opponent Fumbles Recovered, Game

- 4 vs. NE (1/26/86)
- 3 vs. N0 (1/21/07)
- 2 Six times; Last: vs. IND (2/4/07)

### FIRST DOWNS

### **TOTAL FIRST DOWNS**

#### Fewest First Downs Allowed, Game

- 9 vs. LA Rams (1/12/86)
- 10 vs. NYG (1/5/86)
- 11 vs. NO (1/6/91)

#### Most First Downs Allowed, Game

- 27 at SF (1/7/95)
- 25 at SF (1/6/85)
- 24 vs. IND (2/4/07)

### **RUSHING FIRST DOWNS**

# Fewest Rushing First Downs Allowed, Game

- 1 Four times; Last: vs. SEA (1/16/11)
- 2 vs. NO (1/6/91)
- 3 vs. N0 (1/21/07)
  - at MIN (1/1/95)

# Most Rushing First Downs Allowed, Game

- 16 at NYG (1/13/91)
- 13 at SF (1/7/95)
  - at DAL (12/26/77)
- 12 vs. IND (2/4/07)
  - vs. SEA (1/14/07)

### PASSING FIRST DOWNS

### Fewest Passing First Downs Allowed, Game

- 3 vs. LA Rams (1/12/86)
- 6 vs. SEA (1/14/07)
- 7 vs. DAL (12/29/91)

### Most Passing First Downs Allowed, Game

- 21 vs. PHI (12/31/88)
- 18 at MIN (1/1/95)
- 14 vs. SEA (1/16/11)
  - vs. CAR (1/15/06)
  - at SF (1/6/85)
  - at WAS (12/30/84)

### FIRST DOWNS BY PENALTY

### Fewest First Downs Allowed By Penalties, Game

0 Seven times: Last: vs. NO (1/21/07)

#### Most First Downs Allowed By Penalties, Game

- 3 vs. GB (1/23/11)
  - vs. SEA (1/16/11)
  - at SF (1/7/95) vs. WAS (1/3/87)
- 2 Six times; Last: vs. DAL (12/29/91)



### CHICAGO BEARS POSTSEASON TEAM - DEFENSE

Team Postseason Records inclusive of Super Bowl Era only

### **NET YARDS**

### **NET YARDS ALLOWED**

#### Fewest Net Yards Allowed, Game

123 vs. NE (1/26/86)

130 vs. LA Rams (1/12/86)

181 vs. NYG (1/5/86)

#### Most Net Yards Allowed, Game

434 vs. CAR (1/15/06)

430 vs. IND (2/4/07)

vs. PHI (12/31/88)

406 vs. SF (1/8/89)

### RUSHING

### RUSHING YARDS

#### Fewest Rushing Yards Allowed, Game

7 vs. NE (1/26/86)

32 vs. NYG (1/5/86)

34 vs. SEA (1/16/11)

Most Rushing Yards Allowed, Game 233 at DAL (12/26/77)

194 at NYG (1/13/91)

191 vs. IND (2/4/07)

### RUSHING TOUCHDOWNS

### Fewest Rushing Touchdowns Allowed, Game

0 10 times; Last: vs. SEA (1/16/11) Most Rushing Touchdowns Allowed, Game

5 at SF (1/7/95)

3 at DAL (12/26/77)

2 vs. GB (1/23/11)

vs. SEA (1/14/07)

at NYG (1/13/91)

at WAS (12/30/84)

### PASSING

#### PASSING ATTEMPTS

### Fewest Passing Attempts Allowed, Game

14 at DAL (12/26/77)

17 at NYG (1/13/91)

18 vs. DAL (12/29/91)

### Most Passing Attempts Allowed, Game

61 at MIN (1/1/95)

55 vs. PHI (12/31/88)

49 vs. N0 (1/21/07)

### COMPLETIONS

#### Fewest Completions Allowed, Game

8 at DAL (12/26/77)

9 vs. DAL (12/29/91)

10 at NYG (1/13/91)

vs. LA Rams (1/12/86)

### Most Completions Allowed, Game

33 at MIN (1/1/95)

27 vs. NO (1/21/07)

vs. PHI (12/31/88)

26 vs. SEA (1/16/11)

vs. PHI (1/19/02)

#### **GROSS PASSING YARDS**

### Fewest Gross Passing Yards Allowed, Game

66 vs. LA Rams (1/12/86)

112 at NYG (1/13/91)

134 at DAL (12/26/77)

### Most Gross Passing Yards Allowed, Game

407 vs. PHI (12/31/88)

354 vs. N0 (1/21/07)

351 at MIN (1/1/95)

### **NET PASSING YARDS**

#### Fewest Net Passing Yards Allowed, Game

44 vs. LA Rams (1/12/86)

94 at NYG (1/13/91)

116 vs. NE (1/26/86)

### Most Net Passing Yards Allowed, Game

378 vs. PHI (12/31/88)

340 at MIN (1/1/95)

319 vs. NO (1/21/07)

#### PASSING TOUCHDOWNS

#### Fewest Passing Touchdowns Allowed, Game

0 Six times: Last: vs. GB (1/23/11)

### Most Passing Touchdowns Allowed, Game

3 vs. SEA (1/16/11)

vs. CAR (1/15/06)

vs. SF (1/8/89)

at PHI (12/23/79)

2 Five times; Last: vs. NO (1/21/07)

### SACKS

#### SACKS OF OPPOSING OUARTERBACK

### Most Sacks of Opposing QB, Game

7 vs. NE (1/26/86)

at WAS (12/30/84)

6 vs. NYG (1/5/86)

## 4 vs. PHI (12/31/88) Fewest Sacks of Opposing QB, Game

0 vs. DAL (12/29/91)

1 Five times; Last: vs. GB (1/23/11)

2 Seven times: Last: vs. PHI (1/19/02)



# CAREER COACHING RECORDS

			Overall	Regular	Post-season
		Years	W-L-T (Pct.)	W-L-T	W-L
1.	George Halas	1920-29; 33-42;	324-151-31 (.682)	318-148-31	6-3
		46-55; 58-67			
2.	Mike Ditka	1982-92	112-68-0 (.622)	106-62-0	6-6
3.	Lovie Smith	2004-12	84-66-0 (.560)	81-63-0	3-3
4.	Dave Wannstedt	1993-98	41-57-0 (.418)	40-56-0	1-1
5.	Dick Jauron	1999-2003	35-46-0 (.432)	35-45-0	0-1
6.	Neill Armstrong	1978-81	30-35-0 (.462)	30-34-0	0-1
7.	Ralph Jones	1930-32	24-10-7 (.706)	24-10-7	None
8.	Heartley "Hunk" Anderson/	1942-45	24-12-2 (.667)	23-11-2	1-1
	Luke Johnsos (co-coaches)				
9.	Jack Pardee	1975-77	20-23-0 (.465)	20-22-0	0-1
10.	Jim Dooley	1968-71	20-36-0 (.357)	20-36-0	None
11.	John "Paddy" Driscoll	1956-57	14-10-1 (.583)	14-9-1	0-1
12.	Abe Gibron	1972-74	11-30-1 (.274)	11-30-1	None
13.	Marc Trestman	2013	8-8 (.500)	8-8-0	None
	TOTALS	1920-2013	747-552-42 (.573)	730-534-42	17-18

# CAREER SCORING

		Years	Ru	Rec	Ret	PAT	FG	2-Pts	Pts
1.	Kevin Butler (k)	1985-95	0	0	0	387/397	243/333	0	1,116
2.	Robbie Gould (k)	2005-13	0	0	0	323/325	234/272	0	1,025
3.	Walter Payton (hb)	1975-87	110	15	0	0	0	0	750
4.	Bob Thomas (k)	1975-84	0	0	0	245/268	128/205	0	629
5.	George Blanda (k-qb)	1949-58	5	0	0	247/250	88/201	0	541
6.	Paul Edinger (k)	2000-04	0	0	0	133/133	110/146	0	463
7.	Mac Percival (k)	1967-73	0	0	0	159/162	99/182	0	456
8.	Neal Anderson (rb)	1986-93	51	20	0	0	0	0	426
9.	Roger Leclerc (k)	1960-66	0	0	0	152/158	75/146	0	377
10.	Jack Manders (fb-lb-hb-db-k)	1933-40	11	6	2	135/*	40/*	0	369
11.	Rick Casares (fb)	1955-64	49	10	0	0	0	0	354
12.	Gale Sayers (rb)	1965-71	39	9	8	0	0	0	336
13.	Ken Kavanaugh (e)	1940-41; 45-50	0	50	2	1/1	0	0	313
14.	Matt Forté	2008-13	35	12	0	0	0	3	288
15.	Johnny Lujack (qb-k)	1948-51	21	0	0	130/136	4/9	0	268
16.	Jeff Jaeger (k)	1996-99	0	0	0	77/78	63/83	0	266
17.	Joey Sternaman (qb-k)	1922-25; 1927-30	21	4	0	56/*	13/*	0	251
18.	Harlon Hill (e)	1954-61	0	40	0	0	0	0	240
19.	George McAfee (hb-db)	1940-41; 45-50	22	11	6	0	0	0	234
20.	Ray "Scooter" McLean (hb-db-	k) 1940-47	6	21	3	45/54	0/1	0	225

<sup>\*</sup> figures not available

## CAREER INTERCEPTIONS

		Years	Int	Yards	Avg	TD	
1.	Gary Fencik (s)	1976-87	38	483	12.7	1	
2.	Richie Petitbon (s)	1959-68	37	643	17.4	3	
3.	Charles Tillman (cb)	2003-13	36	675	18.8	8	
4.	Donnell Woolford (cb)	1989-96	32	212	6.6	1	
5.	Bennie McRae (cb)	1962-70	27	485	18.0	4	
6.	Dave Whitsell (cb)	1961-66	26	397	15.3	2	
7.	George McAfee (db)	1940-41; 45-50	25	350	14.0	1	
8.	JC Caroline (db)	1956-65	24	405	16.9	2	
	Doug Buffone (lb)	1966-79	24	211	8.8	0	
10.	Roosevelt Taylor (s)	1961-69	23	414	18.0	3	
11.	Brian Urlacher (lb)	2000-12	22	324	14.7	2	
	Dick Butkus (lb)	1965-73	22	166	7.5	0	
	Allan Ellis (cb)	1973-77; 79-80	22	185	8.4	1	



## CHICAGO BEARS CAREER LEADERS

## CAREER RUSHING

		Years	Att	Yards	Avg	TD
1.	Walter Payton	1975-87	3,838	16,726	4.4	110
2.	Matt Forté	2008-13	1,551	6,666	4.3	35
3.	Neal Anderson	1986-93	1,515	6,166	4.1	51
4.	Rick Casares (fb)	1955-64	1,386	5,657	4.1	49
5.	Gale Sayers	1965-71	991	4,956	5.0	39
6.	Thomas Jones	2004-06	850	3,493	4.1	22
7.	Anthony Thomas	2001-04	858	3,332	3.9	21
8.	Roland Harper (fb)	1975-78; 80-82	757	3,044	4.0	15
9.	Willie Galimore	1957-63	670	2,985	4.5	26
10.	Matt Suhey (fb)	1980-89	829	2,946	3.6	20
11.	Ronnie Bull (hb/fb)	1962-70	787	2,871	3.7	9
12.	Bronko Nagurski (fb)	1930-37; 43	633	2,778	4.4	18
13.	Bobby Douglass (qb)	1969-75	373	2,470	6.6	20
14.	Ray Nolting	1936-43	508	2,285	4.5	16
15.	Raymont Harris	1994-97	592	2,245	3.8	15
16.	George Gulyanics	1947-52	609	2,081	4.1	19
17.	Brad Muster (fb)	1988-92	455	2,014	4.4	20
18.	James Allen	1998-2001	515	1,978	3.8	4
19.	Gary Famiglietti	1938-45	505	1,927	3.8	20
20.	Beattie Feathers	1934-37	320	1,846	5.8	14
21.	Bill Osmanski (fb)	1939-43; 46-47	368	1,753	4.8	20
22.	George McAfee	1940-41; 45-50	341	1,685	4.9	22
23.	Rashaan Salaam	1995-97	470	1,682	3.6	13
24.	Jim Harbaugh (qb)	1987-93	296	1,609	5.4	15
25.	Cedric Benson	2005-07	420	1,593	3.8	10

## CAREER PASSING

(400	O+ Attempts)	Years	Att	Cmp	Cmp%	Yards	Y/Att	TD	TD%	Int	Int%	Rating
1.	Jay Cutler	2009-13	2,090	1,258	60.2	14,913	7.14	101	4.8	75	3.6	83.1
2.	Erik Kramer	1994-98	1,557	913	58.6	10,582	6.80	63	4.0	45	2.9	80.7
3.	Jim McMahon	1982-88	1,513	874	57.8	11,203	7.37	67	4.4	56	3.7	80.4
4.	Jim Miller	1999-2002	965	565	58.5	5,867	6.08	34	3.5	26	2.7	76.7
5.	Shane Matthews	1993-96; 99-01	599	366	61.1	3,461	5.78	19	3.2	18	3.0	75.1
6.	Sid Luckman	1939-50	1,744	904	51.8	14,686	8.42	137	7.9	132	7.6	75.0
7.	Jim Harbaugh	1987-93	1,759	1,023	58.1	11,567	6.58	50	2.8	56	3.2	74.2
8.	Bill Wade	1961-66	1,407	767	54.5	9,958	7.08	68	4.8	66	4.7	73.4
9.	Rudy Bukich	1958-59; 62-68	878	474	54.0	6,254	7.12	46	5.2	45	5.1	72.8
10.	Kyle Orton	2005-08	913	505	55.3	5,319	5.83	30	3.3	27	3.1	71.1
11.	Rex Grossman	2003-08	962	521	54.2	6,164	6.41	33	3.4	35	3.6	70.1
12.	Cade McNown	1999-2000	515	281	54.6	3,111	6.04	16	3.1	19	3.7	67.7
13.	Johnny Lujack	1948-51	808	404	50.0	6,295	7.79	41	5.1	54	6.7	65.3
14.	Mike Tomczak	1985-90	915	454	49.6	6,247	6.83	33	3.6	47	5.1	62.5
	Ed Brown	1954-61	1246	607	48.7	9 698	7 78	63	5.1	88	71	62.5

## CAREER SACKS (since 1982)

		Years	Sacks	
1.	Richard Dent	1983-93; 95	124.5	
2.	Steve McMichael	1982-93	92.5	
3.	Dan Hampton	1982-90	57.0	
4.	Alex Brown	2002-09	43.5	
5.	Trace Armstrong	1989-94	42.0	
	Adewale Ogunleye	2004-09	42.0	

## **CAREER FIELD GOALS**

		Years	FG	FGA	Pct.	
1.	Kevin Butler	1985-95	243	333	72.9	
2.	Robbie Gould	2005-13	234	272	86.0	
3.	Bob Thomas	1975-84	128	205	62.4	
4.	Paul Edinger	2000-04	110	146	75.3	
5.	Mac Percival	1967-73	99	182	54.4	

## CAREER LEADERS



# CAREER RECEIVING

_ \	"	١R	D	S	_
-----	---	----	---	---	---

		Years	Yards	Receptions	Avg	TD
1.	Johnny Morris (wr)	1958-67	5,059	356	14.2	31
2.	Harlon Hill (wr)	1954-61	4,616	226	20.4	40
3.	Walter Payton (rb)	1975-87	4,538	492	9.2	15
4.	Mike Ditka (te)	1961-66	4,503	316	14.3	34
5.	Curtis Conway (wr)	1993-99	4,498	329	13.7	31
6.	Marty Booker (wr)	1999-2003; 08	3,895	329	11.8	25
7.	Willie Gault (wr)	1983-87	3,650	184	19.8	27
8.	Ken Kavanaugh (e)	1940-41; 45-50	3,626	162	22.4	50
9.	Dick Gordon (wr)	1965-71	3,550	238	14.9	35
10.	James Scott (wr)	1976-80; 82	3,202	177	18.1	20
11.	Jim Dooley (wr)	1952-54; 56-57; 59-62	3,172	211	15.0	16
12.	Jim Keane (e)	1946-51	3,031	206	14.7	23
13.	Wendell Davis (wr)	1988-93	3,000	207	14.5	14
14.	Matt Forté (rb)	2008-13	2,919	341	8.6	12
15.	Dennis McKinnon (wr)	1983-85; 87-89	2,840	180	15.8	21
16.	Bobby Engram (wr)	1996-2000	2,831	246	11.5	17
17.	Bill McColl (e)	1952-59	2,815	201	14.0	25
18.	Devin Hester (wr)	2006-13	2,807	217	12.9	14
19.	Brandon Marshall (wr)	2012-13	2,803	218	12.9	23
20.	Neal Anderson (rb)	1986-93	2,763	302	9.1	20
21.	Emery Moorehead (te)	1981-88	2,730	200	13.7	14
22.	Marcus Robinson (wr)	1998-2002	2,695	187	14.4	20
23.	Desmond Clark (te)	2003-10	2,639	242	10.9	18
24.	Earl Bennett (wr)	2008-13	2,277	185	12.3	12
25.	Jeff Graham (wr)	1994-95	2,245	150	14.9	8

## - RECEPTIONS -

		Years	Catches	Yards	Avg	TD
1.	Walter Payton (rb)	1975-87	492	4,538	9.2	15
2.	Johnny Morris (wr)	1958-67	356	5,059	14.2	31
3.	Matt Forté (rb)	2008-13	341	2,919	8.6	12
4.	Marty Booker (wr)	1999-2003; 08	329	3,895	11.8	25
	Curtis Conway (wr)	1993-99	329	4,498	13.7	31
6.	Mike Ditka (te)	1961-66	316	4,503	14.3	34
7.	Neal Anderson (rb)	1986-93	302	2,763	9.1	20
8.	Matt Suhey (fb)	1980-89	259	2,109	8.1	5
9.	Bobby Engram (wr)	1996-2000	246	2,831	11.5	17
10.	Desmond Clark (te)	2003-10	242	2,639	10.9	18
11.	Dick Gordon (wr)	1965-71	238	3,550	14.9	35
12.	Harlon Hill (wr)	1954-61	226	4,616	20.4	40
13.	Brandon Marshall (wr)	2012-13	218	2,803	12.9	23
14.	Devin Hester (wr)	2006-13	217	2,807	12.9	14
15.	Jim Dooley (wr)	1952-54; 56-57; 59-62	211	3,172	15.0	16
16.	Wendell Davis (wr)	1988-93	207	3,000	14.5	14
17.	Jim Keane (e)	1946-51	206	3,031	14.7	23
18.	Bill McColl (e)	1952-59	201	2,815	14.0	25
19.	Emery Moorehead (te)	1981-88	200	2,730	13.7	14
20.	Greg Olsen (te)	2007-10	194	1,981	10.2	20
21.	Marcus Robinson (wr)	1998-2002	187	2,695	14.4	20
22.	Earl Bennett (wr)	2008-13	185	2,277	12.3	11
23.	Willie Gault (wr)	1983-87	184	3,650	19.8	27
24.	Rick Casares (fb)	1955-64	182	1,538	8.5	10
25.	Dennis McKinnon (wr)	1983-85; 87-89	180	2,840	15.8	21



## CHICAGO BEARS CAREER LEADERS

## CAREER KICKOFF RETURNS

(25+ F	Returns)	Years	Returns	Yards	Avg	TD
1.	Devin Hester	2006-13	222	5,504	24.8	5
2.	Glyn Milburn	1998-2001	192	4,596	23.9	2
3.	Dennis Gentry	1982-92	192	4,353	22.7	3
4.	Jerry Azumah	1999-2005	119	2,885	24.2	2
5.	Gale Sayers	1965-71	91	2,781	30.6	6
6.	Danieal Manning	2006-10	101	2,711	26.8	1
7.	Cecil Turner	1968-73	108	2,616	24.2	4
8.	Ron Smith	1965; 70-72	85	2,263	26.6	1
9.	Brian Baschnagel	1976-84	89	2,104	23.6	0
10.	Nate Lewis	1994-95	77	1,778	23.1	0
11.	Charlie Bivins	1960-66	62	1,531	24.7	0
12.	Johnny Knox	2009-12	55	1,506	27.4	1
13.	Thomas Sanders	1985-89	79	1,497	18.9	1
14.	Ahmad Merritt	2001-03	65	1,434	22.1	0
15.	Rashied Davis	2005-10	70	1,366	19.5	0

## CAREER PUNT RETURNS

(25+ Returns)	Years	Returns	Yards	Avg	TD
Devin Hester	2006-13	264	3,241	12.3	*13
<ol><li>George McAfee</li></ol>	1940-41; 45-50	112	1,431	*12.8	2
<ol><li>Dennis McKinnon</li></ol>	1983-85; 87-89	127	1,171	9.2	3
4. Jeff Fisher	1981-84	123	1,137	9.2	1
5. R.W. McQuarters	2000-04	93	983	10.6	2
6. Glyn Milburn	1998-2001	94	970	10.3	1
7. Johnny Morris	1958-67	104	893	8.6	1
8. Steve Schubert	1975-79	103	866	8.4	3
<ol><li>Virgil Livers</li></ol>	1975-79	86	738	8.6	0
<ol><li>Johnny Bailey</li></ol>	1990-91	72	680	9.4	1
11. J.R. Boone	1948-51	56	635	11.3	0
12. Ray "Scooter" McLean	1940-47	42	622	14.8	3
13. Leon Johnson	2001-02	56	543	9.7	0
14. Ron Smith	1965; 1970-72	86	485	5.6	0
15. Lew Barnes	1986	59	482	8.5	0
* NFL Record					

## **CAREER PUNTING**

75+ P	unts)	Years	Punts	Yards	Gross Avg
1.	George Gulyanics	1947-52	113	5,032	44.5
2.	Adam Podlesh	2011-13	238	10,065	42.3
3.	Todd Sauerbrun	1995-99	328	13,849	42.2
4.	Bobby Joe Green	1962-73	833	35,057	42.1
5.	Brad Maynard	2001-10	878	36,781	41.9
6.	Fred "Curley" Morrison	1950-53	243	10,170	41.9
7.	Bryan Wagner	1987-88	115	4,743	41.2
8.	Maury Buford	1985-86; 89-91	354	14,491	40.9
9.	Ed Brown	1954-61	343	13,912	40.6
10.	Dave Finzer	1984	83	3,328	40.1

# CHICAGO BEARS HISTORY



## **IN MEMORIAM**

Joe Abbey 1925-2014

James Canady 1926-2013

Rick Casares 1931-2013

Frank Dempsey 1925-2013

Allan Ellis 1951-2013

Dick Evey 1941-2013

Tom Forrest 1952-2014

John Kreamcheck 1926-2014
James Lesane 1930-2013
Frank Maznicki 1920-2013
Tom O'Connell 1930-2014
Ron Smith 1943-2013
Wilford White 1928-2013

#### CHICAGO BEARS HISTORICAL HIGHLIGHTS

#### 1920s

- 9/17/20-George Halas, representing the Decatur Staleys, meets with representatives of 11 other clubs at Ralph Hav's Hupmobile showroom in Canton, Ohio, forming the American Professional Football Association - which later became the NFL. Membership is set at \$100.
- 1920-The Staleys shut out 10 of 13 foes, losing only to the Chicago Cardinals (7-6 at Normal Park), and post a 10-1-2 record. Each player is paid \$1,900 for the season.
- 1921-A. E. Staley gives Halas the club with \$5,000 to keep the Staleys name for the year. Decatur Staleys become Chicago Staleys, play in Cubs Park (re-named Wrigley Field in 1926), and win the APFA title with 9-1-1 record. Halas makes Dutch Sternaman his partner.
- 1/28/22-Franchise renamed Chicago Bears.
- 11/27/22-First Chicago player deal: Bears buy tackle Ed Healey's contract from the Rock Island Independents for \$100-twice the going rate for a franchise that season.
- 11/22/25-Harold "Red" Grange signs with Bears and pro football leaves its cradle. His agent, C.C. (Cash & Carry) Pyle, negotiates a \$100,000 deal with the Bears, Halas takes the Bears and Grange on a coast-to-coast tour that sees the club play 19 games from Nov. 26 through Jan. 31 interrupted only by a two-week rest. The Bears post a 13-5-1 record on the trip.
- 11/26/25-Grange's first game-36,000 see Bears and Cardinals tie 0-0 in Cubs Park. Grange held to 36 yards.
- 1/16/26-Grange gets two TDs as the Bears impress 70,000 in the LA Coliseum beating the LA Tigers 17-7.
- 3/1/26-Bears open offices at 111 W. Washington in Chicago.

#### 1930s

- 1930-After a 4-9-2 1929 season, George Halas replaces himself as head coach with Ralph Jones. Jones posts a 24-10-7 record during his three seasons.
- 12/15/30-Bears and Cardinals play football's first indoor game on an 80-yard field in Chicago Stadium. The exhibition aids unemployment; Bears win 9-7 before 10 000 fans
- 11/15/31-New Yorkers (including Gov. Alfred E. Smith and Mayor Jimmy Walker) in field boxes at \$100 a seat watch Bears top Giants at Polo Grounds 12-6.
- 12/18/32-Bronko Nagurski hits Red Grange with a two-yard TD pass and the Bears top the Portsmouth Spartans 9-0 for the NFL championship. The game was played before 11,198, indoors at Chicago Stadium on an 80-yard field.
- 1932-Franchise loses \$18,000, prompting Dutch Sternaman to unload his half of the Bears to George Halas.
- 1933-George Halas returns as head coach and takes club out of town for training camp for the first time. University of Notre Dame is the host.

- 11/5/33-Boston Redskins beat Bears, 10-0, ending Chicago's 16-game unbeaten string.
- 12/17/33-Bears use rookie Jack Manders' accurate kicking for 11 points and defeat the Giants 23-21 in the NFL's first championship game.
- 1934-Halas University, the Bears alumni association. begins. Annually, Bear veterans return during season for Homecoming Weekend.
- 1934-Bears hold training camp at Lane Tech High in Chicago.
- 8/31/34-A classic is born as 79,432 watch the NFL champion Bears held to a scoreless tie by the first College All-Star team in a game sponsored by Chicago Tribune Charities at Soldier Field.
- 12/2/34-Rookie Beattie Feathers becomes first pro to rush for 1,000 yards in a season (1,004), leading the NFL.
- 12/9/34-Undefeated Bears slip before Giants in NFL title tilt at Polo Grounds 30-13 before 35,059. With Chicago leading 10-3 at the half, NY dons basketball sneakers and scores 27 points.
- 1935-Training camp is conducted at St. John's Military Academy in Delafield, Wisconsin.
- 1936-Bears make Joe Stydahar, a tackle from West Virginia, their first draft pick ever.
- 12/12/37-Bears win Western Division title but lose NFL Championship 28-21 to Redskins at Wrigley Field. Sammy Baugh hits 18 of 33 for 335 yards and three TDs. Jack Manders scores 15 of the Bears points. A Chicago player's share is \$127.78.
- 7/25/39-Future Hall of Famer Sid signs his first contract after being selected by the Bears with the second pick of the 1939 NFL draft.

- 12/8/40-Ten Bears tally TDs as Chicago rips Washington 73-0 for the NFL title before 36,034 in D.C. The rout signals the beginning of pro football's modern era with the formal unveiling of the T-formation. Each player receives \$873.
- 1941-Bear Down, Chicago Bears, the Bears new fight song, is published.
- 12/14/41-Bears and Packers agree their playoff game should be played to a "sudden death" finish in event of tie. NFL adopts plan 1/24/42.
- 12/21/41-Bears throttle the New York Giants 37-9 for the NFL Championship.
- 1942-George Halas departs in October after five games for the US Navy. The Bears win their remaining six games to finish the season 11-0 and advance to the title game but lose to Washington, 14-6.

#### HISTORICAL HIGHLIGHTS



- 1943-Hunk Anderson and Luke Johnsos co-coach the wartime Bears for the next three seasons, compiling a 15-11-2 record
- 11/14/43-Sid Luckman becomes the first pro to pass for 400+ yards in a game, scorching the Giants for 433 yards and seven TDs.
- 12/26/43-The Bears blast Washington 41-21 in Wrigley Field for the NFL title before 34,320 fans. Sid Luckman throws five TD passes (2 each to Harry Clark and Dante Magnani). Bronko Nagurski scores his last Bear TD, a 3-vard run.
- 12/15/46-With George Halas around for the full season, the Bears whip the Giants 24-14 before a record NFL title crowd of 58,346 in the Polo Grounds. After opening with a 21-yard TD pass to Ken Kavanaugh, Sid Luckman gets the winning score on a 19-yard bootleg.
- 12/19/47-Bears make the first trade for a draft choice, then select OB Bobby Lavne in the 1948 draft.
- 12/11/49-Johnny Lujack sets NFL passing record with 468 yards against the Cardinals.

#### 1950s

- 12/17/50-Bears and Rams tie for Western Division title with 9-3 marks but Rams trip Bears in LA 24-14 to break the tie.
- 1956-Halas leaves coaching for a third time. Paddy Driscoll gets the position.
- 12/30/56-Giants, with their sneakers again, trounce Chicago 47-7 before 56.836 in Yankee Stadium for NFL title.
- 11/2/58-Bears and Rams establish NFL attendance record drawing 90,833 paid (100,470 actual) in the LA Coliseum. Rams win 41-35.

#### 1960s

- 10/22/61-Bears destroy the scorching 49er shotgun formation 31-0 with Bill George playing middle guard and the defensive line stunting.
- 12/29/63-Bears intercept five YA Tittle passes and capture NFL title from Giants 14-10 in Wrigley Field before 45,801 and closed-circuit TV. QB Bill Wade gets both TDs on twoand one-yard runs. Each Bear earns \$5,899.
- 1964-Flanker Johnny Morris establishes NFL record of 93
- 11/28/64-Bears set standard for draft by selecting LB Dick Butkus and RB Gale Sayers in first round.
- 1965-Rookie Sayers bursts into pro football with a NFLrecord 22 TDs.
- 12/12/65-Gale Sayers scores six TDs against 49ers.
- 1966-Gale Sayers sets NFL combined yards record with 2.440.

5/27/68-The all-time winningest coach in football history. George Halas, retires from coaching after 40 seasons with 324 wins, 151 defeats, 31 ties,

- 3/19/70-George Halas elected president of the National Football Conference as NFL-AFL merge.
- 6/16/70-Bear running back Brian Piccolo dies of cancer. Club establishes Piccolo Fund, raising over \$9 million for cancer research to date.
- 12/13/70-Bears say goodbye to Wrigley Field by trouncing Green Bay 35-17. They will make Soldier Field their
- 9/19/71-The Bears open at Soldier Field by defeating the Pittsburgh Steelers, 17-15.
- 9/12/74-Jim Finks joins Bears as Vice President and General Manager after serving as Vikings' GM and NFL Management Council Advisor.
- 12/17/74-After three seasons and a record of 11-30-1, Abe Gibron departs as head coach.
- 12/31/74-Former NFL star LB Jack Pardee is named Bears head coach, the first non-Bear to hold the job.
- 7/12/75-Bears open training camp at Lake Forest College after 31 seasons in Rensselaer, Indiana.
- 11/20/77-En route to leading the NFL in rushing with a Bear record 1,852 yards on the season, Walter Payton dashes through the Vikings for a then-NFL record 275 yards. Bears win 10-7 at Soldier Field.
- 12/18/77-A 28-yard FG by Bob Thomas with :09 left in overtime gives Bears a 12-9 win over the Giants, a 9-5 record, a six-game win streak, and their first playoff spot in 14 years.
- 12/26/77-Bears finish season with 37-7 playoff loss at Dallas, but set 28 team records and play before a home record 401.513 fans in seven Soldier Field dates.
- 1/19/78-With a three-year record of 20-22, Jack Pardee resigns to seek Redskins coaching job.
- 2/16/78-Neill Armstrong, Minnesota Vikings defensive coordinator, becomes head coach.
- 9/3/79-Bears occupy \$1.6 million new headquarters named Halas Hall on Lake Forest College campus.
- 12/16/79-Massive heart attack claims George (Mugs) Halas at 54. Bears rout St. Louis 42-6 and Dallas tips Washington 35-34. The combination sends 10-6 Bears to the playoffs.
- 12/23/79-After leading 17-10, Bears drop the Wild Card game at Philadelphia, 27-17.

#### CHICAGO BEARS HISTORICAL HIGHLIGHTS

#### 1980s

- 10/6/80-Payton gains 133 rushing and 14 receiving to raise lifetime combined vardage to 9.492 - breaking Savers' club record. Bears beat Tampa 23-0 at Soldier Field.
- 11/27/80-David Williams returns overtime kickoff on Thanksgiving Day at Detroit 95 yards for TD in thenfastest OT in NFL history (21 seconds).
- 12/7/80-Bears whip Packers 61-7 at Soldier Field, equaling club record for points and setting records for first downs (33) and completion percentage (83.3%, 20 of 24). Vince Evans throws for 316 yards-most by a Bear in 10 years.
- 1/4/82-After four seasons and a 30-35 record, Neill Armstrong departs as head coach.
- 1/20/82-Mike Ditka, assistant offensive coach of the Dallas Cowboys, becomes head coach.
- 8/24/83-Jim Finks resigns as General Manager after nine seasons. George Halas names Jerry Vainisi as the club's General Manager.
- 10/31/83-Bears' founder and owner, George Halas, dies at the age of 88.
- 11/11/83-Michael B. McCaskey becomes the third president in franchise history.
- 2/19/84-Rudy Custer, business manager for 38 years, announces his retirement.
- 10/7/84-Walter Payton breaks Jim Brown's career rushing record with a third quarter six-yard run against New Orleans at Soldier Field. He finishes the day with 32 carries for 154 yards.
- 11/25/84-Bears defeat Vikings 34-3 in Minneapolis to clinch first Central Division crown.
- 12/30/84-Visiting Bears beat Redskins 23-19 for first playoff win since 1963, advancing to team's first NFC Championship before losing 23-0 to eventual champion 49ers.
- 1985-Bears win first 12 games of season en route to posting 15-1 regular season mark, equalling the most regular season wins by a team in NFL history. Chicago claims second straight NFC Central title as club-record nine players are selected to Pro Bowl.
- 1/5/86-Bears host first playoff game since 1963 and shut out New York Giants, 21-0.
- 1/12/86-Bears blank Los Angeles Rams, 24-0, in NFC Championship game at Soldier Field and advance to Super Bowl XX.
- 1/26/86-Chicago sets seven Super Bowl records in first appearance including most points (46) and largest margin of victory (36) in 46-10 rout of the New England Patriots. The game was witnessed by record-setting number of viewers via television worldwide. The next day the team was greeted by an estimated 500,000 people in a ticker-tape parade in downtown Chicago.

- 1986-Bears capture third straight NFC Central title with 14-2 mark; defense allows NFL record-low 187 points. Bears lose divisional playoff game to Redskins, 27-13.
- 12/20/87-Walter Payton plays final regular season game at Soldier Field (rushes for 79 yards and 2 TDs). "Walter Payton Day" is celebrated prior to game as club president Michael McCaskey retires jersey number 34.
- 1987-Bears win fourth consecutive division title with 11-4 mark in strike-interrupted season. Team posts fourstraight winning seasons, a feat last accomplished by Bears from 1946-51. Redskins come back from 14-0 deficit to beat Bears 21-17 in playoffs.
- 1988-Bears post 12-4 record (tied for best in NFL) and advance to NFC Championship game before losing to eventual Super Bowl Champion San Francisco. Bears finish five-year period (1984-88) with 62 wins - most by any NFL team ever in such a span at that time.
- 12/31/88-Playoff Game VS. the Philadelphia Eagles at Soldier Field, Chicago, IL. On this 29-degree day in December the Bears rolled to a 20-12 playoff victory over the Eagles in what came to be known as the "Fog Bowl."
- 12/3/89-Kevin Butler connects on his 24th straight field goal to set an NFL record for consecutive field goals made.
- 12/24/89-Richard Dent sacks line Montana and becomes the Bears' all-time sack leader with 82, surpassing Jim Osborne.

- 6/6/90-Andy McKenna and Patrick G. Ryan, two Chicago businessmen, purchase approximately 20% (total) of the Bears from the McCaskeys.
- 1990-Bears regain NFC Central title with 11-5 mark, and beat the Saints 16-6 in First Round playoff game before falling to eventual Super Bowl Champion NY Giants, 31-3, in Dan Hampton's final game.
- 12/8/91-Mike Ditka wins his 100th regular season game as the Bears' head coach with a 27-13 victory over the Green Bay Packers at Soldier Field.
- 1991-Chicago finishes 11-5 and earns a Wild Card berth in the playoffs. The Bears are upset in the First Round by the Dallas Cowbovs, 17-13, at Soldier Field.
- 10/4/92-Kevin Butler becomes the Bears all-time leading scorer with a 50-yard FG. He surpasses Walter Payton's 750 points.
- 12/13/92-In Mike Singletary's final home game, the Bears upset AFC Central champion Pittsburgh Steelers, 30-6.
- 1/19/93-Dave Wannstedt is hired as the 11th head coach in club history.
- 10/3/93-The Bears play their 1,000th game in franchise history, shutting out the Atlanta Falcons in Soldier Field, 6-0.

#### HISTORICAL HIGHLIGHTS



- 10/31/94-Dick Butkus' and Gale Sayers' jersey numbers (51 and 40) retired at halftime before a Monday night national audience.
- 12/24/94-Kevin Butler becomes the first Bear to surpass the 1,000 point mark with his first quarter FG vs. New
- 1/1/95-9-7 Bears earn a Wild Card berth and upset the Vikings with a 35-18 playoff win at Minnesota.
- 5/12/95-Michael McCaskey announces plans for a new \$20 million state-of-the-art headquarters at the groundbreaking ceremony in Lake Forest.
- 3/3/97-Bears move into Halas Hall at Conway Park, the team's 38-acre headquarters. All team operations are under one roof in Lake Forest, four miles west of the original Halas Hall.
- 11/23/97-The Bears defeat the Tampa Bay Buccaneers 13-7 for the 600th win in team history. Chicago becomes the first NFL franchise to reach the 600-win plateau.
- 12/28/98-Dave Wannstedt's coaching tenure ends after six seasons and a 41-57 record
- 1/24/99-Dick Jauron is hired as the 12th head coach in club history
- 2/4/99-Ted Phillips is named the fourth President and CEO in team history while Michael McCaskey becomes the third chairman of the board.
- 11/1/99-Hall of Fame running back Walter Payton dies at the age of 45. The Bears name the Halas Hall indoor facility in his honor the following off-season.
- 11/7/99-"Walter Payton Game" Bears block the Packers' game-winning field goal attempt in the first game following the death of Walter Payton.

- 6/12/01-Jerry Angelo named first Bears general manager since the 1986 season.
- 2001-Bears win NFC Central title in the final year of the division's existence. The Bears, Packers, Lions and Vikings move into the NFC North at the start of the 2002 season, with the addition of the League's 32nd team, the Houston Texans.
- 11/4/01-Mike Brown scores his second gamewinning touchdown in as many games Chicago wins back-to-back overtime games in miraculous fashion.
- 1/19/02-The Bears finish the 2001 season with a 13-3 mark and reach the playoffs for the first time since 1994, falling to Philadelphia 31-19 in the final game at 'old' Soldier Field.
- 8/3/02-Bears DE Dan Hampton becomes the 26th Chicago Bear enshrined in the Pro Football Hall of Fame.

- 2002-The Bears opened a new training camp home for the first time in 18 years, moving from Platteville, Wis., to Olivet Nazarene University in Bourbonnais, III. The Bears play each of their home games at Memorial Stadium at the University of Illinois in Champaign while the new stadium at Soldier Field was being constructed.
- 9/29/03-The Bears make their debut in the new Soldier Field against the Green Bay Packers on Monday Night Football, dropping a 38-23 decision to the Packers.
- 12/29/03-Dick Jauron's coaching tenure ends after five seasons and a 35-46 record
- 1/15/04-Lovie Smith is hired as the 13th head coach in club history.
- 11/13/05-Nathan Vasher returns a 49ers missed field goal 108 yards for a touchdown, setting the record for longest TD in NFL history.
- 12/25/05-The Bears beat the Packers 24-17 at Green Bay in the first-ever Christmas Day game for both teams. With the win, the Bears clinched their first NFC North title.
- 2006-Bears claim second straight NFC North title and home-field advantage throughout the playoffs with a 13-3 record
- 11/12/06-Almost a year to the day Nathan Vasher set the NFL record for longest TD in NFL history, Devin Hester duplicates the feat in New York against the Giants, Hester went on to set the League single-season record with six return touchdowns and most combined kick return TDs in a season with five.
- 1/14/07-Bears earn first home playoff win since 1991 with a 27-24 OT win over defending NFC Champion Seattle.
- 1/21/07-Bears win NFC Championship and a trip to Super Bowl XLI with a 39-14 win over the New Orleans Saints.
- 2/4/07-Bears return specialist Devin Hester becomes the first player in Super Bowl history to return the game's opening kickoff for a touchdown while Chicago tied a record with 14 first-quarter points. The Bears and Indianapolis Colts combined for a Super Bowl record four 1st-quarter turnovers (2 each) in the first Super Bowl played in adverse playing conditions (rain) at Dolphin Stadium in Miami. The Colts would go on to beat the Bears 29-17.
- 12/30/07-Devin Hester breaks his own single-season NFL record with his sixth kick return for a TD, setting the mark with a 64-yard punt return for a score in the final game of the season at home versus New Orleans.
- 12/7/08-The Bears defeat the Jacksonville Jaguars 23-10 at Soldier Field to become the first NFL franchise to record 700 victories.

#### CHICAGO BEARS HISTORICAL HIGHLIGHTS

#### 2010s

- 12/20/10-Bears defeat Minnesota 40-14 at TCF Bank Stadium to earn fourth NFC North division crown, Devin Hester breaks NFL kick return record returning a punt 64 yards for a score, his 14th return TD.
- 1/16/11-Bears earn berth in NFC Championship game with a 35-24 Divisional Playoff win over Seattle.
- 1/23/11-Rival Packers beat the Bears 21-14 in NFC Championship game at Soldier Field.
- 2/5/11-Bears DE Richard Dent voted for enshrinement into the Pro Football Hall of Fame, the 27th Chicago Bear to earn the honor.
- 5/5/11-George H. McCaskey becomes the fourth chairman of the board in franchise history.
- 1/3/12-Jerry Angelo released as general manager after helping the team to four NFC North titles, two NFC championship game appearances and one Super Bowl appearance in 11 years as GM.
- 1/28/12-Phil Emery hired as the fifth general manager in team history. George "Mugs" Halas, the son of Bears founder George Halas, was the team's first general manager. He was followed by Jim Finks, Jerry Vainisi and Jerry Angelo.

- 9/8/12-LS Patrick Mannelly appears in the season opening win over Indianapolis establishing a franchise record with 15 seasons in a Bears uniform.
- 12/31/12-Lovie Smith fired as head coach following 10-6 season. Bears advanced to playoffs three times during his nine-year tenure, advancing to two NFC Championship games, but failed to reach the postseason in five of his last six seasons.
- Jan.-Aug., 2013-Bears training facility, Halas Hall, renovated and upgraded to the most advanced in-house multimedia facility in the NFL. Construction added 43,500-square-feet with additions featuring state-of-the-art TV and radio studios, interview rooms and a technical center. Event space was also added, allowing the team to bring in studio audiences for shows or host business conferences, meetings, receptions and events, enabling key sponsors the opportunity of conducting business meetings in that space.. The multilevel space features interactive wall panels full of images from the team's history,
- 1/16/13-Marc Trestman hired as the 14th head coach in club history.
- 10/20/13-Devin Hester returned a punt 81 yards for a touchdown to tie the NFL record for most return TDs with 19. tying Hall of Famer Deion Sanders.

## **AIKMAN EFFICIENCY RATINGS**

Established in 1995, the Aikman Efficiency Ratings measure offensive and defensive performance using a combination of seven key statistics identified by Troy Aikman, and then measured against league norms (and extremes). An offense or defense performing exactly at league norms in all categories will achieve a score of 75 while an exceptional unit would score 90 or more. Each unit starts with a base of 50 points and then has points added (or in two cases subtracted) to build the final ranking. (\*Super Bowl winner; #Super Bowl loser)

		League Leader		
1995	5 (81.80)	Cowboys (88.07)*	25 (71.42)	49ers (87.99)
1996	20 (71.64)	Packers (84.13)*	18 (74.47)	Packers (89.61)*
1997	27 (65.04)	Bengals (86.88)	20 (73.78)	49ers (85.26)
1998	26 (65.67)	Vikings (93.93)	26 (68.90)	Falcons (84.67)#
1999	28 (64.32)	Rams (89.39)*	22 (75.35)	Buccaneers (87.98)
2000	26 (65.80)	Rams (92.30)	24 (69.68)	Ravens (100.97)*
2001	20 (71.43)	Rams (88.86)#	3 (85.41)	Eagles (88.96)
2002	28 (68.63)	Chiefs (93.57)	19 (71.26)	Buccaneers (91.55)*
2003	26 (68.94)	Chiefs (93.94)	22 (71.50)	Patriots (86.93)*
2004	32 (57.00)	Colts (94.40)	11 (78.70)	Ravens (84.20)
2005	28 (66.40)	Seahawks (92.60)#	1 (89.30)	Bears (89.30)
2006	18 (74.20)	Colts (93.58)*	2 (86.50)	Ravens (93.60)
2007	29 (67.20)	Patriots (99.00)#	14 (75.60)	Chargers (82.00)
2008	26 (75.40)	Saints (88.70)	8 (75.10)	Steelers (89.20)*
2009	25 (70.40)	Vikings (89.70)	27 (67.10)	Jets (86.80)
2010	27 (70.10)	Patriots (93.70)	2 (80.60)	Steelers (86.00)#
2011	22 (74.20)	Saints (98.80)	4 (77.40)	49ers (84.50)
2012	20 (76.60)	Patriots (99.00)	1 (82.50)	Bears (82.50)
2013	5 (86.70)	Broncos (99.80)#	29 (61.40)	Seahawks (87.00)*

#### HISTORICAL BIOGRAPHIES



#### **GEORGE S. HALAS** FEBRUARY 2, 1895 — OCTOBER 31, 1983

Leading the Chicago Bears for more than a half-century, George S. Halas, the team's founder and head coach for 40 years, was one of the most enduring personalities in sports history. Halas was active with the Bears starting in 1920 when he founded the team as the Decatur Stalevs.

Halas was born and raised on Chicago's west side and prepped at Crane Tech High School before attending the University of Illinois. In Champaign, he earned a B.S. degree while lettering in football, basketball and baseball. After graduation in 1918, Halas joined the Navy for the first



of two tours of duty. He was named Player of the Game in the 1919 Rose Bowl, playing end on the Great Lakes team that beat the Marines 17-0. A commander when he left active duty in 1946, Halas retired as a captain in the Naval Reserve. He was also awarded the Distinguished Citizens Award-the highest honor the Navy can bestow on a civilian.

After leaving the Navy, Halas played right field for the New York Yankees, but a hip injury shortened his baseball career. Halas went to work for a Decatur (IL) corn products firm owned by an enthusiastic sports fan, Mr. A.E. Staley, who sponsored a semi-pro baseball team, and later commissioned Halas to organize an independent football team.

PRO CAREER: As a player, Halas set an NFL record (which stood 49 years until 1972) when he took a Jim Thorpe fumble 98 yards for a TD in a 26-0 win over the Oorang Indians at Cubs Park (11/4/23) (re-named Wrigley Field in 1926). He played end for the Bears from 1920-29 and was named to the NFL all-pro squad of the 1920s.

PRO COACHING CAREER: Three times Halas interrupted his coaching activities by his own volition. He first turned over the leadership to Ralph Jones from 1930 through 1932. In 1942 when he left for the Navy, Luke Johnsos and Heartley "Hunk" Anderson shared head coaching responsibilities through '45. John "Paddy" Driscoll coached in 1956-57. Coincidentally, in '33 and again in '46 when Halas resumed coaching, his Bears won world championships.

During the 1940s, his teams reached the height of their power with four straight Western Conference titles; three world championships; a fantastic four-season record (including pre-season games) of 62-7-1 (.899); scored 2,164 points and allowed just 842. The 1940 team, which defeated the Washington Redskins 73-0 for the world championship, was voted the greatest professional team of all-time by the National Academy of Sports Editors in 1963.

Resuming coaching in 1958. Halas needed five years to develop another champion, when in 1963 the Bears won their eighth championship. The Sporting News, AP, and UPI named him Coach of the Year after the 1963 and 1965 seasons. Halas retired from coaching on May 27, 1968, with a career record of 324-151-31. His win total was the best in NFL history until Don Shula broke the mark in 1993. Halas is a charter member of the Pro Football Hall of Fame.



#### HALAS' BEARS RECORD

Longest run with opponent's fumble: 98 yards, TD (11/4/23)

#### **NFL COACHING RECORD**

Most World Champions: 6\* (1921, 1933, 1940, 1941, 1946, 1963)

#### BEARS COACHING RECORDS

- Most regular season wins: 318
- Most consecutive regular season victories: 17 (1933-34)
- Most consecutive wins (including post-season): 18 (1933-34)
- Most World Champions: 6 (1921, 1933, 1940, 1941, 1946, 1963)
- \*Tied with "Curly" Lambeau



#### CHICAGO BEARS HISTORICAL BIOGRAPHIES

#### GEORGE S. HALAS, JR. SEPTEMBER 4, 1925 — DECEMBER 16, 1979

George S. "Mugs" Halas was an integral part of the Bears before his untimely death in 1979. The son of pro football founder George S. Halas, Mugs spent 30 years in pro football. He joined the Bears' front office in 1950, was named treasurer in 1953, and became president of the club in 1963. He was also the first general manager in team history, serving in that capacity from 1963-74. In his first season as president, the Bears were NFL champions. Mugs was the second of just four presidents in the franchise history. He succeeded his father, George S. Halas, and was followed by Michael McCaskey and current president Ted Phillips. His numerous contributions on a league-level included membership on the executive committee of the NFL Management Council.

Mugs learned football at a young age, serving as a ballboy while growing up. He earned a business degree from Loyola in 1949, before entering pro football on a full-time basis. Mugs is remembered for his love and devotion to the game.

#### EDWARD W. MCCASKEY APRIL 27, 1919 — APRIL 8, 2003

Edward (Ed) W. McCaskey served as an executive with the Bears for 36 years, serving as Chairman Emeritus of the club from 1999 until his death in 2003. He was the team's second Chairman of the Board, succeeding team founder George Halas in 1983 following 17 years as the team's Vice President and Treasurer. McCaskey married Halas' only daughter, Virginia, in 1943 and joined the team at Halas' request in 1967.



McCaskey was a popular figure within the NFL and was referred to by many as the conscience of the League, as well as a sounding board for many of its leaders. He contributed to numerous charitable and civic organziations on behalf of the Bears and served as the guiding force behind the Brian Piccolo Fund.

#### WALTER PAYTON JULY 25, 1954 — NOVEMBER 1, 1999

- · Drafted 4th overall in 1975; Retired after the 1987 season
- · Retired as NFL's all-time leader in rushing and combined net yards
- · Held 16 NFL Records when he retired including the League's all-time leading rusher, which was surpassed by Emmitt Smith in 2002
- Voted to nine Pro Bowls (1977, 78, 79, 80, 81, 84, 85, 86, 87)
- Holds 27 Bears' Records (24 regular season/career, three postseason)
- Jersey #34 is retired: Elected to Hall of Fame, Jan. 30, 1993; Inducted July 31, 1993



				гау	UII S FII	J อเลเอ					
Year	Rush	Yds	Avg	Lg	TD	Rec	Yds	Avg	Lg	TD	G-GS
1975 Bears	196	679	3.5	54	7	33	213	6.5	40	0	13-7
1976 Bears	311	1,390	4.5	60	13	15	149	9.9	34	0	14-14
1977 Bears	339	1,852	5.5	73	14	27	269	10.0	75	2	14-14
1978 Bears	333	1,395	4.2	76	11	50	480	9.5	61	0	16-16
1979 Bears	369	1,610	4.4	43	14	31	313	10.1	65	2	16-16
1980 Bears	317	1,460	4.6	69	6	46	367	8.0	54	1	16-16
1981 Bears	339	1,222	3.6	39	6	41	379	9.2	30	2	16-16
1982 Bears	148	596	4.0	26	1	32	311	9.7	40	0	9-9
1983 Bears	314	1,421	4.5	49	6	53	607	11.5	74	2	16-16
1984 Bears	381	1,684	4.4	72	11	45	368	8.2	31	0	16-16
1985 Bears	324	1,551	4.8	40	9	49	483	9.9	65	2	16-16
1986 Bears	321	1,333	4.2	41	8	37	382	10.3	57	3	16-16
1987 Bears	146	533	3.7	17	4	33	217	6.6	16	1	12-12
Career	3.838	16.726	4.4	76	110	492	4.538	9.2	75	15	190-184

Dayton's Dro State

Other Career Stats: Passing: 11-34-331, 8 TDs, 5 int's. Punting: 1 for 39 yards (1975). Kickoff Returns: 17 for 539 yards (31.7 avg.).

					Playoffs	<b>;</b>					
Year	Rush	Yds	Avg	LG	TD	Rec	Yds	Avg	LG	TD	G-GS
1977 Bears	19	60	3.1	- 11	0	3	33	11.0	20	0	1-1
1979 Bears	16	67	4.2	12	2	3	52	17.3	31	0	1-1
1984 Bears	46	196	4.3	20	0	4	23	5.8	12	0	2-2
1985 Bears	67	186	2.8	12	0	8	52	6.5	19	0	3-3
1986 Bears	14	38	2.7	9	0	1	-2	-2.0	-2	0	1-1
1987 Bears	18	85	4.7	16	0	3	20	6.7	9	0	1-1
Career	180	632	3.5	20	2	22	178	8.1	31	0	9-9
Also: 3 kickoff re	eturns for 57	yards in	1977.								

#### HALL OF FAMERS

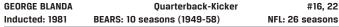




On Feb. 5, 2011, Bears DE Richard Dent became the 27th Chicago Bear voted for enshrinement in the Hall of Fame, the most of any team. Since the Hall of Fame opened in Canton, Ohio on Sept. 7, 1963, 287 NFL players, coaches and personnel have been inducted.

DOUG ATKINS Defensive End #81 Inducted: 1982 BEARS: 12 seasons (1955-66) NFL: 17 seasons

Three-time all-NFL (1960, 61, 62)... Eight-time Pro Bowler (1958-64; 66)... Named Outstanding Lineman in 1959 Pro Bowl... Cleveland's first-round pick in 1953 who came to Chicago in a 1955 trade with Browns... Joined Saints for final three seasons via 1967 trade... Conference track champion in the high-jump and scholarship basketball player at Tennessee.



Concluded NFL career as all-time leader in seasons (26), games (340), points (2,002), PAT attempts (959), PATs (943), FG attempts (638), and interceptions (277)... Ranks fifth in club history with 541 points... Retired in 1959, but returned in 1960 to play seven seasons with Houston (1960-66) and nine with Oakland (1967-75)... Led Oilers to two AFL titles and was 1961 Player of the Year... Set then-NFL record with 68 pass attempts vs. Buf. (11/1/64)... Voted Male Athlete of the Year by AP in 1970... Finished 340-game career with 2,002 points, 4,007 attempts for 26,920 passing yards and 236 TDs... Retired one month shy of 49th birthday... Played at Kentucky.



Third pick of 1965 draft... Beat out incumbent middle linebacker and future Hall of Famer Bill George... Denied Rookie of the Year honors when edged by teammate and fellow Hall of Fame enshrinee Gale Sayers... One of only six Bears to earn Pro Bowl honors each of their first three seasons in the League... Seven-time all-NFL... Bears all-time leader with 25 fumble recoveries (third in NFL history) and second with 47 turnovers (fumbles + interceptions)... Born and raised in Chicago; attended college at Illinois.

#### **GEORGE CONNOR** Tackle-Linebacker #71, 81 Inducted: 1975 BEARS: 8 seasons (1948-55) NFL: 8 seasons


First of the big, mobile outside linebackers... All-NFL five times - including 1951 and '52 on both offense and defense... Voted to first four Pro Bowls (1951-54)... Dramatic display in 1952 Pro Bowl when, late in the game with opposition deep in territory, he made a tackle-for-loss on first down, solo stop on second down, sacked QB on third down, and batted down fourth down pass in the endzone... Injuries forced retirement after 1955 season... All-America one year at Holy Cross and two seasons at Notre Dame

RICHARD DENT **Defensive End** #95 Inducted: 2011 BEARS: 12 seasons (1983-93; 95) NFL: 15 seasons


Selected by Chicago in eighth round (203rd player overall) of 1983 NFL Draft... Played in every game as a rookie... Became full-time starter early in 1984, beginning a 10-year period in which he recorded 10 or more sacks in eight of 10 seasons... Twice, once in 1984 and again in 1987, recorded 4.5 sacks in a game, both vs. the Raiders... At the time of his retirement ranked third in career sacks with 137.5... Led NFC with team-record 17.5 sacks in 1984... Followed up with an NFL-high 17 sacks in 1985 as an integral part of Bears dominating defense... MVP of Super Bowl XX, recording three tackles, 1.5 sacks, one pass defensed and two forced fumbles in Chicago's 46-10 win over the Patriots... Named first- or second-team All-Pro four times, All-NFC five times and selected to play in four Pro Bowls (1985, 1986, 1991, 1994).



Atkins



Blanda



**Butkus** 




Connor



Dent

#### CHICAGO BEARS HALL OF FAMERS



Ditka

MIKE DITKA Tight End-Coach #89 Inducted: 1988 BEARS: 17 seasons (Player, 1961-66), (Coach, 1982-92) NFL: 20 seasons

First tight end inducted to the Hall... Credited for changing the tight end from a "third tackle" to a receiving position... NFL Rookie of the Year in '61 with 56 receptions... Voted to Pro Bowl following five seasons... His 427 career catches were most in NFL history by a tight end until Kellen Winslow broke the mark in 1980... Holds two Bears records... Assistant coach for Dallas before being named Bears head coach on January 20, 1982... Guided team to 112 wins, six NFC Central titles, three NFC Championship games, and the Bears only Super Bowl victory... Bears first-round pick (fifth overall) in 1961 from Pittsburgh.



Driecoll

**1IM FINKS** 

DANNY FORTMANN

Inducted: 1965

10HN "PADDY" DRISCOLL Running Back #1. 20 Inducted: 1965 BEARS: 5 seasons (1920; 26-29) NFL: 10 seasons

The NFL's first "franchise" player... Triple-threat athlete who excelled at running, punting, and drop-kicking for field goals... Played with Chicago Cardinals (1920-25)... Scored 27 points in 1923 game vs. Rochester (four TDs, three PATs)... His 50-yard field goal in 1925 was NFL record for several years... Born in Evanston, IL, and attended Northwestern.



General Manager

Inducted: 1995 BEARS: 9 seasons (1974-82) NFL: 34 seasons

One of the architects of the great Bears teams of the '80's... Joined the team just two days before the start of the 1974 season and spent the season evaluating the team's talent, including players, coaches and front office personnel... Served as executive vice president and general manager with the Bears after breaking into the League as both cornerback and guarterback for the Steelers from 1949-55... Spent his first three seasons in the NFL in the defensive backfield. switching back to quarterback in 1952 and was selected to play in the Pro Bowl in 1953... Spent 10 seasons as GM at Minnesota (1964-73) and eight at New Orleans (1986-93).



**Finks** 

**#21** Guard BEARS: 8 seasons (1936-43) NFL: 8 seasons

Ninth-round pick in NFL's first draft (1936)... As a rookie in 1936, at age 20, he was the league's youngest starter... Signal caller for linemen on offense and deadly tackler on defense... All-NFL from 1938-43... The Bears finished first five times, second twice, and third once during his eight vears... Pursued medical studies at University of Chicago while playing with Bears... Played at Colgate.



Fortmann

Guard-Linebacker BILL GEORGE #61, 72 Inducted: 1974 BEARS: 14 seasons (1952-65) NFL: 15 seasons

Joined Bears in 1952 as "middle guard", but became league's first middle linebacker when he dropped off the line in 1954... All-NFL eight times in nine years... Voted to Pro Bowl eight straight seasons (1955-62)... Defensive signal caller final 10 seasons in Chicago... 18 career interceptions... His 14 seasons tie for second-most by a Bear player... Finished with Rams (1966)... Attended Wake Forest.



George

## CHAMPIONSHIP TEAM HALL OF FAMERS

(by Player/Coach) **Players** 1940, '41, '43, '46 Sid Luckman (4) George Musso (4) 1933, '40, '41, '43 1940, '41, '43, '46 Bulldog Turner (4) Danny Fortmann (3) 1940, '41, '43 George McAfee (3) 1940, '41, '46

Bronko Nagurski (3) 1932, '33, '43

1940, '41, '46 Joe Stydahar (3) Red Grange (2) 1932, '33 Bill Hewitt (2) 1932, '33 Link Lyman (2) 1932, '33 George Trafton (2) 1921, '32 Doug Atkins (1) 1963

#### HALL OF FAMERS



HAROLD "RED" GRANGE Running Back-Def. Back #77 Inducted: 1963 BEARS: 7 seasons (1925: 29-34) NFL: 9 seasons

Joined Bears on Thanksgiving, 1925-just 10 days following final college game... Attracted crowds of 70,000 at the Polo Grounds and 75,000 in LA Coliseum during 1925 tour-16 games in two months to showcase the Galloping Ghost... Left Bears for NY Yankees of AFL in 1926 which joined NFL the following season... Suffered knee injury vs. Bears in 1927, and missed entire '28 season... Rejoined Chicago in 1929, but was "ordinary" ball carrier... Developed into a good defensive back... All-NFL in 1931... Made TD-saving tackle in final seconds of 1933 Championship Game 23-21 win over NY Giants... Played college ball at Illinois... Born in Wheaton and also known as the "Wheaton Ice Man.".



Grange

GEORGE HALAS End-Coach-Owner #7 Inducted: 1963 BEARS: 64 seasons (1920-83) NFL: 64 seasons

(See bio on page 261.)

DAN HAMPTON Defensive End/Tackle #99 Inducted: 2002 BEARS: 12 seasons (1979-90) NFL: 12 seasons

A first-round draft choice (fourth overall) by the Bears in the 1979 draft... Played for 12 seasons in Chicago and finished his career ranked third on the Bears all-time career sacks list with 82.0... "Danimal," as he was affectionately known by teammates and fans, played in 157 regular season games with 152 starts... Named to the NFL Team of the '80's by the Pro Football Hall of Fame Board of Selectors and was a Pro Bowl performer four times during that decade (1981, 1983, 1985 and 1986), twice as a defensive end and two times as a defensive tackle... Named Defensive MVP by Pro Football Weekly in 1982 and started the first 48 games of his career where he established himself as a dominant pass rusher, recording 25 sacks during his first three seasons in the league.



ED HEALEY #16 Tackle Inducted: 1964 BEARS: 6 seasons (1922-27) NFL: 8 seasons

Acquired by Halas from Rock Island Independents (1920-22) in exchange for gate receipts (\$100) from late-season game in 1922... Ran more than 30 yards in 1924 to tackle his own teammate who was running the wrong way with an interception... Caught running back George Wilson from behind after hurdling several teammates in 1926 exhibition game vs. LA All-Stars... Termed "the most versatile tackle of all-time" by Halas... First president of Bear alumni association (1937)... Graduated from Dartmouth.



Hampton

**BILL HEWITT** End #56 NFL: 9 seasons Inducted: 1971 BEARS: 5 seasons (1932-36)

One of the last helmetless players in the NFL... Four-time all-NFL (1933, '34, '36, '37) and first to do so with two teams... Designed play to win 1933 NFL Championship: jump pass from fullback to Hewitt who caught and lateraled to William Karr... Played for Eagles (1937-39), missed 1940-42 seasons before returning with Philadelphia-Pittsburgh (1943)... Career: 101 catches for 1,696 vards and 25 TDs.



#### CHAMPIONSHIP TEAM HALL OF FAMERS (by Player/Coach) Players (continued from previous page) Walter Payton (1) Richard Dent (1) Mike Singletary (1) 1985 Mike Ditka (1) 1963 1963 Bill George (1) Coaches George Halas (1) 1921 George Halas (6) 1921, '33, '40, '41, Stan Jones (1) 1963 '46, '63 Dan Hampton (1) 1985 Mike Ditka (1) 1985



Hewitt

#### CHICAGO BEARS HALL OF FAMERS



lones

STAN JONES Tackle-Guard Inducted: 1991 BEARS: 12 seasons (1954-65) NFL: 13 seasons Selected by Chicago in fifth round of 1953 draft... Started at tackle: switched to guard in 1954

and became seven-time Pro Bowler (1956-62)... Played offense and defense in 1962 but played solely defense in 1963-when the Bears won the NFL Championship... One of the first pro football players to concentrate on weightlifting... Missed just two games in his first 11 seasons... Traded to Redskins (1966) as a favor from Halas so he could finish his career near his Rockville, Maryland home... College Lineman of the Year for 1953 National Champion Maryland Terrapins.

#78

#5, 33



Luckman

SID LUCKMAN Ouarterback #42 Inducted: 1965 BEARS: 12 seasons (1939-50) NFL: 12 seasons

Second pick of 1939 draft... Bears all-time leader in TDs (137) and interceptions (132); second in yards (14,686); third in attempts (1,744) and fourth in completions (904)... Club season record holder in OB rating (107.8 in 1943) and passes intercepted (31 in 1947)... Led Bears T-formation attack which won four NFL Titles including the 73-0 blitzing of Washington in the 1940 Championship game... Five-time all-NFL and 1943 league MVP... Passed for record-tying seven TDs in 1943 game vs. Giants... Came out of Columbia University.



Lyman

ROY "LINK" LYMAN #2, 11, 12, 14, 77 Inducted: 1964 BEARS: 7 seasons (1926-28, 30-31, 33-34) NFL: 11 seasons

Pioneered stunting, slanting, and shifting-style defense... Began pro career with Canton (1922-23), winning two championships; moved to Cleveland where he again won a championship... Joined Frankford (1925) before finishing with Bears... Left Bears for 1929 season to play semipro ball and in 1932 to settle business problems... In his final two seasons Chicago won the NFL Championship (1933) and division (1934)... No high school ball (school had seven boys), but

played at Nebraska. GEORGE MCAFEE Running Back-Def. Back BEARS: 8 seasons (1940-41; 45-50) Inducted: 1966 NFL: 8 seasons Eagles first-round choice in 1940 (second overall)... Immediately traded to Bears for four players... Career average 12.78 yards on 112 punt returns is still NFL record... Returned a kickoff 93

McAfee

GEORGE MUSSO Tackle-Guard-Def. Tackle #16 Inducted: 1982 BEARS: 12 seasons (1933-44) NFL: 12 seasons

yards for TD in first pro game... Went into the Navy for WWII; returned in 1945... 25 career inter-

Signed by Halas for just \$90/game plus \$5 in expenses... Elected team captain in fourth season and kept the title remainder of career... First player to win all-NFL at two positions: tackle in 1935 and guard in 1937... Played on four Bears championship teams... College ball at Millikin.



## CHAMPIONSHIP TEAM HALL OF FAMERS

(by Year)

1921 Team (2)

George Halas, George Trafton

ceptions... All-American at Duke.

1932 Team (5)

Red Grange, Bill Hewitt, Link Lyman, Bronko Nagurski, George Trafton

1933 Team (5)

Red Grange, Bill Hewitt, Link Lyman, George Musso, Bronko Nagurski

1940 Team (6)

Danny Fortmann, Sid Luckman, George McAfee, George Musso, Joe Stydahar, Bulldog Turner

1941 Team (6)

Danny Fortmann, Sid Luckman, George McAfee, George Musso, Joe Stydahar, **Bulldog Turner** 



#### HALL OF FAMERS



**BRONKO NAGURSKI** Fullback-Tackle #3.16

Inducted: 1963 BEARS: 9 seasons (1930-37: 43) NFL: 9 seasons

Powerful, punishing runner who was also a threat to pass... Retired after eight seasons (1937) for a more profitable wrestling career... Returned in 1943 when Bears were short of players (due to WWII)... Played mostly at tackle, but scored TD to put Bears ahead to stay in 1943 Championship game... 12th in Bears career rushing... High school teams were winless... All-American at Minnesota.

WALTER PAYTON **Running Back** #34 Inducted: 1993 BEARS: 13 seasons (1975-87) NFL: 13 seasons

(Payton's stats and bio on page 262.)

GALE SAYERS **Running Back** #40 Inducted: 1977 BEARS: 7 seasons (1965-71) NFL: 7 seasons

Fourth pick of 1965 draft... Career: 991-4,956-39 rushing; 112-1,307-9 receiving; 91-2,781-6 kickoff returns; 28-391-2 punt returns... Had 77-yard PR, 93-yard KOR and 25-yard TD pass in first pre-season game... Amassed 2,272 net yards and a rookie-record 22 TDs including record-tying six TDs vs. SF in inaugural season... Picked Rookie of the Year over Dick Butkus... Voted to five Pro Bowls (1966-70) and was Offensive MVP of three... Suffered right knee injury in 1968, but bounced back for second 1,000-yard season... Left knee injury in 1970 ended career... Led NFL in rushing in '66 and '69... 20 100-yard rushing games... Fifth on Bears all-time rushing list... Averaged 5.0 yards per carry in career... Set 23 club records and seven NFL marks... Youngest player ever elected to the Hall (34 years old) and his effective playing time is also the shortest of any Hall of Famer... Star back at Kansas... Known as the "Kansas Comet."

MIKE SINGLETARY Linebacker **#50** Inducted: 1998 BEARS: 12 seasons (1981-92) NFL: 12 seasons

Second round pick in 1981 draft (38th overall) after two-time consensus all-American career at Baylor... All-rookie honors from Pro Football Writers Assoc., UPI, Pro Football Weekly, and Football Digest... Selected to 10 straight Pro Bowls (1983-92), most ever by a Bear... Most starts by a defensive player in Bears history (172)... Named to NFL Team of the Eighties by NFL Hall of Fame Board of Selectors... AP Defensive Player of the Year in 1985 and '88... 1990 NFL Man of the Year for playing excellence and off-the-field community contributions... Defensive captain from 1983-1992... Finished as the team's first or second leading tackler in final 11 seasons... Missed just two games in 12 seasons (both in '86)... Finished career with 1,488 tackles, 19 sacks, seven interceptions... Wife, Kim, presented Mike at his induction.


**JOE STYDAHAR** Tackle #13. 18 BEARS: 9 seasons (1936-42: 45-46) Inducted: 1967 NFL: 9 seasons

First player ever drafted by Bears... All-NFL left tackle (1937-40)... Left for WWII (1943-44), but returned to lead Chicago to 1946 Championship... Star player at West Virginia.






Payton



Sayers



Singletary



Stydahar



Doug Atkins, Mike Ditka, Bill George, Stan Jones

1985 Team (4) Richard Dent, Dan Hampton, Walter Payton, Mike Singletary

Danny Fortmann, Sid Luckman, George

Musso, Bronko Nagurski, Bulldog Turner

1943 Team (5)

1946 Team (4)

#### CHICAGO BEARS HALL OF FAMERS



Trafton

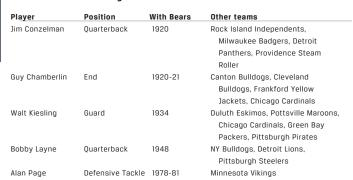
GEORGE TRAFTON Center #13 Inducted: 1964 BEARS: 13 seasons (1920-32) NFL: 13 seasons

All-NFL center (unofficially) in eight of 13 seasons... Strong, tough, mean player - put four Rock Island players out of action in first 12 plays of a 1920 game... Notre Dame career was cut short when Knute Rockne caught him playing semi-pro ball.

CLYDE "BULLDOG" TURNER Center-Linebacker #66 Inducted: 1966 BEARS: 13 seasons (1940-52) NFL: 13 seasons

First-round draft pick in 1940... Flawless snapper and excellent blocker who was all-NFL six times... Could also play guard or tackle... Led league in 1942 with eight interceptions at linebacker... Played running back in emergency situations, scored 48-yard TD in 1944... Had 96-yard interception return for TD in 1947... Played college ball for Hardin-Simmons.

#### In addition to the 27 Bears Hall of Famers, five other inductees spent part of their careers with Chicago:





#### PRO FOOTBALL HALL OF FAMERS BY FRANCHISE

Hall of Famers are listed under all clubs on which they played. PRIMARY refers to the team or teams on which the Hall of Famer made his primary contribution to professional football. MINOR refers to Hall of Famer who spent only a minor portion of their career with a team.

	PRIMARY			PRIMARY	
Chicago Bears	27	5	Philadelphia Eagles	9	11
Green Bay Packers	22	5	Miami Dolphins	9	2
New York Giants	20	9	Buffalo Bills	9	
Pittsburgh Steelers	20	6	Tennessee Titans	8	4
Washington Redskins	19	11	San Diego Chargers	7	4
Cleveland Browns	16	5	New York Jets	5	3
St. Louis Rams	15	11	Denver Broncos	4	2
Oakland Raiders	14	8	New England Patriots	4	2
Detroit Lions	14	6	Seattle Seahawks	3	5
San Francisco 49ers	13	9	New Orleans Saints	3	4
Dallas Cowboys	13	7	Tampa Bay Buccaneer	rs 3	2
Arizona Cardinals	12	6	Atlanta Falcons	2	3
Minnesota Vikings	12	5	Cincinnati Bengals		
Indianapolis Colts	10	4	Baltimore Ravens		3
Kansas City Chiefs	10	6	Carolina Panthers	0	



#### (since 1971 when Bears moved

Cap	acity	Sold		Average	Road
1971 55	,049	N/A	385,343 (7	')55,049	396,183 (7)
19725	5,701	N/A	389,907 (7	')55,701	406,556 (7)
1973 55	5,701	N/A	389,907 (7	')55,701	395,192 (7)
197455	,753	N/A	389,117 (7)	) 55,588	372,530 (7)
197557	,455	387,312	323,868 (7	7)46,266	392,929 (7)
197657	,359	401,123	351,812 (7)	)50,258	438,338 (7)
197757	,359	401,513	336,500 (7	')48,071	409,377 (7)
197857	,359	.458,872	385,976 (8	3) 48,247	455,542 (8)
197957	,979	.463,832	416,168 (8	)52,021	477,321 (8)
198064	1,154	513,232	464,897 (8	3)58,112	486,954 (8)
198164	1,410	.515,280	436,563 (8	3)54,570	453,575 (8)
198265	,793	.249,354	183,626 (4	)45,107	293,501 (5)
198365	,793	.545,897	418,771 (8)	)52,346	409,867 (8)
198465	,793	516,347	462,159 (8	) 57,769	444,496 (8)
198565	,793	.526,344	486,212 (8	) 60,776	517,146 (8)
198666	,030	.528,240	495,484 (8	3)61,935	478,025 (8)
198766	,,030	.528,240	459,192 (8	) 57,399	407,783 (7)
198866	,946	.535,568	494,093 (8	3) 61,761	489,476 (8)
198966	,946	.535,568	489,976 (8	3)61,247	506,193 (8)
199066	,946	.535,568	481,018 (8	)60,127	534,440 (8)
199166	,946	.535,568	491,778 (8	)61,472	531,835 (8)
199266	,950	.535,600	478,507 (8	59,813	529,769 (8)

ed to Soldier  Capacity		Actual	Average	Road
199366,950			_	
199466,944	535,552	468,015 (8).	58,502	520,294 (8)
199566,944	535,552	476,587 (8)	59,573	510,327 (8)
199666,944	535,552	456,348 (8)	57,044	490,590 (8)
199766,944	535,552	421,900 (8).	52,738	536,184 (8)
199866,944	535,552	429,607 (8)	53,701	462,012 (8)
199966,944	535,552	443,713 (8).	55,464	517,237 (8)
200066,944	535,552	435,259 (8)	54,407	545,132 (8)
200166,944	535,552	482,878 (8)	60,360	525,068 (8)
2002*52,057	494,847	426,285 (8)	53,286	542,061 (8)
200361,500	492,304	444,340 (8)	55,543	546,662 (8)
200461,500	495,706	442,272 (8)	55,284	541,641 (8)
200561,500	496,965	496,965 (8)	62,121	518,191 (8)
200661,500	497,786	497,786 (8)	62,223	550,577 (8)
2007 61,500	497,267	463,133 (8).	57,892	544,335 (8)
200861,500	496,276	461,232 (8).	57,654	532,130 (8)
200961,500	498,000	467,936 (8)	58,492	533,114 (8)
201061,500	497,561	474,974 (8)	59,372	525,302 (8)
201161,500	497,166	469,935 (8)	58,742	567,177 (8)
201261,500	498,633	480,504 (8)	60,063	557,829 (8)
201361,500	498,864	472,931 (8).	59,116	558,211 (8)

<sup>\*</sup> Home games played at Memorial Stadium in Champaign, IL. Capacity listed is NFL designated Chicago blackout number.

( ) Number in parentheses is number of games played.

	Soldier Field	Ten largest crowds	to watch the Bears	Road	
<u>Attendance</u>	<u>Opponent</u>	<u>Date</u>	<u>Attendance</u>	<u>Opponent</u>	<u>Date</u>
66,900	vs. NY Giants	9/5/1993	100,470	at LA Rams	11/2/1958
66,625**	vs. Philadelphia	10/2/1989	90,138	at Washington	9/11/2005
66,475	vs. Minnesota	9/17/1989	85,168	at Dallas	9/19/2010
65,704**	vs. NY Giants	9/14/1987	83,501*	at LA Rams	12/17/1950
65,534*	vs. Philadelphia	12/31/1988	83,147	at Washington	10/20/2013
65,506	vs. LA Rams	10/29/1989	83,224**	at Cleveland	11/3/1980
65,420	vs. Minnesota	9/23/1990	82,213	at Washington	12/6/2007
65,293**	vs. San Francisco	10/24/1988	80,638	at Detroit	11/21/1976
65,255**	vs. NY Jets	9/23/1991	80,456	at LA Rams	11/3/1957
65,141*	vs. Washington	1/3/1987	80,366	at Buffalo	9/29/1991

#### Five smallest crowds to watch the Bears

<u>Attendance</u>	<u>Opponent</u>	<u>Date</u>	<u>Attendance</u>	<u>Opponent</u>	<u>Date</u>
29,157	vs. Green Bay	12/16/1973	2,500^	vs. Dallas Texans	11/27/52
32,113 <sup>†</sup>	vs. Minnesota	10/11/1987	4,074 <sup>†</sup>	at Philadelphia	10/4/1987
33,557	vs. Green Bay	12/11/1977	32,637&	at New Orleans	11/6/2005
34,306	vs. Green Bay	12/10/1978	34,350	at Baltimore	9/25/1983
35,052	vs. St. Louis	12/14/1975	36,816	at Tampa Bay	11/20/1983

<sup>\*</sup> playoff game; \*\* Monday Night Football; ^ at Akron, Ohio; † strike game; & at Baton Rouge, La.

#### NOTES:

- Last non-sellout: September 9, 1984 vs. Denver (4,432 unsold).
- Heading into 2014, the Bears have 252 straight sellouts (238 regular season, 14 playoffs).
- The Bears vs. All-Stars game on August 22, 1947 drew a crowd of 105,840 at Soldier Field, which was the largest crowd ever to watch any NFL game until August 15, 1994, when the Cowboys-Oilers pre-season game drew 112,376 at Azteca Stadium in Mexico City.



#### CHICAGO BEARS ANNUAL LEADERS

## **ANNUAL SCORING LEADERS**

Year	Player	TD	PAT	FG	Pts	_	Year	Player	TD	PAT	FG	Pts
2013	Gould, Robbie	0	45	26	123	-	1972	Percival, Mac	0	26	12	62
2012	Gould, Robbie	0	33	21	96	-	1971	Percival, Mac	0	18	15	63
2011	Gould, Robbie	0	37	28	121	-	1970	Percival, Mac	0	28	20	88
2010	Gould, Robbie	0	35	25	110	-	1969	Percival, Mac	0	26	8	50
2009	Gould, Robbie	0	33	24	105	-	1968	Percival, Mac	0	25	25	100
2008	Gould, Robbie	0	41	26	119	-	1967	Sayers, Gale	12	0	0	72
2007	Gould, Robbie	0	33	31	126	.	1966	Leclerc, Roger	0	24	18	78
2006	Gould, Robbie	0	47	32	143	.	1965*	Sayers, Gale	22	0	0	132
2005	Gould, Robbie	0	19	21	82	.	1964	Morris, Johnny	10	0	0	60
2004	Edinger, Paul	0	22	15	67	'	1963	Ditka, Mike	8	0	0	48
2003	Edinger, Paul	0	27	26	105	'	1962	Leclerc, Roger	0	36	13	75
2002	Edinger, Paul	0	29	22	95	'	1961	Ditka, Mike	12	0	0	72
2001	Edinger, Paul	0	34	26	112	'	1960	Aveni, John	0	23	7	44
2000	Edinger, Paul	0	21	21	84	'	1959	Casares, Rick	12	0	0	72
1999	Robinson, Marcus	9	0	0	54	'	1958	Galimore, Willie	12	0	0	72
1998	Jaeger, Jeff	0	27	21	90	'	1957	Blanda, George	1	23	14	71
1997	Jaeger, Jeff	0	20	21	83	'	1956	Casares, Rick	14	0	0	84
1996	Jaeger, Jeff	0	23	19	80	'	1955	Blanda, George	2	37	11	82
1995	Butler, Kevin	0	45	23	114	'	1954	Hill, Harlon	12	0	0	72
1994	Butler, Kevin	0	24	21	87	'	1953	Blanda, George	0	27	7	48
1993	Butler, Kevin	0	21	27	102	'	1952	Blanda, George	1	30	6	54
1992	Butler, Kevin	0	34	19	91	'	1951	Lujack, Johnny	7	10	0	52
1991	Butler, Kevin	0	32	19	89	'	1950	Lujack, Johnny	11	34	3	109
1990	Butler, Kevin	0	36	26	114	'	1949	Lujack, Johnny	2	42	1	57
1989	Anderson, Neal	15	0	0	90	'	1948	Lujack, Johnny	1	44	0	50
1988	Butler, Kevin	0	37	15	82	'	1947	Kavanaugh, Ken	13	0	0	78
1987	Butler, Kevin	0	28	19	85	'	1946	Gallarneau, Hugh	8	0	0	48
1986	Butler, Kevin	0	36	28	120	'	1945	Kavanaugh, Ken	6	0	0	36
1985*	Butler, Kevin	0	51	31	144	'	1944	McLean, Ray	7	0	0	42
1984	Thomas, Bob	0	35	22	101	'	1943	Clark, Harry	10	0	0	60
1983	Thomas, Bob	0	35	14	77	'	1942	McLean, Ray	9	0	0	54
1982	Moorehead, Emery	5	0	0	30	'	1941	McAfee, George	12	0	0	72
1981	Roveto, John	0	19	10	49	'	1940	McLean, Ray	4	1	0	25
1980	Thomas, Bob	0	35	13	74	'	1939	Manders, Jack	4	17	3	50
1979	Payton, Walter	16	0	0	96	'	1938	Manders, Jack	3	10	3	37
1978	Thomas, Bob	0	26	17	77	'	1937*	Manders, Jack	5	15	8	69
1977	Payton, Walter	16	0	0	96	'	1936	Manders, Jack	4	17	7	62
1976	Payton, Walter	13	0	0	78	'	1935	Karr, William	6	0	0	36
1975	Thomas, Bob	0	18	13	57	'	1934*	Manders, Jack	3	31	10	79
1974	Roder, Mirro	0	18	13	57	'	1933	Manders, Jack	0	15	6	33
1973	Roder, Mirro	0	11	8	35	,	*Led NI	FL				

### **CLIMBING THE CHARTS**

Bears K Robbie Gould has led the Bears in scoring in each of his nine seasons with the team, eclipsing the 100-point mark for a team-record seven seasons and in the process is the second leading scorer in team history, trailling only Kevin Butler. Gould now has 1,025 career points, trailling Butler's 1,116 by just 91 points.

The last non-kicker to lead the team in scoring was Marcus Robinson in 1999 who had nine TD receptions for 54 points, outdistancing K Chris Boniol who had 50 points (17 extra points, 11 field goals).

#### **ANNUAL LEADERS**



	HTNG	

Year	Player	Yards	Att	TD	Year	Player	Yards	Att	TD
2013	Forté, Matt	1,339	289	9	1971	Shy, Don	420	116	2
2012	Forté, Matt	1,094	248	5	1970	Montgomery, Ross	229	62	0
2011	Forté, Matt	997	203	3	1969*	Sayers, Gale	1,032	236	8
2010	Forté, Matt	1,069	237	6	1968	Sayers, Gale	856	138	2
2009	Forté, Matt	929	258	4	1967	Sayers, Gale	880	186	7
2008	Forté, Matt	1,238	316	8	1966*	Sayers, Gale	1,231	229	8
2007	Benson, Cedric	674	196	4	1965	Sayers, Gale	867	166	14
2006	Jones, Thomas	1,210	296	6	1964	Arnett, Jon	400	119	1
2005	Jones, Thomas	1,335	314	9	1963	Marconi, Joe	446	118	2
2004	Jones, Thomas	948	240	7	1962	Marconi, Joe	406	89	5
2003	Thomas, Anthony	1,024	244	6	1961	Galimore, Willie	707	153	4
2002	Thomas, Anthony	721	214	6	1960	Casares, Rick	566	160	5
2001	Thomas, Anthony	1,183	278	7	1959	Casares, Rick	699	177	10
2000	Allen, James	1,120	290	2	1958	Casares, Rick	651	176	2
1999	Enis, Curtis	916	287	3	1957	Casares, Rick	700	204	6
1998	Bennett, Edgar	611	173	2	1956*	Casares, Rick	1,126	234	12
1997	Harris, Raymont	1,033	275	10	1955	Casares, Rick	672	125	4
1996	Harris, Raymont	748	194	4	1954	Jagade, Chick	498	157	3
1995	Salaam, Rashaan	1,074	296	10	1953	Morrison, Fred	307	95	2
1994	Tillman, Lewis	899	275	7	1952	Morrison, Fred	367	95	3
1993	Anderson, Neal	646	202	4	1951	Dottley, John	670	127	3
1992	Anderson, Neal	582	156	5	1950	Gulyanics, George	571	146	2
1991	Anderson, Neal	747	210	6	1949	Gulyanics, George	452	102	5
1990	Anderson, Neal	1,078	260	10	1948	Gulyanics, George	439	119	4
1989	Anderson, Neal	1,275	274	11	1947	Osmanski, Joe	328	64	1
1988	Anderson, Neal	1,106	249	12	1946	Gallarneau, Hugh	476	112	6
1987	Anderson, Neal	586	129	3	1945	Margarita, Bob	497	112	3
1986	Payton, Walter	1,333	321	8	1944	Margarita, Bob	463	88	4
1985	Payton, Walter	1,551	324	9	1943	Clark, Harry	556	120	3
1984	Payton, Walter	1,684	381	11	1942	Famiglietti, Gary	503	118	8
1983	Payton, Walter	1,421	314	6	1941	McAfee, George	474	65	6
1982	Payton, Walter	596	148	1	1940	Nolting, Ray	373	78	1
1981	Payton, Walter	1,222	339	6	1939*	Osmanski, BIII	699	121	7
1980	Payton, Walter	1,460	317	6	1938	Nolting, Ray	297	63	2
1979	Payton, Walter	1,610	369	14		Francis, Sam	297	85	3
1978	Payton, Walter	1,395	333	11	1937	Nolting, Ray	424	106	2
1977*	Payton, Walter	1,852	339	14	1936	Nagurski, Bronko	529	122	3
1976	Payton, Walter	1,390	311	13	1935	Ronzani, Gene	356	79	2
1975	Payton, Walter	679	196	7	1934*	Feathers, Beattie	1,004	119	8
1974	Grandberry, Ken	475	144	2	1933	Nagurski, Bronko	533	128	1
1973	Garrett, Carl	655	175	5					
			141	8	1				

## **FORTE TOPS PLATEAU**

During the 2013 regular season, running back Matt Forté became the third player in franchise history to reach 6,000 career rushing yards. He now has 6,666 rushing yards in 91 career contests, second most in franchise history, trailing just Hall of Famer Walter Payton (16,726).

# CHICAGO BEARS ANNUAL LEADERS

	Player	Att	Cmp	Yards	TD	Int	Rating
2013	Cutler, Jay	355	224	2,621	19	12	89.2
012	Cutler, Jay	434	255	3,033	19	14	81.3
011	Cutler, Jay	314	182	2,319	13	7	85.
010	Cutler, Jay	432	261	3,274	23	16	86.3
009	Cutler, Jay	555	336	3,666	27	26	76.
800	Orton, Kyle	465	272	2,972	18	12	79.
007	Griese, Brian	262	161	1,803	10	12	75.
006	Grossman, Rex	480	262	3,193	23	20	73.
2005	Orton, Kyle	368	190	1,869	9	13	59.
004	Hutchinson, Chad	161	92	903	4	3	73.
003	Stewart, Kordell	251	126	1,418	7	12	56.
002	Miller, Jim	314	180	1,944	13	9	77.
001	Miller, Jim	395	228	2,299	13	10	74.
000	McNown, Cade	280	154	1,646	8	9	68.
999	Matthews, Shane	275	167	1,645	10	6	80.
998	Kramer, Erik	250	151	1,823	9	7	83
997	Kramer, Erik	477	275	3,011	14	14	74.
996	Krieg, Dave	377	226	2,278	14	12	76.
995	Kramer, Erik	522	315	3,838	29	10	93.
994	Walsh, Steve	343	208	2,078	10	8	77.
993	Harbaugh, Jim	325	200	2,002	7	11	72
992	Harbaugh, Jim	358	202	2,486	13	12	76.
991	Harbaugh, Jim	478	275	3,121	15	16	73.
990	Harbaugh, Jim	312	180	2,178	10	6	81.
989	Tomczak, Mike	306	156	2,058	16	16	68.
988	McMahon, Jim	192	114	1,346	6	7	76.
987	McMahon, Jim	210	125	1,639	12	8	87.
986	McMahon, Jim	150	77	995	5	8	61.
985	McMahon, Jim	313	178	2,392	18	11	82.
984	McMahon, Jim	143	85	1,146	8	2	97.
983	McMahon, Jim	295	175	2,184	12	13	77.
982	McMahon, Jim	210	120	1,501	9	7	80
981	Evans, Vince	436	195	2,354	11	20	51.
980	Evans, Vince	278	148	2,039	11	16	66
979	Phipps, Mike	255	134	1,535	9	8	69.
978	Avellini, Bob	264	141	1,718	5	16	54.
977	Avellini, Bob	293	154	2,004	11	18	61.
976	Avellini, Bob	271	118	1,580	8	15	49.
975	Huff, Gary	205	114	1,083	3	9	57.
974	Huff, Gary	283	142	1,663	6	17	50.
973	Douglass, Bobby	174	81	1,057	5	7	59.
972	Douglass, Bobby	198	75	1,246	9	12	49.
971	Douglass, Bobby	225	91	1,164	7	15	38.
970	Concannon, Jack	385	194	2,130	16	18	61.
969	Concannon, Jack	160	87	1,783	4	8	31.
968	Concannon, Jack	143	71	715	5	9	49.
967	Concannon, Jack	186	92	1,260	6	14	51.
	Bukich, Rudy	309	147	1,250	10	21	49.
			14/	1.000	10	61	45.
966 965*	Bukich, Rudy	312	176	2,641	20	9	93.

## **ANNUAL LEADERS**



Year	Player	Att	Cmp	Yards	TD	Int	Rating
1963	Wade, Bill	356	192	2,301	15	12	73.8
1962	Wade, Bill	412	225	3,172	18	24	70.2
1961	Wade, Bill	250	139	2,258	22	13	93.7
1960	Brown, Ed	149	59	1,079	7	11	50.1
1959	Brown, Ed	247	125	1,881	13	10	77.0
1958	Brown, Ed	218	102	1,418	10	17	51.0
1957	Brown, Ed	185	84	1,321	6	16	44.5
1956*	Brown, Ed	168	96	1,667	11	12	83.1
1955	Brown, Ed	164	85	1,307	9	10	71.4
1954	Bratkowski, Zeke	130	67	1,087	8	17	60.9
1953	Blanda, George	362	169	2,164	14	24	51.3
1952	Romanik, Steve	126	49	772	4	11	34.5
1951	Lujack, Johnny	176	85	1,295	3	8	59.9
1950	Lujack, Johnny	254	121	1,731	4	21	40.9
1949	Lujack, Johnny	312	162	2,658	23	22	75.9
1948	Luckman, Sid	163	89	1,047	13	14	65.2
1947	Luckman, Sid	323	176	2,712	24	31	67.6
1946*	Luckman, Sid	229	110	1,826	17	16	70.8
1945†	Luckman, Sid	217	117	1,725	14	10	82.6
1944	Luckman, Sid	143	71	1,018	11	11	66.8
1943*	Luckman, Sid	202	110	2,194	28	12	107.8
1942	Luckman, Sid	105	57	1,023	10	13	80.0
1941*	Luckman, Sid	119	68	1,181	9	6	95.5
1940	Luckman, Sid	105	48	941	4	9	60.7
1939	Masterson, Bernie	113	44	914	5	9	49.6
1938	Masterson, Bernie	112	46	848	7	9	55.6
1937	Masterson, Bernie	72	26	615	6	7	55.8
1936	Molesworth, Keith	31	15	188	4	4	67.7
1935	Masterson, Bernie	44	18	456	5	4	79.4
1934	Ronzani, Gene	32	15	150	3	0	91.9
1933	Molesworth, Keith	50	19	433	3	4	56.5

\*Led NFL; †Tied for NFL lead.

## HIGHEST QUARTERBACK RATINGS

		Season	Att	Cmp	Yards	Pct	Y/Att	TD	TD%	Int	Int%	Rate
1.	Josh McCown	2013	224	149	1,892	66.5	8.17	13	5.8	1	0.4	109.0
2.	Sid Luckman	1943	202	110	2,194	54.5	10.86	28	13.9	12	5.9	107.8
3.	Jim McMahon	1984	143	85	1,146	59.4	8.01	8	5.6	2	1.4	97.8
4.	Sid Luckman	1941	119	68	1,181	57.1	9.92	9	7.6	6	5.0	95.5
5.	Bill Wade	1961	250	139	2,258	55.6	9.03	22	8.8	13	5.2	93.7
6.	Rudy Bukich	1965	312	176	2,641	56.4	8.46	20	6.4	9	2.9	93.6
7.	Erik Kramer	1995	522	315	3,838	60.3	7.35	29	5.6	10	1.9	93.5
8.	Jay Cutler	2013	355	224	2,621	63.1	7.38	19	5.4	12	3.4	89.2
9.	Rudy Bukich	1964	160	99	1,099	61.9	6.87	12	7.5	7	4.4	89.0
10.	Jim McMahon	1987	210	125	1,639	59.5	7.80	12	5.7	8	3.8	87.4
11.	Jay Cutler	2010	432	261	3,274	60.4	7.58	23	5.3	16	3.7	86.3
12.	Jay Cutler	2011	314	182	2,319	58.0	7.39	13	4.1	7	2.2	85.7
13.	Jim Miller	1999	174	110	1,242	63.2	7.14	7	4.0	6	3.4	83.5
14.	Erik Kramer	1998	250	151	1,823	60.4	7.29	9	3.6	7	2.8	83.1
15.	Ed Brown	1956	168	96	1,667	57.1	9.92	11	6.5	12	7.1	83.1

For QB rating formula, see page 275.



# CHICAGO BEARS STARTING QUARTERBACK RECORDS

### 1961-2011 (Regular Season only)

	1961	1962	1963	1964	1965	1966	1967	1968	1969	1970	1971	Total
Bill Wade	8-6	9-5	11-1-2	2-8	0-2	0-0						30-22-2
Rudy Bukich		0-0	0-0	3-1	9-3	5-7-2	0-0	0-0				17-11-2
Larry Rakestraw				0-0	0-0	0-0	0-2	0-2				0-4
Jack Concannon							7-4-1	3-4	0-5	5-8	2-1	17-22-1
Virgil Carter								4-1	0-2			4-3
Bobby Douglass									1-6	1-0	3-4	continued
Kent Nix										0-0	1-3	1-3
Season Totals	8-6	9-5	11-1-2	5-9	9-5	5-7-2	7-6-1	7-7	1-13	6-8	6-8	

	1972	1973	1974	1975	1976	1977	1978	1979	1980	1981	1982	Total
Bobby Douglass	4-9-1	3-9	1-2	0-1								13-31-1
Gary Huff		0-2	3-8	2-7	0-0							5-17
Bob Avellini				2-2	7-7	9-5	4-8	1-2	0-0	0-0	0-2	continued
Mike Phipps						0-0	3-1	9-1	2-4			14-6
Vince Evans						0-0	0-0	0-3	5-5	6-10	0-0	continued
Jim McMahon											3-4	continued
Season Totals	4-9-1	3-11	4-10	4-10	7-7	9-5	7-9	10-6	7-9	6-10	3-6	

	1983	1984	1985	1986	1987	1988	1989	1990	1991	1992	1993	Total
Bob Avellini	0-0	0-1										23-24
Vince Evans	1-2											12-20
Jim McMahon	7-6	7-2	11-0	6-0	5-1	7-2						46-15
Steve Fuller		2-2	4-1	0-2								6-5
Rusty Lisch		0-1										0-1
Greg Landry		1-0										1-0
Mike Tomczak			0-0	7-0	4-2	4-1	5-6	1-1				21-10
Doug Flutie				1-0								1-0
Mike Hohensee					2-0							2-0
Steve Bradley					0-1							0-1
Jim Harbaugh					0-0	1-1	1-4	10-4	11-5	5-8	7-8	35-30
Peter Tom Willis								0-0	0-0	0-2	0-1	0-3
Will Furrer										0-1		0-1
Shane Matthews											0-0	continue
Season Totals	8-8	10-6	15-1	14-2	11-4	12-4	6-10	11-5	11-5	5-11	7-9	

#### STARTING QUARTERBACK RECORDS



	1994	1995	1996	1997	1998	1999	2000	2001	2002	2003	2004	Total
Erik Kramer	1-4	9-7	1-3	4-9	3-5							18-28
Steve Walsh	8-3	0-0										8-3
Dave Krieg			6-6									6-6
Rick Mirer				0-3								0-3
Steve Stenstrom		0-0	0-0	0-0	1-6							1-6
Moses Moreno					0-1							0-1
Shane Matthews	0-0		0-0			3-4	3-2	2-1				8-7
Cade McNown						2-4	1-8					3-12
Jim Miller					0-0	1-2	1-1	11-2	2-6			15-11
Chris Chandler									2-5	3-3		5-8
Henry Burris									0-1			0-1
Kordell Stewart										2-5		2-5
Rex Grossman										2-1	1-2	continued
Jonathan Quinn											0-3	0-3
Craig Krenzel											3-2	3-2
Chad Hutchinson											1-4	1-4
Season Totals	9-7	9-7	7-9	4-12	4-12	6-10	5-11	13-3	4-12	7-9	5-11	

	2005	2006	2007	2008	2009	2010	2011	2012	2013	2014	2015	Total
Rex Grossman	1-0	13-3	2-5	0-1								19-12
Kyle Orton	10-5	0-0	2-1	9-6								21-12
Brian Griese		0-0	3-3									3-3
Jay Cutler					7-9	10-5	7-3	10-5	5-6			39-28
Todd Collins						1-0						1-0
Caleb Hanie							0-4					0-4
Josh McCown							1-1		3-2			4-3
Jason Campbell								0-1				0-1
Season Totals	11-5	13-3	7-9	9-7	7-9	11-5	8-8	10-6	8-8			

## **FORMULA FOR QB RATING**

Quarterback Rating uses five factors in determining a rating: attempts, completions, gross yardage, touchdowns and interceptions. It was designed so that a score of 100 would be great with 90 being very good, 80 being good - similar to an A-B-C grading scale. A passer rating of 158.3 is considered perfect.

The following is the formula which works when entered into Microsoft Excel:

A1=ATTEMPTS; B1=COMPLETIONS; C1=GROSS YARDS; D1=TOUCHDOWNS; E1=INTERCEPTIONS



## ANNUAL RECEIVING LEADERS

#### - RECEPTIONS -

Year	Player	No	Yards	TD
2013	Marshall, Brandon	100	1,295	12
2012	Marshall, Brandon	118	1,508	11
2011	Forté, Matt	52	490	1
2010	Forté, Matt	51	547	3
	Knox, Johnny	51	960	5
2009	Olsen, Greg	60	612	8
2008	Forté, Matt	63	477	4
2007	Berrian, Bernard	71	951	5
2006	Muhammad, Muhsin	60	863	5
2005	Muhammad, Muhsin	64	750	4
2004	Jones, Thomas	56	427	0
2003	Booker, Marty	52	715	4
2002	Booker, Marty	97	1,189	6
2001	Booker, Marty	100	1,071	8
2000	Robinson, Marcus	55	738	5
	Kennison, Eddie	55	549	2
1999	Engram, Bobby	88	947	4
1998	Engram, Bobby	64	987	5
1997	Proehl, Ricky	58	753	7
1996	Conway, Curtis	81	1,049	7
1995	Graham, Jeff	82	1,301	4
1994	Graham, Jeff	68	944	4
1993	Waddle, Tom	44	552	1
1992	Davis, Wendell	54	734	2
1991	Davis, Wendell	61	945	6
1990	Muster, Brad	47	452	Ō
1989	Anderson, Neal	50	434	4
1988	McKinnon, Dennis	45	704	3
1987	Anderson, Neal	47	467	3
1986	Gault, Willie	42	818	5
1985	Payton, Walter	49	483	2
1984	Payton, Walter	45	368	0
1983	Payton, Walter	53	607	2
1982	Suhey, Matt	36	333	0
1981	Payton, Walter	41	379	2
1980	Payton, Walter	46	367	1
1979	Williams, Dave	42	354	5
1978	Payton, Walter	50	480	0
1977	Scott, James	50	809	3
1976	Harper, Roland	29	291	1
1975	Rather, Bo	39	685	2
1974	Wade, Charlie	39	683	1
1973	Garrett, Carl	23	292	0
1972	Thomas, Earl	20	365	3
1971	Farmer, George	46	737	5
1970*	Gordon, Dick	71	1,026	13
1969	Wallace, Bob	47	553	5
1968	Gordon, Dick	29	477	4
1967	Gordon, Dick	31	534	5

.,				
Year	Player	No	Yards	TD
1966	Sayers, Gale	34	447	2
1965	Morris, Johnny	53	846	4
1964*	Morris, Johnny	93	1,200	10
1963	Ditka, Mike	59	794	8
1962	Ditka, Mike	58	904	5
	Morris, Johnny	58	889	5
1961	Ditka, Mike	56	1,076	12
1960	Dewveall, Willard	43	804	5
1959	Dooley, Jim	41	580	3
1958	McColl, Bill	35	517	8
1957	Dooley, Jim	37	530	1
1956	Hill, Harlon	47	1,128	11
1955	Hill, Harlon	42	789	9
1954	Hill, Harlon	45	1,124	12
1953	Dooley, Jim	53	841	4
1952	Schroeder, Gene	39	660	6
1951	Hoffman, John	28	394	2
1950	Keane, Jim	36	433	0
1949	Keane, Jim	47	696	6
1948	Keane, Jim	30	414	3
1947*	Keane, Jim	64	910	10
1946	Kavanaugh, Ken	18	337	5
1945	Wilson, George	28	259	3
1944	Wilson, George	24	265	4
1943	Clark, Harry	23	535	7
1942	McLean, Ray	19	571	8
1941	Plasman, Dick	14	283	0
1940	Kavanaugh, Ken	12	276	3
1939	Plasman, Dick	19	403	3
1938	Karr, Bill	14	253	4
1937	McDonald, Lester	11	179	4
1936	Hewitt, Bill	15	358	6
1935	Johnsos, Luke	19	298	4
1934	Hewitt, Bill	10	151	5
1933	Hewitt, Bill	16	273	2
1932	Johnsos, Luke	24	321	2

\*Led NFL

## **ANNUAL LEADERS**



# ANNUAL RECEIVING LEADERS

	٨	n	

- YARDS -									
Year	Player	Yards	No	TD					
2012	Jeffery, Alshon	1,421	89	7					
2012	Marshall, Brandon	1,508	118	11					
2011	Knox, Johnny	727	37	2					
2010	Knox, Johnny	960	51	5					
2009	Hester, Devin	757	57	3					
2008	Hester, Devin	665	51	3					
2007	Berrian, Bernard	951	71	5					
2006	Muhammad, Muhsin	863	60	5					
2005	Muhammad, Muhsin	750	64	4					
2004	Terrell, David	699	42	1					
2003	Booker, Marty	715	52	4					
2002	Booker, Marty	1,189	97	7					
2001	Booker, Marty	1,071	100	8					
2000	Robinson, Marcus	738	55	5					
1999	Robinson, Marcus	1,400	84	9					
1998	Engram, Bobby	987	64	5					
1997	Proehl, Ricky	753	58	7					
1996	Conway, Curtis	1,049	81	7					
1995	Graham, Jeff	1,301	82	4					
1994	Graham, Jeff	944	68	4					
1993	Waddle, Tom	552	44	1					
1992	Davis, Wendell	734	54	2					
1991	Davis, Wendell	945	61	6					
1990	Davis, Wendell	572	39	3					
1989	Morris, Ron	486	30	1					
1988	McKinnon, Dennis	704	45	3					
1987	Gault, Willie	705	35	7					
1986	Gault, Willie	818	42	5					
1985	Gault, Willie	704	33	1					
1984	Gault, Willie	587	34	6					
1983	Gault, Willie	836	40	8					
1982	Moorehead, Emery	363	30	5					
1981	Margerum, Ken	584	39	1					
1980	Scott, James	696	36	3					
1979	Baschnagel, Brian	452	30	2					
1978	Scott, James	759	42	5					
1977	Scott, James	809	50	3					
1976	Scott, James	512	26	6					
1975	Rather, Bo	685	39	2					
1974	Wade, Charles	683	39	1					
1973	Thomas, Earl	343	24	4					
1972	Farmer, George	380	14	2					
1971	Farmer, George	737	46	5					
1970	Gordon, Dick	1,026	71	13					
1969	Wallace, Bob	553	47	5					
1968	Gordon, Dick	477	29	4					
1967	Gordon, Dick	534	31	5					
1966	Jones, Jimmie	504	28	5					
1965	Morris, Johnny	846	53	4					
.500		0-10	00	-					

Year	Player	Yards	No	TD
1964*	Morris, Johnny	1,200	93	10
1963	Ditka, Mike	794	59	8
1962	Ditka, Mike	904	58	5
1961	Ditka, Mike	1,076	56	12
1960	Dewveall, Willard	804	43	5
1959	Dooley, Jim	580	41	3
1958	McColl, Bill	517	35	8
1957	Dooley, Jim	530	37	1
1956	Hill, Harlon	1,128	47	11
1955	Hill, Harlon	789	42	9
1954	Hill, Harlon	1,124	45	12
1953	Dooley, Jim	841	53	4
1952	Schroeder, Gene	660	39	6
1951	Schroeder, Gene	461	24	3
1950	Keane, Jim	433	36	0
1949	Keane, Jim	696	47	6
1948	Keane, Jim	414	30	3
1947	Keane, Jim	910	64	10
1946	McLean, Ray	348	17	2
1945	Kavanaugh, Ken	539	35	6
1944	McLean, Ray	414	19	5
1943	Clark, Harry	535	23	7
1942	McLean, Ray	571	19	8
1941	Kavanaugh, Ken	314	11	6
1940	Kavanaugh, Ken	276	12	3
1939	Plasman, Dick	403	19	3
1938	Karr, Bill	253	14	4
1937	Manske, Eggs	225	9	3
1936	Hewitt, Bill	358	15	6
1935	Johnsos, Luke	298	19	4
1934	Hewitt, Bill	151	10	5
1933	Hewitt, Bill	273	16	2
1932	Johnsos, Luke	321	24	2

\*Led NFL



#### CHICAGO BEARS ANNUAL LEADERS

## ANNUAL PUNT RETURN LEADERS

Year Playe	er	No	Yds	Avg	Year	Player	No	Yds	Avg
2013 Heste	er, Devin	18	256	14.2	1975	Livers, Virgil	42	456	10.9
2012 Heste	er, Devin	40	331	8.3	1974	Hill, Ike	33	183	5.5
2011* Heste	er, Devin	28	454	16.2	1973	Hill, Ike	36	204	5.7
2010* Heste	er, Devin	33	564	17.1	1972	Smith, Ron	26	163	6.3
2009 Heste	er, Devin	24	187	7.8	1971	Smith, Ron	26	194	7.5
2008 Heste	er, Devin	32	198	6.2	1970	Cole, Linzy	14	83	5.9
2007 Heste	er, Devin	42	651	15.5	1969	Lyle, Garry	12	78	6.5
2006* Heste	er, Devin	47	600	12.8	1968	Turner, Cecil	9	19	2.1
2005 Wade	e, Bobby	33	317	9.6	1967	Gordon, Dick	12	82	6.8
2004 McQu	ıarters, R.W.	44	435	9.9	1966	Arnett, Jon	15	58	3.9
2003 McQu	ıarters, R.W.	37	452	12.2	1965	Sayers, Gale	16	238	14.9
2002 Johns	son, Leon	28	288	10.3	1964	Arnett, Jon	19	188	9.9
2001 Johns	son, Leon	28	255	9.1	1963	Morris, Johnny	16	164	10.3
2000 Milbu	ırn, Glyn	35	300	8.6	1962	Morris, Johnny	20	208	10.4
1999 Milbu	ırn, Glyn	30	346	11.5	1961	Morris, Johnny	23	155	6.7
1998 Milbu	ırn, Glyn	25	291	11.6	1960	Morris, Johnny	13	75	5.8
1997 Hugh	es, Tyrone	36	258	7.2	1959*	Morris, Johnny	14	171	12.2
1996 Engra	am, Bobby	31	282	9.1	1958	Morris, Johnny	14	96	6.9
1995 Graha	am, Jeff	23	183	8.0	1957	Drzewiecki, Ron	22	64	2.9
1994 Graha	am, Jeff	15	140	9.3	1956	Jeter, Perry	6	66	11.0
1993 Obee	, Terry	35	289	8.3		Smith, Ray	6	66	11.0
1992 Woolf	ford, Donnell	12	127	10.6	1955	Drzewiecki, Ron	20	100	5.0
1991 Bailey	y, Johnny	36	281	7.8	1954	Stone, Billy	14	40	2.9
1990 Bailey	y, Johnny	36	399	11.1	1953	Macon, Ed	17	68	4.0
1989 Green	n, Mark	16	141	8.8	1952	White, Wilford	23	117	5.1
1988 McKir	nnon, Dennis	34	277	8.1	1951	White, Wilford	14	131	9.4
1987 McKir	nnon, Dennis	40	405	10.1	1950	McAfee, George	33	284	8.6
1986 Barne	es, Lew	57	482	8.5	1949	McAfee, George	24	279	11.6
1985 Taylo	r, Ken	25	198	7.9	1948*	McAfee, George	30	417	13.9
1984 Fishe	r, Jeff	58	492	8.5	1947	McAfee, George	18	261	14.5
1983 McKir	nnon, Dennis	34	316	9.3	1946	Gallarneau, Hugh	10	99	9.9
1982 Fishe	r, Jeff	9	65	7.2	1945	Margarita, Bob	7	66	9.4
1981 Fishe	r, Jeff	43	509	11.8	1944	Grygo, Al	11	100	9.1
1980 Walte	erscheid, Lenny	33	239	7.2	1943	Clark, Harry	10	158	15.8
1979 Schul	bert, Steve	25	238	9.5	1942	Gallarneau, Hugh	9	101	11.2
1978 Schul	bert, Steve	27	229	8.5	1941	McAfee, George	5	158	31.6
1977 Schul	bert, Steve	31	291	9.4					
1976 Livers	s, Virgil	28	205	7.3	*Led	NFL			

## **ALL-TIME BEARS GENERAL MANAGERS**

Phil Emery was named Bears general manager on Jan. 28, 2012. He is just the fifth person to hold the GM position since the franchise was founded in 1920.

The following is a list of all-time Bears general managers:

George S. Halas, Jr. 1963-74 Jim Finks 1974-83 1983-87 Jerry Vainisi 2001-12 Jerry Angelo Phil Emery 2012-Present

#### **ANNUAL LEADERS**



## ANNUAL KICKOFF RETURN LEADERS

/				VIV .					
Year	Player	No	Yds	Avg	Year	Player	No	Yds	Avg
2013	Hester, Devin	52	1,436	27.6	1975	* Payton, Walter	14	444	31.7
2012	Hester, Devin	24	621	25.9	1974	Grandberry, Ken	22	568	25.8
2011	Hester, Devin	33	723	21.9	1973	* Garrett, Carl	16	486	30.4
2010	Manning, Danieal	33	816	24.7	1972	* Smith, Ron	30	924	30.8
2009	Knox, Johnny	32	927	29.0	1971	Smith, Ron	26	671	25.8
2008*	Manning, Danieal	36	1,070	29.7	1970	Turner, Cecil	23	752	32.7
2007	Hester, Devin	43	934	21.7	1969	Sayers, Gale	14	339	24.2
2006	Davis, Rashied	32	753	23.5	1968	Turner, Cecil	20	363	18.2
2005	Azumah, Jerry	32	705	22.0	1967	Sayers, Gale	16	603	37.7
2004	Azumah, Jerry	42	924	22.0	1966	* Sayers, Gale	23	718	31.2
2003*	Azumah, Jerry	41	1,191	29.0	1965	Sayers, Gale	21	660	31.4
2002	Merritt, Ahmad	45	1,029	22.9	1964	Martin, Billy	24	534	22.3
2001	Denson, Autry	23	534	23.2	1963	Bull, Ronnie	7	105	15.0
2000	Milburn, Glyn	63	1,468	23.3	1962	Martin, Billy	25	515	20.6
1999	Milburn, Glyn	61	1,426	23.4	1961	Bivins, Charles	25	669	26.7
1998	Milburn, Glyn	62	1,550	25.0	1960	Galimore, Willie	12	292	24.3
1997	Hughes, Tyrone	43	1,008	23.4	1959	Morris, Johnny	17	438	25.8
1996	Jackson, Jack	27	619	22.9	1958	Morris, Johnny	16	399	24.9
1995	Lewis, Nate	42	904	21.5	1957	Drzewiecki, Ron	13	315	24.2
1994	Lewis, Nate	35	874	25.0	1956	Bingham, Don	17	444	26.1
1993	Conway, Curtis	21	450	21.4	1955	Drzewiecki, Ron	25	591	23.6
1992	Lewis, Darren	23	511	22.2	1954	Jagade, Chick	11	195	17.7
1991	Bailey, Johnny	16	311	19.4	1953	Macon, Ed	13	373	28.7
1990	Bailey, Johnny	23	363	15.8	1952	Macon, Ed	9	299	33.2
1989	Gentry, Dennis	28	667	23.8	1951	Morrison, Fred	13	353	27.2
1988	Gentry, Dennis	27	578	21.4	1950	Hunsinger, Chuck	23	343	14.9
1987	Gentry, Dennis	25	621	24.8	1949	Dreyer, Fred	13	338	26.0
1986*	Gentry, Dennis	20	576	28.8	1948	Minini, Frank	12	370	30.8
1985	Gault, Willie	22	577	26.2	1947	Minini, Frank	11	261	23.7
1984	Cameron, Jack	26	485	18.7	1946	Osmanski, Bill	8	203	25.4
1983	Gault, Willie	13	276	21.2	1945	Margarita, Bob	10	155	15.5
1982	Watts, Rickey	14	330	23.6	1944	Margarita, Bob	12	279	23.3
1981	Williams, Dave	23	486	21.1	1943	Clark, Harry	13	326	25.1
1980	Williams, Dave	27	666	24.7	1942	Gallarneau, Hugh	6	151	25.2
1979	Walterscheid, Lenny	19	427	22.5	1941	McAfee, George	7	223	31.9
1978	Baschnagel, Brian	20	455	22.8					
1977	Baschnagel, Brian	23	557	24.2	*Led	NFL			
1976	Baschnagel, Brian	29	754	26.0					

## **700 CLUB**

The Bears became the first member of the NFL's 700-win club with a 23-10 win over the Jacksonville Jaguars on Dec. 7, 2008. The Bears currently have a combined regular season and playoff record of 739-544-42 (.574). Green Bay joined the Bears in 2011, winning their 700th game during a 15-1 season. The Packers rank second on the list with a record of 725-543-36, followed by the New York Giants who are 677-563-33.



## **ANNUAL INTERCEPTION LEADERS**

Year	Player	No	Yards	Year	Player	No	Yards
2013	Jennings, Tim	4	111	1974	Clemons, Craig	4	84
2012*	Jennings, Tim	9	105	1973	Lyle, Garry	5	62
2011	Moore, D.J.	4	31	1972	Ford, Charlie	7	104
2010	Tillman, Charles	5	127	1971	Ford, Charlie	5	46
	Harris, Chris	5	69	1970	Buffone, Doug	4	33
2009	Bowman, Zackary	6	67	1969	Taylor, Joe	3	37
2008	Payne, Kevin	4	147		Daniels, Dick	3	37
2007	Urlacher, Brian	5	101		Youngblood, George	3	22
2006	Manning, Jr., Ricky	5	113	1968	McRae, Bennie	4	41
	Tillman, Charles	5	32	1967	McRae, Bennie	5	94
2005	Vasher, Nathan	8	145		Petitbon, Richie	5	93
2004	Vasher, Nathan	5	177		Taylor, Roosevelt	5	19
2003	Azumah, Jerry	4	44	1966	Petitbon, Richie	4	34
	Tillman, Charles	4	27	1965	Butkus, Dick	5	84
2002	Brown, Mike	3	16	1964	Caroline, JC	2	84
2001	Brown, Mike	5	81		Whitsell, Dave	2	57
2000	Parrish, Tony	3	81		Taylor, Roosevelt	2	45
1999	Hudson, Chris	3	28		McRae, Bennie	2	44
1998	Harris, Walt	4	41		George, Bill	2	28
1997	Harris, Walt	5	30	1963*	Taylor, Roosevelt	9	172
1996	Woolford, Donnell	6	37	1962	Petitbon, Richie	6	212
1995	Woolford, Donnell	4	21	1961	Whitsell, Dave	6	123
1994	Woolford, Donnell	5	30	1960	Caroline, JC	3	31
1993	Carrier, Mark	4	94	1959	Barnes, Erich	5	67
	Jones, Dante	4	52	1958	Sumner, Charles	6	67
1992	Woolford, Donnell	7	67	1957	Johnson, Jack	4	36
1991	Stinson, Lemuel	4	69	1956	Caroline, JC	6	182
1990*	Carrier, Mark	10	39	1955	Sumner, Charles	7	162
1989	Stinson, Lemuel	4	59	1954	Whitman, SJ	5	117
1988	Jackson, Vestee	8	94	1953	Kindt, Don	6	172
1987	Duerson, Dave	3	0	1952	Dooley, Jim	5	30
1986	Richardson, Mike	7	69	1951	Schroeder, Gene	5	62
1985	Frazier, Leslie	6	119	1950	Davis, Harper	5	59
1984	Fencik, Gary	5	102	1949	McAfee, George	6	76
1983	Frazier, Leslie	7	135	1948	Lujack, Johnny	8	131
1982	Schmidt, Terry	4	39	1947	Mullins, Noah	6	113
1981	Fencik, Gary	6	121	1946	Farris, Tom	4	43
1980	Walterscheid, Lenny	4	84	1945	Margarita, Bob	6	79
1979	Schmidt, Terry	6	44	1944	Grygo, Al	4	79
	Fencik, Gary	6	31	1943	Clark, Harry	5	32
1978	Fencik, Gary	4	77	1942*	Turner, Clyde	8	96
1977	Ellis, Allan	6	23	1941	McAfee, George	6	78
1976	Brupbacher, Ross	7	49	1940	Clark, Harry	4	62
1975	Clemons, Craig	2	109		Famiglietti, Gary	4	18
	Plank, Doug	2	50		McAfee, George	4	50
	Livers, Virgil	2	40		or.i.cc, acorge	-	00
	Ellis Alles	_	4	*Led	NEL		

2 4 \*Led NFL

Ellis, Allan

#### ANNUAL LEADERS



## **ANNUAL PUNTING LEADERS**

Year	Player	No	Avg	Year	Player	No	Avg
2013	Podlesh, Adam	68	40.6	1975	Parsons, Bob	93	39.0
2012	Podlesh, Adam	81	42.0	1974	Parsons, Bob	90	37.8
2011	Podlesh, Adam	89	43.9	1973	Green, Bobby Joe	82	40.5
2010	Maynard, Brad	83	40.1	1972	Green, Bobby Joe	67	41.2
2009	Maynard, Brad	77	41.4	1971	Green, Bobby Joe	77	40.1
2008	Maynard, Brad	96	41.2	1970	Green, Bobby Joe	83	40.9
2007	Maynard, Brad	88	41.8	1969	Green, Bobby Joe	76	39.0
2006	Maynard, Brad	77	44.2	1968	Green, Bobby Joe	27	42.3
2005	Maynard, Brad	96	41.0	1967	Green, Bobby Joe	79	42.9
2004	Maynard, Brad	108	42.9	1966	Green, Bobby Joe	80	41.9
2003	Maynard, Brad	79	41.2	1965	Green, Bobby Joe	58	42.7
2002	Maynard, Brad	87	42.3	1964	Green, Bobby Joe	71	44.5
2001	Maynard, Brad	87	42.6	1963	Green, Bobby Joe	64	46.5
2000	Aguiar, Louie	52	38.8	1962	Green, Bobby Joe	69	43.7
1999	Sauerbrun, Todd	85	40.9	1961	Brown, Ed	59	42.2
1998	Horan, Mike	64	41.3	1960	Brown, Ed	56	39.8
1997	Sauerbrun, Todd	95	43.5	1959	Brown, Ed	64	41.2
1996	Sauerbrun, Todd	78	44.8	1958	Brown, Ed	27	42.2
1995	Sauerbrun, Todd	55	37.8	1957	Brown, Ed	34	40.1
1994	Gardocki, Chris	76	37.8	1956	Brown, Ed	42	39.1
1993	Gardocki, Chris	80	38.5	1955	Brown, Ed	44	40.1
1992	Gardocki, Chris	79	42.9	1954	Bratkowski, Zeke	39	41.0
1991	Buford, Maury	69	40.8	1953	Morrison, Fred	65	42.6
1990	Buford, Maury	76	40.4	1952	Morrison, Fred	64	42.3
1989	Buford, Maury	72	39.5	1951	Morrison, Fred	57	39.0
1988	Wagner, Bryan	79	41.5	1950*	Morrison, Fred	57	43.3
1987	Wagner, Bryan	36	40.6	1949*	Gulyanics, George	29	47.2
1986	Buford, Maury	69	41.3	1948	Gulyanics, George	55	44.2
1985	Buford, Maury	68	42.2	1947*	Gulyanics, George	23	44.8
1984	Finzer, Dave	83	40.1	1946	Luckman, Sid	33	37.4
1983	Parsons, Bob	79	36.9	1945	Luckman, Sid	36	37.4
1982	Parsons, Bob	58	41.3	1944	McEnulty, Doug	25	39.8
1981	Parsons, Bob	114	39.7	1943	Luckman, Sid	34	35.9
1980	Parsons, Bob	79	40.6	1942	Luckman, Sid	24	40.6
1979	Parsons, Bob	92	37.9	1941	Luckman, Sid	13	41.1
1978	Parsons, Bob	96	37.0	1940	Luckman, Sid	27	42.5
1977	Parsons, Bob	80	40.4	1939	Luckman, Sid	27	43.3
1976	Parsons, Bob	99	37.6	*Led N	IFL		

## **COLD-WEATHER GAMES**

Chicago has a reputation for its brisk lakefront weather (see next page), and both Wrigley Field and Soldier Field have hosted at least a few knee-knocking games. However, the NFL Record & Fact Book lists the four coldest NFL games on record, none of which were in Chicago. The four coldest:

- \* -13 degrees (-48 wind chill): 12-31-67, Lambeau Field, Green Bay; NFL Championship Game (Packers 21, Cowboys 17).
- -9 degrees (-59 wind chill): 1-10-82, Riverfront Stadium, Cincinnati; AFC Championship Game (Bengals 27, Chargers 7).
- -1 degree (-23 wind chill): 1-20-08, Lambeau Field; NFC Championship Game (NY Giants 23, Packers 20, ot).
- \* 0 degrees (-32 wind chill): 1-15-94, Rich Stadium, Orchard Park, NY; AFC Divisional Playoff (Bills 29, LA Raiders 23).



#### CHICAGO BEARS ANNUAL LEADERS

## **ANNUAL SACKS LEADERS**

Year	Player	No	Yards	Year	Player	No	Yards
2013	Peppers, Julius	7.5	47.0	1990	Dent, Richard	12.0	101.0
2012	Peppers, Julius	11.5	73.5	1989	Dent, Richard	9.0	64.0
2011	Peppers, Julius	11.0	60.0	1988	McMichael, Steve	11.5	95.0
2010	Idonije, Israel	8.0	66.5	1987	Dent, Richard	12.5	94.0
	Peppers, Julius	8.0	54.0	1986	Dent, Richard	11.5	87.0
2009	Ogunleye, Adewale	6.5	51.5	1985*	Dent, Richard	17.0	133.5
2008	Brown, Alex	6.0	43.0	1984	Dent, Richard	17.5	140.5
2007	Ogunleye, Adewale	9.0	57.0	1983	Hartenstine, Mike	12.0	91.5
2006	Anderson, Mark	12.0	102.0	1982^	Hampton, Dan	7.0	57.0
2005	Ogunleye, Adewale	10.0	55.0	1981	Page, Alan	9.0	84.0
2004	Brown, Alex	6.0	34.5		Hampton, Dan	9.0	77.0
2003	Brown, Alex	5.5	33.5	1980	Hampton, Dan	11.5	108.5
2002	Colvin, Rosevelt	10.5	71.0	1979	Osborne, Jim	10.5	79.0
2001	Colvin, Rosevelt	10.5	64.0	1978	Page, Alan	11.5	94.0
2000	Urlacher, Brian	8.0	49.0	1977	Rydalch, Ron	9.5	81.0
1999	Simmons, Clyde	7.0	49.0	1976	Osborne, Jim	15.0	129.0
1998	Flanigan, Jim	8.5	55.0	1975	Chambers, Wally	14.0	105.0
1997	Flanigan, Jim	6.0	51.0	1974	Chambers, Wally	6.0	53.0
	Minter, Barry	6.0	35.0	1973	Osborne, Jim	10.0	92.0
1996	Spellman, Alonzo	8.0	67.0	1972	Osborne, Jim	5.0	N/A
1995	Flanigan, Jim	11.0	75.0	1971	Holman, Willie	9.0	N/A
1994	Armstrong, Trace	7.5	52.0	1970	Holman, Willie	12.0	N/A
1993	Dent, Richard	13.5	90.0				
1992	McMichael, Steve	10.5	66.5	*Led N	IFL		
1991	Dent, Richard	10.5	72.0	^Beca	me offical NFL stat		

## **WINDY CITY WEATHER**

Chicago has hosted several "Bear Weather" games throughout franchise history. Fifteen of the 20 coldest games in Bears history have taken place in Chicago. The following are the 20 coldest games in team history:

12/3/72	at MIN	-2	11	-19
12/18/83	vs. GB	3	14	-15
12/22/08	vs. GB	2	9	-13
1/10/88	vs. WAS	4	12	-12
12/5/70	at MIN	9	25	-12
11/28/76	at GB	6	11	-9
12/10/95	at CIN	10	16	

Date			Wind	
12/19/04	vs. HOU	12	21	
12/17/89	vs. GB	10	12	-5
12/29/63	vs. NYG	11	11	-3
12/11/77	vs. GB	10	9	-3
1/8/89	vs. SF	17	29	-3
12/23/07	vs. GB	16	22	-2
12/23/90	vs. TB	11	8	

			Wind	
1/5/86	vs. NYG	14	13	0
12/18/05	vs. ATL	12	8	0
12/15/63	vs. DET	15	13	
12/20/81	vs. DEN	14	10	
12/26/93	vs. DET	13	8	2
12/11/94	at GB	15		2
Italics indi	cates play	off aam	e	

Here are the temperatures for a few, famed inclement weather games in the Windy City:

- \* 54 degrees (Rain, fog, S wind 15 mph): Sayers 6 TD game, 12-12-65, Wrigley Field (Bears 61, 49ers 20)
- \* 39 degrees (W wind 23 mph): NFC Championship Game, 1-12-86, Soldier Field (Bears 24, LA Rams 0)
- \* 29 degrees (SW wind 5 mph): "Fog Bowl" Playoff Game, 12-31-88, Soldier Field (Bears 20, Eagles 12)
- \* 20 degrees, (NW wind 23 mph): Regular Season Finale, (Bears must win by 30+ points for playoff berth), 12-16-79, Soldier Field (Bears 42, St. Louis Cardinals 6)
- \* 14 degrees (W wind 13 mph): Divisional Playoff Game, 1-5-86, Soldier Field (Bears 21, Giants 0)
- \* 11 degrees (W wind 11 mph): NFL Championship Game, 12-29-63, Wrigley Field (Bears 14, Giants 10)

## **ALL-TIME 100-YARD RUSHING GAMES**



1.	11/20/77	Payton, vs. MIN		10/7/56	Casares, at GB
2.	10/2/11	Forté, vs. CARW25-205	56.	10/9/05	Jones, at CLE24-137
	10/30/77	Payton, at GBW23-205		11/24/77	Payton, at DETW
	11/3/68	Sayers, at GB	58.	10/9/55	Hoffman, vs. SF18-135
5.	12/18/66	Sayers, vs. MINW17-197	59.	11/30/03	Forsey, vs. ARI
6.	11/3/85	Payton, at GBW		12/17/95	Salaam, vs. TB
	11/13/77	Payton, vs. KCW33-192		9/16/79	Payton, at DAL22-134
8.	12/16/56	Casares, vs. DETW 17-190		12/21/75	Payton, at NO
9.	10/21/01	Thomas, at CINW22-188	63.	11/7/11	Forté, at PHIW
10.	9/14/80	Payton, vs. NOW		10/6/80	Payton, vs. TB
	12/5/76	Payton, at SEAW27-183	65.	11/17/85	Payton, at DAL
12.	9/9/79	Payton, vs. MINW23-182		10/13/85	Payton, at SFW24-132
13.	9/16/62	Galimore, at SF		11/4/56	Casares, at RamsW
14.	9/9/84	Payton, vs. DENW20-179		10/7/34	Feathers, at BrkW14-132
	11/26/81	Payton, at DAL38-179	69.	11/13/83	Payton, vs. PHIW
16.	9/14/86	Payton, vs. PHI W+ 33-176		12/10/67	Sayers, vs. MINT20-131
17.	12/9/84	Payton, vs. GB35-175	71.	12/20/80	Payton, at TBW29-130
18.	12/16/01	Thomas, vs. TBW31-173		12/7/80	Payton, vs. GB
19.	11/27/66	Sayers, vs. ATLW19-172	73.	12/3/44	Margarita, at Card-PittW9-129
20.	10/10/10	Forté, at CARW22-166	74.	12/15/13	Forté, at CLEW24-127
21.	12/20/98	Allen, vs. BALW22-163		10/28/01	Thomas, vs. SFW18-127
	12/11/77	Payton, vs. GBW32-163		11/12/78	Payton, at MIN23-127
23.	10/29/78	Payton, vs. DET23-162		12/17/72	Douglass, at OAK14-127
24.	9/18/83	Payton, at NOL+28-161	78.	11/2/08	Forté, vs. DETW22-126
25.	1/6/02	Thomas, vs. JAXW33-160		11/20/94	Tillman, vs. DETW32-126
	9/18/77	Payton, vs. DETW23-160		10/10/77	Payton, vs. RamsW24-126
27.	12/16/79	Payton, vs. STLW		11/30/69	Sayers, vs. CLE20-126
	10/16/78	Payton, at DENL22-157	82.	11/4/13	Forté, at GBW24-125
29.	10/16/78 9/30/84		82.	11/4/13 9/2/79	Forté, at GB
29.		Payton, at DEN22-157	82. 84.		·
29.	9/30/84	Payton, at DENL22-157 Payton, vs. DALL25-155		9/2/79	Payton, vs. GB
29. 32.	9/30/84 10/7/79	Payton, at DEN		9/2/79 11/6/66	Payton, vs. GB
	9/30/84 10/7/79 10/28/34	Payton, at DEN		9/2/79 11/6/66 10/21/56	Payton, vs. GB       W       36-125         Sayers, vs. DET       T       21-124         Casares, vs. BAL       W       22-124
32.	9/30/84 10/7/79 10/28/34 10/7/84	Payton, at DEN	84.	9/2/79 11/6/66 10/21/56 11/26/33	Payton, vs. GB
32. 33.	9/30/84 10/7/79 10/28/34 10/7/84 10/20/57	Payton, at DEN	84.	9/2/79 11/6/66 10/21/56 11/26/33 <b>9/7/08</b>	Payton, vs. GB
32. 33. 34.	9/30/84 10/7/79 10/28/34 10/7/84 10/20/57 9/19/04	Payton, at DEN	84.	9/2/79 11/6/66 10/21/56 11/26/33 <b>9/7/08</b> 10/5/03	Payton, vs. GB
32. 33. 34.	9/30/84 10/7/79 10/28/34 10/7/84 10/20/57 9/19/04 12/18/83	Payton, at DEN	84.	9/2/79 11/6/66 10/21/56 11/26/33 <b>9/7/08</b> 10/5/03 9/4/88	Payton, vs. GB
32. 33. 34. 35.	9/30/84 10/7/79 10/28/34 10/7/84 10/20/57 9/19/04 12/18/83 9/19/76	Payton, at DEN.	84.	9/2/79 11/6/66 10/21/56 11/26/33 <b>9/7/08</b> 10/5/03 9/4/88 11/27/80	Payton, vs. GB
32. 33. 34. 35.	9/30/84 10/7/79 10/28/34 10/7/84 10/20/57 9/19/04 12/18/83 9/19/76 9/10/89	Payton, at DEN	84.	9/2/79 11/6/66 10/21/56 11/26/33 <b>9/7/08</b> 10/5/03 9/4/88 11/27/80 10/1/78	Payton, vs. GB
32. 33. 34. 35.	9/30/84 10/7/79 10/28/34 10/7/84 10/20/57 9/19/04 12/18/83 9/19/76 9/10/89 <b>10/23/11</b>	Payton, at DEN.       22-157         Payton, vs. DAL.       25-155         Payton, at BUF.	84.	9/2/79 11/6/66 10/21/56 11/26/33 <b>9/7/08</b> 10/5/03 9/4/88 11/27/80 10/1/78 11/26/00	Payton, vs. GB
32. 33. 34. 35.	9/30/84 10/7/79 10/28/34 10/7/84 10/20/57 9/19/04 12/18/83 9/19/76 9/10/89 10/23/11 10/17/76	Payton, at DEN	84.	9/2/79 11/6/66 10/21/56 11/26/33 <b>9/7/08</b> 10/5/03 9/4/88 11/27/80 10/1/78 11/26/00 9/1/97	Payton, vs. GB W 36-125 Sayers, vs. DET 21-124 Casares, vs. BAL W 22-124 Nagurski, vs. Port W 18-124 Forté, at IND W 23-123 Thomas, vs. OAK W 22-123 Anderson, vs. MIA W 24-123 Payton, at DET W+ 18-123 Payton, vs. OAK L+ 27-123 Allen, at NYJ L 25-122 Harris, at GB L 13-122
32. 33. 34. 35.	9/30/84 10/7/79 10/28/34 10/7/84 10/20/57 9/19/04 12/18/83 9/19/76 9/10/89 10/23/11 10/17/76 11/26/78	Payton, at DEN.       22-157         Payton, vs. DAL.       25-155         Payton, at BUF.      W.       39-155         Feathers, vs. GB.      W.       15-155         Payton, vs. NO.      W.       32-154         Galimore, vs. Rams      W.       24-153         Jones, at GB.      W.       23-152         Payton, vs. GB.      W.       30-148         Payton, at SF.      W.       28-148         Anderson, vs. CIN.      W.       21-146         Forté, at TB.      W.      25-145         Payton, at Rams      L.      27-145         Harper, vs. TB.      W.      25-144         Grygo, vs. CRams      W.      13-144	84.	9/2/79 11/6/66 10/21/56 11/26/33 <b>9/7/08</b> 10/5/03 9/4/88 11/27/80 10/1/78 11/26/00 9/1/97 11/24/96	Payton, vs. GB W 36-125 Sayers, vs. DET 21-124 Casares, vs. BAL W 22-124 Nagurski, vs. Port W 18-124 Forté, at IND W 23-123 Thomas, vs. OAK W 22-123 Anderson, vs. MIA W 24-123 Payton, at DET W+ 18-123 Payton, vs. OAK L+ 27-123 Allen, at NYJ L 25-122 Harris, at GB L 13-122 Harris, vs. DET W 27-122
32. 33. 34. 35. 37. 38.	9/30/84 10/7/79 10/28/34 10/7/84 10/20/57 9/19/04 12/18/83 9/19/76 9/10/89 10/23/11 10/17/76 11/26/78 10/29/44	Payton, at DEN.       22-157         Payton, vs. DAL.       25-155         Payton, at BUF.	84.	9/2/79 11/6/66 10/21/56 11/26/33 <b>9/7/08</b> 10/5/03 9/4/88 11/27/80 10/1/78 11/26/00 9/1/97 11/24/96 12/24/95	Payton, vs. GB W 36-125 Sayers, vs. DET 21-124 Casares, vs. BAL W 22-124 Nagurski, vs. Port W 18-124 Forté, at IND W 23-123 Thomas, vs. OAK W 22-123 Anderson, vs. MIA W 24-123 Payton, at DET W+ 18-123 Payton, vs. OAK L+ 27-123 Allen, at NYJ L 25-122 Harris, at GB L 13-122 Harris, vs. DET W 27-122 Salaam, vs. PHI W 30-122
32. 33. 34. 35. 37. 38. 40.	9/30/84 10/7/79 10/28/34 10/7/84 10/20/57 9/19/04 12/18/83 9/19/76 9/10/89 10/23/11 10/17/76 11/26/78 10/29/44 10/27/68 10/15/67	Payton, at DEN	84.	9/2/79 11/6/66 10/21/56 11/26/33 <b>9/7/08</b> 10/5/03 9/4/88 11/27/80 10/1/78 11/26/00 9/1/97 11/24/96 12/24/95 12/19/88 10/16/77	Payton, vs. GB W 36-125 Sayers, vs. DET Z1-124 Casares, vs. BAL W 22-124 Nagurski, vs. Port W 18-124 Forté, at IND W 23-123 Thomas, vs. OAK W 22-123 Anderson, vs. MIA W 24-123 Payton, at DET W+ 18-123 Payton, vs. OAK L+ 27-123 Allen, at NYJ L 25-122 Harris, at GB L 13-122 Harris, vs. DET W 27-122 Salaam, vs. PHI W 30-122 Anderson, at MIN L+ 24-122
32. 33. 34. 35. 37. 38. 40.	9/30/84 10/7/79 10/28/34 10/7/84 10/20/57 9/19/04 12/18/83 9/19/76 9/10/89 10/23/11 10/17/76 11/26/78 10/29/44 10/27/68 10/15/67 12/21/03	Payton, at DEN.       22-157         Payton, vs. DAL.       25-155         Payton, at BUF.	84.	9/2/79 11/6/66 10/21/56 11/26/33 <b>9/7/08</b> 10/5/03 9/4/88 11/27/80 10/1/78 11/26/00 9/1/97 11/24/96 12/24/95 12/19/88 10/16/77 12/25/11	Payton, vs. GB
32. 33. 34. 35. 37. 38. 40.	9/30/84 10/7/79 10/28/34 10/7/84 10/20/57 9/19/04 12/18/83 9/19/76 9/10/89 10/23/11 10/17/76 11/26/78 10/29/44 10/27/68 10/15/67 12/21/03 10/7/90	Payton, at DEN.       22-157         Payton, vs. DAL.       25-155         Payton, at BUF.              Payton, at BUF.              Jones, at GB.              Payton, vs. GB.              Payton, at SF.              Payton, at SF.              Payton, at SF. </td <td>84.</td> <td>9/2/79 11/6/66 10/21/56 11/26/33 <b>9/7/08</b> 10/5/03 9/4/88 11/27/80 10/1/78 11/26/00 9/1/97 11/24/96 12/24/95 12/19/88 10/16/77 12/25/11 <b>10/4/09</b></td> <td>Payton, vs. GB</td>	84.	9/2/79 11/6/66 10/21/56 11/26/33 <b>9/7/08</b> 10/5/03 9/4/88 11/27/80 10/1/78 11/26/00 9/1/97 11/24/96 12/24/95 12/19/88 10/16/77 12/25/11 <b>10/4/09</b>	Payton, vs. GB
32. 33. 34. 35. 37. 38. 40.	9/30/84 10/7/79 10/28/34 10/7/84 10/20/57 9/19/04 12/18/83 9/19/76 9/10/89 10/23/11 10/17/76 11/26/78 10/29/44 10/27/68 10/15/67 12/21/03 10/7/90 10/10/76	Payton, at DEN	84.	9/2/79 11/6/66 10/21/56 11/26/33 <b>9/7/08</b> 10/5/03 9/4/88 11/27/80 10/1/78 11/26/00 9/1/97 11/24/96 12/24/95 12/19/88 10/16/77 12/25/11 <b>10/4/09</b> 11/19/06	Payton, vs. GB W 36-125 Sayers, vs. DET Z1-124 Casares, vs. BAL W 22-124 Nagurski, vs. Port W 18-124 Forté, at IND W 23-123 Thomas, vs. OAK W 22-123 Anderson, vs. MIA W 24-123 Payton, at DET W+ 18-123 Payton, vs. OAK L+ 27-123 Allen, at NYJ L 25-122 Harris, at GB L 13-122 Harris, vs. DET W 27-122 Salaam, vs. PHI W 30-122 Anderson, at MIN L+ 24-122 Payton, at MIN L+ 24-121 Bell, at GB L 23-121 Forté, vs. DET W 12-121 Jones, at NYJ W 23-121
32. 33. 34. 35. 37. 38. 40. 42. 43. 44.	9/30/84 10/7/79 10/28/34 10/7/84 10/20/57 9/19/04 12/18/83 9/19/76 9/10/89 10/23/11 10/17/76 11/26/78 10/29/44 10/27/68 10/15/67 12/21/03 10/7/90 10/10/76 10/2/39	Payton, at DEN	84.	9/2/79 11/6/66 10/21/56 11/26/33 9/7/08 10/5/03 9/4/88 11/27/80 10/1/78 11/26/00 9/1/97 11/24/96 12/24/95 12/19/88 10/16/77 12/25/11 10/4/09 11/19/06 12/2/85	Payton, vs. GB W 36-125 Sayers, vs. DET Z1-124 Casares, vs. BAL W 22-124 Nagurski, vs. Port W 18-124 Forté, at IND W 23-123 Thomas, vs. OAK W 22-123 Anderson, vs. MIA W 24-123 Payton, at DET W+ 18-123 Payton, vs. OAK L+ 27-123 Allen, at NYJ L 25-122 Harris, at GB L 13-122 Harris, vs. DET W 27-122 Salaam, vs. PHI W 30-122 Anderson, at MIN L 22-122 Payton, at MIN L+ 24-122 Bell, at GB L 23-121 Forté, vs. DET W 12-121 Jones, at NYJ W 23-121 Payton, at MIA L 23-121
32. 33. 34. 35. 37. 38. 40.	9/30/84 10/7/79 10/28/34 10/7/84 10/20/57 9/19/04 12/18/83 9/19/76 9/10/89 10/23/11 10/17/76 10/29/44 10/27/68 10/15/67 12/21/03 10/7/90 10/10/76 10/2/39 10/2/77	Payton, at DEN	84.	9/2/79 11/6/66 10/21/56 11/26/33 9/7/08 10/5/03 9/4/88 11/27/80 10/1/78 11/26/00 9/1/97 12/19/88 10/16/77 12/25/11 10/4/09 11/19/06 12/2/85 12/16/62	Payton, vs. GB
32. 33. 34. 35. 37. 38. 40. 42. 43. 44.	9/30/84 10/7/79 10/28/34 10/7/84 10/20/57 9/19/04 12/18/83 9/19/76 9/10/89 10/23/11 10/17/67 10/29/44 10/27/68 10/15/67 12/21/03 10/7/90 10/10/76 10/2/39 10/2/77 9/30/34	Payton, at DEN	84.	9/2/79 11/6/66 10/21/56 11/26/33 9/7/08 10/5/03 9/4/88 11/27/80 10/1/78 11/26/00 9/1/97 11/24/96 12/24/95 12/19/88 10/16/77 12/25/11 10/4/09 11/19/06 12/2/85 12/16/62 10/5/52	Payton, vs. GB W 36-125 Sayers, vs. DET 21-124 Casares, vs. BAL W 22-124 Nagurski, vs. Port W 18-124 Forté, at IND W 23-123 Thomas, vs. OAK W 22-123 Anderson, vs. MIA W 24-123 Payton, at DET W+ 18-123 Payton, vs. OAK L+ 27-123 Allen, at NYJ 25-122 Harris, at GB 13-122 Harris, vs. DET W 30-122 Anderson, at MIN L 22-122 Payton, at MIN L+ 24-122 Bell, at GB 23-121 Forté, vs. DET W 12-121 Jones, at NYJ
32. 33. 34. 35. 37. 38. 40. 42. 43. 44.	9/30/84 10/7/79 10/28/34 10/7/84 10/20/57 9/19/04 12/18/83 9/19/76 9/10/89 10/23/11 10/17/76 10/29/44 10/21/68 10/15/67 12/21/03 10/7/90 10/10/76 10/2/39 10/2/77 9/30/34 11/23/08	Payton, at DEN	84. 87. 92.	9/2/79 11/6/66 10/21/56 11/26/33 9/7/08 10/5/03 9/4/88 11/27/80 10/1/78 11/26/00 9/1/97 11/24/96 12/24/95 12/25/11 10/4/09 11/19/06 12/2/85 12/16/62 10/5/52 9/17/50	Payton, vs. GB W 36-125 Sayers, vs. DET
32. 33. 34. 35. 37. 38. 40. 42. 43. 44.	9/30/84 10/7/79 10/28/34 10/7/84 10/20/57 9/19/04 12/18/83 9/19/76 9/10/89 10/23/11 10/17/76 11/26/7/84 10/15/67 12/21/03 10/19/0 10/10/76 10/2/39 10/2/77 9/30/34 11/23/08 10/23/05	Payton, at DEN	84. 87. 92.	9/2/79 11/6/66 10/21/56 11/26/33 9/7/08 10/5/03 9/4/88 11/27/80 10/1/78 11/26/00 9/1/97 11/24/96 12/24/95 12/24/95 12/25/11 10/4/09 11/19/06 12/2/85 12/16/62 10/5/52 9/17/50 12/1/13	Payton, vs. GB W 36-125 Sayers, vs. DET 7 21-124 Casares, vs. BAL W 22-124 Nagurski, vs. Port W 18-124 Forté, at IND W 23-123 Thomas, vs. OAK W 22-123 Anderson, vs. MIA W 24-123 Payton, at DET W+ 18-123 Payton, vs. OAK L+ 27-123 Allen, at NYJ 25-122 Harris, at GB 13-122 Harris, vs. DET W 27-122 Salaam, vs. PHI W 30-122 Anderson, at MIN L+ 24-122 Bell, at GB L+ 23-121 Forté, vs. DET W 12-121 Jones, at NYJ W 23-121 Payton, at MIA 23-121 Payton, at MIA
32. 33. 34. 35. 37. 38. 40. 42. 43. 44.	9/30/84 10/7/79 10/28/34 10/7/84 10/20/57 9/19/04 12/18/83 9/19/76 9/10/89 10/23/11 10/17/76 11/26/78 10/29/44 10/21/03 10/15/67 12/21/03 10/19/06 10/2/39 10/2/77 9/30/34 11/23/08 10/23/05 9/18/05	Payton, at DEN	84. 87. 92.	9/2/79 11/6/66 10/21/56 11/26/33 9/7/08 10/5/03 9/4/88 11/27/80 10/1/78 11/26/00 9/1/97 11/24/96 12/24/95 12/19/88 10/16/77 12/25/11 10/4/09 11/19/06 12/2/85 12/16/62 10/5/52 9/17/50 12/1/13 11/13/05	Payton, vs. GB
32. 33. 34. 35. 37. 38. 40. 42. 43. 44.	9/30/84 10/7/79 10/28/34 10/7/84 10/20/57 9/19/04 12/18/83 9/19/76 9/10/89 10/23/11 10/17/76 11/26/7/84 10/15/67 12/21/03 10/19/0 10/10/76 10/2/39 10/2/77 9/30/34 11/23/08 10/23/05	Payton, at DEN	84. 87. 92.	9/2/79 11/6/66 10/21/56 11/26/33 9/7/08 10/5/03 9/4/88 11/27/80 10/1/78 11/26/00 9/1/97 11/24/96 12/24/95 12/24/95 12/25/11 10/4/09 11/19/06 12/2/85 12/16/62 10/5/52 9/17/50 12/1/13	Payton, vs. GB W 36-125 Sayers, vs. DET 7 21-124 Casares, vs. BAL W 22-124 Nagurski, vs. Port W 18-124 Forté, at IND W 23-123 Thomas, vs. OAK W 22-123 Anderson, vs. MIA W 24-123 Payton, at DET W+ 18-123 Payton, vs. OAK L+ 27-123 Allen, at NYJ 25-122 Harris, at GB 13-122 Harris, vs. DET W 27-122 Salaam, vs. PHI W 30-122 Anderson, at MIN L+ 24-122 Bell, at GB L+ 23-121 Forté, vs. DET W 12-121 Jones, at NYJ W 23-121 Payton, at MIA 23-121 Payton, at MIA



# CHICAGO BEARS ALL-TIME 100-YARD RUSHING GAMES

	12/17/67	Sayers, at ATLW19-120		10/8/06	Jones, vs. BUF	W	21-110
110.	12/17/89	Anderson, vs. GB12-119		11/7/04	Thomas, at TEN	W	28-110
	11/12/50	Hunsinger, vs. YanksW14-119		9/26/04	Jones, at MIN		
	10/15/39	Osmanski, vs. ChiW		9/29/03	Thomas, vs. GB	L	13-110
113.	11/3/96	Harris, vs. TBW		9/16/84	Payton, at GB	W	27-110
	10/27/85	Payton, vs. MINW19-118		11/28/76	Payton, at GB	W	27-110
	12/5/65	Sayers, at BALW16-118		10/19/75	Adamle, at PIT	L	17-110
116.	11/28/10	Forté, vs. PHIW	170.	12/31/06	Benson, vs. GB	L	13-109
	9/20/87	Anderson, vs. TBW		12/26/04	Jones, at DET	L	22-109
	11/25/84	Payton, at MINW		10/22/95	Salaam, vs. HOU	W	29-109
	10/15/72	Douglass, at CLEW		1/2/83	Payton, at TB	L+	26-109
	11/26/67	Sayers, vs. GB18-117		11/5/78	Payton, vs. SEA	L	18-109
	12/9/56	Casares, vs. ChiW		11/14/76	Payton, vs. GB	W	18-109
	11/18/51	Dottley, vs. GBW		10/26/69	Sayers, vs. Rams		
123.	10/10/11	Forté, at DET22-116	177.	12/11/11	Barber, at DEN		
	11/23/97	Harris, vs. TBW		1/2/05	Jones, vs. GB		
	9/24/89	Anderson, at DETW		10/5/86	Payton, vs. MIN	W	26-108
	9/23/84	Payton, at SEA24-116		9/29/68	Sayers, at MIN		
	11/2/69	Sayers, at MIN20-116		11/11/56	Hoffman, vs. GB	W	18-108
	11/24/57	Casares, at DETW		10/28/56	Jeter, at SF	W	16-108
	11/4/45	Margarita, vs. GBW16-116	183.	10/7/12	Forté, at JAX		
130.	12/8/96	Salaam, vs. STLW		11/25/01	Allen, at MIN		
	12/9/79	Payton, at GBW		11/10/85	Payton, vs. DET		
	11/6/55	Watkins, vs. GB		10/25/81	Payton, vs. SD		
	11/6/55	Casares, vs. GB		11/9/80	Payton, vs. WAS		
134.	10/16/60	Morris, vs. SF	188.	9/25/05	Jones, vs. CIN		
	10/21/34	Feathers, vs. RedsW7-114		10/27/97	Harris, at MIA		
126							
130.	12/26/10	Forté, vs. NYJW19-113		9/8/96	Green, at WAS		
130.	11/12/06	Jones, at NYGW30-113		11/20/83	Payton, at TB	W	22-106
130.	11/12/06 9/7/86	Jones, at NYGW30-113 Payton, vs. CLEW22-113		11/20/83 10/9/66	Payton, at TB Sayers, vs. BAL	W	22-106 18-106
130.	11/12/06 9/7/86 11/4/79	Jones, at NYGW30-113 Payton, vs. CLEW22-113 Payton, vs. DETW22-113	193.	11/20/83 10/9/66 12/25/05	Payton, at TB Sayers, vs. BAL Jones, at GB	W W	22-106 18-106 25-105
130.	11/12/06 9/7/86 11/4/79 9/17/72	Jones, at NYG	193.	11/20/83 10/9/66 12/25/05 10/8/95	Payton, at TB Sayers, vs. BAL Jones, at GB Salaam, vs. CAR	W W W	22-106 18-106 25-105 28-105
130.	11/12/06 9/7/86 11/4/79 9/17/72 12/12/65	Jones, at NYG	193.	11/20/83 10/9/66 12/25/05 10/8/95 12/10/95	Payton, at TB	W W W	22-106 18-106 25-105 28-105
130.	11/12/06 9/7/86 11/4/79 9/17/72 12/12/65 11/28/65	Jones, at NYG	193.	11/20/83 10/9/66 12/25/05 10/8/95 12/10/95 9/25/88	Payton, at TB	W	22-106 18-106 25-105 28-105 22-105 20-105
130.	11/12/06 9/7/86 11/4/79 9/17/72 12/12/65 11/28/65 11/9/58	Jones, at NYG	193.	11/20/83 10/9/66 12/25/05 10/8/95 12/10/95 9/25/88 11/15/81	Payton, at TB		22-106 18-106 25-105 28-105 22-105 20-105
	11/12/06 9/7/86 11/4/79 9/17/72 12/12/65 11/28/65 11/9/58 11/2/58	Jones, at NYG	193.	11/20/83 10/9/66 12/25/05 10/8/95 12/10/95 9/25/88 11/15/81 11/26/78	Payton, at TB		22-106 18-106 25-105 28-105 22-105 20-105 22-105 27-105
	11/12/06 9/7/86 11/4/79 9/17/72 12/12/65 11/28/65 11/9/58 11/2/58 11/10/96	Jones, at NYG	193.	11/20/83 10/9/66 12/25/05 10/8/95 12/10/95 9/25/88 11/15/81 11/26/78 11/16/75	Payton, at TB		22-106 18-106 25-105 28-105 22-105 20-105 22-105 27-105 23-105
	11/12/06 9/7/86 11/4/79 9/17/72 12/12/65 11/28/65 11/9/58 11/2/58 11/10/96 10/21/85	Jones, at NYG	193.	11/20/83 10/9/66 12/25/05 10/8/95 12/10/95 9/25/88 11/15/81 11/26/78 11/16/75 10/6/68	Payton, at TB		22-10618-10625-10528-10520-10522-10522-10527-10523-10515-105
	11/12/06 9/7/86 11/4/79 9/17/72 12/12/65 11/28/65 11/9/58 11/2/58 11/10/96 10/21/85 11/20/83	Jones, at NYG	193.	11/20/83 10/9/66 12/25/05 10/8/95 12/10/95 9/25/88 11/15/81 11/26/78 11/16/75 10/6/68 9/15/68	Payton, at TB		22-10618-10625-10528-10522-10522-10522-10523-10515-105
	11/12/06 9/7/86 11/4/79 9/17/72 12/12/65 11/28/65 11/9/58 11/2/58 11/10/96 10/21/85 11/20/83 12/6/81	Jones, at NYG	193.	11/20/83 10/9/66 12/25/05 10/8/95 12/10/95 9/25/88 11/15/81 11/26/78 11/16/75 10/6/68 9/15/68 10/28/51	Payton, at TB		22-10618-10625-10528-10522-10522-10522-10523-10515-10515-10517-105
	11/12/06 9/7/86 11/4/79 9/17/72 12/12/65 11/28/65 11/9/58 11/2/58 11/10/96 10/21/85 11/20/83 12/6/81 12/1/68	Jones, at NYG		11/20/83 10/9/66 12/25/05 10/8/95 12/10/95 9/25/88 11/15/81 11/26/78 11/16/75 10/6/68 9/15/68 10/28/51 11/25/45	Payton, at TB		22-106 18-106 25-105 28-105 22-105 22-105 27-105 23-105 15-105 15-105 15-105
	11/12/06 9/7/86 11/4/79 9/17/72 12/12/65 11/28/65 11/9/58 11/10/96 10/21/85 11/20/83 12/6/81 12/1/68 11/9/69	Jones, at NYG		11/20/83 10/9/66 12/25/05 10/8/95 12/10/95 9/25/88 11/15/81 11/26/78 11/16/75 10/6/68 9/15/68 10/28/51 11/25/45 9/26/93	Payton, at TB		22-106 18-106 25-105 28-105 22-105 22-105 22-105 23-105 23-105 15-105 15-105 17-105 5-105
	11/12/06 9/7/86 11/4/79 9/17/72 12/12/65 11/28/65 11/9/58 11/2/58 11/10/96 10/21/85 11/20/83 12/6/81 12/1/68 11/9/69 10/14/56	Jones, at NYG		11/20/83 10/9/66 12/25/05 10/8/95 12/10/95 9/25/88 11/15/81 11/26/78 11/16/75 10/6/68 9/15/68 10/28/51 11/25/45 9/26/93 12/26/82	Payton, at TB		22-10618-10625-10522-10522-10522-10523-10515-10515-10517-10528-104
145.	11/12/06 9/7/86 11/4/79 9/17/72 12/12/65 11/28/65 11/9/58 11/2/58 11/10/96 10/21/85 11/20/83 12/6/81 12/1/68 11/9/69 10/14/56 10/21/51	Jones, at NYG		11/20/83 10/9/66 12/25/05 10/8/95 12/10/95 9/25/88 11/15/81 11/26/78 11/16/75 10/6/68 9/15/68 10/28/51 11/25/45 9/26/93 12/26/82 10/3/76	Payton, at TB		22-10618-10625-10522-10522-10522-10523-10515-10515-10517-10528-10420-104
145.	11/12/06 9/7/86 11/4/79 9/17/72 12/12/65 11/28/65 11/9/58 11/2/58 11/10/96 10/21/85 11/20/83 12/6/81 12/1/68 11/9/69 10/14/56 10/21/51 10/29/06	Jones, at NYG	204.	11/20/83 10/9/66 12/25/05 10/8/95 12/10/95 9/25/88 11/15/81 11/26/78 11/16/75 10/6/68 9/15/68 10/28/51 11/25/45 9/26/93 12/26/82 10/3/76 11/18/56	Payton, at TB		22-10618-10625-10522-10522-10522-10523-10515-10515-10517-10528-10420-10418-104
145.	11/12/06 9/7/86 11/4/79 9/17/72 12/12/65 11/28/65 11/9/58 11/2/58 11/10/96 10/21/85 11/20/83 12/6/81 12/1/68 11/9/69 10/14/56 10/21/51 10/29/06 11/2/03	Jones, at NYG	204.	11/20/83 10/9/66 12/25/05 10/8/95 12/10/95 9/25/88 11/15/81 11/26/78 11/16/75 10/6/68 9/15/68 10/28/51 11/25/45 9/26/93 12/26/82 10/3/76 11/18/56 12/30/12	Payton, at TB		22-10618-10625-10522-10522-10522-10523-10515-10515-10515-10528-10420-10418-10427-104
145.	11/12/06 9/7/86 11/4/79 9/17/72 12/12/65 11/28/65 11/9/58 11/2/58 11/10/96 10/21/85 11/20/83 12/6/81 12/1/68 11/9/69 10/14/56 10/21/51 10/29/06 11/2/03 9/22/02	Jones, at NYG	204.	11/20/83 10/9/66 12/25/05 10/8/95 12/10/95 9/25/88 11/15/81 11/26/78 11/16/75 10/6/68 9/15/68 10/28/51 11/25/45 9/26/93 12/26/82 10/3/76 11/18/56 12/30/12 11/4/12	Payton, at TB		22-10618-10625-10528-10522-10522-10527-10523-10515-10515-10528-10420-10418-10427-10427-104210312-103
145.	11/12/06 9/7/86 11/4/79 9/17/72 12/12/65 11/28/65 11/9/58 11/10/96 10/21/85 11/20/83 11/20/83 11/9/69 10/14/56 10/21/51 10/29/06 11/2/03 9/22/02 11/18/90	Jones, at NYG	204.	11/20/83 10/9/66 12/25/05 10/8/95 12/10/95 9/25/88 11/15/81 11/26/78 11/16/75 10/6/68 9/15/68 9/15/68 11/25/45 9/26/93 12/26/82 10/3/76 11/18/56 12/30/12 11/4/12 9/4/83	Payton, at TB		22-10618-10625-10522-10522-10522-10523-10515-10515-10517-10528-10420-10418-10427-104210320-103
145.	11/12/06 9/7/86 11/4/79 9/17/72 12/12/65 11/28/65 11/9/58 11/10/96 10/21/85 11/20/83 12/6/81 12/6/81 12/1/68 11/9/69 10/14/56 10/21/51 10/29/06 11/2/03 9/22/02 11/18/90 12/8/85	Jones, at NYG	204. 208.	11/20/83 10/9/66 12/25/05 10/8/95 12/10/95 9/25/88 11/15/81 11/26/78 11/16/75 10/6/68 9/15/68 10/28/51 11/25/45 9/26/93 12/26/82 10/3/76 11/18/56 12/30/12 11/4/12 9/4/83 10/23/72	Payton, at TB		22-10618-10625-10522-10522-10527-10523-10515-10515-10515-10528-10420-10418-10427-104210312-10320-103
145.	11/12/06 9/7/86 11/4/79 9/17/72 12/12/65 11/28/65 11/9/58 11/10/96 10/21/85 11/20/83 12/6/81 12/6/81 11/9/69 10/14/56 10/21/51 10/29/06 11/2/03 9/22/02 11/18/90 12/8/85 11/4/84	Jones, at NYG	204. 208.	11/20/83 10/9/66 12/25/05 10/8/95 12/10/95 9/25/88 11/15/81 11/26/78 11/16/75 10/6/68 9/15/68 10/28/51 11/25/45 9/26/93 12/26/82 10/3/76 11/18/56 12/30/12 11/4/12 9/4/83 10/23/72 12/9/13	Payton, at TB		22-10618-10625-10522-10522-10527-10523-10515-10515-10515-10515-10528-10420-10418-10427-104210320-10331-10320-102
145.	11/12/06 9/7/86 11/4/79 9/17/72 12/12/65 11/28/65 11/9/58 11/2/58 11/10/96 10/21/85 11/20/83 12/6/81 12/1/68 10/21/68 10/21/51 10/29/06 11/2/03 9/22/02 11/18/90 12/8/85 11/4/84 10/21/79	Jones, at NYG	204. 208.	11/20/83 10/9/66 12/25/05 10/8/95 12/10/95 9/25/88 11/15/81 11/26/78 11/16/75 10/6/68 9/15/68 10/28/51 11/25/45 12/26/82 10/3/76 11/18/56 12/30/12 11/4/12 9/4/83 10/23/72 12/9/13 12/23/07	Payton, at TB		22-10618-10625-10522-10522-10522-10523-10515-10515-10515-10528-10429-10418-10427-104210320-10331-10320-102
145.	11/12/06 9/7/86 11/4/79 9/17/72 12/12/65 11/28/65 11/9/58 11/2/58 11/10/96 10/21/85 11/20/83 12/6/81 12/1/68 10/21/51 10/29/06 11/2/03 9/22/02 11/18/90 12/8/85 11/4/84 10/21/79 11/22/59	Jones, at NYG	204. 208.	11/20/83 10/9/66 12/25/05 10/8/95 12/10/95 9/25/88 11/15/81 11/26/78 11/16/75 10/6/68 9/15/68 10/28/51 11/25/45 9/26/93 12/26/82 10/3/76 11/18/56 12/30/12 11/4/12 9/4/83 10/23/72 12/9/13 12/23/07 11/10/85	Payton, at TB		22-10618-10625-10522-10522-10522-10523-10515-10515-10515-10528-10418-10421-10418-10421-10320-10331-10320-10230-10230-102
145.	11/12/06 9/7/86 11/4/79 9/17/72 12/12/65 11/28/65 11/9/58 11/2/58 11/10/96 10/21/85 11/20/83 12/6/81 12/1/68 10/21/68 10/21/51 10/29/06 11/2/03 9/22/02 11/18/90 12/8/85 11/4/84 10/21/79	Jones, at NYG	204. 208.	11/20/83 10/9/66 12/25/05 10/8/95 12/10/95 9/25/88 11/15/81 11/26/78 11/16/75 10/6/68 9/15/68 10/28/51 11/25/45 12/26/82 10/3/76 11/18/56 12/30/12 11/4/12 9/4/83 10/23/72 12/9/13 12/23/07	Payton, at TB		22-10618-10625-10522-10522-10522-10523-10515-10515-10515-10528-10420-10421032103210331-10320-10330-10216-10220-102

#### **ALL-TIME 100-YARD RUSHING GAMES**



	10/12/80	Payton, at MIN	L	23-102
	12/7/58	Casares, vs. Chi	W	22-102
	10/22/39	Maniaci, at NYG	L	15-102
220.	1/3/10	Forté, at DET	W	23-101
	9/16/07	Benson, vs. KC	W	24-101
	10/12/97	Harris, vs. GB	L	27-101
	11/17/91	Muster, at IND	W	15-101
	9/9/90	Anderson, vs. SEA	W	20-101
	12/11/83	Suhey, at MIN	W	17-101
	10/19/80	Payton, vs. DET	W	27-101
	9/3/78	Payton, vs. STL	W	26-101
	12/4/77	Payton, at TB	W	33-101

	10/21/74	Garrett, vs. GB	W	23-101
	11/29/42	Famiglietti, vs. CRams	W	12-101
	10/10/34	Feathers, at PIT	W	8-101
232.	10/9/94	Tillman, vs. NO	W	23-100
	12/16/90	Anderson, at DET	L	22-100
	11/19/89	Anderson, vs. TB	L	15-100
	10/14/84	Payton, at STL	L	23-100
	11/4/73	Douglass, at GB	W	19-100
	11/20/49	Hoffman, at WAS	W	15-100

+ Overtime game

12	ruchare	in	333	games*
42	Tustiers	ш	233	uailles"

237 total 100-yard games (four games -see below- have had multiple 100-yard rushers)

10 games have gone into overtime; two have ended in a tie (before OT was adopted).

#### TOTAL: 167-59-2 (.737)

At home: 104-22-2 (.820) On the road: 63-37-0 (.630)

#### TWO 100-YARD RUSHERS:

11/6/55 vs. GB -- Casares, Watkins (W) 11/26/78 vs. TB -- Payton, Harper (W) 11/20/83 at TB -- Payton, Suhey (W) 11/10/85 vs. DET -- Payton, Suhey (W)

#### BY MONTH:\*

September	26-14-0 (.650)
October	43-20-0 (.683)
November	58-12-1 (.824)
December	37-15-1 (.708)
January	2-2-0 (.500)

#### 100-YARD PLAYOFF GAMES: 123 -- Jones, vs. NO, 1/21/07

119 -- McAfee, vs. GB, 12/14/41 112 -- Jones, vs. IND, 2/4/07 109 -- Osmanski, at WAS, 12/8/40 104 -- Payton, at WAS, 12/30/84

# 102 -- Anderson, vs. NO, 1/6/91

at Green Bay	13-3	(.813)
at San Francisco	4-1	(008.)
at Tampa Bay^	5-1	(.833)
at Detroit	9-3	(.750)
at Minnesota	4-9	(.308)

^2011 game played in London

BY RUSHER:*	
Adamle, Mike	0-1
Allen, James	2-1
Anderson, Neal	10-4
Barber, Marion	0-1
Bell, Kahlil	0-1
Benson, Cedric	1-1
Casares, Rick	12-1
Dottley, John	3-1
Douglass, Bobby	2-1
Famiglietti, Gary	1-0
Feathers, Beattie	5-0
Forsey, Brock	1-0
Forté, Matt	17-3
Galimore, Willie	2-0
Garrett, Carl	1-0
Green, Robert	0-1
Grygo, Al	1-0
Gulyanics, George	1-0
Harper, Roland	1-0
Harris, Raymont	4-4
Harrison, Jim	1-1
Hoffman, John	2-1
Hunsinger, Chuck	1-0
Jeter, Perry	1-0
Jones, Thomas	8-5
Maniaci, Joe	1-1
Marconi, Joe	1-0
Margarita, Bob	2-0
McAfee, George	1-0
Morris, Johnny	1-0
Muster, Brad	1-0
Nagurski, Bronko	1-0
Osmanski, Bill	2-0
Payton, Walter	53-24
Peterson, Adrian	2-0
Piccolo, Brian	1-0
Salaam, Rashaan	5-1
Sayers, Gale	12-6-2

Y TEAM:*	
Arizona Cardinals	1-0
St. Louis Cardinals	2-1
Chicago Cardinals	3-1
Pittsburgh-Chi.Cards	1-0
Atlanta Falcons	3-2
Baltimore Ravens	2-0
Brooklyn Dodgers	1-0
Buffalo Bills	2-0
Carolina Panthers	3-0
Cincinnati Bengals	2-2
Cincinnati Reds	2-0
Cleveland Browns	3-2
Dallas Cowboys	2-4
Denver Broncos	2-3
Detroit Lions	21-4-1
Portsmouth Spartans	1-0
Green Bay Packers	28-11
Indianapolis Colts	3-0
Baltimore Colts	3-1
Jacksonville Jaguars	2-0
Kansas City Chiefs	2-0
Miami Dolphins	2-1
Minnesota Vikings	12-10-1
New Orleans Saints	5-3
New York Giants	2-1
New York Jets	2-1
New York Yanks	1-0
Oakland Raiders	1-2
LA Raiders	1-0
Philadelphia Eagles	5-0
Pittsburgh Steelers	3-1
Pittsburgh Pirates	1-0
St. Louis Rams	2-0
Los Angeles Rams	6-3
Cleveland Rams	2-0
San Diego Chargers	2-0
San Francisco 49ers	11-2
Seattle Seahawks	2-2
Tampa Bay Buccaneers	14-2
Tennessee Titans	2-0
Houston Oilers	1-0

\*Does not include post-season

3-0

2-0

1-0

Suhey, Matt

Thomas, Anthony

Tillman, Lewis

Watkins, Bobby

Washington Redskins

4-2



# CHICAGO BEARS **ALL-TIME 100-YARD RECEIVING GAMES**

1.	12/1/13	Jeffery, at MINL+12-249		12/5/54	Dooley, at Chi	W	5-144
2.	10/6/13	Jeffery, vs. NO L 10-218		10/10/54	Hill, vs. BAL	W	3-144
3.	10/31/54	Hill, at SF7-214		10/12/47	Kavanaugh, vs. PHI	W	2-144
4.	11/18/62	J. Morris, at DALW	57.	12/26/99	Engram, at STL	L	13-143
5.	9/8/02	Booker, vs. MINW8-198	58.	10/11/98	Engram, at ARZ	L	5-142
	10/21/56	Hill, vs. BALW9-198		10/10/77	Scott, vs. Rams	W	2-142
7.	11/25/56	Hill, at NYGT7-195		12/13/70	Farmer, vs. GB	W	9-142
8.	10/23/49	Keane, at NYGL14-193		10/28/56	Hill, at SF	W	7-142
9.	11/12/61	Ditka, vs. GB9-190	62.	10/7/02	Booker, vs. GB	L	12-141
10	. 11/8/64	J. Morris, vs. BAL 10-183		10/29/72	Farmer, at STL	W	5-141
11.	11/19/67	Gordon, vs. STLW4-178		10/13/46	McLean, vs. Rams	T	6-141
12	10/29/50	Kavanaugh, at NYGL8-177	65.	12/6/98	Engram, at MIN	L	9-140
13	. 10/19/81	M. Anderson, at DET 6-176		10/4/81	Margerum, at MIN	L	10-140
14	9/28/86	Gault, at CIN		10/19/80	Scott, vs. DET	W	3-140
	12/11/49	Hoffman, vs. ChiW8-174		9/26/54	Hill, at DET	L	4-140
16	12/15/63	J. Morris, at DETW8-171	69.	11/10/13	Marshall, vs. DET	L	7-139
17.	12/19/99	Robinson, vs. DETW 11-170		10/10/71	Gordon, vs. NO	W	8-139
18	. 10/25/64	Ditka, at WASL	71.	10/1/12	Marshall, at DAL	w	7-138
19	12/2/12	Marshall, vs. SEAL+ 10-165		11/18/45	Kavanaugh, vs. DET	L	6-138
	11/18/01	Booker, at TBW	73.	10/22/95	Graham, vs. HOU	W	9-137
21	11/27/97	Proehl, at DETL4-164		12/11/49	Kavanaugh, vs. Chi	W	6-137
	10/25/53	Dooley, at RamsL6-164	75.	10/23/94	Graham, at DET	L	7-136
23	. 11/20/60	Dewveall, vs. DETW6-163		12/23/91	Davis, at SF	L	6-136
	11/21/99	Robinson, at SD		10/17/99	Robinson, vs. PHI	L	4-136
25	. 12/14/47	Keane, vs. ChiL7-161	78.	9/20/64	J. Morris, at MIN	W	10-135
	10/31/99	Robinson, at WAS9-161	79.	11/14/99	Booker, vs. MIN	L	7-134
27	. 12/9/12	Marshall, at MIN L 10-160	80.	11/16/87	Gault, at DEN	L	5-133
28	. 11/15/70	Gordon, at GBL5-158		9/19/85	McKinnon, at MIN	W	4-133
29	. 11/24/02	Booker, vs. DETW		11/18/62	Ditka, at DAL	W	7-133
	10/5/86	Ortego, vs. MIN		10/17/54	Dooley, vs. SF	L	6-133
	12/7/47	McAfee, vs. Rams 9-157	84.	11/9/97	Proehl, at MIN	L	9-132
32	. 12/9/62	Ditka, vs. RamsW		10/14/62	Ditka, vs. SF	L	8-132
33	. 11/27/94	Graham, at ARZW+8-154	86.	9/25/83	Gault, at BAL	L+	5-130
34	. 9/12/10	Forté, vs. DETW7-151		9/23/61	Ditka, at Rams	W	5-130
	10/30/55	Hill, at RamsW8-151	88.	12/4/83	Gault, at GB	L	4-129
36	. 12/28/09	Aromashodu, vs. MIN W+7-150		10/1/50	Keane, at GB	L	8-129
	12/16/51	Schroeder, vs. ChiL4-150		11/2/47	Kavanaugh, at Bos	W	8-129
38	. 10/15/61	Galimore, vs. BALW7-149	91.	12/19/71	Farmer, vs. MIN	L	7-128
39	. 9/12/94	Conway, at PHIL7-148		11/25/62	Coia, at BAL	W	6-128
	11/23/52	Stone, vs. DETW4-148	93.	10/16/49	Keane, vs. PHI	W	8-127
	11/14/99	Robinson, vs. MINL7-148	94.	9/12/04	Terrell, vs. DET	L	5-126
42	. 11/11/79	Watts, vs. RamsW		10/1/00	Robinson, at GB	W	2-126
	10/25/70	Farmer, vs. DETL6-147		9/22/96	Conway, at DET	L	8-126
	12/15/68	Gordon, vs. GBL6-147		11/12/95	Conway, at GB	L	6-126
	10/11/64	J. Morris, vs. Rams		12/7/80	Watts, vs. GB	W	4-126
	10/11/59	Hill, vs. RamsL5-147		10/4/42	McLean, at CRams	W	5-126
47	. 9/19/85	Gault, at MINW6-146	100.	12/17/06	Clark, vs. TB	W+	7-125
	11/24/63	Ditka, at PITT	101.		Lloyd, vs. TB	L+	6-124
	11/10/46	Kavanaugh, at RamsW6-146		9/22/63	Ditka, at MIN		
	11/12/44	McLean, vs. BosW		10/9/60	J. Morris, vs. Rams	W	3-124
51	. 11/27/11	Knox, at OAKL4-145	104.	11/12/06	Muhammad, at NYG	W	7-123
	9/24/95	Graham, at STLL6-145		9/27/98	Engram, vs. MIN	L	6-123
53	. 10/7/12	Marshall, at JAXW		12/7/75	Rather, vs. DET	W	4-123

# ALL-TIME 100-YARD RECEIVING GAMES



							•
	11/14/65	J. Morris, vs. STLW5-123		12/2/62	J. Morris, vs. NYG	L	6-112
	11/19/61	J. Morris, at SF4-123	161.	12/8/96	Timpson, vs STL	W	6-111
	11/23/58	McColl, at DETW		10/13/96	Conway, at NO	L	7-111
110.	11/4/12	Marshall, at TENW9-122		11/5/95	Graham, vs. PIT	L	5-111
	10/14/62	J. Morris, vs. SF4-122		10/22/95	Conway, vs. HOU	W	3-111
	10/19/47	Keane, vs. DETW		11/3/57	Hill, at Rams	W	4-111
113.	11/18/56	Hill, vs. RamsW5-121	166.	9/3/95	Conway, vs. MIN	W	5-110
	11/11/56	Hill, vs. GB		10/15/89	Gentry, vs. HOU	L	6-110
	11/21/99	Engram, at SDW8-121		10/13/63	Ditka, at Rams	W	9-110
116.	10/17/10	Knox, vs. SEA5-120		11/7/54	Hoffman, vs. GB	W	9-110
	11/12/09	Forté, at SFL8-120		10/24/54	McColl, at Rams	L	8-110
	12/22/96	Conway, at TB9-120		11/19/39	Manske, vs. PHI	W	2-110
	10/8/61	Ditka, at DET	172.	12/30/12	Bennett, at DET	W	5-109
120.	9/9/12	Marshall, vs. INDW 9-119		12/14/97	Conway, at STL		
	10/29/78	Payton, vs. DETL7-119		11/19/95	Graham, vs. DET	L	5-109
	12/20/70	Gordon, at NO		10/4/64	J. Morris, at SF	L	7-109
	12/13/53	Dooley, vs. ChiL8-119		11/28/54	Hill, vs. Rams		
124.	9/24/06	Muhammad, at MIN		11/29/42	McLean, vs. CRams	W	4-109
	11/16/97	Proehl, vs NYJL11-118	178.	10/1/06	Berrian, vs. SEA		
	11/29/42	Pool, vs. CRams		11/12/95	Graham, at GB		
127.	11/24/13	Marshall, vs. STL L 10-117		12/6/69	Gordon, at SF		
	9/18/11	Forté, at NO L 10-117	181.	11/4/13	Marshall, at GB		
	12/5/54	Hill, at Chi6-117		9/29/13	Jeffery, at DET		
	11/14/54	Hill, vs. CLE3-117		11/11/12	Marshall, vs. HOU		
	12/13/53	Hensley, vs. ChiL4-117		12/30/01	Bates, at DET		
	10/23/38	Manske, vs. CRamsL6-117		9/3/95	Graham, vs. MIN		
133.	10/3/04	Terrell, vs. PHI9-116		9/28/81	Payton, vs. Rams		
	11/13/88	Gentry, at WASW		11/24/77	Payton, at DET		
	11/9/86	Gault, at TB		11/22/70	Gordon, vs. BUF		
	9/15/74	Wade, vs. DET		11/15/64	J. Morris, at Rams		
	9/25/65	J. Morris, at Rams		10/20/63	J. Morris, at SF		
	10/17/54	Hill, vs. SF4-116		10/22/61	Ditka, vs. SF		
139.	12/7/03	Booker, at GB5-115		9/25/55	Hill, at BAL		
	12/30/01	Booker, at DETW9-115	193.	11/24/02	White, vs. DET		
	12/7/97	Conway, vs. BUF		10/4/98	Penn, vs. DET		
	9/11/83	Payton, vs. TB		11/22/92	Davis, vs. GB		
	9/26/71	Gordon, at MIN		10/6/91	R. Morris, vs. WAS		
	10/9/60	Dewveall, vs. Rams W6-115		12/19/88	McKinnon, at MIN		
	10/19/52	Schroeder, vs. SF4-115		11/27/80	Scott, at DET	W+	6-106
	11/20/49	Kavanaugh, at WASW4-115		12/5/76	Scott, at SEA	W	3-106
	12/5/37	McDonald, vs. Chi		9/27/64	Ditka, at BAL		
148.	11/10/13	Jeffery, vs. DET L 9-114		9/28/52	Schroeder, at GB		
	10/7/01	Robinson, at ATLW9-114		9/22/40	Swisher, at GB		
	10/18/92	Waddle, vs. TB	203.	10/20/13	Jeffery, at WAS		
	10/6/85	Moorehead, at TBW8-114		11/11/90	Davis, vs. ATL		
	10/13/74	Rather, at ATLL6-114		10/22/78	Scott, at TB		
153.	9/15/13	Marshall, vs. MIN		12/3/67	Gordon, at SF		
	10/8/78	Scott, at GB9-113		10/8/61	Farrington, at DET		
	10/2/77	Rather, vs. NOL6-113		11/29/59	Dewveall, at Chi		
	12/12/65	Jones, vs. SF	209.	9/8/13	Marshall, vs. CIN		
	11/13/55	Hill, vs. Rams		12/5/10	Bennett, at DET		
	10/3/43	Geyer, at DETW		11/26/06	Berrian, at NE		
159.	9/29/74	Wade, at MINL6-112		9/21/80	Watts, vs. MIN		
		, <u>.                                  </u>					



# CHICAGO BEARS ALL-TIME 100-YARD RECEIVING GAMES

	10/21/79	Baschnagel, at MINL4-104		9/30/56	Hill, at BAL4-102
	10/3/65	Sayers, at GB5-104		10/26/47	Keane, at WASW9-102
	12/4/60	Coia, at GB	231.	10/25/09	Hester, at CINL8-101
	11/25/45	Margarita, vs. PITW6-104		10/6/96	Conway, vs GB9-101
217.	9/18/83	Gault, at NOL+4-103		12/11/60	Dooley, at CLE
	12/16/79	Watts, vs. STLW6-103	234.	12/9/13	Marshall, vs. DALW6-100
	11/9/47	Kavanaugh, vs. GBW4-103		11/30/03	Gage, vs. ARI
	10/3/99	Conway, vs. NOW8-103		12/10/00	Kennison, vs. NEW8-100
221.	11/18/07	Berrian, at SEA9-102		10/27/97	Conway, at MIAW6-100
	9/10/06	Muhammad, at GBW6-102		11/29/92	Waddle, at CLEL4-100
	12/17/95	Graham, vs. TBW5-102		12/6/69	Wallace, at SF10-100
	9/23/91	Waddle, vs. NYJW+8-102		11/26/64	J. Morris, at DET
	11/8/87	N. Anderson, at GBW5-102		10/21/62	Ditka, vs. BALW4-100
	12/26/82	Payton, at RamsW5-102		11/24/40	Kavanaugh, vs. CRamsW3-100
	12/17/61	Ditka, vs. MINW8-102			
	10/27/57	Hill, at SF5-102		+0vertime	game

# TOP INDIVIDUAL PRO BOWL SELECTIONS

Former Bears linebacker Mike Singletary is the franchise's all-time leader in Pro Bowl selections, earning 10 appearances during his 12-year career (1981-92). Since the first Bears players earned Pro Bowl honors in 1951, a total of 86 Bears players have earned a total of 226 Pro Bowl selections.

Listed below are all Bears players who have earned at least one Pro Bowl selection. If there are two numbers listed, the first number is number of selections with Chicago, the second is overall Pro Bowl honors.

Name, Pos	Pro Bow	ls	Name, Pos P	ro Bo	wis	Name, Pos	Pro Bowls
Mike Singletary, LB	10		Harlon Hill, WR	3		Mike Brown, S	
Walter Payton, RB	9		Brendon Ayanbadejo, S1	2	3	JC Caroline, HB	
Doug Atkins, DE	8		Wilber Marshall, LB	2	3	Fred Davis, T	
Dick Butkus, LB	8		Mark Bortz, G	2		John Dottley, RB	
Bill George, LB	8		Ray Bray, G	2		Allan Ellis, CB	
Brian Urlacher, LB	8		Ed Brown, QB	2		Willie Galimore, RB	
Lance Briggs, LB	7		Jim Covert, T	2		Shaun Gayle, S	
Jay Hilgenberg, C	7		Gary Fencik, S	2		Kline Gilbert, T	
Stan Jones, G	7		Matt Forté, RB	2		Robbie Gould, PK	
Olin Kreutz, C	6		Dick Gordon, WR	2		Corey Graham, ST	
Rick Casares, RB	5		Jack Hoffman, E	2		Bobby Joe Green, P	
Mike Ditka, TE	5		Johnny Lujack, QB	2		Alshon Jeffery, WR	
Joe Fortunato, LB	5		Brandon Marshall, WR	2	5	Don Kindt, HB	
Gale Sayers, RB	5		Steve McMichael, DT	2		Johnny Knox, KR	
Neal Anderson, RB	4		Johnny Morris, FL	2		Joe Marconi, RB	
George Connor, T/LB	4		Charles Tillman, CB	2		Kyle Long, G	
Richard Dent, DE	4		Bulldog Turner, C/LB	2		Jim McMahon, QB	
Dave Duerson, S	4		Roosevelt Taylor, DB	2		Henry Melton, DT	
Dan Hampton, DE/DT	4		Tim Jennings, CB	2		McNeil Moore, HB	
Richie Petitbon, DB	4		Ruben Brown, G		9	Mike Pyle, C	
Ed Sprinkle, DE	4		Erich Barnes, DB		6	Gene Schroeder, E	
Fred Williams, DT	4		Ted Washington, DT		4	Ron Smith, KR	
Julius Peppers, DE	3	8	Glyn Milburn, KR		2	Larry Strickland, C	
Dick Barwegan, G	3	4	Bill Wade, QB		2	Cecil Turner, KR	
Mark Carrier, S	3		Larry Whigham, S		2	Nathan Vasher, CB	
Wally Chambers, DT	3		Jerry Azumah, KR			Bill Wightkin, T	
Tommie Harris, DT	3		Todd Bell, S			James Williams, T	
Devin Hester, KR	3		Bill Bishop, T			Otis Wilson, LB	
			Marty Booker, WR			Donnell Woolford, CB	

# ALL-TIME 100-YARD RECEIVING GAMES



1-0

3-1

1-0

69 receivers in 223 games\*

242 total 100-yard games (19 games -see below- have had multiple 100-yard receivers)

10 games have gone into overtime; three have ended in a tie (before OT was adopted).

### TOTAL: 121-99-3 (.549)

At home: 65-40-1 (.618) On the road: 56-59-2 (.487)

## TWO 100-YARD RECEIVERS:

11/29/42 vs. ClevR -- McLean, Pool (W) 12/11/49 vs. Chi -- Hoffman, Kavanaugh (W) 12/13/53 vs. Chi -- Dooley, Hensley (L) 10/17/54 vs. SF -- Dooley, Hill (L) 12/5/54 at Chi -- Dooley, Hill (W) 10/9/60 vs. Rams -- Dewveall, Morris (W) 10/8/61 at DET -- Ditka, Farrington (W) 10/14/62 vs. SF -- Ditka, Morris (L) 11/18/62 at DAL -- Ditka, Morris (W) 12/6/69 at SF -- Gordon, Wallace (L) 9/19/85 at MIN -- Gault, McKinnon (W) 9/3/95 vs. MIN -- Conway, Graham (W) 10/22/95 vs. HOU -- Conway, Graham (W) 11/12/95 at GB -- Conway, Graham (L) 11/14/99 vs. MIN -- Booker, Robinson (L) 11/21/99 at SD -- Engram Robinson (W) 12/30/01 at DET -- Booker, Bates (W) 11/24/02 vs. Det -- Booker, White (W) 11/10/13 vs. DET -- Marshall, Jeffery (L)

# BY MONTH:

September 18-18-0 (.500) October 32-38-1 (.472) 40-22-2 (.641) November December 26-18-0 (.591)

# 100-YARD PLAYOFF GAMES:

129 - Gault, vs. NE. 1/26/86 122 - Magnani, vs. WAS, 12/26/43 113 - Olsen, vs. SEA, 1/16/11 108 - McKinnon, vs. PHI, 12/31/88 105 - Berrian, vs. SEA, 1/14/07 104 - Waddle, vs. DAL, 12/29/91

ON THE ROAD:	(five games min	
at Green Bay	6-9	(.400)
at Detroit	12-6	(.667)
at Minnesota	6-7	(.462)
at LA Rams	7-3	(.700)
at San Francisco	3-7	(.300)

Anderson, Marcus, WR	0-
Anderson, Neal, RB	1-
Aromashodu, Devin, WR	1-

BY RECEIVER:\*

Baschnagel, Brian, WR 0-1 1-0 Bates, D'Wayne, WR Bennett, Earl, WR 2-0 Berrian, Bernard, WR Booker, Marty, WR 4-3 Clark, Desmond, TE 1-0 Coia, Angelo, HB Conway, Curtis, WR 6-6 Davis, Wendell, WR

Dewveall, Willard, E 3-0 9-4-1 Ditka, Mike, TE Dooley, Jim, E 1-4 Engram, Bobby, WR 1-4 Farmer, George, WR 2-2 Farrington, John, E 1-0 Forté, Matt. RB 1-2 Gage, Justin, WR 1-0 1-0 Galimore, Willie, HB

Gault, Willie, WR 3-4 Gentry, Dennis, WR Geyer, Bill, HB 1-0 Gordon, Dick, WR 6-3 Graham, Jeff, WR 4-5 Hensley, Dick, E N-1 Hester, Devin, WR Hill, Harlon, E 11-7-1 Hoffman John F 2-0

0-5

1-0

7-2

3-3

1-0

0-2

N-1

1-0

N-1

8-5

N-1

1-1

1-0

1-1

1-0

8-7

N-1

3-0

1-0

3-2

1-0

1-0

3-0-1

Kavanaugh, Ken, E Keane, Jim, E Kennison, Eddie, WR Knox, Johnny, WR Lloyd, Brandon, WR Manske, Edgar "Eggs", E Margarita, Bob. HB Margerum, Ken, WR

Jeffery, Alshon, WR

Jones, Jimmy, E

Marshall, Brandon, WR McAfee, George, HB McColl, Bill, E McDonald, Lester, E McKinnon, Dennis, WR McLean, Ray, HB Moorehead, Emery, TE

Morris, Johnny, WR Morris Ron WR Muhammad, Muhsin, WR Ortego, Keith, WR Payton, Walter, RB

Penn, Chris, WR Pool, Hampton, E Proehl, Ricky, WR 0-3 Rather, Bo. WR 1-2 4-3 Robinson, Marcus, WR Sayers, Gale, RB 0-1 Schroeder, Gene, E 1-2 Scott, James, WR 4-2

Stone, Billy, HB

Watts, Rickey, WR

White, Dez, WR

Swisher, Bob, HB 1-0 Terrell, David, WR 0-2 Timpson, Michael, WR 1-0 Waddle, Tom, WR 2-1 Wade Charles WR 1-1 Wallace, Bob, E N-1

BY TEAM:*	
Arizona Cardinals	2-
St. Louis Cardinals	4-0
Chicago Cardinals	4-3
Atlanta Falcons	2-
Baltimore Colts	5-
Boston Yanks	2-0
Buffalo Bills	2-0
Cincinnati Bengals	2-
Cleveland Browns	0-
Dallas Cowboys	3-0
Denver Broncos	0-
Detroit Lions	20-1
Green Bay Packers	11-1:
Houston Texans	0-
Houston Oilers	1-
Indianapolis Colts	1-0
Jacksonville Jaguars	1-0
Miami Dolphins	1-0
Minnesota Vikings	11-13
New England Patriots	1-
New Orleans Saints	3-
New York Giants	1-3-
New York Jets	1-
Oakland Raiders	0-
Philadelphia Eagles	3-3
Pittsburgh Steelers	1-1-
St. Louis Rams	2-
Los Angeles Rams	15-6-
Cleveland Rams	3-
San Diego Chargers	1-1
San Francisco 49ers	5-1
Seattle Seahawks	2-
Tampa Bay Buccaneers	7-
Tennessee Titans	1-1
Washington Redskins	3-

\*Does not include post-season



# CHICAGO BEARS ALL-TIME 300-YARD PASSING GAMES

1.	12/11/49	Lujack, vs. ChiW	39-24-468	32.	9/9/12	Cutler, vs. INDW	35-21-333
2.	11/18/62	Wade, at DALW	46-28-466		10/9/60	Brown, vs. RamsW	21-13-333
3.	11/14/43	Luckman, at NYGW	32-21-433	34.	10/29/50	Lujack, at NYYanksL	39-20-331
4.	11/14/99	Miller, vs. MINL+	48-34-422	35.	10/8/61	Wade, at DETW	25-13-330
5.	10/14/07	Griese, vs. MINL	45-26-381	36.	11/25/62	Wade, at BALW	32-23-328
6.	9/12/10	Cutler, vs. DETW	35-23-372	37.	10/11/59	Brown, vs. RamsL	29-14-323
	9/27/98	Kramer, vs. MINL	39-25-372		11/19/61	Wade, at SFL	34-18-323
8.	11/8/09	Cutler, vs. ARZL	47-29-369	39.	10/21/07	Griese, at PHIW	41-27-322
9.	10/17/54	Blanda, vs. SFL	47-21-359	40.	10/25/64	Wade, at WASL	57-33-321
10.	10/6/13	Cutler, vs. NOL	33-24-358	41.	10/23/49	Lujack, at NYGL	52-29-319
11.	11/4/01	Matthews, vs. CLEW+	50-30-357	42.	11/12/95	Kramer, at GBL	38-23-318
	11/21/99	Miller, at SDW+	38-25-357		10/21/62	Wade, vs. BALW	26-13-318
13.	10/14/62	Wade, vs. SFL	34-18-356	44.	9/29/13	Cutler, at DETL	47-27-317
14.	12/1/13	McCown, at MINL+	36-23-355		9/24/95	Kramer, at STLL	38-27-317
	12/17/61	Wade, vs. MINW	34-23-355	46.	12/7/80	Evans, vs. GBW	22-18-316
16.	11/16/97	Kramer, vs. NYJL	60-32-354	47.	10/12/47	Luckman, vs. PHIW	25-14-314
17.	10/7/02	Miller, vs. GBL	49-27-353	48.	9/11/11	Cutler, vs. ATLW	32-22-312
18.	11/24/13	McCown, at STLL	47-36-352	49.	11/16/87	McMahon, at DENL	34-21-311
19.	10/22/95	Kramer, vs. HOUW	41-24-349	50.	10/23/94	Kramer, at DETL	48-29-309
20.	12/9/13	McCown, vs. DALW	36-27-348	51.	11/12/09	Cutler, at SFL	52-29-307
21.	12/12/65	Bukich, vs. SFW	32-16-347		10/4/81	Evans, at MINL	43-26-307
22.	10/27/97	Kramer, at MIAW+	50-32-343	53.	12/13/53	Blanda, vs. ChiL	37-20-306
23.	10/19/47	Luckman, vs. DETW	26-18-342	54.	10/18/92	Harbaugh, vs. TBW	26-13-304
24.	9/20/64	Wade, at MINW	31-23-341	55.	12/6/98	Stenstrom, at MINL	42-25-303
25.	12/17/06	Grossman, vs. TBW+	44-29-339		9/23/91	Harbaugh, vs. NYJW+	42-28-303
26.	10/24/54	Blanda, at RamsL	46-28-338	57.	9/25/11	Cutler, vs. GB L	37-21-302
	12/13/70	Concannon, vs. GBW	34-21-338	58.	9/24/89	Tomczak, at DETW	25-15-302
28.	11/19/67	Concannon, vs. STLW	24-11-336	59.	12/6/69	Carter, at SFL	49-31-301
	10/16/83	Evans, at DETL	45-28-336		12/19/99	McNown, vs. DETW	36-27-301
30.	10/5/08	Orton, at DETW	34-24-334	61.	10/18/09	Cutler, at ATLL	43-27-300
	10/25/53	Blanda, at RamsL	47-23-334	+ (	Overtime c	ama	

<sup>+</sup> Overtime game

# **NFL PASSING LEADERS**

The Chicago Bears offense set a franchise record in 2013, compiling 4,281 net passing yards, which ranked fifth in the NFL. The previous franchise record for net passing yards in a season was 4,136 in 1999. During the 2013 season, the Bears had 4,450 gross passing yards with 169 yards lost due to 30 sacks. The Bears 267.6 net passing yards per game in 2013 are also the highest in single-season history.

# MOST NET PASSING YARDS IN THE NFL

2013 Regular Season

		Gross	Sack	Net	Net
Team	G	Yds	Yds	Yds	Yds/G
Denver Broncos	16	5,572	128	5,444	340.3
2. New Orleans Saints	16	5,162	244	4,918	307.4
3. Detroit Lions	16	4,650	168	4,482	280.1
4. San Diego Chargers	16	4,478	150	4,328	270.5
5. Chicago Bears	16	4,450	169	4,281	267.6
6. Green Bay Packers	16	4,538	270	4,268	266.8
7. Atlanta Falcons	16	4,541	298	4,243	265.2
8. Cincinnati Bengals	16	4,318	182	4,136	258.5
9. Philadelphia Eagles	16	4,406	296	4,110	256.9
10. New England Patriots	16	4,343	256	4,087	255.4

# ALL-TIME 300-YARD PASSING GAMES



61 300-yard passing games

Seven games have gone into OT. None occurred in the playoffs.

### TOTAL: 30-31 (.492)

At home: 20-12 (.625) On the road: 10-19 (.345)

BY DECADE:		
1940-49	4-1	(.800)
1950-59	0-6	(.000)
1960-69	9-4	(.692)
1970-79	1-0	(1.000
1980-89	2-3	(.400)
1990-99	6-7	(.462)
2000-09	4-5	(.444)

# BY MONTH:

2010-19

September 6-4 (.600) 10-15 (.400) October November 6-8 (.429)December 8-4 (.667)

4-5 (.444)

18 games have been at Soldier Field: Evans, 12/7/80 vs. GB (W) Harbaugh, 9/23/91 vs. NYJ (W) Harbaugh, 10/18/92 vs. TB (W) Kramer, 10/22/95 vs. HOU (W) Kramer, 11/16/97 vs NYJ (L) Kramer, 9/27/98 vs MIN (L)

Miller, 11/14/99 vs. MIN (L)

McNown, 12/19/99 vs. DET (W) Matthews, 11/4/01 vs. CLE (W) Grossman, 12/17/06 vs. TB (W) Griese, 10/14/07 vs. MIN (L) Cutler, 11/8/09 vs. ARZ (L) Cutler, 9/12/10 vs. DET (W) Cutler, 9/11/11 vs. ATL (W) Cutler, 9/25/11 vs. GB (L) Cutler, 9/9/12 vs. IND (W) Cutler, 10/6/13 vs. NO (L) McCown, 12/9/13 vs DAL (W)

BY QUARTERBACK:	
Blanda, George	0-4
Brown, Ed	1-1
Bukich, Rudy	1-0
Carter, Virgil	0-1
Cutler, Jay	3-6
Concannon, Jack	2-0
Evans, Vince	1-2
Griese, Brian	1-1
Grossman, Rex	1-0
Harbaugh, Jim	2-0
Kramer, Erik	2-5
Luckman, Sid	3-0
Lujack, Johnny	1-2
Matthews, Shane	1-0
McCown, Josh	1-2
McMahon, Jim	0-1
McNown, Cade	1-0
Miller, Jim	1-2
Orton, Kyle	1-0
Stenstrom, Steve	0-1

Tomczak, Mike	1-0
Wade, Bill	6-3
BY TEAM:	
Arizona Cardinals	0-1
St. Louis Cardinals	1-0
Chicago Cardinals	1-1
Atlanta Falcons	1-1
Baltimore Colts	2-0
Cleveland Browns	1-0
Dallas Cowboys	2-0
Denver Broncos	0-1
Detroit Lions	6-3
Green Bay Packers	2-3
Houston Oilers	1-0
Indianapolis Colts	1-0
Miami Dolphins	1-0
Minnesota Vikings	2-6
New Orleans Saints	0-1
New York Giants	1-1
New York Jets	1-1
New York Yanks	0-1
Philadelphia Eagles	2-0
San Diego Chargers	1-0
San Francisco 49ers	1-5
St. Louis Rams	0-2
Los Angeles Rams	1-3
Tampa Bay Bucs	2-0
Washington Redskins	0-1

\*Does not include post-season

# 300-YARD BREAKDOWN

Bears quarterbacks combined to throw five 300-yard passing games in 2013, which tied a franchise single-season record established in 1954 and tied in 1999. Jay Cutler threw for 317 yards in Week 4 at Detroit and 358 yards in Week 5 versus New Orleans while Josh McCown became the first player in franchise history with three-straight 300 yard passing games in Weeks 12-14 (352 at STL; 355 at MIN and 348 vs. DAL). Cutler is now tied with Billy Wade for the most 300-yard passing contests in franchise history with nine.

### MOST GAMES WITH 300+ PASSING YARDS

Bears Regular Season History

				Games w/ 300+ Pass
1.	Player	Seasons	Gms	Yards (Team Record)
	Jay Cutler	2009-13	67	9 (3-6)
	Bill Wade	1961-66	59	9 (6-3)
3.	Erik Kramer	1994-98	49	7 (2-5)
4.	George Blanda	1949-58	116	4 (0-4)
5.	Josh McCown	2011-13	11	3 (1-2)
	Vince Evans	1977-83	56	3 (1-2)
	Sid Luckman	1939-50	128	3 (3-0)
	Jonny Lujack	1948-51	45	3 (1-2)
	Jim Miller	1999-2002	33	3 (1-2)



# CHICAGO BEARS ALL-TIME FIRST-ROUND DRAFT PICKS

Yr	No.	Name (pos)	College	Yr	No.	Name (pos)	College
014	14	Kyle Fuller (CB)	Virginia Tech	1977	15	Ted Albrecht (T)	California
013	20	Kyle Long (G)	Oregon	1976	8	Dennis Lick (T)	Wisconsin
012	19	Shea McClellin (DE)	Boise State			(from Det. for 1st and 3rd r	d picks)
011	29	Gabe Carimi (T)	Wisconsin	1975	4	Walter Payton (RB)	Jackson State
010	11	(To Denver for QB Jay Cutler	r)	1974a	4	Waymond Bryant (LB)	Tennessee St
009	18	(To Denver for QB Jay Cutler	and 5th round	1974b	20	Dave Gallagher (DE)	Michigar
ck)						(from LA Rams for WR Dick	Gordon)
800	14	Chris Williams (OT)	Vanderbilt	1973	8	Wally Chambers (DT)	E. Kentucky
007	31	Greg Olsen (TE)	Miami (FL)	1972a	3	Lionel Antoine (T)	S. Illinois
006	26	(To Buffalo for 2nd & 3rd ro	und selections)			(from NY Giants for Hyland	and McRae)
005	4	Cedric Benson (RB)	Texas	1972b	12	Craig Clemons (S)	lowa
004	14	Tommie Harris (DT)	Oklahoma	1971	11	Joe Moore (RB)	Missour
003a	14	Michael Haynes (DE)	Penn State	1970	2	(To GB for Caffey, Pitts, ar	d Hyland)
		(from New England through	Buffalo)	1969	14	Rufus Mayes (T)	Ohio State
003b	22	Rex Grossman (QB)	Florida	1968	17	Mike Hull (RB)	USC
		(from New York Jets)		1967	10	Lloyd Phillips (DE)	Arkansas
002	29	Marc Colombo (OT)	Boston College	1966	12	George Rice (DT)	LSU
001	8	David Terrell (WR)	Michigan	1965a	3	Dick Butkus (LB)	Illinois
000	9	Brian Urlacher (LB)	New Mexico			(from Pit. for '64 2nd and 4	Ith rd picks)
999	12	Cade McNown (QB)	UCLA	1965b	4	Gale Sayers (RB)	Kansas
998	5	Curtis Enis (RB)	Penn State	1965c	6	Steve DeLong (DE)	Tennessee
997	11	(To Seattle for QB Rick Mire	r and 4th round			(from WAS for HB Coia and	T Williams)
ck)				1964	14	Dick Evey (DT)	Tennessee
196	13	Walt Harris (CB)	Miss. St.	1963a	10	(To LA Rams for RB Joe Ma	rconi)
195	21	Rashaan Salaam (RB)	Colorado	1963b	11	Dave Behrman (C)	Michigan State
95	11	John Thierry (DE)	Alcorn St.			(from Pit. for QB Ed Brown)	
193	7	Curtis Conway (WR)	USC	1962	7	Ronnie Bull (RB)	Baylo
192	22	Alonzo Spellman (DT)	Ohio State	1961	5	Mike Ditka (TE)	Pittsburgh
91	22	Stan Thomas (T)	Texas	1960	7	Roger Davis (G)	Syracuse
190	6	Mark Carrier (S)	USC	1959	7	Don Clark (HB)	Ohio State
989a	11	Donnell Woolford (CB)	Clemson	1958	7	Chuck Howley (LB/G)	West Virginia
		(from LA Raiders for WR Wil	lie Gault)	1957	13	Earl Leggett (DT)	LSU
189b	12	Trace Armstrong (DE)	Florida	1956	10	Menan "Tex" Schriewer (E)	Texas
		(from Wash. for LB Wilber M	larshall)	1955	11	Ron Drzewiecki (HB)	Marquette
89c	25	(To Miami for 2nd and 3rd r		1954	6	Stan Wallace (HB)	Illinois
88a	23	Brad Muster (FB)	Stanford	1953	6	Billy Anderson (HB)	Compton JO
88b	27	Wendell Davis (WR)	LSU	1952	8	Jim Dooley (FL/HB)	Miami (FL
		(from Wash, for LB Wilber M	larshall)	1951a	2	Bob Williams (QB)	Notre Dame
87	26	Jim Harbaugh (QB)	Michigan			(from New York Yanks)	
986	27	Neal Anderson (RB)	Florida	1951b	10	Billy Stone (HB)	Bradley
985	22	William Perry (DT)	Clemson			(from disbanded Colts)	
984	11	Wilber Marshall (LB)	Florida	1951c	16	Gene Schroeder (E)	Virginia
983a	6	Jim Covert (T)	Pittsburgh	1950a	3	Chuck Hunsinger (HB)	Florida
		Willie Gault (WR)	Tennessee	1950b		Fred Morrison (FB)	Ohio State
		(from Tampa Bay for 1982 2		1949	10	Dick Harris (C)	Texas
982	5	Jim McMahon (QB)	BYU	1948a		Bobby Layne (QB)	Texas
181	11	Keith Van Horne (T)	USC	10400	,	(from Det. through Pit. for	
980	19	Otis Wilson (LB)	Louisville	1948b	13	Max Baumgardner (E)	Texas
79a	4	Dan Hampton (DT)	Arkansas	1947a	1	Bob Fenimore (HB)	Oklahoma A&N
, Ja	4	(from Tampa Bay for DT Wa		15474		(Bonus choice)	οκιαποιπα καιν
79b	9	Al Harris (DE)	Arizona State	10.475	11	Don Kindt (HB)	Wisconsir
		(To Cleveland for QB Mike P		1947b			Notre Dame
978	20	(10 Cieveland for QB MIKE P	iiihh2)	1946	4	Johnny Lujack (QB)	моне рате

# ALL-TIME FIRST-ROUND DRAFT PICKS



Yr	No.	Name (pos)	College	Yr	No.	Name (pos)	College
1945	7	Don Lund (HB)	Michigan	1941c	9	Don Scott (HB)	Ohio State
1944	8	Ray Evans (HB)	Kansas	1940	7	Clyde Turner (C/LB)	Hardin-Simmons
1943	9	Bob Steuber (HB)	Missouri	1939a	2	Sid Luckman (QB)	Columbia
1942	10	Frankie Albert (QB)	Stanford	1939b	6	Bill Osmanski (FB)	Holy Cross
1941a	1	Tom Harmon (HB)	Michigan			(from Pit. for E Edgar "Eggs" Manske)	
		(from Phil. for C John Schiechl)		1938	10	Joe Gray (HB)	Oregon State
1941b	3	Norm Standlee (FB)	Stanford	1937	8	Les McDonald (E)	Nebraska
		(from Pit. for QB Billy Patterson)		1936	6	Joe Stydahar (T)	West Virginia

# FEELING THE DRAFT

The following list shows the schools from where the most Bears players have been drafted since 1936. Not listed are the schools which have contributed one all-time Bear

Notre Dame41
Ohio State30
Texas27
Oklahoma26
Stanford24
Northwestern21
Arkansas20
Miami (FL)20
Florida19
Illinois19
Michigan19
Baylor18
Purdue18
Tennessee18
Wake Forest18
Wisconsin18
Georgia17
LSU17
Maryland17
USC17
California16
Minnesota16
Nebraska16
TCU16
UCLA16
Michigan State15
Washington15
lowa13
Kentucky13
Texas A&M13
Clemson12
Duke12
Missouri12
Pittsburgh12
SMU12
Arizona State11
Mississippi11
Oklahoma State11
Oregon State11
Alabama10

Arizona10
Rice10
Boston College9
BYU9
Kansas State9
Pacific9
Texas Tech9
Vanderbilt9
Georgia Tech8
Houston8
lowa State8
North Carolina8
Tulane8
Villanova8
West Virginia8
William & Mary8
Auburn7
Colorado7
Florida A&M7
Grambling7
Indiana7
Marquette7
Oregon7
Penn State7
South Carolina7
Syracuse7
Utah State7
Florida State6
Fresno State6
Memphis State6
Mississippi State6
North Carolina State6
North Texas State6
Pennsylvania6
Abilene Christian5
Cincinnati5
Hardin-Simmons5
Louisiana Tech5
Louisville5
Sam Houston State5

s draftee.
San Jose State5
Santa Clara5
Temple5
Tulsa5
Washington State5
Yale5
Army4
Colgate4
George Washington4
Georgetown4
Idaho4
Jackson State4
Kansas4
New Mexico4
Prairie View A&M4
San Francisco4
Tennessee State4
Utah4
Virginia4
Virginia Military4
Virginia Tech4
Boise State3
Boston University3
Bradley3
Cal StLA3
Compton J.C3
Delaware3
Denver3
East Texas State3
Eastern Illinois3
Holy Cross3
Middle Tenn. St3
Montana3
North Alabama3
Northern Illinois3
San Diego State3
Shurtleff3
South Dakota State3
Southern3
Southern Mississippi3

ed since 1936. Not listed
Sul Ross3
Texas A&I3
Texas-El Paso3
Trinity (CT)3
West Texas State3
Arkansas State2
Brown2
Cal Poly-SLO2
Capital2
Case W Reserve2
Central Michigan2
Colorado State2
Drake2
Furman2
Gonzaga2
Harvard2
Howard Payne2
Indiana State2
Louisiana-Monroe2
McNeese State2
Memphis2
Miami (OH)2
MWestern State2
New Hampshire2
North Carolina Central2
North Dakota2
Northwest State (LA)2
Princeton2
South Carolina State2
Southern Illinois2
Southwest Louisiana2
Texas Southern2
Texas-Arlington2
Trinity (TX)2
Weber State2
Western Michigan2
Xavier (OH)2



# CHICAGO BEARS YEAR-BY-YEAR DRAFT PICKS

# BEARS YEAR-BY-YEAR DRAFT PICKS

### 1936 (Feb 8)

- Stydahar, Joe, T, West Virginia
- 2. Michaels, Eddie, G. Villanova
- 3. Roscoe, George, B. Minnesota
- 4. Allman, Bob, F. Michigan State
- 5. Oech, Vern, T, Minnesota
- 6. Christofferson, Ted. B. Washington St.
- 7. Smith, Dick, T, Minnesota
- 8. Sylvester, John, E. Rice
- 9. Fortmann, Dan, G, Colgate
  - 1937 (Dec 12, 1936)
- 1. McDonald, Les, E, Nebraska
- 2. Stewart, Marv, C, LSU
- 3. Plasman, Dick, E, Vanderbilt
- 4. Hammond, Henry, E, SW (KS)
- 5. Conkright, Bill "Red," C, Oklahoma
- 6. Biork, Del. T. Oregon
- Friedman, J.W "Buck," B. Rice
- Toth, Steve, B, Northwestern
- Guepe, Al, B, Marquette
- 10. Wade, Ed "Red," T, Utah State

### 1938 (Dec 12, 1937)

- Gray, Joe, HB, Oregon State 2. Famiglietti, Gary, B, Boston
- University
- 3. Zarnas, Gust, G, Ohio State
- 4. Masterson, Bob, E, Miami (FL) 5. Ramsey, Frank, G, Oregon State
- 6. Sims, Fletcher, B, Georgia Tech
- 7. Schwarz, Alex, T, San Francisco
- 8. Weger, John, T, Butler
- 9. Mickovsky, Ray, B, Case W Reserve
- 10. Dreher, Fred, E, Denver

## 1939 (Dec 8, 1938)

- 1a. Luckman, Sid, QB, Columbia (from Pit)
- 1b. Osmanski, Bill, FB, Holy Cross
- 2. Wysocki, John, E, Villanova
- 3. Delaney, Joe, T, Holy Cross
- 5. Heileman, Charlie, E, Iowa State

4 Choice to Brooklyn

- Dannies, Bob, C, Pittsburgh 6.
- 7 Bray, Ray, G, Western Michigan
- Wood, Walt, B, Tennessee
- Braga, Al, B, San Francisco
- 10. Roise, Hal, B, Idaho
- 11. Bock, Ed. G. Iowa State
- 12. Stolfa, Anton, B, Luther
- 13. Voigts, Bob, T, Northwestern
- 14. Armstrong, Ken, T, Tarkio

- 15. Masters, Raphael, E, Newberry
- 16. Sherman, Solly, B, Chicago
- 17. Simonich, Ed, B, Notre Dame 18. Vogeler, George, C, Oklahoma State
- 19. Forte, Aldo, T. Montana
- 20. Kircher, Everett, B, Iowa State

# 1940 (Dec 9, 1939)

- Turner, Clyde "Bulldog," C/LB, Hardin-Simmons
- 2. Kavanaugh, Ken, E, LSU
- 3 Kolman Ed T Temple
- 4. Woudenberg, John, T, Denver
- 5. Akin, Leonard, G. Baylor
- 6. Fordham, Jim, B, Georgia 7.
- Pool, Hampton, G, Stanford 8. Pace, Tom, B, Utah
- Artoe, Lee, T, California
- 10. McCubbin, Bill, E, Kentucky 11. Clark, Harry, B, West Virginia
- 12. Crisci, Frank, T. Case W Reserve
- 13. Barnes, Sherm, E, Baylor
- 14. Christianson, Al, B, Knox
- 15. White, Wilbur, T. Bradley
- 16. Schlosser, Ralph, C, Gonzaga 17. Popov. John. B. Cincinnati
- 18. Bussey, Young, B, LSU
- 19. McLean, Ray, B, St. Anselm
- 20. Kichefski, Walt, E, Miami (FL)

### 1941 (Dec 19, 1940)

- 1. Harmon, Tom, HB, Michigan
- 2. Standlee, Norm, FB, Stanford
- 3. Scott, Don, HB, Ohio State
- 4. Gallarneau, Hugh, B, Stanford
- 5. O'Rourke, Charley, B, Boston College
- 6. O'Boyle, Tommy, G, Tulane
- 7. Federovich, John "Ace," T, Davis &
- 8. Hartman, Fred, T, Rice
- Rankin, Dave, E, Purdue
- 10. Matuza, Al, C, Georgetown
- 11. Laher, Hal, G, Oklahoma
- 12. LaLanne, Jim. B. North Carolina
- 13. Hardin, Jim, E, Kentucky
- 14. Morrow, Bob, E, Illinois Wesleyan
- 15. Johnson, Jim, B, Santa Clara
- 16. Martin, Johnny, B. Oklahoma
- 17. Mulkey, Jack, F. Fresno State
- 18. Osterman, Bob, C, Notre Dame
- 19. Glenn, Bill, B. Eastern Illinois
- 20. Hahnenstein, Ollie, B, Northwestern

# 1942 (Dec 22, 1941)

- Albert, Frankie, QB, Stanford
- 2. Boratyn, Joe, B, Holy Cross
- 3. Ruby, Martin, T. Texas A&M
- 4. Burrus, H.C., E, Hardin-Simmons
- 5. Jeffries, Bob, G, Missouri
- 6. Maznicki, Frank, B. Boston College 7. Petty, John, B, Purdue
- 8. Mullins, Noah "Moon," B, Kentucky
- 9. Gever, Bill, B. Colgate
- 10. Daniell, Jim, T, Ohio State 11. Hunt, Jack, B, Marshall
- 12. Gude, Henry, C, Vanderbilt
- 13. Krutulis, Joe, E, Miami (FL)
- 14. Abel, George, G, Nebraska
- 15. Edmiston, Don, T, Tennessee
- 16. Rast. Holt. F. Alabama
- 17. Jones, Edgar, B. Pittsburgh
- 18. Tessendorf, Bill, T. Gonzaga
- 19. Kissell, Adolph, B, Boston College
- 20. Clarkson, Stu. C. Texas A&I

# 1943 (Apr 8)

- Steuber, Bob, HB, Missouri 1.
- 2 Evans Fred HR Notre Dame
- 3. Stramm, Ed, T, Stanford
- 4. Palmer, Derrell, T, TCU
- 5. Vucinich, Milt, C, Stanford
- Beals, Alyn, E, Santa Clara
- Jurkovich, Jim, HB, California 7. 8. Lamb, W.G. "Dub," E, Oklahoma
- 9. Hammett, Ray, QB, Stanford
- 10. Zikmund, Al, HB, Nebraska
- 11. Wood, Clark, T. Kentucky
- 12. Arms, Loyd, T, Oklahoma State
- 13. Sturdy, Lyle, FB, Wichita State
- 14. Tomlinson, Buddy, T, Hardin-Simmons
- 15. Preston, Pat, T, Wake Forest
- 16. Norberg, Hank, E, Stanford
- 17. Lyons, Pat, E, Wisconsin
- 18. Butler, Marion, HB, Clemson
- 19. Santucci, Al, C, Santa Clara
- 20. Johnson, Orville, G. SMU
- 21. Boudreau, Wally, HB, Boston College
- 22. Baumann, Bob, T, Wisconsin
- 23. Holtscher, Elwood, C, Shurtleff
- 24. Keller, Ben, G, Duguesne 25. Block, Charley, E, Shurtleff
- 26. Brannon, Ted. T. Rice
- 27. Wayne, Lou, F. Texas
- 28. Creevy, Dick, HB, Notre Dame 29. Buffinaton, Bill, HB, Purdue
- 30. Peterson, Woody, FB, Utah

# YEAR-BY-YEAR DRAFT PICKS



## 1944 (Apr 19)

- Evans, Ray, B, Kansas
- 2. Smeia, Rudy, F. Michigan
- 3. Croft, Abe, E, SMU
- 4. Stanley, C.B., T, Tulsa
- 5. Seeley, Darwin, C, Stanford
- 6. Fawcett, Randall, B, Stanford
- 7. Morton, Jack, E. Missouri
- 8. Starford, Bill, C. Wake Forest
- 9 Houston Lin G Ohio State
- 10 Moore 1P B Vanderhilt
- 11. Duffey, Bill, E, Georgetown
- 12. Hartley, Joe, T, LSU
- 13. Milner, Bill, G, Duke
- 14. Hirsch, Ed, B, Northwestern
- 15. Ryckeley, Ed, E/G, Georgia Tech
- 16. Plasman, Howdy, B, Miami (FL)
- 17. French, Barry, T, Purdue
- 18. Taylor, Paul, B. USC
- 19. Margarita, Hank, B, Brown 20. Davis, Ed. B. Oklahoma
- 21 Jamison Dick T USC
- 22 Bortka Tack B Kansas State
- 23. Ruskusky, Roy, E. St. Mary's (CA)
- 24. Franck, Harry, B, Northwestern
- 25. McKewan, Jack, T. Alabama
- 26. Mitchell, Charley, B, Tulsa
- 27. Boyle, Pat, G, Wisconsin
- 28. Pepper, Bernie, T. Missouri
- 29. Vogt, Karl, T, Villanova
- 30. Endres, Bob, G, Colgate

## 1945 (Apr 6)

- 1. Lund, Don, B. Michigan
- 2. Allen, Charley, B. SMU
- 3. Masterson, Forest, C, Iowa
- 4. Shaw, Wayne, B. SMU
- 5. Burgeis, Glen, T. Tulsa
- 6. O'Brien, Pat, T, Purdue Mayther, Bill, C, Oregon
- 8. Poe, Bill, B, Clemson
- 9. Avery, Chuck, B, Minnesota
- 10. Boyd, Jack, B, UCLA
- 11. Ellsworth, Ralph, B, Texas
- 12. Mattioli, Frank, G, Pittsburgh
- 13. Gibson, Merle, E, TCU
- 14. Creevey, John, B, Notre Dame
- 15. Sacrinty, Nick, B. Wake Forest
- 16. Keane, Jim. C. Iowa
- 17 Niedziela Bruno T Iowa
- 18. Williams, Broughton, E, Florida
- 19. Stickel, Walt, T, Pennsylvania 20. Livingston, Bob, B, Notre Dame
- 21. Vargon, Mike, E, Kansas State
- 22. Wright, Charley, G, Iowa State
- 23. Green, Jack, G, Alabama 24. Gambino, Lu, B, Indiana
- 25. Jones, Rav. B. Texas
- 26. Harv. Bob. B. Minnesota 27. Forkovich, Nick, B, William & Mary
- 28. Robinson, Don, B, Michigan
- 29. Johnston, Wayne, B, Marquette
- 30. Groves, George, C, Marquette

## 1946 (Jan 14)

- 1 Lujack, Johnny, QB, Notre Dame
- Rykovich, Julie, B, Illinois
- 3. Broyles, Frank, QB, Georgia Tech 4. Knotts, Ernie, G, Duke
- 5. Schneider, Don, B, Pennsylvania
- 6. Scruggs, Ted. E. Rice
- 7. Beard, Wendell, T. California
- 8. Ziegler, John, B, Colorado
- 9 Dropo Walt F Connecticut
- 10 Harris Bill C Auburn
- 11. Allen, Eddie, B, Pennsylvania
- 12. Bauman, Frank, E, Illinois
- 13. Nostrum, Reed, T, Utah
- 14. Chatterton, Dick, B, BYU
- 15. Timko, Johnny, C, Temple
- 16. Hazelwood, Ted, T, North Carolina
- 17. Johnson, Dick, C, Baylor
- 18. Boettcher, Art, B. Shurtleff
- 19. Gallagher, Tom, B, Illinois
- 20. Adams, Johnny, B, Denver
- 21. Widseth, Dean, T, Bemidji State
- 22. Kochins, George, T, Bucknell
- 23. Hoisch, Al. B. Stanford
- 24. Grgich, Visco, E, Santa Clara 25. Richards, Allen, B. Cincinnati
- 26. Tunstill, Jess, B, Kentucky 27. Smock, Ken, B. Purdue
- 28. Weldon, Howard, G. North Carolina
- 29. Cook, Johnny, B, Georgia
- 30. Franck, Harry, B, Northwestern

## 1947 (Dec 16, 1946)

- 1a. Fenimore, Bob. HB. Oklahoma State (Bonus choice)
- 1b. Kindt, Don. HB. Wisconsin
- 2. Minini, Frank, FB, San Jose State
- 3a. Canady, Jim. HB. Texas 3b. Merriman, Lloyd, B, Stanford
- (from Chicago Cards) 4a. Wetz, Harlan, T, Texas
- 4b. Stephens, Roger, B, Cincinnati
- (from Philadelphia)
- 5. Moseley, Reid, E, Georgia
- 6. Smith, H.A., E, Mississippi
- 7. Eddleman, Dwight, HB, Illinois
- 8. Tucker, Arnold, QB, Army 9. Hatch, Larry, HB, Washington
- 10. Adamle, Tony, C. Ohio State
- 11. Fritz, Emil. G. Marvland 12. Turner, Jim, T, California
- 13. Goodall, Wayne, E, Oklahoma City
- 14. Gagne, Verne, E, Minnesota
- 15. Dreyer, Wally, HB, Wisconsin 16. Pupa, Walt, FB, North Carolina
- 17. McLellan, John, T, Montana State
- 18. Cromer, Bill, FB, Texas
- 19. Reader, Russ, HB, Michigan State
- 20. Batchelor, Jim. B. East Texas State
- 21. Lawler, Allen, HB, Texas
- 22. Berlin, Gordon, C, Washington 23 Cunningham John F California
- 24. Morris, Max, B, Northwestern
- 25. Morris, Bill, E, Oklahoma 26. Baumgardner, Joe Bill, HB, Texas
- 27. McCarthy, Jerry, E, Pennsylvania

- 28. Pierce, Jack, HB, Illinois
- 29. Ehlers, Ed, HB, Purdue

### 1948 (Dec 19, 1947)

- la. Lavne, Bobby, OB, Texas (from Pittsburgh)
- 1b. Bumgardner, Max. E. Texas
- Garrett, Dub, T, Mississippi State Ramsey, Knox, G, William & Mary
- Brugge, Bob, B, Ohio State 4.
- Choice to Detroit

3.

- 6. McWilliams, Tom, B, Army, Miss. State
- 7. Mills, Malachi, T, Virginia Military
- 8. Flanagan, Dick, E, Ohio State
- 9. McDowell, 1im. G. William & Mary
- 10 Sheehan Mel E Missouri 11. Scott. Dick. C. Navv
- 12. Cline, Ollie, B. Ohio State
- 13. Goode, Rob. B. Texas A&M
- 14. Grimenstein, Clyde, E, Purdue 15. Fallon, John, G, Notre Dame
- 16. Brown, Ray, B, Virginia
- 17. Hileman, Bob, C, California
- 18. Gay, Thurman, T, Oklahoma State
- 19. Blount, Ralph, E, Texas
- 20. Boone, JR. B. Tulsa
- 21. Duncan, Jim, E, Wake Forest
- 22. Gatewood, Jimmy, B, Georgia
- 23. Brumm, George, C, Pacific
- 24. Dietzel, Paul, C, Miami (OH)
- 25. Clasby, Ed. B. Boston College
- 26. Hardison, Fred, E, Duke 27. Van Deren, Frank, E, California
- 28. Pietkiewicz, Al, E, San Francisco
- 29. Cox, Norm, B, TCU 30. Smith, Truett, B, Mississippi State

# 1949 (Dec. 21, 1948)

- Harris, Dick, C, Texas
- 2. Grimes, Billy, B, Oklahoma State
- 3. O'Quinn, Johnny, E, Wake Forest
- 4. Bendrick, Ben, B, Wisconsin
- 5 Hoffman John B Arkansas
- 6. Krall, Jerry, B, Ohio State
- 7. Jones, Wally, E, Kentucky 8a. Weatherly, Gerry, C, Rice (from Det)
- 8b. Wightkin, Bill, E, Notre Dame
- 9. Tokarczyk, Dolph, G, Penn
- 10. Malley, Lee, B, Carson-Newman
- 11. Tiblier, Jerry, B, Mississippi
- 12. Blanda, George, QB, Kentucky 13. Taliaferro, George, B, Indiana
- 14. Keily, Ernie, G, Texas-El Paso
- 15. Faverty, Hal, G, Wisconsin 16. Wahl, Al, T, Michigan
- 17. Corbisiero, John, B. Middlebury
- 18. Moran, Jim. B. John Carroll 19. Mitten, Bob, G. North Carolina
- 20. Heck, Bob, B, Pacific 21. Duncan, Jim, E, Duke
- 22. Bertuzzi, Dick, B. Kansas
- 23. Kane, Harry, C, Pacific 24. Smith, Bernie, T, Texas-El Paso
- 25. Marczyk, Stan, T, North Carolina



# CHICAGO BEARS YEAR-BY-YEAR DRAFT PICKS

### 1950 (Jan 21-22)

- 1a. Hunsinger, Chuck, B. Florida (from New York Bulldogs)
- 1b. Morrison, Fred, B, Ohio State
- 2. Dottley, John "Kayo," B. Mississippi
- 3. Romanick, Steve, B. Villanova
- 4a. Novak, Tom, C, Nebraska (from PIT)
- 4b. Papaleo, Dorn, G, Boston College
- 5. Zalejski, Ernie, B, Notre Dame
- 6a. Perricone, Gaspar, B, Northwestern (from New York Giants)
- 6b. Hansen, Wayne, C, UTEP
- 7. Prather, Rollin, E, Kansas State
- 8. Nevills, Sam. T. Oregon
- 9a. Reid, Floyd, B, Georgia (from NY Bulldogs)
- 9b. Braznell, Dick, B. Missouri
- 10. Wahl, Al. T. Michigan
- 11. Helwig, John, G, Notre Dame
- 12. Roof, Kenny, B, Oklahoma State
- 13. Dempsey, Frank, T, Florida
- Hover, Al. G. LSU
- 15. Glisson, Jimmy, B, Tulane
- 16. Bradley, Ed, E, Wake Forest
- 17. Janaszek, Ray, B, Dayton
- 18. Andrews, Rupert, B. Stanford
- 19. Bve. Billv. B. Minnesota
- 20. Crawford, Jim, G, Mississippi
- 21. Angle, Bob, B, Iowa St.
- 22. Byler, Jim, G, North Carolina State
- 23. Bingham, Bill, T, Harding
- 24. Polenske, Walt, B, Pacific
- 25. Samuels, Perry, B, Texas
- 26. Sella, George, B, Princeton
- 27. Davis, Wilton, B, Hardin-Simmons
- 28. Kenary, Jim, B, Harvard
- 29. Nadherny, Fred, B, Yale
- 30. Markert, Allen, T. Minnesota

# 1951 (Jan 18-19)

- 1a. Williams, Bob, QB, Notre Dame (from Baltimore)
- 1b. Stone, Billy, B. Bradley\* (from New York Yanks)
- 1c. Schroeder, Gene, E. Virginia
- George, Bill, T, Wake Forest
- 3. White, Wilford, B, Arizona State
- 4a. Moser, Bob. C. Pacific
- 4b. Jelley, Tom, E, Miami (FL) (from New York Giants)
- 5. Rowland, Brad, B, McMurry
- 6. Falkenberg, Herb, B, Trinity (TX)
- 7. Lea. Paul. T. Tulane
- 8. Mayes, Clair, G, Oklahoma 9. Gregus, Bill, B, Wake Forest
- 10. Sherrill, J.W., B. Tennessee
- 11. Hardiman, Tom. B. Georgetown
- 12. Hairston, Lawrence, T, Nev.-Reno
- 13. Wright, Charley, B, West Texas State
- 14. Woods, Bailey, B, Abilene Christian
- 15. Hall, Sid, C, Pacific

- 16. Volm, Frank, E, Marquette
- 17. Dufek, Don, B, Michigan
- 18. Brown, Chuck, G, Illinois
- 19. Lisak, Ed, B, Oklahoma
- 20. Smith, Larry, C, South Carolina
- 21. Higgins, Larry, B, Fordham
- 22. Hanson, Bob, G. Montana
- 23. Hlavac, Rene, T. Neb,-Omaha
- 24. Dokas, Pete, E, Mansfield
- 25. Miller, Johnny, B, Northwestern
- 26. Rogers, Buddy, B, Arkansas
- 27. Taylor, Jerry, C, Wyoming
- 28. Campbell, Leon, B, Arkansas\*
- 29. Justice, John, G, Santa Clara 30. Butler, Charley, E, Geo. Washington
- \* Selected from disbanded Baltimore franchise

## 1952 (Jan 17)

- Dooley, Jim, B, Miami (FL)
- 2. Macon, Eddie, B, Pacific
- 3 McColl Bill F Stanford
- 4. Clark, Herman, T. Oregon State
- 5a. Hoffman, Jack, F. Xavier (OH) (from Pittsburgh)
- 5b. Williams, Fred. T. Arkansas
- 6. Brown, Ed, QB, San Francisco
- 7. Fortunato, Joe, B, Mississippi State
- 8a. Bishop, Bill, T. N Texas St. (from PIT)
- 8b. Jurney, Billy, E, Arkansas
- 9. Cross, Bobby, T, S. F. Austin 10. Choice to Green Bay
- 11. Miller, Bill, B, Wake Forest
- 12. Kozar, Andy, B, Tennessee
- 13. Athan, Rich, B, Northwestern 14. Galloway, Gale, C, Baylor
- 15. Kazmaier, Dick, B. Princeton
- 16. Spears, Bob. FB, Yale
- 17. Carroll, John, T, Houston
- 18. O'Connell, Tommy, QB, Illinois
- 19. Reidenbach, Ken, T, Drake 20. Lesane, Jimmy, B, Virginia
- 21. Daffer, Ted, G, Tennessee
- 22. Gregory, Dick, B, Minnesota
- 23. Nestor, Paul, T/E, Maryland
- 24. Mundinger, Dick, T, Minnesota
- 25. Stoddard, Bob, T, Utah State
- 26. McElroy, Bucky, FB, S. Mississippi
- 27. Reid, Bob, B. Baylor
- 28. Scioscia, Karney, FB, Maryland
- 29. Riggs, Teddy, B, Rice
- 30. Shemonski, Bob, HB, Maryland

## 1953 (Jan 22)

- Anderson, Billy, B, Compton J.C.
- 2. Bratkowski, Zeke, QB, Georgia
- 3. Rowekamp, Bill, B, Army, Missouri 4. Koch, Joe, B. Wake Forest
- 5. Jones, Stan, T, Maryland
- 6a. DeCarlo, Art, B, Georgia
- 6b. Gilbert, Kline, T, Mississippi (from SF)

- 7a. McElroy, Bucky, B, S. Mississippi (from Washington)
- 7b. Bingham, Don, B, Sul Ross
- 8. Kreamcheck, John, T, William & Mary
- 9. Ashley, Bruno, T, East Texas State
- 10. Moore, Jimmy, B, Florida A&M 11a.Slowey, Jim, C, Georgetown
- 11b.Charney, Ralph, B, Kentucky (from Pittsburgh)
- 12. Lawrence, Jim, T, Duke
- 13. Strickland, Larry, C, North Texas State
- 14. Carl, Harland, B, Wisconsin
- 15. Jecha, Ralph, G, Northwestern
- 16. Hatley, John, T, Sul Ross
- 17. Beal, Bob, E, California 18. Shirley, Jim, B, Clemson
- 19. Byrus, Bill, T, Iowa State
- 20. Mahin, Tom, T, Purdue
- 21. Martin, Wavne, E. TCU
- 22. Wood, Wayne, T, Memphis State
- 23. Mask, Jim, E, Mississippi 24. Hatcher, Paul, C, Arkansas City J.C.
- 25. Pickard, Clyde, G, Wake Forest
- 26. Evans, Bob, T, Pennsylvania
- 27. Wahlin, Marvin, B, Arizona State 28. Caldwell, Jim. T. Tennessee State
- 29. Lewis, Jack, E, Wake Forest
- 30. Brehany, Bill, QB, Virginia Military

### 1954 (Jan 28)

- 1. Wallace, Stan, HB, Illinois
- 2. Casares, Rick, FB, Florida
- 3. Meadows, Ed, T, Duke
- 4. Paterra, Fran. B. Notre Dame
- 5. Griffis, Bob, G, Furman 6. Hudson, John, G, Rice
- 7. Cecere, Ralph, B. Villanova
- 8. Garlington, Tom, T. Arkansas
- 9. Giel, Paul, B, Minnesota
- 10. Andrews, D.C., E. Hardin-Simmons
- 11. Wallin, Ron, B. Minnesota
- 12. Faragalli, Joe, G, Villanova
- 13. Seaholm, Julius, G, Texas
- 14. Miller, Ken, FB, Illinois
- 15. Hill, Harlon, E, N Alabama
- 16. Lindley, Earl, B, Utah State
- 17. Woodard, Lou, C, Sam Houston State
- 18. Moore, McNeil, B. Sam Houston State
- 19. Lum. Jim. T. Louisiana Tech
- 20. Ladd. Jim. E. Bowling Green
- 21. Cleere, Sonny, T, Abilene Christian
- 22. Sumner, Charlie, B, William & Mary 23. Lee, Herman, T, Florida A&M
- 24. Jarrett, Bill, B. West Virginia
- 25. Feamster, Tom, E, Florida State 26. Petroka, Lou, B, Boston University
- 27. Oniskey, Dick, C, Tenn.-Chattanooga
- 28. Underwood, P.W., G. Mississippi State 29. Beale, Alvin, OB, Trinity (TX)
  - 30. Haluska, Jim, B, Wisconsin

# YEAR-BY-YEAR DRAFT PICKS



### 1955 (Jan 27-28)

- Drzewiecki, Ron, HB, Marquette
- 2. Watkins, Bobby, HB, Ohio State
- 3. Choice to Cleveland
- 4. O'Malley, Joe, E, Georgia
- 5. Kendall, Leland, T, Oklahoma State
- 6a. Shannon, Dan, F. Notre Dame (from Washington)
- 6b. Moselv. Henry. HB. M. Brown
- 7. Sturgess, Bruce, HB, William & Mary
- Verkerk, Gene, T, North Texas State
- 9. Lavery, Jim, HB, Scranton
- 10. Allen, John, E, Arizona State
- 11. Redfield, Tom, E, Delaware
- 12. Bratt, Clarence, HB, Wisconsin
- 13. Cash, Norm, HB, Sul Ross
- 14. Nickla, Ed. G. Tennessee
- 15 Smith 1.D. FB N Carolina A&T
- 16. Choice to Chicago Cardinals
- 17. Harrison, Mel, C, Sam Houston State
- 18. Roach, Claude, G. TCU
- 19. Jones, Allen, B, Baylor
- 20. James, Joe, T, Howard Payne
- 21. Hall, Choyce, C, MWestern State
- 22. Allison, Carl, B, Oklahoma
- 23. Barger, Jerry, B, Duke
- 24. Young, Joe, E, Marquette
- 25. Dees, Charley, T, Tyler J.C.
- 26. Jeter, Perry, HB, Cal Poly-SLO
- 27. Kinley, Joel, G, Tennessee
- 28. Wright, Charley, E, Pr. View A&M
- 29. Klein, Dick, T. Iowa
- 30. Fouts, Jerry, HB, MWestern St.

## 1956 (Nov 29, 1955 & Jan 12, 1956)

- 1. Schriewer, Menan "Tex," E, Texas
- Brackett, M.L., T, Auburn
- 3. Choice to Cleveland
- 4. Mellekas, John, T, Arizona
- 5. Galimore, Willie, B, Florida A&M
- 6. Choice to Cleveland
- Caroline 1C B Illinois
- 8. Klawitter, Dick, C, South Dakota State
- 9. Vargo, Ken, C, Ohio State
- 10. Lucas, Dick, E. Boston College
- 11. Jankans, John, F. Arizona State
- 12. Cruze, Buddy, F. Tennessee
- 13. Grogg, Dick, G. Minnesota
- 14. Graham, Milt, E, Colgate
- 15. Fitzgerald, Dick, FB, Notre Dame
- 16. Brown, Ray, B, Florida
- 17. Adams, Tom, E, UCLA
- 18. Payton, Earl, B, Pr. View A&M
- 19. Smith, John, B, UCLA
- 20. Maxime, Charley, G, Auburn
- 21. Waddell, Jimmy, B, ComptOn J.C.
- 22. Billings, Joe, T, Memphis State 23. Holt, Lou, E, Howard Payne
- 24. Castete, Jess, B, McNeese State
- 25. Hentschel, Jerry, T, Sam Houston St.
- 26. Orr, Don, B, Vanderbilt
- 27. Buchanan, Waylon, E, E. Texas State
- 28. Alexander, Bob, B, Trinity (CT)
- 29. Krietemeyer, Billy, B, Vanderbilt
- 30. Buckler, Jim, G, Alabama

# 1957 (Nov 27, 1956 & Jan 31, 1957)

- Leggett, Earl, T, LSU
- 2. Swink, Jim, B, TCU 3. Knox, Ronnie, OB, UCLA
- 4. Johnson, Jack, B, Miami (FL)
- Zucco, Vic. B. Michigan State
- 6. Dickinson, Bo, B, S. Mississippi
- 7. DeLuca, Gerry, T, Mid Tennessee St.
- 8a. Ward, Al. B. Yale (from PIT)
- 8b. Kilcullen, Bob, T, Texas Tech
- Brown, Bill, G, Syracuse 9.
- 10. Murphy, Bill, E/B, Fresno State
- 11. Hampton, Roger, B, McNeese State
- Sorenson, Larry, T, Utah State
- 13. Williams, Don, B, Texas Tech
- 14. Schmidt, Bob, B, Memphis State
- 15. Hosek, Tony, E, West Virginia
- 16. Heuring, Ed, E, Maryland
- 17. Heine, Don, F. Murray State
- 18. Wharton, Al. G. Maryland
- 19 Hermsen Lee B Marquette
- 20. Frazier, Al, B, Florida A&M
- 21. Janes, Jerry, E, LSU
- 22. Dalzell, Tom, T, Virginia Tech
- 23. Peroyea, Don, T, SE Louisiana
- 24. Lutterback, Ken, B, Evansville
- 25. Ryan, Joe, C, Villanova
- 26. Harris, Gehrig, B, Grambling
- 27. Brown, Nick, G, Fresno State 28. Emerson, Tom. G. Oklahoma
- 29. Caraway, Donnie, B, Houston
- 30. Wesley, Sam, B, Oregon State

## 1958 (Dec 2, 1957 & Jan 28, 1958)

- Howley, Chuck, G. West Virginia
- Dewveall, Willard, E, SMU 3a. Cooke, Ed, E, Maryland
- 3b. Healy, Don, T, Maryland (from CLE)
- Barnes, Erich, B, Purdue
- Jewett, Bob, E, Michigan State
- 6.
- Douglas, Merrill, B, Utah 7. Bentley, Gene, B, Texas Tech
- Rutsch, Ed, T, George Washington
  - Anderson, Ralph, E, Cal St.-LA
- 10. Lewis, Aubrey, B, Notre Dame
- 11. Cinelli, Rocco, T, Wisconsin
- Morris, Johnny, HB, Cal-Santa Barbara
- 13. Choice to New York Giants
- 14. Melnik, Bill, T, Army
- 15. Harryman, Jim, B, Compton J.C.
- 16. Pleger, Ken, T, Capital
- 17. Eaton, Dick, C, Richmond 18. Dupler, Phil, B, Duke
- 19a.Roehnelt, Bill, G, Bradley (from GB)
- 19b.Chancey, Bill, E, West Virginia
- 20. Rutledge, Les, T, Michigan State
- 21. Miller, Bill, T, NM Highlands
- 22. Carter, Al, B, Tennessee
- 23. Daw. Ken. B. Sam Houston State 24. Moon, Russ, T. Virginia Tech
- 25. Barron, Bob, C, St. Norbert
- 26. Lyles, Bob, B, Memphis State 27. Napolski, Ben, E, Northwestern
- 28. Main. Wilbur. B. Maryland
- 29. Hakes, Glen, G, New Mexico 30. Halum, Bobby, QB, Mid Tennessee St.

- 1959 (Dec 2, 1958)
- Clark, Don, B, Ohio State
- Petitbon, Richie, QB, Tulane 3. Johnson, Pete, B, Va. Military
- 4. Choice to LA Rams

2

- 5. Adams, John, B, Cal St.-LA
- 6. Cole. Fred. G. Maryland
- Tucker, Jim, E, Tenn-Chatt. (from Phil) 7. 8a. Clark, Dick, B. Baylor
- 8b. Smith, Willie, T, Michigan (from NYG)
- 9. Youmans, Maury, T, Syracuse
- 10. Coronado, Bobby, E, Pacific Gray, Ed, T, N Texas State
- 12. Rowland, Justin, E, TCU
- 13. Jones, Gene, B, Rice
- 14. Robb. loe, T. TCU
- 15. LeClerc, Roger, C, Trinity (CT)
- 16. Redding, Don, T, North Carolina
- 17. Neal, Willie, B. Jackson State
- 18. Asbury, Ken, B, Missouri Valley
- 19. Plain, Chris, T. Stanford
- 20. Carcaterra, Tony, E, Elon
- 21. Stone, Donnie, B, Arkansas
- 22. Rubal, Lennie, B, William & Mary
- 23. Haller, Bob, T, NW Missouri State 24. Spain, Bob, T, Baylor
- 25. Huhn, Tom, C, St. Joseph's (IN)
- 26. Kunde, Bob, T, Capital
- 27. Aveni, John, E, Indiana
- 28. Williams, Bob, E. Notre Dame 29. Southern, Eddie, E, Texas
- 30. Jackson, Cliff, B. No. Car, Central

## 1960 (Nov 30, 1959)

- 1. Davis, Roger, G. Syracuse 2 Choice to Washington
- Meredith, Don, QB, SMU
- Martin, Billy, B, Minnesota
- Norman, Dick, QB, Stanford
- Kovac, Ed, B, Cincinnati
- 7. Bivins, Charley, B, Morris Brown
- 8. Manning, Pete, E, Wake Forest
- Kirk, Ken, C, Mississippi
- 10. Choice to Pittsburgh
- 11a.Fanning, Stan, T. Idaho (from PHI)
- 11b.Shaw, Glenn, HB, Kentucky
- 12. Budrewicz, Tom. T. Brown
- 13. Spada, Bob, E. Duke 14. Sorey, Jim, T, Texas Southern
- 15. Lashua, Warren, B, Whitworth
- 16. Farrington, John, E, Prairie View A&M
- 17. Hanna, Jim, E, USC 18. King, Claude, B, Houston 19. Roberts, Lloyd, T, Georgia 20. Coia, Angelo, B, USC

# 1961 (Dec 27-28, 1960)

- 1. Ditka, Mike, E, Pittsburgh
- 2. Brown, Bill, B, Illinois Gibson, Claude, B. No. Carolina State
- Ladd, Ernie, T, Grambling
- 5. Lincoln, Keith, B, Washington State Fleming, George, B, Washington
- 7. Pyle, Mike, C. Yale
- Ryan, Ed, B, Michigan State
- Bethune, Bob, B, Mississippi State



# CHICAGO BEARS YEAR-BY-YEAR DRAFT PICKS

- 10. Harness, Jason, E, Michigan State
- 11. Fewell, Sam, T, South Carolina
- 12. Dyer, Howard, QB, Va. Military
- 13. McLeod, Bob, E, Abilene Christian
- 14. Tyrer, Jim, T, Ohio State
- 15. Linning, Chuck, T, Miami (FL) 16. Frazier, Wavne, C. Auburn
- 17. Barfield, Rossie, F. No. Car, Central
- 18. Finn. John, T. Louisville
- 19. Charles, Ben. OB, South Carolina
- 20. Mason, Gordon, B, Tennessee Tech

### 1962 (Dec 4, 1961)

- 1. Bull, Ronnie, B, Baylor
- 2a. Brock, Clyde, T, Utah St. (from PIT)
- 2b. McRae, Bennie, B, Michigan
- 3a. Bates, Jim, E, USC (from DAL)
- 3b. Hull, Bill, E, Wake Forest
- 4. Cadile, Jim, T, San Jose State
- 5a. Burton, Mac, E, San Jose State (from Washington)
- 5b. Tunnicliff, Bill, FB. Michigan
- 6. Choice to Philadelphia
- 7. O'Bradovich, Ed, E, Illinois
- 8a. Reynolds, Ed, T, Tulane
- 8b. Onesti, Larry, C, Northwestern (from New York Giants)
- 9. Winston, Kelton, HB, Wiley
- 10. Weaver, LeRoy, B, Adams State
- 11. Robinson, Jerry, HB, Grambling
- 12. Watts, Bill, T, Miami (FL)
- 13. Perkowski, Joe. B. Notre Dame
- 14. Von Sonn, Andy, C. UCLA
- 15. Martin, Kent, T, Wake Forest 16. Nelson, John, C, Xavier (OH)
- 17. Glass, Glenn, HB, Tennessee
- 18. Neck, Tommy, B, LSU
- 19. Kellum, Bill, T, Tulane
- 20. Roberts, Jack, T, Ohio State

# 1963 (Dec 3, 1962)

- la. Choice to Los Angeles Rams
- 1b. Behrman, Dave, C, Michigan State (from Pittsburgh)
- 2a. Barnett, Steve, T. Oregon (from DAL)
- 2b. Jencks, Bob, E, Miami (OH)
- 3. Glueck, Larry, DB, Villanova
- 4a. Sanders, Stan, E, Whittier (from SF)
- 4b. Mitchell, Charley, HB, Washington (from Pittshurgh)
- 4c. Choice to Baltimore
- 5. Choice to San Francisco
- 6a. Johnson, John, T, Indiana (from PIT)
- 6b. Mathieson, Dave, QB, Washington St.
- 7. Underhill, Paul, B. Missouri
- 8. Harmon, Dennis, DB, So. Illinois
- 9a. Dav. Monte, T. Fresno St. (from DAL)
- 9b. Watson, Dave, LB, Georgia Tech
- 10. Hoerster, Ed, LB, Notre Dame
- 11. Tullis, James, DB, Florida A&M
- 12. Drummond, Dick, B, Geo. Washington 13. Szumczyk, John, FB, Trinity (CT)
- 14. Banks, Gordon, B, Fisk
- 15. Dentel, Bob, C/LB, Miami (FL)

- 16. Caylor, Lowell, DB, Miami (OH)
- 17. Sisk, John, B, Miami (FL)
- 18. Slabaugh, Jeff, E, Indiana
- 19 Yaksick Boh DB Rutgers
- 20. Gregory, John, E, Bal.-Wallace

### 1964 (Dec 2, 1963)

- 1. Evey, Dick, T, Tennessee
- 2a. Choice to Pittsburgh
- 2b. Martin, Billy, E, Georgia Tech (from Los Angeles Rams)
- 2c. Crain, Pat, HB, Clemson (from PIT)
- 3. Blanks, Sid, HB, Texas A&I
- 4a. Budka, Frank, HB, Notre Dame 4b. Reilly, Mike, LB, Jowa (from MIN)
- 5. Conners. Dan. T. Miami (FL)
- 6. Jones, Jimmy, E, Wisconsin
- 7. Logan, Chuck, E, Northwestern
- 8. Rakestraw, Larry, QB, Georgia
- 9. Wilkinson, Jay, HB, Duke
- 10 Brown Mike B Delaware 11. Leeuwenberg, Dick, T. Stanford
- 12. Horton, Bob, FB, Boston University
- 13. Webb, Cloyd, E, Iowa
- 14. Francisco, Kent, T, UCLA
- 15. Burman, George, T, Northwestern
- 16. Butler, Roderick, HB, F, Illinois
- 17. Kasapis, Constantinos, T. Iowa
- 18. Batts, Bob, HB, Texas Southern
- 19. Whitehead, Jim, T, Georgia
- 20. Niglio, Dick, FB, Yale

# 1965 (Nov 28, 1964)

- 1a. Butkus, Dick, LB, Illinois (from PIT) 1b. Sayers, Gale, HB, Kansas
- 1c. DeLong, Steve, T, Tennessee (from Washington)
- 2 Choice to Cleveland
- 3. Choice to Cleveland
- 4. Nance, Jim, FB, Syracuse
- 5. Choice to Los Angeles Rams
- 6. Carey, Tony, HB, Notre Dame
- 7a. Gordon, Dick, HB. Michigan State
- 7b. Sutton, Mickey, B, Auburn (from Washington)
- Schweda, Brian, T, Kansas Ambrusko, Ken, B, Maryland
- 10. Murphy, Dennis, T, Florida 11. Cornish, Frank, T, Grambling
- 12. Cox. Steve. T. South Carolina
- 13. Daniels, Dave, T, Florida A&M
- 14. Pivec, Dave, E, Notre Dame
- 15. Robinson, Art, B, Cal St.-LA
- 16. Pitts, Frank, E, Southern
- 17. LaFramboise, Tom, QB, Louisville 18. Schwager, Mike, T. Marvland
- 19. Bobich, Lou, K, Michigan State
- 20. Kurek, Ralph, FB, Wisconsin

# 1966 (Nov 27, 1965)

- 1. Rice, George, T, LSU 2. Brown, Charlie, DB, Syracuse
- 3. Pickens, Bob, T, Nebraska
- 4a. Jackson, Randy, T, Florida (from PIT)
- 4b. Buffone, Doug, LB, Louisville

- Choice to Minnesota
- 6a. Brewster, Dennis, T, BYU (from Washington)
- 6h McRae Franklin DT Tennessee State
- 7. Myer, Ron, QB, South Dakota State
- 8. McFalls, Doug, DB, Georgia
- 9. Greenlee, Fritz, E, Arizona
- 10. Burnett, Bobby, HB, Arkansas
- 11. Owens, Terry, E, Jacksonville State
- 12. Page, Wayne, DE, Clemson
- 13. Becker, Wayne, T, Montana
- 14. Buckner, Mike, DB, Northwestern
- 15. Kollman, Jim, G, Oregon
- Senkbeil, Lvnn, LB, Nebraska 17. Gentry, Curtis, DB, Md-E Shore
- 18. Kines, Charley, T. Michigan
- 19. Haberer, Roger, HB, Eastern Illinois 20. Sellers, Goldie, HB, Grambling

# 1967 (Mar 14)

- Phillips, Loyd, DE, Arkansas
- Jones, Bob, DB, San Diego State 2
- Lyle, Gary, HB, George Washington
- 4a. Dodd, Al, DB, N'western St. (LA)
- 4b. Greenlee, Tom, DB, Washington (from Los Angeles Rams)
- Alford, Bruce, K. TCU
- 6a. Carter, Virgil, OB, BYU
- 6b. Kriewald, Doug, G, West Texas State
- 7. Truitt, John, E, Indiana State
- 8a. Murphy, Roger, E, Northwestern
- 8b. Griffin, Jerry, LB, SMU
- 9 Cass Gred C Washington 10. Choice to Washington
- 11. Mayo, Earl, HB, Morgan State
- 12. Green, Bruce, E, Midland Lutheran
- 13. Carstens, Kaye, DB, Nebraska
- 14. Nesbitt, Lynn, G, Wake Forest 15. Oakes, Terry, DE, Cal St.-SF
- 16. Rogers, Bill, DB, Weber State
- 17. Myers, Jack, LB, Western State (CO)

# 1968 (Jan 30-31)

- Hull, Mike, RB, USC
- Wallace, Bob, E, Texas-El Paso
- 3a. Hazelton, Major, DB, Florida A&M
- (from Atlanta)
- 3h Choice to Dallas 4a. Mass, Wayne, T, Clemson
- 4b. Bush, Alan, G, Mississippi (from Los Angeles Rams)
- 5. Turner, Cecil, FL, Cal Poly-SLO
- 6. Schmedding, Jim, C, Weber State
- 7. Holman, Willie, DE, South Carolina St. 8. Bell, Wayne, RB, Lenior-Rhyne
- Moore, Sam. T. Miss, Valley State 9
- 10. Davis, Fred, G, Doane
- Coady, Rich, TE, Memphis State
- 12. Vallez, Emilio, LB, New Mexico 13. Dearion, Willie, FL, Pr. View A&M
- 14 Gargus Harold DT New Mexico State 15. Jaeger, Rich, C, Gustavus
- 16. Murphy, Jim, K, Utah State
- 17. Layton, Gene, DT, Colorado State

# YEAR-BY-YEAR DRAFT PICKS



# 1969 (Jan 28-29)

- Mayes, Rufus, T, Ohio State 1
- 2. Douglass, Bobby, QB, Kansas State
- Montgomery, Ross, RB, TCU
- 4. Redmond, Rudy, DB, Pacific
- 5. Winegardner, Jim, TE, Notre Dame
- 6. Nicholson, Bill, DE, Stanford
- 7. Copeland, Ron, FL, UCLA
- 8. Hubbell, Webb, G, Arkansas
- 9. Aluise, Joe, RB, Arizona
- 10. Pearson, Ron, TE/LB, Maryland
- 11. Campbell, Sam. DT, Iowa State
- 12. Hale, Dave, DE, Ottawa
- 13. Quinn, Tom, DB, Notre Dame
- 14. Ehrig, Ronnie, DB, Texas
- 15. Coble, Bob, P, Kansas State
- 16. Stydahar, Dave, G, Purdue
- 17. Long, Bob, SE, Texas A&M

### 1970 (Jan 27-28)

- 1. Choice to Green Bay
- 2. Choice to Dallas
- 3. Farmer, George, WR, UCLA
- 4a. Larson, Lynn, T, Kansas State
- 4b. Brupbacher, Ross, LB. Texas A&M (from Los Angeles Rams)
- 5. Choice to New Orleans
- 6a. Cutburth, Bobby, QB, Oklahoma State
- 6b. Curchin, Jeff. T. Florida State (from St. Louis)
- 7. Choice to Philadelphia
- 8. Stephenson, Dana, DB, Nebraska
- 9. Cole, Linzy, WR, TCU
- 10. Holloway, Glen, G, North Texas State
- 11. Rose, Ted, TE, N Michigan
- 12. Davis, Butch, DB, Missouri
- 13. Gunn, Jimmy, DB, USC
- 14. Morgan, Jim, WR, Henderson State
- 15. Abraira, Phil, DB, Florida State
- 16 Helterbran Bob G North Texas State
- 17. Brunson, Joe, DT, Furman

### 1971 (Jan 28-29)

- 1. Moore, Joe, RB, Missouri
- 2a. Harrison, Jim. RB. Missouri (from NO)
- 2b. Ford, Charles, DB, Houston
- 3a. McGee, Tony, DE, Bishop
- 3b. Newton, Bob, T, Nebraska (from Los Angeles Rams)
- 4. Moore, Jerry, DB, Arkansas
- 5. Choice to San Francisco
- 6. Thomas, Earl, TE, Houston (from BUF)
- 7a. Lee, Buddy, QB, LSU 7b. Ferris, Dennis, RB, Pittsburgh
- (from Los Angeles Rams) 8. Weiss, Karl, T, Vanderbilt
- 9. McClain, Lester, WR, Tennessee
- 10. Rowden, Larry, LB, Houston
- 11. Hardy, Cliff, DB, Michigan State
- 12. Booras, Steve, DE, Mesa J.C.
- 13. Nicholas, Ed, T, N Carolina State
- 14. Lewis, Willie, RB, Arizona
- 15. Maciejowski, Ron, QB, Ohio State
- 16. Bailey, Sid, DE, Texas-Arlington
- 17. Garganes, Ray, LB, Millersville

### 1972 (Feb 1-2)

- 1a. Antoine, Lionel, T, Southern Illinois (from New York Giants)
- 1b. Clemons, Craig, DB, Iowa
- 2. Choice to Philadelphia
- Musso, Johnny, RB, Alabama
- Choice to Los Angeles Rams
- Parsons, Bob, TE, Penn State
- 6a. Pifferini, Bob, LB, UCLA (from CIN)
- 6b. Choice to Green Bay
- 7a. Fassel, Jim, QB, Long Beach State
- 7b. Osborne, Jim. DT. Southern (from Dallas)
- 8 Wirtz Ralph WR North Dakota State
- 9. Horton, Larry, DE, Iowa
- 10. Turnbull, Jack, C, Oregon State 11. Wimberly, Ed, DB, Jackson State
- 12. Neill, Doug, RB, Texas A&M
- 13. Rood, Jay, T, South Dakota-S'field
- 14. Brown, Bob, WR, Rice 15. Lawson, Roger, RB, W Michigan
- 16. McKinney, Bill, LB, West Texas State
- 17. Dickinson, LeVerne, DB, Southern

## 1973 (Jan 30-31)

- 1. Chambers, Wally, DE, E. Kentucky 2a. Huff, Garv. OB. Florida State
- 2b. Hrivnak, Gary, DT, Purdue (from DAL)
- 3. Choice to Detroit
- 4. Choice to Baltimore
- 5a. Ellis, Allan, DB, UCLA (from PHI)
- 5b. Choice to San Francisco
- 6. Creaney, Mike, C, Notre Dame Choice to Los Angeles Rams
- 8. Graham, Conrad, DB, Tennessee
- Deutsch, Mike, RB, North Dakota
- 10. Barry, Bill, WR, Mississippi
- 11. Seigler, Ed, K, Clemson
- 12. Griffin, Mike, G, Arkansas
- 13. Cieszkowski, John, RB, Notre Dame 14. Juenger, Dave, WR, Ohio University
- 15. Rives, Don. LB. Texas Tech
- 16. Hart, Bill, C, Michigan
- 17. Roach, Larry, DB, Oklahoma

# 1974 (Jan 29-30)

- la. Bryant, Waymond, LB, Tennessee St. 1b. Gallagher, Dave, DL, Michigan
  - (from Washington)
- 2. Choice to New England 3a. Wheeler, Wayne, WR, Alabama
- (from San Diego)
- 3b. Horton, Greg, G/T, Colorado
- 3c. Taylor, Cliff, RB, Memphis State (from New England)
- 4. Choice to Pittsburgh
- Choice to Philadelphia Choice to Green Bay
- Ettinger, Jack, WR, Arkansas
- 8a. Chadwick, Alan, QB, E. Tennessee St. 8b. Grandberry, Ken, RB, Washington
- (from New England)
- 9. Choice to Miami 10. Choice to Cleveland
- 11. Hodgins, Norm, DB, LSU 12. Sevy, Jeff, DT, California

- 13. Barnes, Joe, QB, Texas Tech
- 14. Vellano, Paul, DT, Maryland
- 15. Alexander, Oliver, TE, Grambling
- 16. Geist, Randy, DB, Colorado
- 17. Holland, Craig, QB, Texas-Arlington

### 1975 (Jan 28-29)

- Payton, Walter, RB, Jackson State
- 2. Hartenstine, Mike, DE, Penn State 3. Choice to Baltimore
- 4. Livers, Virgil, DB, Western Kentucky
- 5a. Choice to Washington 5b. Sorey, Revie, G, Illinois (from NO)
- 6a. Avellini, Bob, QB, Maryland
- 6b. Hicks, Tom, LB, Illinois (from Los Angeles Rams)
- 7a. Choice to Batlimore
- 7b. Douthitt, Earl, DB, Iowa (from WAS)
- 8a. Choice to Batlimore through Denver
- 8b. Harris, Joe. LB. Georgia Tech (from New England)
- 9. Stillwell, Roger, DT, Stanford
- 10a.Choice to Miami
- 10b.Julius, Mike, G, St. Thomas (MN)
- (from Los Angeles Rams) 11. Dean, Mike, K, Texas
- 12. Plank, Doug, DB, Ohio State
- 13. McDaniel, Charles, RB, La, Tech
- 14. Hartfield, Walter, RB, SW Texas State
- 15. Marcantonio, Steve, WR, Miami (FL)
- 16. Beckman, Witt, WR, Miami (FL) 17. Harper, Roland, RB, Louisiana Tech

## 1976 (Apr 8-9)

- 1a. Lick, Dennis, T, Wisconsin (from GB)
- 1b. Choice to Detroit
- 2. Choice to Pittsburgh
- 3a. Baschnagel, Brian, WR, Ohio State (from New England)
- 3b. Choice to Detroit
- 4a. Sciarra, John, DB, UCLA
- 4b. Rhodes, Wayne, DB, Alabama (from Detroit)
- 5. Choice to Baltimore
- 6a. Jiggetts, Dan, T, Harvard (from CLE) 7. Muckensturm, Jerry, LB, Arkansas St.
- 6b. Choice forfeited
- 8. Choice to Oakland
- 9. Choice to Philadelphia
- 10. Choice to Washington
- 11. Andersen, Norm, WR, UCLA 12. O'Leary, John, RB, Nebraska
- 13. Kasowski, Dale, RB, North Dakota
- 14. Cuie, Ron, RB, Oregon State
- 15. Meyers, Jerry, DT, Northern Illinois 16. Parker, Ronald, TE, TCU
- 17. Malham, Mike, LB, Arkansas State

### 1977 (May 3-4)

- Albrecht, Ted, T, California
- 2. Spivey, Mike, DB, Colorado 3a. Earl. Robin. RB. Washington (from New York Giants)
- 3b. Choice to Miami
- 4. Choice to Pittsburgh
- 5. Choice to Oakland



# CHICAGO BEARS YEAR-BY-YEAR DRAFT PICKS

- 6a. Evans, Vince, QB, USC (from TB) 6b. Choice to Philadelphia
- 7. Butler, Gerald, WR, Nicholls St.
- 8. Choice to New York Jets
- 9. Buonamici, Nick, DT, Ohio State
- 10. Breckner, Dennis, DE, Miami (FL)
- 11. Zelencik, Connie, C, Purdue 12. Irvin, Terry, DB, Jackson State

# 1978 (May 2-3)

- Choice to LA Rams
- Choice to San Francisco
- Shearer, Brad, DT, Texas
- Choice to Kansas City
- Choice to Cincinnati
- 6a. Skibinski, John, RB, Purdue (from KC)
- 6b. Ieremia, Mekeli, DE, BYU
- 7. Jones, Herman, WR, Ohio State
- 8. Freitas, George, TE, California
- Martin, Mike, LB, Kentucky
- 10. Zambiasi, Ben. LB. Georgia
- 11. Underwood, Walt, DE, USC
- 12. Sibley, Lew, LB, LSU

# 1979 (May 3-4)

- 1a. Hampton, Dan, DT, Arkansas (from Tampa Bay)
- 1b. Harris, Al, DE, Arizona State
- 2. Watts, Rickey, WR, Tulsa
- 3. McClendon, Willie, RB, Georgia
- 4. Choice to Cincinnati
- 5. Choice to Dallas
- 6. Sullivan, John, LB, Illinois
- 7. Kunz. Lee. LB. Nebraska 8. Moss, Rick, DB, Purdue
- 9. Heavens, Jerome, RB, Notre Dame
- 10. Restic, Joe, DB, Notre Dame
- 11. Wright, Bob, T, Cincinnati
- 12. Becker, Dave, DB, Iowa

## 1980 (Apr 29-30)

- Wilson, Otis, LB, Louisville
- 2. Suhey, Matt, RB, Penn State
- Choice to Dallas
- Thompson, Arland, G, Baylor
- 5. Tabor, Paul. C. Oklahoma
- 6. Guess, Mike, DB, Ohio State
- 7. Tolbert, Emanuel, WR, SMU
- 8. Clark, Randy, G. Northern Illinois
- 9. Schonert, Turk, QB, Stanford
- 10. Stephens, Willie, DB, Texas Tech
- 11. Judge, Chris, DB, TCU
- 12. Fisher, Robert, TE, SMU

### 1981 (Apr 28-29)

- Van Horne, Keith, T, USC
- 2a. Singletary, Mike, LB, Baylor (from SF)
- 2b. Choice to San Francisco
- 3. Margerum, Ken, WR, Stanford
- 4. Bell. Todd. DB. Ohio State
- 5 Choice to San Francisco
- Henderson, Reuben, DB, So. Dak St.
- Fisher, Jeff, DB, USC 7.
- Zettek, Scott, DT, Notre Dame Ditta, Frank, G, Baylor
- 10. Clifford, Tim, QB, Indiana

- 11. Johnson, Lonnie, RB, Indiana
- 12. Shupryt, Bob, LB, New Mexico

### 1982 (Apr 27-28)

- McMahon, Jim, QB, BYU
- 2. Choice to Tampa Bay
- 3. Wrightman, Tim, TE, UCLA
- 4. Gentry, Dennis, RB, Baylor
- 5a. Hartnett, Perry, G, SMU
- 5b. Tabron, Dennis, DB. Duke (from SD)
- Becker, Kurt, G, Michigan 6.
- 7. Waechter, Henry, DT, Nebraska
- Doerger, Jerry, T, Wisconsin
  - Hatchett, Mike, DB, Texas
- 10. Turner, Joe, DB, USC
- 11. Boliaux, Guy, LB, Wisconsin
- 12. Young, Ricky, LB, Oklahoma State

### 1983 (Apr 26-27)

- 1a. Covert, Jim, T, Pittsburgh
- 1b. Gault, Willie, WR, Tennessee (from Tampa Bay)
- Richardson, Mike, DB, Arizona State
- 3. Duerson, Dave, DB, Notre Dame
- 4a. Thayer, Tom, C, Notre Dame
- 4b. Dunsmore, Pat, TE, Drake (from SD)
- 5. Choice to New England
- 6. Choice to Cleveland
- 7. Choice to Cleveland
- 8a. Dent, Richard, DE, Tennessee State
- 8b. Bortz, Mark, DT, Iowa (from SD)
- 9a. Fada, Rob, G, Pittsburgh
- 9b. Zavagnin, Mark, LB, Notre Dame (from Cleveland)
- 10. Hutchison, Anthony, RB, Texas Tech
- 11. Worthy, Gary, RB, Wilmington
- 12a, Williams, Oliver, WR, Illinois (from SF) 12b.Choice to San Diego

## 1984 (May 1-2)

- 1. Marshall, Wilber, LB, Florida
- Rivera, Ron, LB, California
- 3. Humphries, Stefan, G, Michigan
- 4. Andrews, Tom, G, Louisville
- 5. Choice to Washington
- 6 Choice to Dallas
- 7. Robertson, Nakita, RB, Cent. Arkansas
- 8. Anderson, Brad, WR, Arizona
- 9a. Choice to San Francisco
- 9b. Casale, Mark, QB, Montclair State (from Cleveland)
- 10a. Vestman, Kurt, TE, Idaho
- 10b.Gayle, Shaun, DB, Ohio State (from Cleveland)
- 11a. Choice to LA Rams
- 11b. Butkus, Mark, DT, Illinois (from CLE) 12a Choice to Miami
- 12b. Jordan, Donald, RB. Houston (from Cleveland)

# 1985 (Apr 30 - May 1)

- Perry, William, DT, Clemson
- 2. Phillips, Reggie, DB, SMU
- 3. Maness, James, WR, TCU
- 4. Butler, Kevin, K. Georgia
- 5. Choice to New York Jets 6. Choice to LA Rams
- 7. Bennett, Charles, DE, SW Louisiana
- 8. Buxton, Steve, T, Indiana State
- 9. Sanders, Thomas, RB, Texas A&M
- 10. Coryatt, Pat, DT, Baylor
- 11. Morrissey, Jim, LB, Michigan State
- 12. Choice to San Diego

# 1986 (Apr 29-30)

- Anderson, Neal, RB, Florida
- 2. Jackson, Vestee, DB, Washington
- 3. Williams, David, WR, Illinois
- Blair, Paul, T, Oklahoma State
- Barnes, Lew, WR, Oregon
- Powell, Jeff, RB, Tennessee
- 7. Jones, Bruce, DB, North Alabama
- 8. Douglass, Maurice, DB, Kentucky 9. Teltschik, John, P, Texas
- 10. Hundley, Barton, DB, Kansas State
- 11 Kozlowski Glen WR RYII 12. Choice to San Diego

# 1987 (Apr 28-29)

- 1. Harbaugh, Jim, QB, Michigan
- 2. Morris, Ron, WR, SMU
- 3. Choice to Cleveland through LA Rams for Doug Flutie
- 4a. Smith, Sean, DE, Grambling (from Los Angeles Rams)
- 4b. Choice to LA Raiders
- 5a. Bryan, Steve, DE, Oklahoma (from Houston)
- 5b. Johnson, Will, LB/DE, NE Louisiana
- 6a. Adickes, John, C, Baylor
- (from Los Angeles Raiders) 6b. Choice to Los Angeles Rams
- 7. Harris, Archie, T, William & Mary
- 8. Migliazzo, Paul, LB, Oklahoma
- 9. Heimuli, Lakei, FB, BYU
- 10. Chapura, Dick, DT, Missouri
- 11. Jessie, Tim, RB, Auburn 12. Jeffries, Eric, DB, Texas

# 1988 (Apr 24-25)

- 1a. Muster, Brad, FB, Stanford 1h Davis Wendell WR LSII
- (from WAS for Wilher Marshall) 2. Jones, Dante, LB, Oklahoma
- 3. Jarvis, Ralph, DE, Temple
- 4. Thornton, Jim. TE. Cal. St.-Fullerton
- 5. Johnson, Troy, LB, Oklahoma
- 6. Stinson, Lemuel, CB, Texas Tech 7. Rentie, Caesar, T. Oklahoma
- 8a. Tate, David, S, Colorado (from NE for Doug Flutie)
- 8b. Reed, Harvey, RB, Howard 9. Magee, Rogie, WR, LSU
- 10. Porter, Joel, T, Baylor
- 11. Forch, Steve, LB, Nebraska
- 12. Clark, Greg, LB, Arizona State

300 CHICAGO BEARS 2014 MEDIA GUIDE

# YEAR-BY-YEAR DRAFT PICKS



### 1989 (Apr 23-24)

- la Woolford Donnell DR Clemson (from LA Raiders for Willie Gault)
- 1b. Armstrong, Trace, DE, Florida (from WAS for Wilber Marshall)
- 1c. (To Miami for Dolphins' 2nd and 3rdround picks)
- 2a. Roper, John, LB, Texas A&M (from MIA for CHI first-round pick)
- 2b. Zawatson, Dave, T, California
- 3a. Fontenot, Jerry, C, Texas A&M (from MIA for CHI first-round pick)
- 3b. Choice to Philadelphia
- 4a. Paul, Markus, S, Syracuse (from LA Raiders for fourth- and sixth-rounders)
- 4b. Choice to WAS through LA Raiders
- 5a. Green, Mark, RB, Notre Dame (from Philadelphia)
- 5b. Gilbert, Greg, LB, Alabama
- 6. Choice to LA Raid with CHI fourth for Paiders' fourth
- 7a Brothers Richard S Arkansas (from Philadelphia)
- 7b. Snyder, Brent, QB, Utah State
- 8a. Woods, Tony, DT, Oklahoma (from Philadelphia)
- 8b. Dyko, Chris, T, Washington State
- 9a. Harper, LaSalle, LB, Arkansas (from Philadelphia)
- 9b. Sanders, Byron, RB, Northwestern
- 10a, Millikan, Todd, TE, Nebraska (from Philadelphia)
- 10b. Simpson, John, WR, Baylor
- 11a. Nelms, Joe. DT. California (from Philadelphia)
- 11b. Streeter, George, S, Notre Dame
- 12a, Weygand, Freddy, WR, Auburn (from Philadelphia)
- 12b. Phillips, Anthony, G, Oklahoma

# 1990 (Apr 22-23)

- 1. Carrier, Mark, S, USC
- 2a. Washington, Fred, DT, TCU
- 2b. Cox, Ron, LB, Fresno State (from SD in McMahon trade)
- 3a. Rvan. Tim. DT. USC
- 3b. Willis, Peter Tom, QB, Florida State (from Raiders in Willie Gault trade)
- 4 Moss Tony WR ISII
- 5. Chaffey, Pat, FB, Oregon State
- 6. Mangum, John, DB, Alabama 7a Choice to LA Raiders
- 7b. Anderson, Bill. C. Iowa (from Raiders for CHI seventhround pick)
- 8. Rouse, James, RB, Arkansas
- 9. Bailey, Johnny, RB, Texas A&I
- 10. Price, Terry, DT, Texas A&M
- 11a. White, Brent, DE, Michigan
- 11b. Matusz, Roman, T, Pittsburgh (from Raiders for CHI seventhround pick)
- 12. Cooney, Anthony, DB, Arkansas

### 1991 (Apr 21-22)

- Thomas, Stan, T, Texas
- Zorich, Chris, DT, Notre Dame Gardocki, Chris, P/K, Clemson
- 4. Johnson, Joe, CB, NC State
- 5. Morgan, Anthony, WR, Tennessee
- 6. Lewis, Darren, RB, Texas A&M 7 Justin, Paul, OB, Arizona State
- Horton, Larry, DB, Texas A&M
- Stonebreaker, Michael, LB, No. Dame
- 10 Backes Tom DF Oklahoma
- 11. Long, Stacy, G. Clemson
- 12. Cook, John, DT, Washington

# 1992 (Apr 26-27)

- Spellman, Alonzo, DT, Ohio State
- Auzenne, Troy, T, California
- Lincoln, Jeremy, CB, Tennessee
- Furrer, Will, QB, Virginia Tech
- Harrison, Todd, TE, NC State
- Berry, Mark, DB, Texas
- Brown III, John, WR, Houston
- 8 (Choice to NY) on 8/18/91 for Ron Mattes)
- 9. Jurkovic, Mirko, G, Notre Dame
- 10. Fisher, Nikki, FB, Virginia
- 11. Age, Louis, T, SW Louisiana
- 12. Wilson, Chris, LB, Oklahoma

### 1993 (Apr 25-26)

- Conway, Curtis, WR/KR, USC
- 2. Simpson, Carl, DT, Florida State
- 3. Gedney, Chris, TE, Syracuse 4a. Choice to Indianapolis for fourth- and
- sixth-round picks 4b. Perry, Todd, G, Kentucky (from CLE in Jay Hilgenberg trade)
- 4c. Baker, Myron, LB, La, Tech (from IND)
- 4d. Fontenot, Al, DE, Baylor (from GB for CHI 5th and 6th from
- 5. (Traded with 6th-round pick to GB for 4th-round)
- 6. Hoffmann, Dave, MLB, Washington
- Johnson, Keshon, CB, Arizona
- 8. (To Seattle for restricted free agent Joe Cain)

# 1994 (Apr 24-25)

- 1. Thierry, John, DE, Alcorn State
- Spears, Marcus, T, NW St. (LA)
- Flanigan, Jim, DT, Notre Dame 4. Harris, Raymont, FB, Ohio State
- 5. (from Dallas on 8/17/93 with V. Smith and Minter for Roper, Blackwell, and Paul; traded to Pittsburgh 10/19/93 for Tim Worley)
- 6. Hill, Lloyd, WR, Texas Tech
- 7. Collier, Dennis, S. Colorado

# 1995 (Apr 22-23)

- Salaam, Rashaan, RB, Colorado 2a. Riley, Pat, DL, Miami (FL)
- 2b. Sauerbrun, Todd, P, West Virginia (from Miami on 4/4/95 for Trace Armstrong)

- 3a. Harris, Sean, LB, Arizona
- 3b. Pilgrim, Evan, G, BYU
  - (from Miami for Trace Armstrong)
  - Jackson, Jack, WR, Florida
- 5. (To Pittsburgh on 4/29/94 for Jeff Graham)
- 6a. Gales, Kenny, CB, Wisconsin
- 6b. Reeves, Carl. DE. North Carolina St. (from Dallas 8/17/93)
- Cox, Jamal, LB, Georgia Tech

### 1996 (Apr 20-21)

- 1a. Harris, Walt, CB, Miss. St. (from STL)
- 1b. (To StL with third- and sixth-round picks for first-round pick)
- 2. Engram, Bobby, WR, Penn St.
- 3. (Traded to STL with CHI first- and sixth-round picks)
- 4. Grasmanis, Paul, DT, Notre Dame
- 5. Villarrial, Chris, C/G, Indiana (PA)
- 6a. Clark, Jon, T Temple
- 6b. (To STL CHI got pick from DAL in lim Schwantz trade 8/28/94)
- 7a. Keyes, Marcus, DT, North Alabama
- 7b. Hicks, Michael, RB, So. Car. State (Compensatory pick)

## 1997 (Apr 19-20)

- 1. (To SEA for QB Rick Mirer and 1997 4th round pick)
- 2. Allred, John, TE, USC (From St. Louis for 1997 2nd and 6th round picks)
- 3. Sapp, Bob, G, Washington
- 4a. Autry, Darnell, RB, Northwestern (From Seattle in Mirer trade)
- 4b. Robinson, Marcus, WR, So. Carolina
- 5. Hiles, Van, S, Kentucky
- 6a. (To STL in 1997 2nd round pick swap) 6b. Swayda, Shawn, DE, Arizona State
- (Compensatory pick) 6c. Parker, Ricky, S, San Diego State (Compensatory pick)
- 6d. Hogans, Richard, LB, Memphis (Compensatory pick)
- 7a. Miano, Mike, DT, SW Mo. State
- 7b. Thomas, Marvin, DE, Memphis (Compensatory pick)

# 1998 (Apr 18-19)

- 1. Enis, Curtis, RB, Penn State
- 2. Parrish, Tony, S, Washington
- 3. Kreutz, Olin, C-G, Washington 4. Mayes, Alonzo, TE, Oklahoma State
- 5. (Pick traded to Kansas City for WR Chris Penn)
- 6a. Draft, Chris, LB, Stanford
  - 6b. Mannelly, Patrick, T. Duke (Compensatory pick)
  - 7a. (Pick traded to Jacksonville for OL Jimmy Herndon)
  - 7b. Overhauser, Chad. G. UCLA (Pick from SF for LB Anthony Peterson)
- 7c. Moreno, Moses, QB, Colorado State (Compensatory pick)



# CHICAGO BEARS YEAR-BY-YEAR DRAFT PICKS

# 1999 (Apr 17-18)

- la. (To WAS for first-, third-, fourth- and fifth-round nicks and a third-round pick in 2000)
- McNown Cade, OB, UCLA (from Washington)
- 2a. (To WAS for second- and fifth-round
- 2b. (To OAK with fourth-rounder for second-, third- and fourth-round
- 2c. Davis, Russell, DL, North Carolina (from Oakland)
- 3a. Tucker, Rex, OL, Texas A&M
- 3b. Bates, D'Wayne, WR, Northwestern (from Washington)
- 3c. Booker, Marty, WR, NW Louisiana (from Oakland)
- 4a. Holdman, Warrick, LB, Texas A&M (from Washington)
- 4b. Colvin, Rosevelt, DE, Purdue (from Oakland)
- 5a. (To San Diego in 6/98 for Sean Lee)
- 5b. Wisne, Jerry, OL, Notre Dame (from Washington)
- 5c. Samuel, Khari, LB, UMass (from Washington)
- 5d. Azumah, Jerry, CB, New Hampshire (from Kansas City)
- 6a. (To Cleveland for sixth- and seventhround picks)
- 6b. Cook, Rashard, S, USC (from Cleveland)
- 7a. (To Cleveland for two seventh-round
- 7b. (To Green Bay for Glyn Milburn)
- 7c. Sanford, Sulecio, WR, Mid. Tenn. St. (from Cleveland)
- 7d. Finn. Jim. FB. Pennsylvania (from Cleveland)

# 2000 (Apr 15-16)

- Urlacher, Brian, LB, New Mexico
- Brown, Mike, S, Nebraska
- 3a. White, Dez, WR, Georgia Tech
- 3b. Lyman, Dustin, TE, Wake Forest (from Washington)
- 4a. (to STL for fourth-, fifth- and seventhround picks)
- 4b. Austin, Reggie, CB, Wake Forest (from St. Louis)
- 5a. (to New Orleans for WR Eddie Kennison)
- 5h (to San Francisco for sixth- and seventh-round picks)
- 6a. Murphy, Frank, RB, Kansas State (from San Francisco)
- 6b. Edinger, Paul, K, Michigan State
- 7a. (to Cleveland with another seventh for three seventh-rounders)
- 7b. (to Tennessee for LB Lemanski Hall)
- 7c. Cotton, James, DE, Ohio State (from Cleveland)
- 7d. (to Miami for P Brent Bartholomew)
- 7e. Green, Michael, S, NW St. (LA) (from Cleveland)

# 2001 (Apr 21-22)

- Terrell, David, WR, Michigan
- Thomas, Anthony, RB, Michigan 2
- Gandy, Mike, OG, Notre Dame 4. Riley, Karon, DE, Minnesota
- Robertson, Bernard, OG, Tulane 5
- 6. (to SF for DB R.W. McQuarters)
- Capel, John, WR, Florida

### 2002 (Apr 20-21)

- Colombo, Marc, OT, Boston College
- (to Dallas)

3.

- Williams, Roosevelt, CB, Tuskegee (from Dallas)
- 3b. Metcalf, Terrence, T-G, Mississippi Brown, Alex, DF, Florida
- 5a. Gray, Bobby, SS, Louisiana Tech (from Dallas) 5b. Knight, Bryan, LB, Pittsburgh
- 6a. Peterson, Adrian, RB, Ga. Southern (from Miami)
- 6b. Elliott, Jamin, WR, Delaware
- 6c. Fletcher, Bryan, TE, UCLA (Compensatory)
- 7. (to Miami)

## 2003 (Apr 26-27)

- 1a. Haynes, Michael, DE, Penn State (from New England through Buffalo) 1b. Grossman, Rex. OB, Florida
- (from NY Jets)
- Tillman, Charles, CB, La.-Lafayette
- Briggs, Lance, LB, Arizona
- 4a. Johnson, Todd, FS, Florida
- 4b. Scott, Ian, DT, Florida (from NY Jets)
- 5a. Wade, Bobby, WR, Arizona
- 5b. Gage, Justin, WR, Missouri (from Jacksonville)
- 5c. LaFavor, Tron, DT, Florida (Compensatory)
- 6a. Odom, Joe, LB, Purdue (from Miami)
- 6b. Forsey, Brock, RB, Boise State (Compensatory)
- 7. Anderson, Bryan, G, Pittsburgh (Compensatory)

# 2004 (Apr 24-25)

- Harris, Tommie, DT, Oklahoma
- 2. Johnson, Tank, DT, Washington Berrian, Bernard, WR, Fresno State
- 4a. Vasher, Nathan, CB, Texas
- 4b. Joe, Leon, LB, Maryland (from SF)
- 5a. Harriott, Claude, DE, Pittsburgh
- (from San Francisco) 5b. Krenzel, Craig. OB. Ohio State
- 6. (to Washington for FB Bryan Johnson)
- Marshall, Alfonso, CB, Miami (FL)

## 2005 (Apr 23-24)

- Benson, Cedric, RB, Texas
- Bradley, Mark, WR, Oklahoma
- (to Miami for DE Adewale Ogunleye)
- 4. Orton, Kyle, QB, Purdue
  - Currie, Airese, WR, Clemson
- Harris, Chris, S, Louisiana-Monroe Wilson, Rodrigues, LB, South Carolina

- 2006 (Apr 29-30)
- (to Buffalo for second and third-round
- 2a. Manning, Danieal, S. Ab. Christian (from Buffalo)
- 2b. Hester, Devin, CB, Miami (FL)
- 3a. Dvoracek, Dusty, DT, Oklahoma (from Buffalo)
- 3b. (to Carolina for CB Ricky Manning, Jr.)
- 4. Williams, Jamar, LB, Arizona State
- Anderson, Mark, DE, Alabama 6a. Runnels, J.D., FB, Oklahoma
- 6b. Reed, Tyler, G, Penn State (from Seattle)
- 7. (to Miami for LB Brendon Ayanbadejo)

### 2007 (Apr 28-29)

- 1. Olsen, Grea, TE, Miami (FL)
- 2a. (to San Diego from Washington through NY Jets)
- 2b. Bazuin, Dan, DE, Central Michigan (from SD)
- 2c. (to Green Bay from NY Jets for RB Thomas Jones)
- 3a. Wolfe, Garrett, RB, Northern Illinois (from SD)
- 3b. Okwo, Michael, LB, Stanford
- 4. Beekman, Josh, G, Boston College
- 5a. Payne, Kevin, S, Louisiana-Monroe (from SD)
- 5b. Graham, Corey, DB, New Hampshire
- 6. (to Washington for S Adam Archuleta)
- 7a. McBride, Trumaine, CB, Mississippi (from SF through CLF)
- 7b. Brant, Aaron, T, Iowa State

# 2008 (Apr 26-27)

- Williams, Chris, OT, Vanderbilt
- 2 Forté, Matt. RR. Tulane 3a. Bennett, Farl, WR, Vanderbilt
- (from San Francisco) 3h (to San Francisco)
- 3c. Harrison, Marcus, DT, Arkansas (from San Diego)
- 4a (to Miami)
- 4b. Steltz, Craig, S, LSU (from TB)
- 5a. Bowman, Zackary, CB, Nebraska (from Carolina)
- 5b. (to Dallas through Buffalo and Jacksonville)
- 5c. Davis, Kellen, TE, Michigan State (from SEA through JAX and TB)
- 6. (to Tampa Bay)
- 7a. Baldwin, Ervin, DE, Mich. State (from Miami)
- 7b. Adams, Chester, G, Georgia
- 7c. LaRocque, Joey, LB, Oregon State (Compensatory)
- 7d. Barton, Kirk, T, Ohio State (Compensatory)
- 7e. Monk, Marcus, WR, Arkansas (Compensatory)

# YEAR-BY-YEAR DRAFT PICKS

1



### 2009 (Apr 26-27)

- (to Denver for QB Jay Cutler)
- 2 (to Seattle)
- 3a. (to Denver for QB Jay Cutler)
- 3b. Gilbert, Jarron, DT, San Jose State (from Seattle)
- 3c. Iglesias, Juaquin, WR, Oklahoma (Compensatory)
- 4a. Melton, Henry, DE, Texas (from Seattle)
- 4b. Moore, D.J., CB, Vanderbilt
- 5a. Knox, Johnny, WR, Ab. Christian (from Denver via Seattle)
- 5b. Freeman, Marcus, LB, Ohio State
- 6. Afalava, Al, S, Oregon State
- 7a. (to TB for G Dan Buenning)
- 7b. Louis, Lance, TE, San Diego State (Compensatory)
- 7c. Kinder, Derek, WR, Pittsburgh (Compensatory)

### 2010 (Apr 22-24)

- (to Denver for QB Jay Cutler)
- (to Tampa Bay for DE Gaines Adams)
- 3. Wright, Major, S, Florida
- 4. Wootton, Corey, DE, Northwestern
- 5. Moore, Joshua, CB, Kansas State
- 6. LeFevour, Dan, QB, Central Mich.
- 7. Webb, J'Marcus, T, West Texas A&M

### 2011 (Apr 28-30)

- Carimi, Gabe, T, Wisconsin 2a. Paea, Stephen, DT, Oregon State
- 2b. (to Washington for 2nd & 4th rd. picks)
- Conte, Chris, S, California
- 4. (to Washington)
- Enderle, Nathan, QB, Idaho Thomas, J.T., LB, West Virginia
- Unga, Harvey, RB, BYU (selected in 2010 Supplemental Draft)

### 2012 (Apr 26-28)

- McClellin, Shea, DE, Boise State
- Jeffery, Alshon, WR, South Carolina
- 3a. (to Miami for WR Brandon Marshall
- from Carolina) 3b. Hardin, Brandon, S, Oregon State
- Rodriguez, Evan, TE, Temple
- (to St. Louis)
- Frey, Isaiah, CB, Nevada
- McCoy, Greg, CB, TCU

# 2013 (Apr 25-27)

- Long, Kyle, G, Oregon
- Bostic, Jonathan, LB, Florida
- (to Miami for WR Brandon Marshall from Carolina)
- 4. Greene, Khaseem, LB, Rutgers
- 5a. (to Atlanta for 5b)
- 5b. Mills, Jordan, T, Louisiana Tech
- 6. Washington, Cornelius, DE, Georgia
- 7. (to NE for Brian Price from TB)
- 7b. (from Atlanta) Wilson, Marquess, WR. Wash, St.

### 2014 (May 8-10)

- Fuller, Kyle, CB, Virginia Tech
- Ferguson, Ego, DT, LSU
- Sutton, Will DT, Arizona State
- 4a. Carey, Ka'Deem, RB, Arizona
- 4b. Vereen, Brock, S, Minnesota (from Denver)
- 5. (to Denver)
- 6a. Fales, David, OB, San Jose State
- 6b. O'Donnell, Pat, P, Miami (FL)
- (from Tampa Bay for T Gabe Carimi) 7a (to Dallas for TE Dante Rosario)
- 7b. Leno, Charles, T, Boise State (from Denver)

# MOST SELECTED BY POSITION

The following reflects the amount of players selected by the Bears at each position in the first seven rounds of the NFL draft dating back to 1936 (at least two or more selections).

- RB 16 2005, Cedric Benson 13 2011, Gabe Carimi
- 9 2012, Shea McClellin DF
- 8 1959, Don Clark
- 0B 8 2003, Rex Grossman

# 11 2008, Matt Forté

- 9 2006, Devin Hester
- 7 2011, Stephen Paea DT
- 7 1994, Marcus Spears
- WR 7 2012, Alshon Jeffery

- WR 12 2009, Juaquin Iglesias
- 9 2001, Mike Gandy G
- 8 1961, Claude Gibson
- 7 2002, Terrence Metcalf
  - 7 2014, Will Sutton

- 10 1986. Paul Blair
- G 9 2007, Josh Beekman
- 8 2013, Khaseem Greene LB
- 2014, Ka'Deem Carey RB
- В 1957, Jack Johnson
- DF 2010, Corey Wootton
- 1963, Stan Sanders

- G 7 2001, Bernard Robertson
- WR 2009, Johnny Knox
- R 6 1961. Keith Lincoln
- LB 6 2009, Marcus Freeman
- 6 2013, Jordan Mills

- 14 1961, George Fleming
- 8 2011, J.T. Thomas
- 8 1996, Jon Clark
- QВ 8 2014, David Fales RB 7 2006, J.D. Runnels

- 13 2014, Charles Leno WR 11 2013, Marquess Wilson
- 8 1965, Mickey Sutton В
- 6 2012, Greg McCoy CB
- DE 2008, Ervin Baldwin 6 1967, John Truitt
- LB 2008, Joey LaRocque
- QВ 1998, Moses Moreno
  - 6 2009, Lance Louis

# CHICAGO BEARS ALL-TIME JERSEY NUMBERS

This is a list of the jersey numbers and the players who wore them in the regular season (not pre-season or training camp). The Bears are trying to update this to represent the years they wore the number (as opposed to the years they played with the Bears). If you have information, please write to: Bears PR. 1920 Football Drive, Lake Forest, IL 60045. Special thanks to Dallas Himm and Bob Wolf who helped compile this list.

# 1

Jim Conzelman (1920) Paddy Driscoll (1920, 1926-29) Jake Lanum (1920-24) Oscar Johnson (1924) Lee Artoe (1945) Jeff Jaeger (1996-99) Ryan Quigley (2012)

# 2

Ed Sternaman (1920-30) Joe LeFleur (1922-25) Ralph King (1925) Link Lyman (1926-34) Dick Nesbitt (1930-33) Bill Pollock (1935-36) Gary Famiglietti (1938-45) Doug Flutie (1986) Will Furrer (1992) Mike Horan (1998) Paul Edinger (2000-04) Jason Campbell (2012) Jordan Palmer (2013)

# 3

Robert Koehler (1920-21) Clifford Ashburn (1930) Bronko Nagurski (1930-37: 43) Albert Johnson (1938) Lewis Hamity (1941) Dante Magnani (1943, 46, 49) Jim Fordham (1944-45) Eddie Allen (1947) Wally Dreyer (1949) RETIRED FOR NAGURSKI

# 4

Pard Pearce (1920-22) Johnny Bryan (1922-25) Joe Sternaman (1922-25; 1927-30)

Keith Molesworth (1931-38) Reino Nori (1938) Harry Clarke (1940-43) Dante Magnani (1943, 46, 49) Frank Maznicki (1942) Tip Mooney (1944-46) Nick Sacrinty (1947) John Roveto (1982) Steve Fuller (1984-87) Jim Harbaugh (1988-93) Steve Walsh (1994-95) Moses Moreno (1998) Brad Maynard (2001-10)

Carl Hanke (1922) George Bolan (1921-24) Laurie Walguist (1922-31) Bill Buckler (1926-31) George Corbett (1932-38) Anton Stolfa (1939) Robert MacLeod (1939-40) George McAfee (1940-50) Billy Stone (1951-54) RETIRED FOR MCAFEE

Charley Dressen (1920)

Ken Huffine (1921)

# 6

Jim Kendricks (1924) Hec Garvey (1922-25) Bill Senn (1926-31) Bernie Leahy (1932) Gene Ronzani (1933-40) John Siegal (1939-43) Don Kindt (1947-56) Hans Nielsen (1981) Kevin Butler (1985-95) Jay Cutler (2009-13)

Sid Gepford (1920)

George Halas (1920-29) Joseph Lintzenich (1930-31) John Sisk (1932-36) Ernest Rentner (1936-37) John Oelerich (1938) Edgar Manske (1938-40) Bill Geyer (1942) Ed Sprinkle (1944-55) John Huarte (1972) Bob Avellini (1975-84) RETIRED FOR HALAS

# 8

Leo Johnson (1920) Pete Stinchcomb (1921-22) Johnny Bryan (1922-25) Roy White (1923-27) Carl Brumbaugh (1930-37) Al Moore (1932) George Grosvenor (1935-36) Charles Heileman (1939) Hugh Gallarneau (1941-42, 45-47) Dante Magnani (1943, 46, 49) Bill Glenn (1944-45) James Canady (1948-49) Vince Evans (1977-83) Maury Buford (1985-86, 89-91) Mike Hohensee (1987) Pat O'Neill (1995) Carlos Huerta (1996) Cade McNown (1999-2000) Rex Grossman (2003-08) Adam Podlesh (2011-13)

# 9

Johnny Bryan (1922-25) Roy White (1923-27) Clifford Lemon (1926) Walter Holmer (1929-30) Paul Franklin (1930-34) John Bettridge (1937) Ray Buivid (1937-38) Bill Osmanski (1939-45) Dick Flanagan (1948-49) Bob Williams (1951-53) William Wade (1961-66) Virgil Carter (1977) John Roveto (1981) Jim McMahon (1982-88) Shane Matthews (1993-96, 99-01) Chad Hutchinson (2004) Robbie Gould (2005-13)

# 10

Burt Ingwerson (1920-21) Gus Fetz (1923) Oscar Johnson (1924) Milton Romney (1925-29) Leland Elnes (1929) Leo Jensvold (1931) Jack Manders (1933-40) Arthur Buss (1934-35) John Petty (1942) Noah Mullins (1946-49)

## ALL-TIME JERSEY NUMBERS



Al Campana (1950-53) Tom O'Connell (1953) Rudy Bukich (1963-68) Bobby Douglass (1970-76) John Duvic (1987) Peter Tom Willis (1990-93) Anthony Brooks (1993-94) Mark Butterfield (1996) Jaret Holmes (1999) Louie Aguiar (2000) Henry Burris (2002) Kordell Stewart (2003) Doug Brien (2005) Richmond McGee (2009) Todd Collins (2010) Nathan Endelre (2011) Olindo Mare (2012)

Marquess Wilson (2013)

# 11

Andy Feichtinger (1920-21) Oscar Knop (1923-28) Leland Elnes (1929) Lennon Blackman (1930) Link Lyman (1926-34) Harold Ely (1932) John Doehring (1932-37) Clifford Hansen (1933) Arthur Buss (1934-35) Joe Maniaci (1938-42) Frank Morris (1942) Bill Geyer (1943, 46) Russ Reader (1947) Fred Evans (1948) Julie Rykovich (1949-51) Jim Haluska (1956) Jack Concannon (1967-71) Virgil Carter (1976) Greg Landry (1984) Kevin Brown (1987) Brian Gowins (1999) Mark Hartsell (2000) Jeff Blake (2005)

# 12

Roy Williams (2011)

Jerry Jones (1920-21) Lou Usher (1920) Abe Yourist (1923) Link Lyman (1926-34) John Ryan (1929) Frank Sullivan (1935-39) Anton Stolfa (1939)

Jim Benton (1943) Abe Croft (1944-45) Walter Lamb (1946) Steve Romanik (1950-53) Zeke Bratkowski (1954-59) Dick Norman (1961-62) Larry Rakestraw (1964-67) Rusty Lisch (1984) Steve Bradley (1987) Erik Kramer (1994-98) Brent Bartholomew (2000) Chris Chandler (2002-03) Jonathan Quinn (2004) Justin Gage (2005-06) Caleb Hanie (2009-11) Josh McCown (2012-13)

Harold Labar (1941-43)

# 13

George Trafton (1920-32) Joe Stydahar (1936-46) Monte Merkel (1942-43) Jake Sweeney (1944) Frank Ramsev (1945) Bob Snyder (1945) Thurman Garrett (1947-48) Jack Dugger (1949) Rick Mirer (1997) Johnny Knox (2009-12)

Kile MacWherter (1920)

Guy Chamberlin (1920-21)

# 14

JR Taylor (1921-22) Fred Larson (1922) Link Lyman (1926-34) Harold Cunningham (1929) Frank Don Pauley (1930) Lloyd Burdick (1931-32) Fred Crawford (1934-35) Dick Plasman (1937-41, 44) Chuck Drulis (1942) George Zorich (1944-46) Ed Cifers (1947-48) Wayne Hansen (1950-59) Willie Thrower (1953) Ken Gorgal (1955-56) Rudy Bukich (1958-59, 62) Bobby Douglass (1969) Buddy Lee (1971) Jim Harbaugh (1987) Ben Bennett (1988)

Brian Griese (2006-07)

Brett Basanez (2009) Eric Weems (2012-13)

# 15

Jim Conzelman (1920) Walter Veach (1920) Harry Englund (1920-23) Pat Flaherty (1923) Verne Mullen (1923-25) Bill Fleckenstein (1925-30) William Buckler (1926-31) Henry Hammond (1937) Al Matuza (1941-45) Forest Masterson (1945) Mike Holovak (1947-48) Curley Morrison (1950-53) Ed Brown (1954-61) Virgil Carter (1968-69) Mirro Roder (1973-74) Mike Phipps (1977-81) Dave Finzer (1984) Bryan Wagner (1987-88) Jim Miller (1999-2002) Josh McCown (2011) Brandon Marshall (2012-13)

# 16

Randolph Young (1920) Russell Smith (1921-23) Ed Healey (1922-27) William Buckler (1926-31) John Polisky (1929) Henry Anderson (1931) Charles Braidwood (1932) Harry Richman (1929) Bronko Nagurski (1930-39) George Musso (1933-44) Milt Vucinich (1945) Rudy Mucha (1945-46) Hank Norberg (1948) George Blanda (1949-58) Ed Cody (1949-51) Kent Nix (1970-71) Bob Thomas (1975-84) Tim Lashar (1987) Todd Sauerbrun (1995-99) Craig Krenzel (2004) Mark Bradley (2005-08)

### 17

Ross Petty (1920) Ralph Scott (1921-25) Fred Larson (1922)

# CHICAGO BEARS ALL-TIME JERSEY NUMBERS

Elmer Wynne (1928)

George Lyon (1929)

Everett Nelson (1929)

Milton Frump (1930)

Jim Pederson (1932)

Joe Zeller (1938)

Bob Snyder (1939-43)

Pete Gudauskas (1943-44)

Richie Petitbon (1959-68)

Cliff Hardy (1971)

Ike Hill (1973-74)

Tom Barnhardt (1987)

Sean Payton (1987)

Ouintin Smith (1990)

Chris Gardocki (1992-94)

Dave Krieg (1996)

Danny Wuerffel (2001)

Cory Sauter (2002)

Airese Currie (2006)

Juaquin Iglesias (2009)

Alshon Jeffery (2012-13)

# 18

JL Shank (1920)

Heartley "Hunk" Anderson (1922-27)

Ed Anderson (1923)

Richard Murry (1924)

Don Murry (1924-31)

Edward Michaels (1935)

Jim Mooney (1935)

Joe Stydahar (1936-46)

Edgar Manske (1937)

Alec Shellog (1939)

Adolph Kissell (1942)

Joe Osmanski (1946-49) Fred Negus (1950)

Ron Knox (1957)

Jerry Moore (1971-72)

Mike Tomczak (1985-90)

Steve Stenstrom (1995-98)

Chris Boniol (1999)

Kyle Orton (2005-08)

Dane Sanzenbacher (2011-12)

# 19

Chester May (1920)

Walter "Red" May (1920)

George Bolan (1921-24)

Frank Hanny (1922-26)

Earl Evans (1926-29)

Lemon Blackmon (1930)

Eugene Smith (1930)

Latham Flanagan (1931)

Charles Tackwell (1931-33)

Dick Stahlman (1933)

Ed Kawal (1931-36)

Lou Gordon (1938)

John Siegal (1939-43)

Phil Martinovich (1940)

Bill Hempel (1942)

Nick Keriasotis (1942-44)

Dominic Sigillo (1943-44) Peter Perez (1945)

Don Perkins (1945-46)

Harper Davis (1950)

Gary Huff (1973-76)

Ray Stachowicz (1983)

Carl Ford (2005)

Devin Aromashodu (2009-10) Joe Anderson (2012-13)

# 20

Paddy Driscoll (1920, 1926-29)

Jack Mintun (1921-22)

Ted Drews (1928)

Jules "Zuck" Carlson (1929-36)

Fred Dreher (1938)

Bob Nowaskey (1940-42)

James Logan (1942-43)

Fred Mundee (1943-45)

Jim Keane (1946-51)

Ray Gene Smith (1954-47)

Pete Johnson (1959)

Justin Rowland (1960)

Bobby Jackson (1961)

Joe Taylor (1967-74)

Mike Adamle (1975-76)

Reuben Henderson (1981-82)

Kevin Potter (1983-84)

Thomas Sanders (1985-89)

Mark Carrier (1990-96)

Corey Dowden (1997)

James Allen (1998-2001)

Roosevelt Williams (2002)

Thomas Jones (2004-06)

Adam Archuleta (2007)

Craig Steltz (2008-13)

# 21

Hugh Blacklock (1920-25)

Verne Mullen (1923-25)

Dick Sturtridge (1928-29)

Daniel McMullen (1930-31)

Paul Engebretsen (1932) Wayland Becker (1934)

Dan Fortmann (1936-43)

Chuck Drulis (1945-50) Bunny Figner (1953) Ron Drzewiecki (1955-56) Perry Jeter (1956-57) John Arnett (1964-66) Cecil Turner (1968-73) Dave Gagnon (1974) Nemiah Wilson (1975) Leslie Frazier (1981-85) Reggie Phillips (1987) Donnell Woolford (1989-96) Darnell Autry (1997) Terry Cousin (1998-99) R.W. McOuarters (2000-04)

# 22

Roy Adkins (1920-21)

Rashied Davis (2005)

Dante Wesley (2006)

Corey Graham (2007-11)

Major Wright (2012-13)

Jim McMillen (1924-29)

Paul Schuette (1930-32)

William Karr (1933-38) Saul Sherman (1939-40)

Norm Standlee (1941)

Lloyd Reese (1946)

Ed Ecker (1947)

Bobby Layne (1948)

George Blanda (1949-58)

SJ Whitman (1953-54)

Jesse Castete (1956)

Billy Martin (1962-64)

Bill Martin (1964-65)

Charlie Brown (1966-67) Ross Montgomery (1969-70)

Cyril Pinder (1971)

Clifton Taylor (1974)

Johnny Musso (1975-77)

Dave Williams (1979-81)

Dave Duerson (1983-88)

Johnny Bailey (1990-91)

Robert Green (1993-96)

Ronnie Harmon (1997)

Shawn Wooden (2000) Than Merrill (2001)

Brock Williams (2003)

Alfonso Marshall (2004)

Tyler Everett (2006)

Matt Forté (2008-13)

# ALL-TIME JERSEY NUMBERS



# 23

Guy Chamberlain (1920-21) Rov White (1925, 27-29) Ernie Vick (1927-28) Ralph Maillard (1929) Lyle Drury (1930-31) Gilbert Bergerson (1932-33) Victor Zizak (1934) Ted Rosequist (1934-36) Verne Oech (1936) Ernest Renter (1936-37) Aldo Forte (1939-42) Connie Berry (1942-46) Washington Serini (1948-51) Jerry Shipkey (1953) Dave Whitsell (1961-66) Al Dodd (1967) Clarence Childs (1968) Lee Calland (1969) Dick Daniels (1969-70) Ine Barnes (1974) Len Walterscheid (1977-82) Shaun Gayle (1984-94) Marty Carter (1995-98) Jerry Azumah (1999-2005)

# 24

Devin Hester (2006-13)

Lennie High (1920) Heartley Anderson (1922-27) Chuck Kassel (1927) Reginald Russell (1928) Luke Johnsos (1929-37) Frank Bausch (1937-40) Billy Hughes (1940-41) Fred Davis (1946-51) Erich Barnes (1958-60) Roosevelt Taylor (1961-68) Don Shy (1970-72) Willie Roberts (1973) Virgil Livers (1975-79) Jeff Fisher (1981-84) Vestee Jackson (1986-89) Eric Jeffries (1987) Richard Fain (1992) Kevin Miniefield (1993-96) Terry Cousin (1997) Glyn Milburn (1998-2001) Reggie Austin (2002) Cameron Worrell (2003-04) Ricky Manning, Jr. (2006-07) Marcus Hamilton (2008)

Al Afalava (2009)

Marion Barber (2011) Kelvin Hayden (2012)

# 25

Garland Grange (1929-31) Charles Malone (1933) Walter Kiesling (1934) Forrest McPherson (1935) Ray Nolting (1936-43) Jackie Hunt (1945) Mike Jarmoluk (1946-47) Ed Macon (1952-54) JC Caroline (1956-65) Linzy Cole (1970) Ron Shanklin (1975-76) Art Best (1977-78) Lonnie Perrin (1979) Todd Bell (1981-86) Brad Muster (1988-92) Keshon Johnson (1993-94) Anthony Johnson (1995) Pat Eilers (1995) Chris Martin (1996) Tom Carter (1997-99) Thomas Smith (2000) Autry Denson (2001) Bobby Gray (2002-04) Derek Strait (2006) Garrett Wolfe (2007-10)

# 26

Armando Allen (2011-13)

lim Kendricks (1924)

Harold Erickson (1925) John Mohardt (1925) Henry Vick (1925-27) Bert Pearson (1929-34) Milford Miller (1932) Kay Bell (1937) Charles Apolskis (1938-39) Al Baisi (1940-42) Al Hoptowit (1941-45) Joe Abbey (1948-49) Richard Barwegen (1950-52) Charles Sumner (1955-58) Bennie McRae (1962-70) Carl Garrett (1973-74) Matt Suhey (1980-89) John Mangum (1990-98) Jermaine Jones (1999) Todd McMillon (2000-04) Daven Holly (2005)

Trumaine McBride (2007-09)

DeAngelo Smith (2009) Tim Jennings (2010-13)

# 27

James Crawford (1925) Walter Voss (1927-28) Harvey Long (1929) John Polisky (1929) Ed Kawal (1931-36) Alvin Culver (1932) John Doehring (1932-37) Milt Trost (1935-39) Joe Mihal (1940-41) Edgar Jones (1945) Owen Goodnight (1946) John Sisk, Jr. (1964) Randy Montgomery (1974) Bob Grim (1975) Mike Richardson (1983-88) Brian Taylor (1989) Lewis Tillman (1994-95) Walt Harris (1996-2001) Rabih Abdullah (2002-03) Jason Shivers (2004) Chris Thompson (2005) Marcus Maxey (2006) Nick Turnbull (2006) Kevin Jones (2008-09) Major Wright (2010-11) Sherrick McManis (2012-13)

# 28

Ed Garvey (1925) Aldous Haddon (1928) Larry Steinbach (1930-31) Fritz Febel (1935) Robert Allman (1936) Gust Zarnas (1938) Chet Chesney (1939-40) Bob Steuber (1942-43) Lloyd Lowe (1953-54)

Willie Galimore (1957-63)

RETIRED FOR GALIMORE

# 29

Bill McElwain (1925) John Wallace (1928) Joe Kopcha (1929-33) Gus Mastrogany (1931) Russ Thompson (1936-39) Ed Kolman (1940-44) Douglas McEnulty (1943-44) Glenn Burgeis (1945)

# CHICAGO BEARS ALL-TIME JERSEY NUMBERS

John Hoffman (1949-56) McNeil Moore (1954-56) Glen Shaw (1960) Ronnie Bull (1962-70) Bob Jeter (1971-72) Mike Morgan (1978) Vaughn Lusby (1980) Dennis Gentry (1982-92) Raymont Harris (1994-97) Frankie Smith (1998-2001) Adrian Peterson (2002-09) Chester Taylor (2010) Michael Bush (2012-13)

Gerald Seibering (1932)

# 30

Bob Dunlap (1935) George Wilson (1937-46) Allen H. Smith (1947-48) Herb Falkenberg (1952) Bobby Jack Floyd (1953) Chick Jagade (1954-55) Jimmy Gunn (1970-75) John Skibinski (1978-81) Jack Cameron (1984) George Duarte (1987) George Streeter (1989) James Rouse (1990-91) Tony Carter (1994-97) Ricky Bell (1998) Mike Brown (2000-08) D.J. Moore (2009-12)

# 31

Dick Schweidler (1938-41) Len Akin (1942) Paul Padmajersky (1944) Stuart Clarkson (1946-50) Emerson Cole (1952) Joe Fortunato (1955-66) Ross Brupbacher (1970-73) Bill Knox (1974-76) Anthony Hutchison (1983-84) Thomas Sanders (1985-89) Ken Taylor (1984) Eric Jeffries (1987) Bruce McCray (1987) Grea Lasker (1988) Mark Green (1989-92) Rashaan Salaam (1995-97) Daimon Shelton (2001-02)

Nathan Vasher (2004-09)

Joshua Moore (2010)

Brandon Meriweather (2011) Isaiah Frey (2013)

Al Grygo (1944-45)

# 32

Allen Smith (1947-48) Johnny Lujack (1948-51) Leon Campbell (1952-54) Lionel Taylor (1959) Ralph Kurek (1965-70) Charlie Ford (1971-73) Chris Brewer (1987) Garland Rivers (1987) Lemuel Stinson (1988-92) Dwayne Joseph (1995-96) Ricky Bell (1997) Edgar Bennett (1998-99) Marlon Barnes (2000) Leon Johnson (2001-02) Todd Johnson (2004) Cedric Benson (2005-07) Kahlil Bell (2009-12) Michael Ford (2013) 33 Denny Meyers (1931) Herb Joesting (1931-32)

Bernie Masterson (1934-40)

Ray Nolting (1936-43)

Frank Martin (1941)

Allen Lawler (1948)

Bob Perina (1949-50)

Jerry Shipkey (1953)

Mike Hull (1968-70)

Jim Grabowski (1971)

Gary Kosins (1972-74)

Jack Deloplaine (1979)

Calvin Thomas (1982-87)

Darren Lewis (1991-92)

Tyrone Hughes (1997)

Larry Whigham (2001-02)

Charles Tillman (2003-13)

Ted Vactor (1975)

Lars Tate (1990)

Merril Hoge (1994)

Bam Morris (1998)

Larry Morris (1959-65)

Wizzer White (1951-52)

Johnny Long (1944-45)

Bill Johnson (1946-47)

Jack Karwales (1946-47)

George McAfee (1940-41: 1945-50)

# 34

Jack Torrance (1939-40) John Federovich (1941-42) John Dottley (1951-53) Joe Marconi (1962-66) Tim Casey (1969) Bill Tucker (1971) Norm Hodgins (1974) Walter Payton (1975-87) RETIRED FOR PAYTON

Dick Bassi (1938-39)

# 35

Lee Artoe (1940-43) Bill Steinkemper (1942-43) Fred Hartman (1947) Paul Stenn (1948-51) Rick Casares (1955-64) Jim Harrison (1971-74) Roland Harper (1975-82) Mike Hintz (1987) Neal Anderson (1986-93) James Burton (1994-97) Anthony Thomas (2001-04) Todd Johnson (2005-06) Ade Jimoh (2007) Zackary Bowman (2008-11)

# 36

Stuart Clarkson (1942) Bill Steinkemper (1942-43) Fred Mundee (1943) John Morton (1945) Tom Farris (1946-47) Bill DeCorrevont (1948-49) Merrill Douglas (1958-60) James Smith (1961) Ron Copeland (1969) Roger Lawson (1972-73) Perry Williams (1974) Tom Donchez (1975) Larry Schreiber (1976) Wentford Gaines (1978-80) Maurice Douglas (1986-94) Frank Harris (1987) Markus Paul (1989-93) Anthony Marshall (1994-97) Ray Austin (1998-99) Stanley Pritchett (2001-03) Jerrell Pippens (2004) Brandon McGowan (2005-08) Josh Bullocks (2009-10) Sean Catthouse (2013)

# ALL-TIME JERSEY NUMBERS



# 37

Edward Aspatore (1934) Young Bussey (1940-41) James Logan (1942-43) Bernie Digris (1943) Bob Steuber (1943) Bob Masters (1943-44) Edgar Jones (1945) Charles Mitchell (1945) Broughton Williams (1947) John O'Quinn (1950-51) George Youngblood (1969) Rich Coady (1970-74) Cid Edwards (1975) Conrad Graham (1973) Willie McClendon (1979-82) Darryl Clark (1987) Maurice Douglass (1986-94) Pat Eilers (1995) Keshon Johnson (1995) Tony Parrish (1998-2001)

# 38

Damon Moore (2002)

Jason McKie (2003-09)

Roger Ashmore (1927)

Anthony Walters (2011-13)

Sam Francis (1937-38) Charles Apolskis (1938-39) Bill Milner (1947-49) Ed Bradley (1950: 52) William Brown (1961) Ray Ogden (1969-71) Dave Juenger (1973) Lakei Heimuli (1987) John Hardy (1991) Tim Worley (1993-94) Mike Faulkerson (1995-96) Mike Dulanev (1997) Robert Chancey (1998) Eric Joyce (2002) Danieal Manning (2006-10) Zackary Bowman (2012-13)

# 39

George Gulyanics (1947-52) Pete Perini (1953-54) JD Smith (1956) Ralph Anderson (1958) John Adams (1959-62) Phil Clark (1970) Reggie Sanderson (1973) Robin Earl (1977-82)

Al Wolden (1987) Jeremy Lincoln (1992-95) Curtis Enis (1998) Reggie Austin (2001) Travis Coleman (2002) Lousaka Polite (2007) Derrick Martin (2013)

# 40

Al Campana (1950-53) Frank Dempsey (1950-53) Stan Wallace (1954-58) Don Mullins (1961-62) Gale Sayers (1965-71) Steve Trimble (1987) RETIRED FOR SAYERS

# 41

John Schiechl (1945-46) Jack Matheson (1947) Alf Bauman (1948-50) Babe Dimancheff (1952) Harland Carl (1956) Brian Piccolo (1966-69) RETIRED FOR PICCOLO

# 42

Sid Luckman (1939-50) RETIRED FOR LUCKMAN

Jim Dooley (1952-62)

Larry Glueck (1963-65)

# 43

Bob Jones (1967) George Farmer (1970-75) Earl Douthitt (1975) Craig Clemons (1972-77) Mike Ulmer (1980) Emery Moorehead (1981) Walt Williams (1982-83) Lorenzo Lynch (1987-90) Trevor Cobb (1994) Dennis Lundy (1995) Mike Green (2000-05) Josh Gattis (2007) Jason Davis (2008) Trov Nolan (2012) Tony Fiammetta (2013)

# 44

Paul Goebel (1925) Earl Evans (1926-29) Ray Richards (1933-36) Bob Margarita (1944-46) Frank Minini (1947-49) Frank Szymanski (1949) WD Garrett (1950) Garv Lvle (1968-74) Terry Schmidt (1976-84) Mike Stoops (1987) Todd Krumm (1988) Bob Christian (1992-94) Michael Hicks (1996-97) Curtis Enis (1999-2000) Brock Forsey (2003) Cameron Worrell (2006) Kevin Payne (2007-09) Tyler Clutts (2011) Jeremy Cain (2013)

# 45

Walt Stickel (1946-49) Gerald Weatherly (1950; 1952-54) Billy Stone (1951-54) Bobby Watkins (1955-57) Rocky Ryan (1958) Don Bishop (1959) Dick Gordon (1965-71) Gary Fencik (1976-87) Craig Heyward (1993) Tony Stargell (1997) Scott Dragos (2000-01) Cameron Worrell (2008) Chris Massey (2011) Harvey Unga (2012)

# 46

Al Babartsky (1943-45) Chuck Hunsinger (1950-52) William Anderson (1953-54) Don Bingham (1956) Jessee Whittenton (1958) Angelo Coia (1960-63) Curtiss Gentry (1966-68) Craig Baynham (1970) Matt Maslowski (1972) Pete Van Valkenburg (1974) Doug Plank (1975-82) Anthony Mosley (1987) Mickey Pruitt (1988-90) John Ivlow (1993) Marlon Forbes (1996-98) Chris Harris (2005-06; 2010-11) Jeremy Jones (2012)

# CHICAGO BEARS ALL-TIME JERSEY NUMBERS

# 47

Ted Rosequist (1934-36) Bill Conkright (1937-38) Rex Proctor (1953) Johnny Morris (1958-67) John Davis (1970) Ken Grandberry (1974) Mike Spivey (1977-79) Jonathan Hoke (1980) Egypt Allen (1987) Anthony Blaylock (1993) Randy Hilliard (1998) Chris Hudson (1999) Ray McElroy (2000) Brvan Johnson (2004-05) Woodny Turenne (2009) Chris Conte (2011-13)

# 48

Beattie Feathers (1934-37) Bob Swisher (1938-41, 45) Charles O'Rourke (1942) loe Vodicka (1943-45) Howie Livingston (1953) Harry Hugasian (1955) Vic Zucco (1957-59) Tommy Neck (1962) Andy Livingston (1964-65) Ron Smith (1965-70) Allen Ellis (1973-77, 79-80) Reggie Phillips (1985-87) Clifton Abraham (1996) Van Hiles (1997) Gabe Reid (2003) J.D. Runnels (2006) Evan Rodriguez (2012)

49 James Lesane (1952-53) Henry Mosley (1955) Jack Johnson (1957-59) Charles Bivins (1960-66) Major Hazelton (1968-69) David Tate (1968-71) Joe Moore (1971-72) Dave Becker (1980) Donald Jordan (1984) Tremayne Allen (1997) Ty Hallock (1998-99)

Marg Cergua (2002)

Mark Edwards (2005)

Winston Venable (2011)

# 50

Gerald Weatherly (1950; 1952-54) John Damore (1957-58) Mike Pvle (1961-69) Bob Hyland (1970) Gene Hamlin (1971) Waymond Bryant (1974-78) Chris Devlin (1978) Mark Merrill (1979) Mike Singletary (1981-92)

# 51

Ken Kavanaugh (1940-47) Clinton Wager (1942-43) Rudy Smeja (1944-45) Wayne Hansen (1950-58) Dick Butkus (1965-73) Mel Rogers (1977) Doug Becker (1978) Bruce Herron (1978-82) Kelvin Atkins (1983) lim Morrissey (1985-93) Mark Rodenhauser (1987)

RETIRED FOR BUTKUS

James Anderson (2013)

# 52

Rich Coady (1970-74) John Babinecz (1975) Dan Neal (1975-84) Cliff Thrift (1985) Larry Rubens (1986) Len Seward (1987) Mark Rodenhauser (1987-88) Mickey Pruitt (1988-91) Darwin Ireland (1995) Robert Bass (1995) Bryan Cox (1996-97) Andre Collins (1998) Keith Burns (1999) Bobbie Howard (2001-03) Marcus Reese (2004) Jamar Williams (2006-09)

Brian Iwuh (2010-11)

Jabara Williams (2011)

Blake Costanzao (2012-13)

# 53

Pat Preston (1946-49) Bill Wightkin (1950-57) Billy Autrey (1953) Ken Kirk (1960) James Purnell (1964-69) Dave Martin (1969) Larry Rowden (1971) Gail Clark (1973) Dan Peiffer (1975-77) Tommy Hart (1978-79) Paul Tabor (1980) Dan Rains (1982-86) Larry Rubens (1986) Dante Jones (1988-94) Michael Lowery (1996-97) Lemanski Hall (1998) Warrick Holdman (1999-2003) Leon Joe (2004) Corev Jenkins (2004) Leon Joe (2005-06) Nick Roach (2007-12) Jerry Franklin (2013)

# 54

Joe Savoldi (1930) Jesse Hibbs (1931) Dick Klawitter (1956-57) Charles Howley (1958-59) Roger LeClerc (1960-66) Bill McKinney (1972) Adrian Young (1973) Larry Ely (1975) Tom Hicks (1976-80) Brian Cabral (1981-84) Doug Rothschild (1987) John Adickes (1987-88) LaSalle Harper (1989) Grea Briaas (1996) Ron Cox (1990-95, 1997) Ricardo McDonald (1998-99) Brian Urlacher (2000-12)

# 55

Bob Fenimore (1947) Fred Venturelli (1948) 1R Roone (1948-51) Robert Moser (1951-53) Larry Strickland (1954-59) Doug Buffone (1966-79) Otis Wilson (1980-87) John Roper (1989-92) Vinson Smith (1993-96) Sean Harris (1997) Greg Jones (2001) Mike Caldwell (2002) Lance Briggs (2003-13)

# ALL-TIME JERSEY NUMBERS



# 56

Bill Hewitt (1932-36)

RETIRED FOR HEWITT

# 57

Billy Patterson (1939)

Ray McLean (1940-47)

JR Boone (1948-51)

Rich Leeuwenberg (1965)

Dan Pride (1968-69)

Don Rives (1973-78)

Lee Kunz (1979-81) Al Chesley (1982)

Bruce Huther (1982)

David Simmons (1983)

Tom Thayer (1985-92)

Eldridge Milton (1987)

Sean Harris (1995-96)

Anthony Peterson (1997)

Olin Kreutz (1998-2010)

Dom DeCicco (2012)

Jonathan Bostic (2013)

# 58

Ed Neal (1951)

John Kreamcheck (1953-55)

Bob Konovsky (1960)

Franklin McRae (1967)

Jim Ferguson (1969)

Bob Pifferini (1972-75)

Jerry Muckensturm (1976-82)

Wilber Marshall (1984-88)

Steve Hyche (1989)

Michael Stonebreaker (1991)

Jay Leeuwenburg (1992-95)

Chris Villarrial (1996-2003)

Jeremy Cain (2004-05)

Darrell McClover (2006-08)

Tim Shaw (2009)

Rod Wilson (2010)

Dom DeCicco (2011)

Geno Hayes (2012)

D.J. Williams (2013)

# 59

Rudy Kuechenberg (1967-69)

Carl Gersbach (1975)

Gary Campbell (1977-83)

Ron Rivera (1984-92) Joe Cain (1993-96)

Daryl Carter (1997)

Jim Schwantz (1998)

Rosevelt Colvin (1999-2002)

Joe Odom (2003-05)

Rod Wilson (2006-07)

Gilbert Gardner (2008)

Cato June (2009)

Pisa Tinoisamoa (2009-10)

Patrick Trahan (2011)

Jerry Franklin (2012)

Khaseem Greene (2013)

# 60

Don Healy (1958-59)

Roger Davis (1960-63)

Brian Schweda (1966)

Doug Kriewald (1967-68)

LeeRoy Caffey (1970)

Wally Chambers (1973-77)

Lynn Boden (1979)

Tom Andrews (1984-85)

Stan Thomas (1991-92)

Gene McGuire (1993-94)

Darwin Ireland (1994-95)

Casev Wiegmann (1997-2000)

Terrence Metcalf (2002-08)

Lance Louis (2009-12)

Taylor Boggs (2013)

# 61

Richard Barwegen (1950-52)

Bill George (1952-65)

Don Croftcheck (1967)

Glen Holloway (1970-73)

# RETIRED FOR GEORGE

# 62

Frank Dempsey (1950-53)

Kline Gilbert (1953-57)

Mike Reilly (1964-68) Glen Holloway (1970-73)

Tom Forrest (1974)

Dan Jiggetts (1976-82) Mark Bortz (1983-93)

Chris Grav (1997)

Robert Newkirk (2000-01)

Lennie Friedman (2005)

Johan Asiata (2010)

Chilo Rachal (2012)

Eben Britton (2013)

# 63

ML Brackett (1956-57) Bob Wetoska (1960-69)

John Neidert (1970) Steve Kinney (1973-74) Mark Nordquist (1975-76)

Fred Dean (1977)

Jon Morris (1978)

Tony Ardizzone (1979)

Jay Hilgenberg (1981-91)

Todd Burger (1993-97)

Ryan Benjamin (2001)

Jody Littleton (2002)

Corbin Lacina (2003)

Roberto Garza (2005-13)

# 64

Terrell "Ted" Daffer (1954)

Mike Rabold (1964-66)

Larry Horton (1972-73)

Ernie Jenet (1972-74)

Ted Albrecht (1977-81)

John Roehlk (1987)

Dave Zawatson (1989)

Glenell Sanders (1990)

Mirko Jurkovic (1992)

Andv Heck (1994-98)

Rex Tucker (1999-2004)

Ricky Henry (2011)

Andre Gurode (2012) Christian Tupou (2013)

# 65

Herman Clark (1952-56)

John Hatley (1953)

Abe Gibron (1958-59)

Stan Fanning (1960-62)

Tom Bettis (1963)

Randy Jackson (1967-74)

Noah Jackson (1975-83)

Eugene Rowell (1987)

Tony Woods (1989)

Terry Price (1990)

Jim Schwantz (1992)

Tory Epps (1993-94)

Evan Pilgrim (1995-97)

Patrick Mannelly (1998-2013)

Phil Martinovich (1940) Clyde Turner (1940-52)

# John Schiechl (1945-46) RETIRED FOR TURNER

# 67

66

Ed Bradley (1950; 1952) Tom Roggeman (1956-57)

Ted Karras (1960-64)

# CHICAGO BEARS ALL-TIME JERSEY NUMBERS

George Seals (1965-71) Bill Line (1972) Mike Hoban (1974) Dan Hultz (1974) Phil McKinnely (1982) Tim Norman (1983-76) John Arp (1987) Jerry Fontenot (1989-96) Bill Schultz (1997) Greg Huntington (1997-99) Josh Warner (2003-04) Josh Beekman (2007-09) Herman Johnson (2010) Chris Spencer (2011-12) Jordan Mills (2013)

# 68

Gerald Stautberg (1951) John Badaczewski (1953) George Burman (1964) Howard Mudd (1969-70) Jim Osborne (1972-84) Paul Blair (1986-87) Sean McInerney (1987) Chris Dyko (1989) Jim Flanigan (1994) Carl Reeves (1996-98) Bryan Anderson (2004) Anthony Oakley (2006-07) Frank Omiyale (2009-11) Matt Slauson (2013)

# 69

Ralph Jecha (1955) William Roehnelt (1958-59) Ted Wheeler (1970) Revie Sorey (1975-82) Tom Myslinski (1993-94) Vernice Smith (1993) Octus Polk (1995-96) Mike Gandy (2001-04) Fred Miller (2005-08) Kirk Barton (2008) Henry Melton (2010-13)

# 70

Alvin Culver (1932) Art Davis (1953-54) Herman Lee (1958-66) Bob Pickens (1967-68) Kenneth Kortas (1969) Jeff Curchin (1970-71) Andy Rice (1972-73)

Dennis Lick (1976-81) Henry Waechter (1982; 1984-86) Jim Althoff (1987-88) Troy Auzenne (1992-95) Ken Anderson (1999) Alfonso Boone (2001-06) Babatunde Oshinowo (2007) Edwin Williams (2010-12)

# 71

George Connor (1952-55) Earl Leggett (1957-66) Rufus Mayes (1969) Tony McGee (1971-73) Roger Stillwell (1975-77) Rocco Moore (1980) Perry Hartnett (1982-83) Jack Oliver (1987) Caesar Rentie (1988) James Williams (1991-2002) Israel Idonije (2004-12)

# 72

Bill Wightkin (1950)

Bill George (1952-65) Ed Nickla (1959) Jim Cadile (1962-72) Gary Hrivnak (1973-76) Brad Shearer (1978-80) Jerry Doerger (1982) John Janata (1983) Andy Frederick (1983-85) William Perry (1985-93) Scott Adams (1995) Jon Clark (1996-97) Chris Maumalanga (1997) Carl Powell (2001) Ernest Grant (2002) Qasim Mitchell (2003-05) Jimmy Kennedy (2007) Dan Buenning (2008) James Marten (2009) Gabe Carimi (2011-12)

# 73

Bill Bishop (1952-60) Steve Barnett (1963) Frank Cornish (1966-69) Steve Wright (1971) Rich Buzin (1972) Mike Hartenstine (1975-86) John Wojciechowski (1987-93)

Tracy Robertson (2013)

Marcus Keyes (1996) Kevin Dogins (2001-02) Tron LaFavor (2003) J'Marcus Webb (2010-12)

Herman Clark (1952-56)

# 74

Paul Linscomb (1954) Bob Kilcullen (1957-65) Dan James (1967) Wayne Mass (1968-70) Bob Asher (1972-75) Jerry Meyers (1976-79) Jeff Williams (1982) Jim Covert (1983-90) Garland Hawkins (1995) Jimmy Herndon (1997-2001) Bernard Robertson (2002) Scott Sanderson (2003) Ruben Brown (2004-07) Chris Williams (2008-12) Jermon Bushrod (2013)

# 75

Fred Williams (1952-62) Riley Mattson (1965) Dave Hale (1969-71) Jeff Sevy (1975-78) Henry Waechter (1985) Stefan Humphries (1984-86) Chuck Harris (1987) John Shannon (1988-89) Ron Mattes (1991) Todd Perry (1993-2000) Marc Colombo (2002-05) Matt Toeaina (2007-12) Kyle Long (2013)

# 76

Charles Miller (1932-37) Milford Miller (1932) Lester McDonald (1937-39) Hampton Pool (1940-43) Elmo Kelly (1944) Bob Cross (1952-53) Ed Meadows (1954-56) John Mellekas (1956-60) John Johnson (1963-68) Bill Staley (1970-71) Dave Gallagher (1974) Ron Rydalch (1975-80) Steve McMichael (1981-93)

Marcus Spears (1995-96)

# ALL-TIME JERSEY NUMBERS



Shawn Lee (1998) Brad Culpepper (2000) Bobby Setzer (2002) John Tait (2004-08) Orlando Pace (2009) Cory Brandon (2012) Joe Long (2013)

# 77

Harold "Red" Grange (1925, 1929-34) Link Lyman (1926-34)

### RETIRED FOR GRANGE

Art Davis (1953-54)

# 78

Stan Jones (1954-65) Harry Gunner (1970) Bob Newton (1971-75) John Ward (1976) Greg Johnson (1977) Keith Van Horne (1981-92) Pat Riley (1995) Blake Brockermeyer (1999-2001) Aaron Gibson (2003-04) John St. Clair (2005-08) Kevin Shaffer (2009-10)

James Brown (2012-13)

# 79

Dick Klein (1958-59) Art Anderson (1961-62) Dick Evey (1964-68) John Hoffman (1971) Lionel Antoine (1972-76) Emanuel Zanders (1981) Kurt Becker (1982-89) Louis Age (1992) Marcus Spears (1994) Scotty Lewis (1995) Jerry Wisne (1999-2000) Steve Edwards (2002-05) Levi Horn (2011)

Jonathan Scott (2012-13)

## 80

Earl Britton (1925) Clement Neacy (1927) Ted Drews (1928) Tom Heardon (1929) John Helwig (1953-56) Ralph Anderson (1958) Ed Cooke (1958) Robert Jencks (1963-65) Jimmy Jones (1965-67) Jon Kilgore (1968) Jerry Simmons (1969) Craig Cotton (1973) Bo Rather (1974-78) Rickey Watts (1979-83) Tim Wrightman (1985-86) James Thornton (1988-92) Curtis Conway (1993-99) Dez White (2000-03) Bernard Berrian (2004-07) Brandon Lloyd (2008) Earl Bennett (2009-13)

George Connor (1948-51)

# 81

Larry Brink (1954) Doug Atkins (1955-66) Marty Amsler (1967-68) Mike Reppond (1973) Clint Haselrig (1974) Gary Butler (1975) Bob Bruer (1976) Chuck Bradley (1977) Robin Earl (1977-82) Harry Washington (1979) Jay Saldi (1983-84) James Maness (1985) Lew Barnes (1986) Don Kindt (1987) Anthony Morgan (1991-93) Fred Banks (1993) Jeff Graham (1994-95) Bobby Engram (1996-2000) Ahmad Merritt (2001-03) Rashied Davis (2006-10) Sam Hurd (2011)

# 82

Del Bjork (1937-38)

Ray Bray (1939-42, 46-51) Anthony Ippolito (1943) Tom Roberts (1943-44) Jack Hoffman (1952-56) Dick Hensley (1953) Maury Youmans (1960-63) Rich Kreitling (1964) Emilo Vallez (1968-69) Earl Thomas (1971-73) Matt Maslowski (1972) Fred Pagac (1974) Royce Berry (1976)

John Gilliam (1977)

Alan Page (1978-81) Ken Margerum (1982-84) Brian Glasgow (1987) Wendell Davis (1988-93) Nate Lewis (1994-95) John Jackson (1996) Fabien Bownes (1996-98) Eddie Kennison (2000) John Davis (2001-02) Daryl Jones (2004) John Owens (2004) Gabe Reid (2005-06) Greg Olsen (2007-10) Chris Williams (2013)

# 83

Bill McColl (1952-59) Roger LeClerc (1960-66) Mac Percival (1967-73) Charles Wade (1974) Randy Burks (1976) Steve Rivera (1977) Golden Richards (1978-79) Kris Haines (1979-81) Willie Gault (1983-87) Lawrence White (1987) Eric Wright (1991-92) Terry Obee (1993-94) Michael Timpson (1995-96) Eric Smith (1997) Macey Brooks (1999-2000) David Terrell (2001-04) Mike Hass (2007) Max Komar (2011) Martellus Bennett (2013)

# 84

John Farrington (1960-63) Ron Smith (1965) Austin Denney (1967-69) Jim Seymour (1970-72) Richard Harris (1974-75) Brian Baschnagel (1976-84) Sam Bowers (1987) Ron Morris (1987-92) Chris Gedney (1993-96) Kerry Cash (1996)

John Allred (1997-2000)

Fred Baxter (2001-02)

Bobby Wade (2003-05)

Brandon Rideau (2008)

Gerald Weatherly (1950; 1952-54)

# CHICAGO BEARS ALL-TIME JERSEY NUMBERS

# 85

Bob Carey (1958) Bill Martin (1964-65) Duane Allen (1966-67) Willie Holman (1968-73) Wayne Wheeler (1974) Steve Schubert (1975-79) Bob Fisher (1980-81) Dennis McKinnon (1983-89) Keith Jennings (1991-97) Alonzo Mayes (1998-2000)

Kaseem Sinceno (2000)

John Gilmore (2002-07)

Earl Bennett (2008)

# ጸቤ

Bill Wightkin (1950-57) Brad Rowland (1951) Ed Meadows (1954-56) Bob Jewett (1958) Pete Manning (1960-61) Gary Barnes (1964) Lloyd Phillips (1967-69) Jim Hester (1970) Bob Parsons (1972-83) Brad Anderson (1984-85) Clay Pickering (1986) Cap Boso (1987-91) Barry Wagner (1992) Willie Harris (1993) Mary Cook (1994) Chris Penn (1997-98) Marty Booker (1999-2003: 2008) Eddie Berlin (2005) Michael Gaines (2009) Brandon Manumaleuna (2010) Kyle Adams (2011-13)

# 87

Harlon Hill (1954-61)

Ed 0'Bradovich (1962-71) Steve DeLong (1972) Tom Reynolds (1973) Billy Newsome (1977) Mike Cobb (1978-81) Emery Moorehead (1981-88) Tom Waddle (1989-94) Grea Primus (1995) Andre President (1995) Bobby Neely (1996) Ricky Proehl (1997) D'Wayne Bates (1999-2001)

Vinny Sutherland (2002)

Jamin Elliott (2002) Justin Gage (2003-04) Muhsin Muhammad (2005-07) Kellen Davis (2008-12) Steve Maneri (2013)

# 88

Gene Schroeder (1951-57) Willard Dewveall (1959-60) Bobby Joe Green (1962-73) Jim Kelly (1974) Greg Latta (1975-80) Marcus Anderson (1981) Brooks Williams (1981-82) Ken Knapczyk (1987) Glen Kozlowski (1987-92) Danta Whitaker (1993) Greg McMurtry (1988) Fabien Bownes (1995) Jack Jackson (1996) Harper Le Bel (1997) Marcus Robinson (1998-2002) Desmond Clark (2003-10) Brody Eldridge (2012)

# 89

Dante Rosario (2013)

John Hoffman (1949-56) Les Cowan (1951) John Aveni (1959-60) Mike Ditka (1961-66) Terry Stoepel (1967) Bob Wallace (1968-72) Mel Tom (1973-75) James Scott (1976-80, 1982) Ken Margerum (1981) Mitch Krenk (1984) Keith Ortego (1985-88) Will Johnson (1987) James Coley (1990) Ryan Wetnight (1993-99) Dustin Lyman (2000-04) Matt Spaeth (2011-12)

# 90

RETIRED FOR DITKA

Henry Mosley (1955)

Al Harris (1979-87) Alonzo Spellman (1992-97) Van Tuinei (1999-2001) Bryan Knight (2002-03) Antonio Garay (2006-07) Joey LaRocque (2008)

Jarron Gilbert (2009) Julius Peppers (2010-13)

# 91

Pat Dunsmore (1983-84) Jay Norvell (1987) Fred Washington (1990) Kelly Blackwell (1992) Myron Baker (1993-95) Rob Davis (1996) John Thierry (1997-98) Khari Samuel (1999-2000) Tommie Harris (2004-10) Amobi Okoye (2011-12) David Bass (2013)

# 92

Rob Fada (1983-84) Raymond Morris (1987) Troy Johnson (1988-89) Barry Minter (1993-2000) Ted Washington (2001-02) Hunter Hillenmeyer (2003-10) Stephen Paea (2011-13)

# 93

Oliver Williams (1983) Will Johnson (1987) Guy Teafatiller (1987) Trace Armstrong (1989-94) Ervin Collier (1995) Paul Grasmanis (1996-98) Phillip Daniels (2000-03) Adewale Ogunleye (2004-09) Thaddeus Gibson (2011) Nate Collins (2012-13)

# 94

Mike January (1987) Dick Chapura (1987-89) John Thierry (1994-96) Shane Burton (1999) Ty Hallock (2000) Keith Traylor (2001-03) Alain Kashama (2004) Brendon Ayanbadejo (2005-07) Marcus Harrison (2008-09) Charles Grant (2010) Nick Reed (2011) Chauncey Davis (2011) Cornelius Washington (2013)

# ALL-TIME JERSEY NUMBERS



# 95

Richard Dent (1983-93, 1995)

Pat Riley (1995)

Dana Howard (1996)

Mark Thomas (1997-98)

Russell Davis (1999)

Troy Wilson (2000)

Karon Riley (2001)

Keith McKenzie (2002)

John Stamper (2002)

Ian Scott (2003-06)

Anthony Adams (2007-11)

Larry Grant (2013)

Cheta Ozougwu (2012-13)

# 96

Keith Ortego (1985-87) Greg Fitzgerald (1987)

Tim Ryan (1990-93)

Percy Snow (1993)

Al Fontenot (1993-96)

Tyrone Williams (1997)

Chris Draft (1998)

Clyde Simmons (1999-2000)

Henry Taylor (2001)

Alex Brown (2002-09)

Barry Turner (2010)

Mario Addison (2011)

Zach Minter (2013) Jeremiah Ratliff (2013)

# 97

Bobby Bell (1987)

Sean Smith (1987-88)

Chris Zorich (1991-97)

Mike Wells (1998-2000)

Christian Peter (2002)

Michael Haynes (2003-05)

Mark Anderson (2006-10)

J. T. Thomas (2012)

Landon Cohen (2013)

# 98

Tyrone Keys (1983-85)

Brian Glasgow (1987) Jon Norris (1987)

Greg Clark (1988)

Brent Novoselsky (1988)

Carl Simpson (1993-97)

Bryan Robinson (1998-2003)

Shurron Pierson (2004)

Dusty Dvoracek (2007-08)

Darrell McClover (2009)

Corey Wootton (2010-13)

# 99

Jim Daniell (1945)

Dan Hampton (1979-90)

Tim Ryan (1993-94)

Jim Flanigan (1995-2000)

Joe Tafoya (2001-03)

Tank Johnson (2004-06)

Darwin Walker (2007) Gaines Adams (2009)

Marcus Harrison (2010)

Shea McClellin (2012-13)

# **SUPER BOWL TV AUDIENCES...**

Super Bowl television ratings and shares, including network (N) (both NBC and CBS televised the first Super Bowl). The rating (R) represents the percentage of televisions tuned in to a program. The share (S) is the percentage of televisions on at the time that watched.

<u> 58</u>	rear	<u> </u>	<u> </u>	<u> </u>	Result
XLVIII	2014	FOX	44.5	70	SEA 43, DEN 8
XLVII	2013	CBS	48.1	69	BAL 34, SF 31
XLVI	2012	NBC	47.8	71	NYG 21, NE 17
XLV	2011	FOX	46.0	68	GB 31, PIT 25
XLIV	2010	CBS	45.0	68	NO 31, IND 17
XLIII	2009	NBC	42.0	64	PIT 27, ARZ 23
XLII	2008	FOX	43.2	65	NYG 17, NE 14
XLI	2007	CBS	42.6	64	IND 29, CHI 17
XL	2006	ABC	41.6	62	PIT 21, SEA 10
XXXIX	2005	FOX	41.1	62	NE 24, PHI 21
XXXVIII	2004	CBS	41.3	63	NE 32, CAR 29
XXXVII	2003	ABC	40.7	61	TB 48, OAK 21
XXXVI	2002	FOX	40.4	61	NE 20, STL 17
XXXV	2001	CBS	40.4	61	BAL 34, NYG 7
XXXIV	2000	ABC	43.2	62	STL 23, TEN 16
XXXIII	1999	FOX	40.2	61	DEN 34, ATL 19
XXXII	1998	NBC	44.5	67	DEN 31, GB 24
XXXI	1997	FOX	43.3	65	GB 35, NE 21
XXX	1996	NBC	46.1	72	DAL 27, PIT 17
XXIX	1995	ABC	41.3	63	SF 49, SD 26
XXVIII	1994	NBC	45.4	66	DAL 30, BUF 13
XXVII	1993	NBC	45.1	66	DAL 52, BUF 17
XXVI	1992	CBS	40.3	61	WAS 37, BUF 24
XXV	1991	ABC	41.8	63	NYG 20, BUF 19
XXIV	1990	CBS	39.0	63	SF 55, DEN 10

SB	Year	N	R	s	Result			
XXIII	1989	NBC	43.5	68	SF 20, CIN 16			
XXII	1988	ABC	41.9	62	WAS 42, DEN 10			
XXI	1987	CBS	45.8	66	NYG 39, DEN 20			
XX	1986	NBC	48.3	70	CHI 46, NE 10			
XIX	1985	ABC	46.4	63	SF 38, MIA 16			
XVIII	1984	CBS	46.4	71	LARai 38, WAS 9			
XVII	1983	NBC	48.6	69	WAS 27, MIA 17			
XVI	1982	CBS	49.1	73	SF 26, CIN 21			
XV	1981	NBC	44.4	63	OAK 27, PHI 10			
XIV	1980	CBS	46.3	67	PIT 31, LARam 19			
XIII	1979	NBC	47.1	74	PIT 35, DAL 31			
XII	1978	CBS	47.2	67	DAL 27, DEN 10			
ΧI	1977	NBC	44.4	73	OAK 32, MIN 14			
Χ	1976	CBS	42.3	78	PIT 21, DAL 17			
IX	1975	NBC	42.4	72	PIT 16, MIN 6			
VIII	1974	CBS	41.6	73	MIA 24, MIN 7			
VII	1973	NBC	42.7	72	MIA 14, WAS 7			
VI	1972	CBS	44.2	74	DAL 24, MIA 3			
٧	1971	NBC	39.9	75	BAL 16, DAL 13			
IV	1970	CBS	39.4	69	KC 23, MIN 7			
Ш	1969	NBC	36.0	71	NYJ 16, BAL 7			
II	1968	CBS	36.8	68	GB 33, OAK 14			
*	1967	NBC	18.5	36	GB 35, KC 10			
*	1967	CBS	22.6	43				
	*Super Rowl I was broadcast on both NRC and CRS							

# CHICAGO BEARS ALL-TIME ROSTER

This is a list of players who have been on the Chicago Bears active roster for at least one NFL game from 1920 through 1994. Beginning in 1995, the list includes players who were on the 53-man roster but may not have appeared in one game.

- \* indicates deceased players
- \*\* indicates no known jersey number

* *	
Abbey, Joe* (North Texas State), E26	1948-49
Abdullah, Rabih (Lehigh), RB27	7 2002-03
Abraham, Clifton (Florida State), CB48	1996
Adamle, Mike (Northwestern), RB20	1975-76
Adams, Anthony (Penn State), DT95	2007-11
Adams, Gaines* (Clemson), DE99	2009
Adams, John* (Los Angeles State), B39	1959-62
Adams, Kyle (Purdue), TE86	2011-13
Adams, Scott (Georgia), T72	1995
Addison, Mario (Troy), DE96	2011
Adickes, John (Baylor), C54	1987-88
Adkins, Roy* (Millikin & Bethany), G22	1920-21
Afalava, Al (Oregon State), S24	2009
Age, Louis (SW Louisiana), T79	1992
Aguiar, Louie (Utah State), P10	2000
Akin, Len* (Baylor), G3	1 1942
Albrecht, Ted (California), T64	1977-81
Allen, Armando (Notre Dame), RB25	2011-12
Allen, Duane (Santa Ana), E85	1966-67
Allen, Eddie* (Penn), FB	1947
Allen, Egypt (TCU), DB47	7 1987
Allen, James (Oklahoma), RB20	1998-2001
Allen, Tremayne (Florida), TE49	1997-98
Allman, Robert* (Michigan State), E28	1936
Allred, John (USC), TE84	1997-2000
Althoff, Jim (Winona State), DT70	1987
Amsler, Marty (Evansville), DE8	1 1967-69
Anderson, Art (Idaho), T79	1961-62
Anderson, Brad (Arizona), WR86	1984-85
Anderson, Bryan (Pittsburgh), G68	3 2004
Anderson, Ed* (Notre Dame), E18	1923
Anderson, Henry (Northwestern), G16	1931
Anderson, Hunk* (Notre Dame), G 18, 24	1922-27
Anderson, James (Virginia Tech), LB50	2013
Anderson, Joe (Texas Southern), WR19	2012-13
Anderson, Ken* (Arkansas), DT70	1999
Anderson, Marcus (Tulane), WR 88	1981
Anderson, Mark (Alabama), DE97	7 2006-10
Anderson, Neal (Florida), RB35	1986-93
Anderson, Ralph* (Los Ang. St.), E 39, 80	1958
Anderson, William (Compton JC), HB46	1953-54
Andrews, Tom (Louisville), C60	1984-85
Antoine, Lionel (Southern Illinois), T79	1972-77
Apolskis, Charles* (DePaul), E26, 38	1938-39
Archuleta, Adam (Arizona State), S20	2007

Ardizzone, Tony (Northwestern), C63	1979
Armstrong, Trace (Florida), DE93	1989-94
Arnett, Jon (USC), HB21	1964-66
Aromashodu, Devin (Auburn), WR19	2008-10
Arp, John (Lincoln), T67	1987
Artoe, Lee* (California), T1, 35	1940-43
Ashburn, Clifford* (Nebraska), T3	1930
Asher, Bob (Vanderbilt), T74	1972-75
Ashmore, M. Roger* (Gonzaga), T38	1927
Asiata, Johan (UNLV), G62	2010
Aspatore, Edward* (Marquette), T37	1934
Atkins, Doug (Tennessee), E81	1955-66
Atkins, Kelvin (Illinois), LB51	1983
Austin, Ray (Tennessee), S36	1998-99
Austin, Reggie (Wake Forest), CB24, 39	2001-02
Autrey, Billy (Stephen F. Austin), C53	1953
Autry, Darnell (Northwestern), RB21	1997
Auzenne, Troy (California), T70	1992-95
Avellini, Bob (Maryland), QB7	1975-84
Aveni, John* (Indiana), E89	1959-60
Ayanbadejo, Brendon (UCLA), LB94	2005-07
Azumah, Jerry (New Hampshire), CB23	1999-2005

# В

Babartsky, Al* (Fordham), T46	1943-45
Babinecz, John (Villanova), LB52	1975
Badaczewski, John* (Western Reserve), G68	1953
Bailey, Johnny* (Texas A&I), WR22	1990-91
Baisi, Al* (West Virginia), G26	1940-42
Baker, Myron (Louisiana Tech), LB91	1993-95
Baldwin, Ervin (Michigan St.), DE99	2008
Banks, Fred (Liberty), WR81	1993
Barber, Kurt (USC), DE97	1997
Barber, Marion (Minnesota), RB24	2011
Barker, Richard* (Iowa State), G**	1921
Barnard, Brooks (Maryland), P16	2003
Barnes, Erich (Purdue), HB/DB24	1958-60
Barnes, Gary (Clemson), E86	1964
Barnes, Joe (Texas Tech), QB23	1974
Barnes, Lew (Oregon), WR81	1986
Barnes, Marlon (Colorado), RB32	2000
Barnett, Steve (Oregon), T73	1963
Barnhardt, Tom (North Carolina), P17	1987
Bartholomew, Brent (Ohio State), P12	2000
Barton, Kirk, (Ohio State), T69	2008
Barwegan, Richard* (Purdue), G26, 61	1950-52
Basanez, Brett (Northwestern), QB14	2009
Baschnagel, Brian (Ohio State), WR84	1976-84
Bass, David (Missouri Western St.), DE91	2013
Bass, Robert (Miami-FL), LB52	1995
Bassi, Dick* (Santa Clara), G35	1938-39
Bates, D'Wayne (Northwestern), WR87	1999-2001
Battles, Bill* (Brown), E**	1939

# ALL-TIME ROSTER

Bauman, Alf* (Northwestern), T41	1948-50	Boso, Cap (Illinois), TE86	1987-91
Bausch, Frank* (Kansas), C24	1937-40	Bostic, Jonathan (Florida), LB57	2013
Baxter, Fred (Auburn), TE84	2001-02	Bowers, Sam (Fordham), TE84	1987
Baynham, Craig (Georgia Tech), RB46	1970	Bowman, Zackary (Nebraska), CB35, 38	2008-13
Becker, Dave (Iowa), S49	1980	Bownes, Fabien (W. Illinois), WR82, 88	1995-98
Becker, Doug (Notre Dame), LB51	1978	Brackett, ML (Auburn), T63	1956-57
Becker, Kurt (Michigan), G79	1982-88; 90	Bradley, Chuck (Oregon), TE81	1977
Becker, Wayland* (Marquette), E21	1934	Bradley, Ed* (Wake Forest), G38, 67	1950; 52
Beekman, Josh (Boston College), G67	2007-09	Bradley, Mark (Oklahoma), WR16	2005-08
Bell, Bob (Missouri), LB97	1987	Bradley, Steve (Indiana), QB12	1987
Bell, Kahlil (UCLA), RB32	2009-12	Braidwood, Charles* (Chattanooga), E16	1932
Bell, Kay* (Washington State), T26	1937	Bramhall, Art* (DePaul), HB**	1931
Bell, Ricky (NC State), CB30, 32	1997-98	Brandon, Cory (Oklahoma), T76	2012
Bell, Todd* (Ohio State), S25	1981-84;86	Bratkowski, Edmund "Zeke" (Ga.), QB12	1954;57-60;72
Belton, Keith (Syracuse), FB44	2004	Bray, Ray* (Western Michigan), G82	1939-42;46-51
Benjamin, Ryan (South Florida), LS63	2001	Brewer, Chris (Arizona), RB32	1987
Bennett, Ben (Duke), QB14	1987	Briggs, Greg (Texas Southern), LB54	1996
Bennett, Earl (Vanderbilt), WR85, 80	2008-13	Briggs, Lance (Arizona), LB55	2003-13
Bennett, Edgar (Florida State), RB32	1998-99	Brien, Doug (California), K10	2005
Bennett, Martellus (Texas A&M), TE83	2013	Brink, Larry (Northern Illinois), E80	1954
Benson, Cedric (Texas), RB32	2005-07	Britton, Earl* (Illinois), FB80	1925
Benton, Jim* (Arkansas), E12	1943	Britton, Eben (Arizona), G/T62	2013
Berger, Mitch (Colorado), P17	1995	Brockermeyer, Blake (Texas), T78	1999-2001
Bergerson, Gilbert* (Oregon State), G23	1932-33	Brockman, Edward (Oklahoma), B**	1930
Berlin, Eddie (Northern Iowa), WR86	2005	Brooks, Anthony (E. Texas St.), WR10	1993
Berrian, Bernard (Fresno State), WR80	2004-07	Brooks, Macey (James Madison), WR83	1999-2000
Berry, Connie, M.* (NC State), E23	1942-46	Brown, Alex (Florida), DE96	2002-09
Berry, Royce (Houston), DE82	1976	Brown, Charlie (Syracuse), DB22	1966-67
Best, Art (Kent State), RB25	1977-78	Brown, Ed* (San Francisco), QB/P15	1954-61
Bettis, Tom (Purdue), LB65	1963	Brown, James (Troy), T/G78	2012-13
Bettridge, John* (Ohio State), HB9	1937	Brown, Kevin (W. Texas State), P11	1987
Bingham, Don* (Sul Ross), HB46	1956	Brown, Mike (Nebraska), S30	2000-08
Bishop, Bill* (North Texas), T73	1952-60	Brown, Ruben (Pittsburgh), G74	2004-07
Bishop, Don* (Los Angeles City), E45	1959	Brown, William (Illinois), FB38	1961
Bivins, Charles* (Morris Brown), HB49	1960-66	Bruer, Bob (Mankato State), TE	1976
Bjork, Del* (Oregon), T82	1937-38	Brumbaugh, Carl* (Florida), QB8	1930-37
Blackburn, JA, T**	1923	Brupbacher, Ross (Texas A&M), LB31	1970-73
Blacklock, Hugh* (Michigan State), T21	1920-25	Bryan, Johnny* (Chicago), HB4, 8, 9	1922-25
Blackman, Lennon* (Tulsa), HB11, 19	1930	Bryant, Waymond (Tennessee St.), LB50	1974-77
Blackwell, Kelly (TCU), TE91	1992	Buckler, William "Bill"* (Alabama), G5, 15, 16	1926-31
Blair, Paul (Oklahoma State), T68	1986-87	Buenning, Dan (Wisconsin), G72	2008
Blake, Jeff (East Carolina), QB11	2005	Buffone, Doug (Louisville), LB55	1966-79
Blanda, George* (Kentucky), QB/K16, 22	1949-58	Buford, Maury (Texas Tech), P8	1985-86;89-91
Blaylock, Anthony (Winston-Salem), CB47	1993	Buivid, Ray* (Marquette), QB/HB9	1937-38
Boden, Lynn (South Dakota State), G60	1979	Bukich, Rudy (USC), QB10, 14	1958-59;62-68
Boggs, Taylor (Humboldt State), G/C60	2013	Bull, Ronnie (Baylor), B29	1962-70
Boland, George* (Purdue), FB5, 19	1921-24	Bullocks, Josh (Nebraska), S36	2009-10
Bonderant, JB* (DePauw), C**	1922	Burdick, Lloyd* (Illinois), T14	1931-32
Boniol, Chris (Louisiana Tech), K18	1999	Burgeis, Glenn* (Tulsa), T29	1945
Booker, Marty (NW Louisiana), WR86	1999-2003; 08	Burger, Todd (Penn State), G63	1993-97
Boone, Alfonso (Mt. San Ant. JC), DT70	2001-06	Burks, Randy (SE Oklahoma St.), WR83	1976
Boone, JR* (Tulsa), HB55, 57	1948-51	Burman, George (Northwestern), T68	1964
Bortz, Mark (Iowa), G62	1983-94	Burns, Keith (Oklahoma State), LB52	1999
		I	



# CHICAGO BEARS ALL-TIME ROSTER

Burris, Henry (Temple), QB10	2002	Cifers, Ed* (Tennessee), E14	1947-48
Burton, James (Fresno State), CB35	1994-97	Clark, Darryl (Texas), RB37	1987
Burton, Shane (Tennessee), DT94	1999	Clark, Desmond (Wake Forest), TE88	2003-10
Bush, Michael (Louisville), RB29	2012-13	Clark, Gail (Michigan State), LB53	1973
Bushrod, Jermon (Towson), T74	2013	Clark, Greg (Arizona State), LB98	1988
Buss, Arthur* (Michigan State), T10, 11	1934-35	Clark, Herman* (Oregon State), G65, 74	1952-56
Bussey, Young* (LSU), QB37	1940-41	Clark, Jon (Temple), T72	1996-97
Butkus, Dick (Illinois), LB51	1965-73	Clark, Phil (Northwestern), DB39	1970
Butler, Gary (Rice), TE81	1975	Clarke, Harry* (West Virginia), HB4	1940-43
Butler, Kevin (Georgia), K6	1985-95	Clarkson, Stuart* (Texas A&I), G31, 36	1942, 46-50
Butterfield, Mark (Stanford), QB10	1996	Clemons, Craig (Iowa), S43	1972-77
Buzin, Rich (Penn State), T73	1972	Clutts, Tyler (Fresno State), FB44	2011
		Coady, Rich (Memphis State), C/E37, 52	1970-74
C		Cobb, Mike (Michigan State), TE87	1978-81
Cabral, Brian (Colorado), LB54	1981-86	Cobb, Trevor (Rice), RB43	1994
Cadile, James (San Jose State), G72	1962-72	Cody, Ed* (Purdue), FB16	1949-50
Caffey, Lee Roy* (Texas A&M), LB60	1970	Cohen, Landon (Ohio), DT97	2013
Cain, Jeremy (Massachusetts), LB, LS 58, 44	2004-05; 13	Coia, Angelo* (USC), HB46	1960-63
Cain, Joe (Oregon Tech), LB59	1993-96	Cole, Emerson (Toledo), FB31	1952
Caldwell, Mike (Middle Tenn. St.), LB55	2002	Cole, Linzy (TCU), WR25	1970
Calland, Lee (Louisville), CB23	1969	Coleman, Quincy (Jackson State), CB43	1998
Cameron, Jack (Winston-Salem), WR30	1984	Coleman, Travis (Hampton), DB39	2002
Campana, AI* (Youngstown), HB10, 40	1950-53	Coley, James (Clemson), TE89	1990
Campbell, Gary (Colorado), LB59	1977-83	Collier, Ervin (Florida A&M), DT93	1995
Campbell, Jason (Auburn), QB2	2012	Collins, Andre (Penn State), LB52	1998
Campbell, Leon* (Arkansas), FB32	1952-54	Collins, Nate (Virginia), DT93	2012-13
Canady, James* (Texas), HB8	1948-49	Collins, Todd (Michigan), QB10	2010
Carey, Bob* (Michigan State), E85	1958	Colombo, Marc (Boston College), T75	2002-05
Carimi, Gabe (Wisconsin), T72	2011-12	Colvin, Rosevelt (Purdue), LB59	1999-2002
Carl, Harland (Wisconsin), HB41	1956	Concannon, Jack* (Boston College), QB 11	1967-71
Carlson, Jules "Zuck"* (Oregon St.), G20	1929-36	Conkright, Bill* (Oklahoma), C47	1937-38
Caroline, JC (Illinois), DB25	1956-65	Connor, George* (Notre Dame), T/LB71, 81	1948-55
Carrier, Mark (USC), S20	1990-96	Conte, Chris (California), S47	2011-13
Carter, Daryl (Wisconsin), LB59	1997	Conway, Curtis (USC), WR80	1993-99
Carter, Marty (Mid. Tenn. St.), S23	1995-98	Conzelman, Jim* (Washington), QB1, 15	1920
Carter, Tom (Notre Dame), CB25	1997-99	Cook, Daimon (Bethune-Cookman), T76	2001
Carter, Tony (Minnesota), RB30	1994-97	Cook, Marv (Iowa), TE86	1994
Carter, Virgil (BYU), QB9, 11, 15	1968-69; 76-77	Cooke, Ed (Maryland), E80	1958
Casares, Rick* (Florida), FB35	1955-64	Copeland, Ron* (UCLA), WR36	1969
Casey, Tim (Oregon), LB34	1969	Corbett, George* (Millikin), HB5	1932-38
Cash, Kerry (Texas), TE84	1996	Cornish, Frank (Grambling), DT73	1966-70
Castete, Jesse (McNeese State), HB22	1956	Corzine, Lester* (Davis & Elkins), HB**	1938
Catthouse, Sean (California), S36	2013	Costanzo, Blake (Lafayette), LB52	2012-13
Cerqua, Marq (Carson-Newman), LB49	2002	Cotton, Craig (Youngstown), TE80	1973
Chamberlin, Guy* (Nebraska), E13, 23	1920-21	Cousin, Terry (South Carolina), CB21, 24	1997-99
Chambers, Wally (E Kentucky), DT60		Covert, Jim (Pittsburgh), T74	1983-90
Chancey, Robert, FB38		Cowan, Les* (McMurry), T89	1951
Chandler, Chris (Washington), QB12		Cowsette, Delbert (Maryland), DT73	2006
Chapura, Dick (Missouri), DT94	1987-89	Cox, Bryan (W. Illinois), LB52	1996-97
Chesley, Al (Pittsburgh), LB57		Cox, Ron (Fresno State), LB54	1990-95, '97
Chesney, Chester "Chet"* (DePaul), C28	1939-40	Crawford, Fred* (Duke), T14	1934-35
Childs, Clarence (Florida A&M), DB23		Crawford, James* (Illinois), G27	1925
Christian, Bob (Northwestern), FB44	1992-94	Croft, Abe* (SMU), E12	1944-45
		I	

# ALL-TIME ROSTER

Croftcheck, Don (Indiana), G61	1967	Douthitt, Earl (lowa), S43	1975
Cross, Bob* (Stephen F. Austin), T76	1952-53	Dowden, Corey (Tulane), CB20	1997
Culpepper, Brad (Florida), DT76	2000	Draft, Chris (Stanford), LB96	1998
Culver, Alvin* (Notre Dame), T27, 70	1932	Dragos, Scott (Boston College), FB/TE45	2000-01
Cunningham, Harold* (Ohio State), E14	1929	Dreher, Ferd* (Denver), E20	1938
Curchin, Jeff* (Florida State), T70	1970-71	Dressen, Charley*, QB5	1920
Currie, Airese (Clemson), WR17	2006	Drews, Ted* (Princeton), E20, 80	1928
Cutler, Jay (Vanderbilt), QB6	2009-13	Dreyer, Wally* (Wisconsin), HB3, 8	1949
		Driscoll, Paddy* (Northwestern), HB1, 20	1920; 26-29
D		Drulis, Chuck* (Temple), G14, 21	1942, 45-50
Daffer, Terrell "Ted"* (Tennessee), E64	1954	Drury, Lyle* (St. Louis), E23	1930-31
Damore, John* (Northwestern), C50	1957-58	Drzewiecki, Ron (Marquette), HB21	1955; 57
Daniell, Jim* (Ohio State), T99	1945	Duarte, George (N Arizona), CB30	1987
Daniels, Dick (Pacific-Oregon), S23	1969-70	Duerson, Dave* (Notre Dame), S22	1983-89
Daniels, Phillip (Georgia), DE93	2000-03	Dugger, Jack* (Ohio State), E12	1949
Davis, Art* (Alabama State), T70, 78	1953-54	Dulaney, Mike (North Carolina), RB38	1997
Davis, Chauncey (Florida State), DE94	2011	Dunlap, Bob* (Oklahoma), QB30	1935
Davis, Fred* (Alabama), T24	1946-51	Dunsmore, Pat (Drake), TE91	1983-84
Davis, Harper (Miss. St.), HB19	1950	Duvic, John (Northwestern), K10	1987
Davis, Jason (Illinois), FB43	2008	Dvoracek, Dusty (Oklahoma), DT98	2007-08
Davis, John (Emporia State), TE82	2001-02	Dyko, Chris (Washington St.), T68	1989
Davis, John (Missouri), DB47	1970		
Davis, Kellen (Michigan State), TE87	2008-12	E	
Davis, Rashied (San Jose St.), CB/WR 21, 81	2005-10	Earl, Robin (Washington), RB/TE39, 81	1977-82
Davis, Rob (Shippensburg - PA), DT/LS91	1996	Ecker, Ed* (John Carroll), T22	1947
Davis, Roger (Syracuse), G60	1960-63	Edinger, Paul (Michigan State), K2	2000-04
Davis, Russell (North Carolina), DE95	1999	Edwards, Brian (East Tenn. St.), RB38	2000
Davis, Wendell (LSU), WR82	1988-93	Edwards, Cid (Tennessee State), RB37	1975
Dean, Fred (Texas Southern), G63	1977	Edwards, Marc (Notre Dame), FB49	2005
DeCicco, Dom (Pittsburgh), LB57, 58	2011-12	Edwards, Steve (Central Florida), T79	2002-05
DeCorrevont, Bill* (Northwestern), HB36	1948-49	Eilers, Pat (Notre Dame), S25, 37	1995
DeLong, Steve* (Tennessee), DE87	1972	Eldridge, Brody (Oklahoma), TE88	2012
Deloplaine, Jack (Salem), RB33	1979	Elliott, Jamin (Delaware), WR87	2002
Dempsey, Frank* (Florida), G40, 62	1950-53	Ellis, Allan* (UCLA), CB48	73-77;79-80
Denney, Austin* (Tennessee), E84	1967-69	Elnes, Leland* (Bradley), QB10, 11	1929
Denson, Autry (Notre Dame), RB25	2001	Ely, Harold* (Iowa), G11	1932
Dent, Richard (Tennessee St.), DE95	1983-93; 95	Ely, Larry (Iowa), LB54	1975
Devlin, Chris (Penn State), LB50	1978	Enderle, Nathan (Idaho), QB10	2011
Dewveall, Willard* (SMU), E88	1959-60	Engebretsen, Paul* (Northwestern), G21	1932
Digris, Bernie* (Holy Cross), T37	1943	Englund, Harry*, E15	1920-23
Dimancheff, Boris "Babe"* (Purdue), HB 41	1952	Engram, Bobby (Penn State), WR	1996-2000
Ditka, Mike (Pittsburgh), TE89	1961-66	Enis, Curtis (Penn State), RB39, 44	1998-2000
Dodd, Al* (NW Louisiana), DB23	1967	Epps, Tory* (Memphis State), DT65	1993-94
Doehring, John "Bull"*, FB11, 27	1932-37	Erickson, Craig (Miami-Fla.), QB19	1999
Doerger, Jerry (Wisconsin), T72	1982	Erickson, Harold* (Wash. & Jeff.), HB26	1925
Dogins, Kevin (Texas A&M-K'ville), C73	2001-02	Evans, Earl* (Harvard), T19, 44	1926-29
Donchez, Tom (Penn State), RB36	1975	Evans, Fred* (Notre Dame), HB11	1948
Dooley, Jim* (Miami-FL), E43	52-54;56-57;59-62	Evans, Vince (USC), QB8	1977-83
Dorsey, Quinn (Oregon), DE90	2004	Everett, Tyler (Ohio State), S22	2006
Dottley, John (Mississippi), FB34	1951-53	Evey, Dick* (Tennessee), T79	1964-69
Douglas, Merrill (Utah), FB36	1958-60		
B   B     (W   ) 6B   10	1000 75		

1969-75

1986-94

Douglass, Bobby (Kansas), QB......10

Douglass, Maurice (Kentucky), DB......36, 37



# CHICAGO BEARS ALL-TIME ROSTER

F	
Fada, Rob (Pittsburgh), G92	1983-84
Fain, Richard (Florida), CB24	1992
Falkenberg, Herb* (Trinity), FB30	1952
Famiglietti, Gary* (Boston U.), FB2	1938-45
Fanning, Stan* (Idaho), T65	1960-62
Farmer, George (UCLA), WR43	1970-75
Farrington, John* (Prairie View), E84	1960-63
Farris, Tom* (Wisconsin), QB36	1946-47
Faulkerson, Mike (North Carolina), FB38	1995-96
Feathers, Beattie* (Tennessee), HB48	1934-37
Febel, Fritz* (Purdue), G28	1935
Federovich, John* (Davis & Elkins), T34	1941-42
Feichtinger, Andy*, E11	1920-2
Fencik, Gary (Yale), S45	1976-87
Fenimore, Bob* (Oklahoma A&M), HB55	1947
Ferguson, JB, T**	1932
Ferguson, Jim (South Carolina), C/LB58	1969
Fetz, Gus*, FB10	1923
Fiammetta, Tony (Syracuse), FB43	2013
Figner, George "Bunny" (Colorado), HB21	1953
Finzer, Dave (DePauw), P15	1984
Fisher, Bob (SMU), TE85	1980-8
Fisher, Jeff (USC), CB24	1981-84
Fitzgerald, Greg (Iowa), DT96	1987
Flaherty, Pat* (Princeton), E15	1923
Flanagan, Dick* (Ohio State), G9	1948-49
Flanagan, Latham* (Carnegie Tech), E19	
Flanigan, Jim (Notre Dame), DT68, 99	
Fleckenstein, Bill* (Iowa), G15	
Floyd, Bobby Jack (TCU), FB30	
Flutie, Doug (Boston College), QB2	
Fontenot, Al (Baylor), DE96	
Fontenot, Jerry (Texas A&M), G67	
Forbes, Marlon (Penn State), S46	
Ford, Carl (Toledo), WR19	
Ford, Charlie (Houston), CB32	
Ford, Michael (LSU), RB32	
Fordham, Jim* (Georgia), FB3	
Forrest, Tom* (Cincinnati), G62	
Forsey, Brock (Boise State), RB44	
Forte, Aldo* (Montana State), G23	
Forté, Matt (Tulane), RB22	
Fortmann, Dan* (Colgate), G21	
Fortunato, Joe (Mississippi State), LB31	
Francis, Sam* (Nebraska), FB38	
Franklin, Jerry (Arkansas), LB59	
Franklin, Jerry (Arkansas), Eb Franklin, Paul* (Franklin), E9	
Frazier, Leslie (Alcorn State), CB21	
Frazier, Leslie (Alcorn State), CB71  Frederick, Andy (New Mexico), T71	
Frey, Isaiah (Nevada), CB31	
Friedman, Lennie (Duke), G62	
Frump, Milton* (Ohio Wesleyan), G17	1930

Fuller, Steve (Clemson), QB4	1984-86
Furrer, Will (Virginia Tech), QB2	1992
, , , , , , , , , , , , , , , , , , ,	
G	
Gage, Justin (Missouri), WR87, 12	2003-06
Gagnon, Dave (Ferris State), RB21	1974
Gaines, Michael (Central Florida), TE85	2009
Gaines, Wentford (Cincinnati), CB36	1978-80
Galimore, Willie* (Florida A&M), HB28	1957-63
Gallagher, Dave (Michigan), DE76	1974
Gallarneau, Hugh* (Stanford), HB8	1941-42;45-47
Gandy, Mike (Notre Dame), G69	2002-04
Garay, Antonio (Boston College), DT90	2006-07
Gardner, Gilbert (Purdue), LB59	2008
Gardocki, Chris (Clemson), P/K17	1991-94
Garrett, Carl (New Mexico H'lands), RB26	1973-74
Garrett, T.* (Oklahoma A&M), C13	1947-48
Garrett, WD* (Mississippi State), T44	1950
Garvey, Art "Hec"* (Notre Dame), E6	1922-23
Garvey, Ed* (Notre Dame), HB28	1925
Garza, Roberto (Texas A&M-K'ville), G63	2005-13
Gattis, Josh (Wake Forest), S43	2007
Gault, Willie (Tennessee), WR83	1983-87
Gayle, Shaun (Ohio State), S23	1984-94
Gedney, Chris (Syracuse), TE84	1993-96
Gentry, Curtis (Maryland Eastern Shore), DB 46	1966-68
Gentry, Dennis (Baylor), WR29	1982-92
George, Bill* (Wake Forest), G/LB61, 72	1952-65
George, Jeff (Illinois), QB11	2004
Gepford, Sid* (Millikin & Bethany), B6	1920
Gersbach, Carl (West Chester St.), LB59	1975
Geyer, Bill* (Colgate), HB7, 11	1942-43, 46
Gibron, Abe* (Purdue), G65	1958-59
Gibson, Aaron (Wisconsin), G/T78	2003-04
Gibson, Thadeus (Ohio State), DE93	2011
Gilbert, Jarron (San Jose State), DT90	2009
Gilbert, Kline* (Mississippi), T62	1953-57
Gilliam, John (South Carolina St.), WR82	1977
Gilmore, John (Penn State), TE85	2002-07
Glasgow, Brian (N Illinois), TE82, 98	1987
Glenn, Bill* (E Illinois), QB8	1944
Glueck, Larry (Villanova), B43	1963-65
Goebel, Paul* (Michigan), E44	1925
Goodnight, Owen* (Hardin-Simmons), QB 27	1946
Gordon, Dick (Michigan State), WR45	1965-71
Gordon, Lou* (Illinois), T19	1938
Gorgal, Ken (Purdue), HB14	1955-56
Gould, Robbie (Penn State), K9	2005-13
Gowins, Brian (Northwestern), K11	1999
Grabowski, Jim (Illinois), RB33	1971
Graham, Conrad (Tennessee), DB37	1973
Graham, Corey (New Hampshire), CB21	2007-11
Graham, Jeff (Ohio State), WR81	1994-95

1987	Harris, Frank (NC State), RB36	1974	Grandberry, Ken (Wash. St.), RB47
1994-97	Harris, Raymont (Ohio State), RB29	1929-31	Grange, Garland "Gardie"* (Illinois), E25
1974-75	Harris, Richard* (Grambling), DE84	1925; 29-34	Grange, Harold "Red"* (Illinois), HB/DB77
1995-2000	Harris, Sean (Arizona), LB55	2010	Grant, Charles (Georgia), DE94
2004-10	Harris, Tommie (Oklahoma), DT91	2002	Grant, Ernest (ArkPine Bluff), DT72
1996-2001	Harris, Walt (Mississippi State), CB27	2013	Grant, Larry (Ohio State), LB95
1993	Harris, Willie (Mississippi State), WR86	1996-98	Grasmanis, Paul (Notre Dame), DT93
1971-74	Harrison, Jim (Missouri), RB35	2002-04	Gray, Bobby (Louisiana Tech), SS25
2008-10	Harrison, Marcus (Arkansas), DT94, 99	1997	Gray, Chris (Auburn), G62
1978-79	Hart, Tommy (Morris Brown), DE53	1962-73	Green, Bobby Joe* (Florida), P88
1975-86	Hartenstine, Mike (Penn State), DE73	1989-92	Green, Mark (Notre Dame), RB31
1947	Hartman, Fred* (Rice), T35	2000-05	Green, Mike (Northwestern St.), S43
1982-83	Hartnett, Perry (SMU), G71	1993-96	Green, Robert (William & Mary), RB22
2000	Hartsell, Mark (Boston College), QB11	2013	Greene, Khaseem (Rutgers), LB59
1974	Haselrig, Clint (Michigan), WR81	1924	Greenwood, Glen* (Iowa), HB**
2007	Hass, Mike (Oregon State), WR83	2006-07	Griese, Brian (Michigan), QB14
1953	Hatley, John* (Sul Ross), G65	1975	Grim, Bob (Oregon State), WR27
1995	Hawkins, Garland (Syracuse), DE74	2003-08	Grossman, Rex (Florida), QB8
2012	Hayden, Kelvin (Illinois), CB24	1935-36	Grosvenor, George* (Colorado), HB8
2012	Hayes, Geno (Florida State), LB58	1944-45	Grygo, Al* (South Carolina), HB32
2003-05	Haynes, Michael (Penn State), DE97	1943-44	Gudauskas, Pete* (Murray State), G17
1968-69	Hazelton, Major (Florida A&M), DB49	1947-55	Gulyanics, George* (Ellisville JC), HB/P39
1922-27	Healey, Ed* (Dartmouth), T16	1970-75	Gunn, Jimmy (USC), LB30
1958-59	Healy, Don (Maryland), G60	1970	Gunner, Harry (Oregon State), DE78
1929	Hearden, Tom* (Notre Dame), QB80	2012	Gurode, Andre (Colorado), C/G64
1994-98	Heck, Andy (Notre Dame), T64	2012	survae, Artare (odiorado), o/d
1939	Heileman, Charles* (Iowa State), E**		H
1987	Heimuli, Lakei (BYU), RB38	1928	Haddon, Aldous* (Wash. & Jeff.), B28
1953-56	Helwig, John* (Notre Dame), G80	1979-81	Haines, Kris (Notre Dame), WR83
1942	Hempel, Bill* (Carroll), T19	1920-29	Halas, George* (Illinois), E7
1981-82	Henderson, Reuben (San Diego St.), CB20	1969-73	Hale, Dave (Ottawa), DE75
2011	Henry, Ricky (Nebraska), G64	1998	Hall, Lemanski (Alabama), LB53
1953	Hensley, Dick (Kentucky), E82	1998-99	Hallock, Ty (Michigan State), FB49, 94
1998	Hernandez, Adam (Yale), G78	1956	Haluska, Jim (Wisconsin), HB11
1997-2001	Herndon, Jimmy (Houston), T74	2008	Hamilton, Marcus (Virginia), CB24
1978-82	Herron, Bruce (New Mexico), LB51	1941	Hamity, Lewis* (Chicago), HB3
2006-13	Hester, Devin (Miami-FL), CB/KR/PR/WR23	1971	Hamlin, Gene (Western Michigan), C50
1970	Hester, Jim* (North Dakota), TE86	1937	Hammond, Henry* (Southwestern), E15
1932-36	Hewitt, Bill* (Michigan), E56	1979-90	Hampton, Dan (Arkansas), DE99
1993	Heyward, Craig* (Pittsburgh), FB45	2008-11	Hanie, Caleb (Colorado State), QB12
1931	Hibbs, Jesse* (USC), T54	1922	Hanke, Carl* (Minnesota), G5
1996-97	Hicks, Michael (S. Carolina St.), RB44	1922-26	Hanny, Frank* (Indiana), E19
1976-80		1950-59	
	Hicks, Tom (Illinois), LB54  High, Lennie*, HB24		Hansen, Wayne* (Texas Western), C14, 51
1920		1987-93 1971	Harbaugh, Jim (Michigan), QB4, 14
1997	Hiles, Van (Kentucky), S		Hardy, Cliff (Michigan State), CB17 Hardy, John (California), DB
1981-91		1991	Hardy, John (California), DB
2003 1954-61	Hill, Charles (Maryland), DT74	1921	•
	Hill, Harlon* (North Alabama), E87	1997	Harmon, Ronnie (Iowa), RB22
1973-74	Hill, Ike (Catawba), WR17	1989	Harper, LaSalle (Arkansas), LB54
1999	Hills, Keno (Southwestern La.), G/T68	75-78; 80-82	Harper, Roland (Louisiana Tech), RB35
2003-10	Hillenmeyer, Hunter (Vanderbilt), LB92		Harris, Al (Arizona State), DE90 Harris, Chris (Louisiana-Monroe), S46
1998	Hilliard, Randy (NW Louisiana), CB47	2005-06; 10-11	Harris, Chris (Louisiana-Monroe), S46



# CHICAGO BEARS ALL-TIME ROSTER

1993	Ivlow, John (Colorado State), RB46	1974	Hoban, Mike (Michigan), G67
2010-11	Iwuh, Brian (Colorado), LB52	1927	Hobscheid, Fred* (Chicago), G**
		1974	Hodgins, Norm (LSU), S34
	J	1952-56	Hoffman, Jack* (Xavier), E82
1961	Jackson, Bobby* (Alabama), HB20	1971	Hoffman, John (Hawaii), DE79
1995-96	Jackson, Jack (Florida), WR88	1949-56	Hoffman, John* (Arkansas), E29, 89
1996	Jackson, John (USC), WR82	1994	Hoge, Merril (Idaho State), RB33
1975-83	Jackson, Noah (Tampa), G65	1987	Hohensee, Mike (Minnesota), QB8
1967-74	Jackson, Randy (Florida), T65	1980	Hoke, Jonathan (Ball State), CB47
1986-90	Jackson, Vestee (Washington), CB24	1999-2003	Holdman, Warrick (Texas A&M), LB53
1996-99	Jaeger, Jeff (Washington), K1	1970-73	Holloway, Glen* (N Texas State), G61, 62
1954-55	Jagade, Chick* (Indiana), FB30	2005	Holly, Daven (Cincinnati), CB26
1967	James, Dan* (Ohio State), T74	1968-73	Holman, Willie* (South Carolina St.), DE 85
1983	Janata, John (Illinois), T72	1929-30	Holmer, Walter* (Northwestern), FB9
1972-74	Janet, Ernie (Washington), G64	1999	Holmes, Jaret (Auburn), K10
1987	January, Mike (Texas), LB94	1947-48	Holovak, Mike* (Boston College), FB15
1946-47	Jarmoluk, Mike* (Temple), T25	2008	Holt, Terrence (NC State), S32
1955	Jecha, Ralph (Northwestern), G69	1941-45	Hoptowit, Al* (Washington State), T26
2012-13	Jeffery, Alshon (South Carolina), WR17	1998	Horan, Mike (Long Beach State), P2
1987	Jeffries, Eric (Texas), CB24, 31	2011	Horn, Levi (Montana), T79
1963-64	Jencks, Robert* (Miami, OH), E80	1972-73	Horton, Larry (Iowa), DT64
2004	Jenkins, Corey (South Carolina), LB53	2001-03	Howard, Bobbie (Notre Dame), LB52
1991-97	Jennings, Keith (Clemson), TE85	1996	Howard, Dana (Illinois), LB95
2010-13	Jennings, Tim (Georgia), CB26	1958-59	Howley, Charles (West Virginia), C54
1931	Jensvold, Leo* (Iowa), QB10	1973-76	Hrivnak, Gary (Purdue), DT72
1971-73	Jeter, Bob (Iowa), CB29	1972	Huarte, John (Notre Dame), QB7
1956-57	Jeter, Perry (California Poly Tech), RB21	1996	Huerta, Carlos (Miami-FL), K8
1958	Jewett, Bob (Michigan State), E86	1999	Hudson, Chris (Colorado), S47
1976-82	Jiggetts, Dan (Harvard), T62	1973-76	Huff, Gary (Florida State), QB19
2007	Jimoh, Ade (Utah State), CB35	1921	Huffine, Ken* (Purdue), FB5
2004-06	Joe, Leon (Maryland), LB53	1955	Hugasian, Harry (Stanford), HB48
1931-32	Joesting, Herb* (Minnesota), FB33	1940-41	Hughes, Billy* (Texas), C24
1938	Johnson, Albert* (Kentucky), FB3	1997	Hughes, Tyrone (Nebraska), PR/KR33
1995	Johnson, Anthony (Notre Dame), RB25	1968-70	Hull, Mike (USC), FB33
1946-47	Johnson, Bill* (SMU), G33	1974	Hultz, Don (Southern Miss.), DT67
1987	Johnson, Brent (TennChattonooga), C/G53	1984-86	Humphries, Stefan (Michigan), G75
2004-05	Johnson, Bryan (Boise State), FB47	1950-52	Hunsinger, Chuck (Florida), HB46
1997	Johnson, Clyde (Kansas State), DB35	1945	Hunt, Jackie* (Marshall), HB25
1977	Johnson, Greg (Florida State), DT78	1997-99	Huntington, Greg (Penn State), G67
2010	Johnson, Herman (LSU), G67	2011	Hurd, Sam (Northern Illinois), WR81
1957-59	Johnson, Jack (Miami-FL), B49	1924	Hurst, William* (Oregon), G**
1963-68	Johnson, John (Indiana), T76	1983-84	Hutchison, Anthony (Texas Tech), RB31
1993-95	Johnson, Keshon (Arizona), CB25, 37	2004	Hutchinson, Chad (Stanford), QB9
1920	Johnson, Leo* (Millikin), HB8	1982	Huther, Bruce (New Hampshire), LB57
2001-02	Johnson, Leon (North Carolina), RB32	1989	Hyche, Steve (Livingston), LB58
1924	Johnson, Oscar*, (Vermont), FB1, 10	1970	Hyland, Bob (Boston College), C50
1959	Johnson, Pete (VMI), B20		_
2003	Johnson, Robert (Auburn), TE82		<u> </u>
2004-06	Johnson, Tank (Washington), DT99	2004-12	Idonije, Israel (Manitoba), DE71
2003-06	Johnson, Todd (Florida), S32, 35	2009	Iglesias, Juaquin (Oklahoma), WR17
1988-89	Johnson, Troy (Oklahoma), LB92	1920-21	Ingwerson, Burt* (Illinois), G10
1987	Johnson, Will (NE Louisiana), LB89, 93	1943	Ippolito, Anthony* (Purdue), G82
1307			

Jones, Bob (San Diego State), E43	1967	Knox, Johnny (Abilene Christian), WR/KR13	2009-12
Jones, Dante (Oklahoma), LB53	1988-94	Knox, Ron* (UCLA), QB18	1957
Jones, Daryl (Miami-FL), WR82	2004	Koehler, Robert* (Northwestern), FB3	1920-21
Jones, Edgar* (Pittsburgh), HB27, 37	1945	Kolman, Ed* (Temple), T29	1940-44
Jones, Greg (Colorado), LB55	2001	Komar, Max (Idaho), WR83	2011
Jones, Jeremy (Wayne State), S46	2012	Konovsky, Bob* (Wisconsin), G58	1960
Jones, Jermaine (Northwestern St.), CB26	1999	Kopcha, Joe* (Chattanooga), G29	1929-35
Jones, Jerry* (Notre Dame), G12	1920-21	Kortas, Kenneth (Louisville), T70	1969
Jones, Jimmy (Wisconsin), E80	1965-67	Kosins, Gary (Dayton), RB33	1972-74
Jones, Kevin (Virginia Tech), RB27	2008-09	Kozlowski, Glen (BYU), WR88	1987-92
Jones, Stan* (Maryland), T78	1954-65	Kramer, Erik (NC State), QB12	1994-98
Jones, Thomas (Virginia), RB20	2004-06	Kreamcheck, John* (Wm. & Mary), T58	1953-55
Joyce, Eric (Tennesse State), DB38	2002	Kreitling, Rich (Illinois), E82	1964
Jordan, Donald (Houston), RB49	1984	Krenk, Mitch (Nebraska), TE89	1984
Joseph, Dwayne (Syracuse), CB32	1995-96	Krenzel, Craig (Ohio State), QB16	2004
Juenger, Dave (Ohio U.), WR38	1973	Kreutz, Olin (Washington), C57	1998-2010
June, Cato (Michigan), LB59	2009	Krieg, Dave (Milton College -WI), QB17	1996
Jurkovic, Mirko* (Notre Dame), G64	1992	Kriewald, Doug (West Texas State), G60	1967-68
		Krumm, Todd (Michigan State), S44	1988
K		Kuechenberg, Rudy (Indiana), LB59	1967-69
Karr, William* (West Virginia), E22	1933-38	Kunz, Lee (Nebraska), LB57	1979-81
Karras, Ted (Indiana), G67	1960-64	Kurek, Ralph (Wisconsin), FB32	1965-70
Karwales, Jack* (Michigan), E33	1946-47	Kurek, Kaipii (Wisconsiii), I B	1303-70
Kashama, Alain (Michigan), DE94	2004	L	
Kassel, Chuck* (Illinois), E24	1927	Lacina, Corbin (Augustana), G63	2003
		_	2003
Kavanaugh, Ken* (LSU), E	40-41; 45-50	Lacy, Bo (Arkansas), G69  LaFavor, Tron (Florida), DT73	
	1931-36		2003
Keane, Jim* (lowa State), E20	1946-51	LaFleur, Joe* (Marquette), FB2	1922-24
Keefe, Jerry* (Notre Dame), G**	1920	LaForest, W*., FB**	1920
Kelly, Elmo* (Wichita), E76	1944	Lahar, Harold* (Oklahoma), G12	1941;1945
Kelly, Jim (Tennessee State), TE	1974	Lamb, Walter* (Oklahoma), E12	1946
Kendricks, Jim* (Texas A&M), T	1924	Landry, Greg (Massachusetts), QB11	1984
Kennedy, Jimmy (Penn State), DT72	2007	Lanum, R. "Jake"* (III & Millikin), QB1	1920-24
Kennison, Eddie (LSU), WR82	2000	LaRocque, Joey (Oregon State), LB90	2008
Keriasotis, Nick* (St. Ambrose), G19	1942-44	Larson, Fred* (Notre Dame), C14, 17	1922
Keyes, Marcus (North Alabama), DT73	1996-97	Lashar, Tim (Oklahoma), K16	1987
Keys, Tyrone (Mississippi St.), DE98	1983-85	Lasker, Greg (Arkansas), S31	1988
Kiesling, Walter* (St. Thomas), G25	1934	Latta, Greg* (Morgan State), TE88	1975-80
Kilcullen, Bob (Texas Tech), T74	1957-65	Lawler, Allen* (Texas), HB33	1948
Kilgore, Jon (Auburn), P80	1968	Lawson, Roger (W. Michigan), RB36	1972-73
Kindt, Don* (Wisconsin), HB6, 81	1947-55	Layne, Bobby* (Texas), QB22	1948
Kindt, Don Jr. (Wis-LaCrosse), TE81	1987	Leahy, Bernie* (Notre Dame), HB6	1932
King, Ralph* (Chicago), T2	1925	Leclerc, Roger (Trinity), K/LB54, 83	1960-66
Kinney, Steve (Utah State), T63	1973-74	Le Bel, Harper (Colorado State), LS88	1997
Kirk, Ken* (Mississippi), C53	1960	Lee, Buddy (LSU), QB14	1971
Kissell, Adolph* (Boston College), FB 18	1942	Lee, Herman* (Florida A&M), T70	1958-66
Kittner, Kurt (Illinois), QB15	2005	Lee, Shawn* (North Alabama), DE76	1998
Klawitter, Dick* (S. Dakota State), C54	1956-57	Leeuwenburg, Jay (Colorado), G58	1992-95
Klein, Richard* (Iowa), T79	1958-59	Leeuwenburg, Rich (Stanford), T57	1965
Knapczyk, Ken (Northern Iowa), WR88	1987	Leggett, Earl* (LSU), T71	1957-65
Knight, Bryan (Pittsburgh), LB90	2002-03	Lemon, Clifford* (Centre), T9	1926
Knop, Oscar* (Illinois), FB11	1923-28	Leonard, James* (Colgate), T**	1924
Knox, Bill (Purdue), DB31	1974-76	Lesane, James* (Virginia), HB49	1952-53



Lewis, Darren (Texas A&M), RB33	1991-93	Margarita, Bob* (Brown), HB44	1944-46
Lewis, Nate (Oregon Tech), WR82	1994-95	Margerum, Ken (Stanford), WR82, 89	81-83;85-86
Lewis, Scotty (Baylor), DT79	1995	Marshall, Alfonoso (Miami-FL), CB22	2004
Lick, Dennis (Wisconsin), T70	1976-81	Marshall, Anthony (LSU), DB36	1994-97
Lincoln, Jeremy (Tennessee), CB39	1992-95	Marshall, Brandon (Central Florida) 15	2012-13
Line, Bill (SMU), DT67	1972	Marshall, Wilber (Florida), LB58	1984-87
Lintzenich, Joseph* (St. Louis), FB7	1930-31	Marten, James (Boston College), T72	2009
Lipscomb, Paul* (Tennessee), T74	1954	Martin, Bill (Georgia Tech), E22, 85	1964-65
Lisch, Rusty (Notre Dame), QB12	1984	Martin, Billy* (Minnesota), HB22	1962-64
Littleton, Jody (Baylor), LS63	2002	Martin, Chris (Northwestern), CB25	1996
Livers, Virgil (W. Kentucky), CB24	1975-79	Martin, Dave (Notre Dame), LB53	1969
Livingston, Andy (Phoenix JC), B48	1964-65	Martin, Derrick (Wyoming), CB39	2013
Livingston, Howie* (Fullerton JC), DB48	1953	Martin, Frank* (Alabama), HB33	1941
Lloyd, Brandon (Illinois), WR80	2008	Martinovich, Phil* (Coll. of Pacific), G 19, 66	1940
Logan, James (Indiana), G20, 37	1942-43	Maslowski, Matt (San Diego U.), WR 46, 82	1972
Long, Harvey* (Detroit), T27	1929	Mass, Wayne (Clemson), OT74	1968-70
Long, Joe (Wayne State), T76	2013	Massey, Chris (Marshall), LS45	2011
Long, Kyle (Oregon), G75	2013	Masters, Bob* (Baylor), FB37	1943-44
Long, Johnny* (Colgate), QB33	1944-45	Masterson, Bernie* (Nebraska), QB33	1934-40
Lott, Andre (Tennessee), DB26	2006	Masterson, Forest (Iowa), C15	1945
Louis, Lance (San Diego State), G60	2009-12	Mastrogany, Gus* (Iowa), E29	1931
Lowe, Lloyd (North Texas State), HB28	1953-54	Matheson, Jack* (W. Michigan), E	1947
Lowery, Michael (Mississippi), LB53	1996-97	Mattes, Ron (Virginia), T75	1991
Luckman, Sid* (Columbia), QB/P42	1939-50	Matthews, Shane (Florida), QB9	1993-96; 99-01
Lujack, Johnny (Notre Dame), QB32	1948-51	Mattson, Riley (Oregon), T75	1965
Lundy, Dennis (Northwestern), RB43	1995	Matuza, Al* (Georgetown), C15	1941-44
Lusby, Vaughn (Arkansas), CB29	1980	Maumalanga, Chris (Kansas), DT72	1997
Lyle, Garry (G. Washington), CB44	1968-74	Maxey, Marcus (Miami-FL), CB27	2006
Lyman, Dustin (Wake Forest), TE89	2000-04	May, Chester*, G19	1920
Lyman, Roy "Link"* (Neb.), T2, 11, 12, 14, 7726	6-28;30-31;33-34	May, Walter O. "Red"*, G19	1920
Lynch, Lorenzo (Cal StSac.), DB43	1987-89	Mayes, Alonzo (Oklahoma State), TE85	1998-2000
Lyon, George* (Kansas State), T17	1929	Mayes, Rufus* (Ohio State), T71	1969
		Maynard, Brad (Ball State), P4	2001-10
М		Maznicki, Frank* (Boston College), HB4	1942-43
MacLeod, Robert* (Dartmouth), HB5	1939-40	McAfee, George* (Duke), HB	1940-41;45-50
Macon, Ed (College of Pacific), HB25	1952-53	McBride, Trumaine (Mississippi), CB26	2007-09
MacWherter, Kile* (Bethany), FB14	1920	McClellin, Shea (Boise State), DE99	2012-13
Magnani, Dante* (St. Mary's), HB3, 4, 8	1943; 46; 49	McClendon, Willie (Georgia), RB37	1979-82
Maillard, Ralph* (Creighton), T23	1929	McClover, Darrell (Miami-FL), LB58, 98	2006-09
Malone, Charles* (Texas A&M), E25	1933	McColl, Bill (Stanford), E83	1952-59
Manders, Jack* (Minnesota), HB10	1933-40	McCown, Josh (Sam Houston St.), 0B 15, 12	2011-13
Maneri, Steve (Temple), TE87	2013	McCray, Bruce (W Illinois), CB31	1987
Maness, James (TCU), WR81	1985	McDonald, Lester* (Nebraska), E76	1937-39
Mangum, John (Alabama), S26	1990-98	McDonald, Rico (Pittsburgh), LB54	1998-99
Maniaci, Joe* (Fordham), RB11	1938-41	McElroy, Ray (Eastern Illinois), S47	2000
Mannelly, Patrick (Duke), T/LS65	1998-2013	McElwain, Bill* (Northwestern), HB29	1925
Manning, Danieal (Abilene Christian), S/KR38	2006-10	McEnulty, Doug* (Wichita), FB29	1943-44
Manning, Pete (Wake Forest), E86	1960-61	McGee, Richmond (Texas), P	2009
Manning, Jr., Ricky (UCLA), CB24	2006-07	McGee, Tony (Bishop College), DE71	1971-73
Manske, Edgar "Eggs"* (Northwestern), E. 7, 17	1937-40	McGowan, Brandon (Maine), S36	2005-08
Manumaleuna, Brandon (Arizona), TE86	2010	McGuire, Gene (Notre Dame), C60	1993
Marconi, Joe* (West Virginia), FB34	1962-66	McInerney, Sean (Frostburg State), DT68	1987
Mars Olivate (Ourselves) K	2012	McKenzie Keith (Poll Ctate) DT	2002

2012

McKenzie, Keith (Ball State), DT.....95

2002

Mare, Olindo (Syracuse), K ......10

McKie, Jason (Temple), FB37	2003-09
McKinnely, Phil (UCLA), T67	1982
McKinney, Bill (West Texas), LB54	1972
McKinnon, Dennis (Florida State), WR85	83-85:87-89
McLean, Ray "Scooter"* (St. Anselm), HB/K57	1940-47
McMahon, Jim (BYU), OB9	1982-88
McManis, Sherrick (Northwestern), CB27	2012-13
McMichael, Steve (Texas), DT76	1981-93
McMillen, Jim* (Illinois), G22	1924-29
McMillon, Todd (N. Arizona), CB26	2000-04
McMullen, Daniel* (Nebraska), G21	1930-31
McMurtry, Greg (Michigan), WR88	1994
McNown, Cade (UCLA), QB8	1999-2000
McPherson, Forrest* (Nebraska), G25	1935
McQuarters, R.W. (Oklahoma St.), CB21	2000-04
McRae, Bennie* (Michigan), DB26	1962-70
McRae, Franklin (Tenn. State), DT58	1967
Meadows, Ed* (Duke), E76, 86	1954-56
Mellekas, John (Arizona), T76	1956-61
Melton, Henry (Texas), DE	2010-13
Meriweather, Brandon (Miami), S31	2010-13
Merkel, Monte* (Kansas), G	1942-43
Merrill, Mark (Minnesota), LB50	1979
Merrill, Than (Yale), S22	2001
Merritt, Ahmad (Wisconsin), WR	2001-03
Metcalf, Terrence (Mississippi), T/G60	2002-08
Meyers, Denny* (Iowa), T33	1931
	1976-79
Meyers, Jerry* (N Illinois), DL74	
Michaels, Edward* (Villanova), G	1936 1940-41
Mihal, Joe* (Purdue), T	
Milburn, Glyn (Stanford), RB/KR24	1998-2001
Miller, Charles "Ookie"* (Purdue), C76	1932-37
Miller, Fred (Baylor), T69	2005-08
Miller, Jim (Michigan State), QB15	1998-2002
Miller, Jordan (Southern), DT96	2011
Miller, Milford* (Chadron), T26, 76	1932
Mills, Jordan (Louisiana Tech), T67	2013
Milner, Bill* (Duke), G	1947-49
Milton, Eldridge (Clemson), LB57	1987
Mines, Fontel (Virginia), TE89	2007
Miniefield, Kevin (Arizona State), CB24	1993-96
Minini, Frank (San Jose State), HB44	1947-49
Minter, Barry (Tulsa), LB92	1993-2000
Minter, Zach (Montana State), DT96	2013
Mintun, John F. "Jake"*, C20	1920-21
Mirer, Rick (Notre Dame), QB	1997
Mitchell, Charley* (Tulsa), HB37	1945
Mitchell, Qasim (No. Car. A&T), T72	2003-05
Mohardt, John* (Notre Dame), HB26	1925
Molesworth, Keith* (Monmouth), HB4	1931-37
Montgomery, Randy (Weber State), CB27	1974
Montgomery, Ross (TCU), FB22	1969-70
Mooney, Jim* (Georgetown), E18	1935

Mooney, Tip* (Abilene Christian), HB4	1944-46
Moore, Albert* (Northwestern), QB8	1932
Moore, Damon (Ohio State), SS37	2002
Moore, D.J. (Vanderbilt), CB30	2009-12
Moore, Jerry (Arkansas), S18	1971-72
Moore, Joe (Missouri), RB49	1971-72
Moore, Joshua (Kansas State), CB31	2010
Moore, McNeil (Sam Houston), HB29	1954-56
Moore, Rocco (Western Michigan), G71	1980
Moorehead, Emery (Colorado), TE43, 87	1981-88
Moreno, Moses (Colorado State), QB4	1998
Morgan, Anthony (Tennessee), WR 81	1991-93
Morgan, Mike (Wisconsin), RB29	1978
Morris, Byron "Bam" (Texas Tech), RB33	1998
Morris, Francis* (Boston U.), HB11	1942
Morris, Johnny (Santa Barbara), FL47	1958-67
Morris, Jon (Holy Cross), C63	1978
Morris, Larry* (Georgia Tech), LB33	1959-65
Morris, Ray (UTEP), LB92	1987
Morris, Ron (SMU), WR84	1987-92
Morrison, Fred "Curley" (Ohio State), FB/P 15	1950-53
Morrissey, Jim (Michigan State), LB51	1985-93
Morton, John* (Missouri), HB36	1945
Moser, Robert* (Pacific), C55	1951-53
Mosley, Anthony (Fresno State), RB46	1987
Mosley, Henry* (Morris Brown), HB 49, 90	1955
Mucha, Charles (Washington), G**	1935
Mucha, Rudy* (Washington), G16	1945-46
Muckensturm, Jerry (Arkansas St.), LB58 1	976-80; 82-83
Mudd, Howard (Hillsdale), G68	1969-70
Muhammad, Muhsin (Michigan St.), WR87	2005-07
Mullen, Verne* (Illinois), E15, 21	1923-25
Mullins, Don R. (Houston), HB40	1961-62
Mullins, Noah* (Kentucky), HB10	1946-49
Mundee, Fred* (Notre Dame), C20, 36	1943-45
Murray, Richard* (Marquette), T18	1924
Murry, Don* (Wisconsin), T	1924-31
Musso, George* (Millikin), G16	1933-44
Musso, Johnny (Alabama), RB22	1975-77
Muster, Brad (Stanford), FB25	1988-92
Myslinski, Tom (Tennessee), OL69	1993-94
N	

### N

Nag	urski, Bronko* (Minnesota), FB/T3, 16	1930-37; 43
Nea	cy, Clement* (Colgate), E80	1927
Nea	I, Dan (Kentucky), C52	1975-83
Nea	I, Ed* (LSU), G58	1951
Nec	k, Tommy (LSU), HB48	1962
Nee	ly, Bobby (Virginia), TE87	1996
Neg	us, Fred* (Wisconsin), C18	1950
Nei	dert, John (Louisville), LB63	1970
Nels	son, Everett* (Illinois), T17	1929
Nes	bitt, Dick* (Drake), HB2	1930-33

Newkirk, Robert (Michigan St.), DT62	2000-01	Parrish, James (Temple), T79	1996
Newsome, Billy (Grambling), DE87	1977	Parrish, Tony (Washington), S37	1998-2001
Newton, Bob (Nebraska), G78	1971-75	Parsons, Bob (Penn State), P/TE86	1972-83
Nickla, Ed (Maryland), G72	1959	Patterson, Billy* (Baylor), QB57	1939
Nielsen, Hans (Michigan State), K6	1981	Paul, Markus (Syracuse), S36	1989-92
Nix, Kent (TCU), QB16	1970-71	Pauley, Frank Don* (Wash. & Jeff.), T 14	1930
Nolan, Troy (Arizona State), S43	2012	Payne, Kevin (LaMonroe), S44	2007-09
Nolting, Ray* (Cincinnati), HB25, 33	1936-43	Payton, Sean (E Illinois), QB17	1987
Norberg, Hank* (Stanford), E16	1948	Payton, Walter* (Jackson State), RB34	1975-87
Nordquist, Mark (Pacific), G/C63	1975-76	Pearce, W. "Pard"* (Penn), QB4	1920-22
Nori, Reino* (DeKalb), HB4	1938	Pearson, Madison* (Kansas), C26	1929-34
Norman, Dick (Stanford), QB12	1961	Pederson, Jim* (Augsburg), HB17	1932
Norman, Tim (Illinois), G67	1983	Peiffer, Dan (SE Missouri State), C53	1975-77
Norris, Jon (American Intl.), DE98	1987	Penn, Chris (Tulsa), WR86	1997-98
Norvell, Jay (Iowa), LB91	1987	Peppers, Julius (North Carolina), DE90	2010-13
Novoselsky, Brent (Penn), TE98	1988	Percival, Mac (Texas Tech), K83	1967-73
Nowaskey, Bob* (G Washington), E20	1940-42	Perez, Peter* (Illinois), G19	1945
		Perina, Bob* (Princeton), HB33	1949-50
0		Perini, Pete* (Ohio State), FB39	1954-55
O'Bradovich, Ed (Illinois), DE87	1962-71	Perkins, Don* (Plattesville), FB19	1945-46
O'Connell, JF* (Penn State), C**	1924	Perrin, Lonnie (Illinois), RB25	1979
O'Connell, Tom* (Illinois), QB10	1953	Perry, Todd (Kentucky), G75	1993-2000
O'Neill, Pat (Syracuse), P8	1995	Perry, William "Refrigerator" (Clemson), DT72	1985-93
O'Quinn, John* (Wake Forest), E37	1950-51	Peter, Christian (Nebraska), DT97	2002
O'Rourke, Charles* (Boston College), QB48	1942	Peterson, Adrian (Ga. Southern), RB29	2002-09
Oakley, Anthony (Western Kentucky), G68	2006-07	Peterson, Anthony (Notre Dame), LB57	1997
Obee, Terry (Oregon), WR83	1993-94	Petitbon, Richie (Tulane), S17	1959-68
Odom, Joe, (Purdue), LB59	2003-05	Petty, John* (Purdue), FB10	1942
Oech, Verne* (Minnesota), G23	1936	Petty, Ross* (Illinois), G17	1920
Oelerich, John* (St. Ambrose), HB7	1938	Phillips, Loyd (Arkansas), DE86	1967-69
Ogden, Ray (Alabama), TE38	1969-71	Phillips, Reggie (SMU), CB21, 48	1985-87
Ogunleye, Adewale (Indiana), DE93	2004-09	Phipps, Mike (Purdue), QB15	1977-81
Okoye, Amobi (Louisville), DT91	2011-12	Piccolo, Brian* (Wake Forest), RB41	1966-69
Oliver, Jack (Memphis State), T71	1987	Pickens, Bob (Nebraska), T70	1967-68
Olsen, Greg (Miami-FL), TE82	2007-10	Pickering, Clay (Maine), WR86	1986
Omiyale, Frank (Tennessee Tech), G/T68	2009-11	Pierson, Shurron (South Florida), DE98	2004
Ortego, Keith (McNeese St.), WR89, 96	1985-87	Pifferini, Bob (UCLA), LB58	1972-75
Orton, Kyle (Purdue), QB18	2005-07	Pilgrim, Evan (BYU), G65	1995-97
Osborne, Jim (Southern), DT68	1972-84	Pinder, Cyril (Illinois), RB22	1971-72
Oshinowo, Babatunde (Stanford), DT70	2007	Pippens, Jerrell (Nebraska), S36	2004
Osmanski, Bill* (Holy Cross), FB9	39-43;46-47	Plank, Doug (Ohio State), S46	1975-82
Osmanski, Joe* (Holy Cross), FB18	1946-49	Plasman, Dick* (Vanderbilt), E14	1937-41; 44
Overhauser, Chad (UCLA), T69	1998	Podlesh, Adam (Maryland), P8	2011-13
Owens, John (Notre Dame), TE82	2004	Podmajersky, Paul* (Illinois), G31	1944
Ozougwu, Cheta (Rice), DE95	2012-13	Polisky, John* (Notre Dame), G16, 27	1929
_		Polite, Lousaka (Pittsburgh), FB39	2007
Р		Polk, Octus (Stephen F. Austin), G69	1995-96
Pace, Orlando (Ohio State), T76	2009	Pollock, Bill* (Penn. Military Acdy.), HB2	1935-36
Paea, Stephen (Oregon State), DT92	2011-13	Pool, Hampton* (Stanford), E76	1940-43
Pagac, Fred (Ohio State), TE82	1974	Potter, Kevin (Missouri), S20	1983-84
Page, Alan (Notre Dame), DT82	1978-81	Powell, Carl (Louisville), DT72	2001
Palmer, Dan (Air Force), T73	1999	Preston, Pat* (Wake Forest), G53	1946-49
Palmer Tordan (Teyas-FI Paso) OR 2	2013	President Andre (Angelo St.) TF 87	1995

2013

President, Andre (Angelo St.), TE.....87

1995

Palmer, Jordan (Texas-El Paso), QB......2

Price, Terry (Texas A&M), DT65	1990	Rodenhauser, Mark (Illinois St.), C 51, 52	1987-88
Pride, Dan (Jackson State), LB57	1968-69	Roder, Mirro, K15	1973-74
Primus, Greg (Colorado State), WR87	1994-95	Rodriguez, Evan (Temple), FB48	2012
Pritchett, Stanley (South Carolina), FB36	2001-03	Roehlk, Jon (Iowa), G64	1987
Proctor, Rex* (Rice), HB47	1953	Roehnelt, William* (Bradley), G69	1958-59
Proehl, Ricky (Wake Forest), WR87	1997	Rogers, Mel (Florida A&M), LB51	1977
Pruitt, Mickey (Colorado), LB46, 52	1988-90	Roggeman, Tom (Purdue), G67	1956-57
Purnell, James* (Wisconsin), LB53	1964-68	Romanik, Steve* (Villanova), QB12	1950-53
Pyle, Mike (Yale), C50	1961-69	Romney, Milton* (Chicago), QB10	1925-29
_		Ronzani, Gene* (Marquette), QB6	33-38;44-45
Q		Roper, John (Texas A&M), LB55	1989-92
Quigley, Ryan (Boston College), P1	2012	Rosario, Dante (Oregon), TE88	2013
Quinn, Jonathan (Middle Tenn. St.), QB12	2004	Rosequist, Ted* (Ohio State), T23, 47	1934-36
_		Rothschild, Doug (Wheaton), LB54	1987
R		Rouse, James (Arkansas), RB30	1990-91
Rabold, Mike* (Indiana), G64	1964-66	Roveto, John (SW Louisiana), K4, 9	1981-82
Rachal, Chilo (USC), G62	2012	Rowden, Larry (Houston), LB53	1971
Rains, Dan (Cincinnati), LB53	1982-85	Rowell, Eugene (Dubuque), DT65	1987
Rakestraw, Larry (Georgia), QB12	1964-67	Rowland, Brad (McMurry), HB86	1951
Ramsey, Frank* (Oregon State), G13	1945	Rowland, Justin (TCU), HB20	1960
Rather, Bo (Michigan), WR80	1974-78	Rubens, Larry (Montana State), C 52, 53	1986
Ratliff, Jeremiah (Auburn), DT96	2013	Runnels, J.D. (Oklahoma), FB48	2006
Reader, Russ* (Michigan State), HB11	1947	Rupp, Nelson* (Dennison), QB**	1921
Reed, Nick (Oregon), DE94	2011	Russell, Reginald (Northwestern), E24	1928
Reese, Lloyd* (Tennessee), FB22	1946	Ryan, John* (Detroit), T12	1929
Reese, Marcus (UCLA), LB52	2004	Ryan, Rocky* (Illinois), E45	1958
Reeves, Carl (NC State), DE68	1996-98	Ryan, Tim (USC), DT96, 99	1990-93
Reid, Gabe (BYU), TE48	2003, 05-06	Rydalch, Ron (Utah), DT76	1975-80
Reilly, Mike (Iowa), LB62	1964-68	Rydzewski, Frank* (Notre Dame), C**	1923
Rentie, Caesar (Oklahoma), T71	1988	Rykovich, Julie* (Illinois), HB11	1949-51
Rentner, Ernest* (Northwestern), HB 7, 23	1936-37	_	
Reppond, Mike (Arkansas), WR81	1973	S	
Reynolds, Tom (San Diego State), WR87	1973	Sacrinty, Nick* (Wake Forest), QB4	1947
Rice, Andy (Texas Southern), DT70	1972-73	Salaam, Rashaan (Colorado), RB31	1995-97
Richards, Golden (Hawaii), WR83	1978-79	Saldi, Jay (South Carolina), TE81	1983-84
Richards, Ray* (Nebraska), T44	1933-36	Samuel, Khari (Massachusetts), LB91	1999-2001
Richardson, Mike (Arizona State), CB27	1983-88	Sanders, Glenell (Louisiana Tech), LB64	1990
Richman, Harry* (Illinois), G16	1929	Sanders, Thomas (Texas A&M), RB20, 31	1985-89
Rideau, Brandon (Kansas), WR84	2007-08	Sanderson, Reggie (Stanford), RB39	1973
Riley, Karon (Minnesota), DE95	2001	Sanderson, Scott (Washington St.), G74	2003
Riley, Pat (Miami-FL), DT78, 95	1995	Sanford, Sulecio (Middle Tenn. St.), WR82	1999
Riley, Phillip (Florida State), WR15	1996	Sanzenbacher, Dane (Ohio State), WR18	2011-12
Rivera, Ron (California), LB59	1984-92	Sauerbrun, Todd (West Virginia), P16	1995-99
Rivera, Steve (California), WR83	1977	Sauter, Cory (Minnesota), QB17	2002
Rivers, Garland (Michigan), DB32	1987	Savoldi, Joe* (Notre Dame), FB54	1930
Rives, Don (Texas Tech), LB57	1973-78	Sayers, Gale (Kansas), HB40	1965-71
Roach, Nick (Northwestern), LB53	2007-12	Schiechl, John* (Santa Clara), C41, 66	1945-46
Roberts, Tom* (DePaul), G82	1943-44	Schmidt, Terry (Ball State), S44	1976-84
Roberts, Willie (Houston), CB24	1973	Schreiber, Larry (Tenn. Tech), RB36	1976
Robertson, Bernard (Tulane), T74	2001-02	Schroeder, Gene (Virginia), E	51-52;54-57
Robertson, Tracy (Baylor), DE72	2013	Schubert, Steve (Massachusetts), WR85	1975-79
Robinson, Bryan (Fresno State), DL98	1998-2003	Schuette, Paul* (Wisconsin), G22	1930-32
Robinson, Marcus (S. Carolina), WR88	1997-2002	Schultz, Bill (USC), G67	1997



Schwantz, Jim (Purdue), LB59, 65	1992, 1998	Smith, Ray Gene* (Midwestern), HB20	1954-57
Schweda, Brian (Kansas), DE60	1966	Smith, Ron* (Wisconsin), S	1965; 70-72
Schweidler, Dick* (St. Louis), HB31	1938-39;46	Smith, Russell* (Illinois), T16	1921-23
Scott, Ian (Florida), DT95	2003-06	Smith, Sean (Grambling State), DT97	1987-88
Scott, Jonathan (Texas), T79	2012-13	Smith, Thomas (North Carolina), CB25	2000
Scott, James (Trinity Valley CC), WR89	1975-80; 82-83	Smith, Vernice (Florida A&M), G69	1993
Scott, Ralph* (Wisconsin), T17	1921-25	Smith, Vinson (East Carolina), LB55	1993-96
Seals, George (Missouri), G67	1965-71	Snow, Percy (Michigan State), LB96	1993
Seibering, Gerald* (Drake), FB30	1932	Snyder, Bob* (Ohio U.), QB13, 17	1939-41;43
Senn, Bill* (Knox), HB6	1926-31	Sorey, Revie (Illinois), G69	1975-81; 83
Serini, Washington* (Kentucky), G23	1948-51	Spaeth, Matt (Minnesota), TE89	2011-12
Setzer, Bobby (Boise State), DE76	2002	Spears, Marcus (NW Louisiana), T76, 79	1994-96
Sevy, Jeff (California), T/DE75	1975-78	Spellman, Alonzo (Ohio State), DL90	1992-97
Seward, Len (E. Illinois), LS52	1987	Spencer, Chris (Mississippi), C/G67	2011-12
Seymour, Jim* (Notre Dame), WR84	1970-72	Spero, Kenny (Morehead State), C**	1942
Shaffer, Kevin (Tulsa), T78	2009-10	Spivey, Mike (Colorado), CB47	1977-79
Shank, JL*, HB18	1920	Sprinkle, Ed (Hardin-Simmons), E7	1944-55
Shanklin, Ron* (N Texas State), WR25	1975-76	St. Clair, John (Virginia), T78	2005-08
Shannon, John (Kentucky), DT75	1988-89	Stachowicz, Ray (Michigan State), P19	1983
Shaw, Glenn (Kentucky), HB29	1960	Stahlman, Dick* (DePaul), T19	1933
Shaw, Tim (Penn State), LB58	2009	Staley, Bill (Utah State), DT76	1970-72
Shearer, Brad (Texas), DT72	1978-80	Stamper, John (South Carolina), DE95	2002
Shellog, Alec* (Notre Dame), T	1939	Standlee, Norm* (Stanford), FB22	1941
Shelton, Daimon (Sacramento St.), FB31	2001-02	Stargell, Tony (Tennessee State), CB45	1997
Sherman, Saul* "Solly" (Chicago), QB22	1939-40	Stautberg, Gerald* (Cincinnati), G68	1951
Shipkey, Jerry* (UCLA), FB23, 33	1953	Steinbach, Larry* (St. Thomas), G28	1930-31
Shivers, Jason (Arizona State), S27	2004	Steinkemper, Bill* (Notre Dame), T 35, 36	1942-43
Shoemake, Hub* (Illinois), G**	1920-21	Steltz, Craig (LSU), S20	2008-13
Shy, Don* (San Diego State), RB24	1970-72	Stenn, Paul* (Villanova), G35	
Siegal, John (Columbia), E	1939-43	Stenstrom, Steve (Stanford), QB	1995-98
Sigillo, Dom* (Xavier), T	1943-44	Sternaman, Edward* (Illinois), HB2	1920-30
Sigmund, Arthur W.*, G**	1923	Sternaman, Joe* (Illinois), QB/K4	
Simmons, Clyde (W. Carolina), DE96	1999-2000	Steuber, Bob* (Missouri), HB28, 37	1943
Simmons, David (North Carolina), LB57	1983	Stewart, Kordell (Colorado), QB	2003
Simmons, Jerry (Bethune-Cookman), WR80	1969	Stickel, Walt* (Penn), T45	1946-49
Simpson, Carl (Florida State), DT98	1993-97	Stillwell, Roger* (Stanford), DE/DT71	1975-77
Sinceno, Kaseem (Syracuse), TE85	2000	Stinchcomb, Pete* (Ohio State), QB8	1921-22
Singletary, Mike (Baylor), LB50	1981-92	Stinson, Lemuel (Texas Tech), CB32	
Sisk, John* (Marquette), HB	1932-36	Stoepel, Terry (Tulsa), G89	1967
Sisk, John Jr. (Miami-FL), B	1964	Stolfa, Anton* (Luther), HB	1939
Skibinski, John (Purdue), RB30	1978-81	Stone, Billy* (Bradley), HB	1951-54
Slauson, Matt (Nebraska), G68	2013		1991
	1944-45	Stonebreaker, Michael (Notre Dame), LB58	1987
Smeja, Rudy* (Michigan), E		Stoops, Mike (Iowa), DS44 Strait, Derek (Oklahoma), CB25	
Smith, Allen H.* (Mississippi), E	1947-48		2006
Smith, Andre (Virginia Tech), TE85	2011	Streeter, George (Notre Dame), DB30	1989
Smith, Clarence (Georgia), E**	1942	Strickland, Larry* (North Texas St.), C55	
Smith, DeAngelo (Cincinnati), CB26		Sturtridge, Dick* (DePauw), HB21	1928-29
Smith, Eric (LSU), WR83		Stydahar, Joe* (West Virginia), T13, 18	
Smith, Eugene* (Georgia Tech), G19	1930	Suhey, Matt (Penn State), RB26	1980-89
Smith, Frankie (Baylor), CB29		Sullivan, Frank* (Loyola, NO), C12	
Smith, JD (N Carolina A&T), FB39	1956	Sumner, Charles (Wm & Mary), HB26	
Smith, James (Compton JC), HB36	1961	Sutherland, Vinny (Purdue), WR87	
Smith, Quintin (Kansas), WR17	1990	Sweeney, Jake* (Cincinnati), T13	1944

			-
Swisher, Bob* (Northwestern), HB48	1938-41;45	Tuinei, Van (Arizona), DE90	1999-2000
Szymanski, Frank* (Notre Dame), C44	1949	1949 Tupou, Christian (USC), DT64	
Т		Turenne, Woodny (Louisville), CB47	2009
•	1000	Turnbull, Nick (Fla. Int'l), S27	2006
Tabor, Paul (Oklahoma), C53	1980	Turner, Barry (Ohio State), DE96	2010
Tackwell, Charles "CO", "Cookie"* (Kansas St.), E19	1931-33	Turner, Cecil (California Poly), FL21	1968-73
Tafoya, Joe (Arizona), DE99	2001-03	Turner, Clyde* "Bulldog" (Hardin-Simm.), C/LB66	1940-52
Taft, Merrill* (Wisconsin), FB**	1924	U	
Tait, John (BYU), T76	2004-08		1980
Tate, David (Colorado), S49	1988-92	Ulmer, Mike (Doane), CB43	
Tate, Lars (Georgia), RB33	1990	Unga, Harvey (BYU), RB45	2012
Taylor, Aaron (Nebraska), G62	1998	Urlacher, Brian (New Mexico), LB54	2000-12
Taylor, Brian (Oregon State), RB27	1989	Usher, Lou* (Syracuse), T12	1921, 1923
Taylor, Chester (Toledo), RB29	2010	V	
Taylor, Clifton* (Memphis State), RB22	1974	Vactor, Ted (Nebraska), CB33	1975
Taylor, Cordell (Hampton), CB33	1999		1968-69
Taylor, Henry (South Carolina), DT96	2001	Van Harne, Keith (USC), T82	
Taylor, Joe* (N. Carolina A&T), DB20	1967-74	Van Horne, Keith (USC), T78	1981-93
Taylor, JR "Tarz"* (Ohio State), G14	1921-22	Van Valkenburg, Pete (BYU), RB46	1974
Taylor, Ken (Oregon State), CB31	1985	Vasher, Nathan (Texas), CB31	2004-09
Taylor, Lionel (NM Highlands), E32	1959	Veach, Walter*, HB15	1920
Taylor, Roosevelt (Grambling), DB24	1961-69	Venable, Winston (Boise St.), S49	2011
Teafatiller, Guy (Illinois), DL93	1987	Venturelli, Fred*, T/K55	1948
Terrell, David (Michigan), WR83	2001-04	Vick, Ernie* (Michigan), C23	1927-28
Thayer, Tom (Notre Dame), G57	1985-92	Vick, Richard* (Wash. & Jeff.), QB26	1925
Thierry, John (Alcorn State), DE91, 94	1994-98	Villarrial, Chris (Indiana-PA), C58	1996-2003
Thomas, Anthony (Michigan), RB35	2001-04	Vodicka, Joe* (Lewis Institute), HB48	1943-45
Thomas, Bob (Notre Dame), K16	1975-84	Voss, Walter "Tillie"* (Detroit), E27	1927-28
Thomas, Calvin (Illinois), FB33	1982-87	Vucinich, Milt* (Stanford), G16	1945
Thomas, Earl (Houston), WR82	1971-73	187	
Thomas, J.T. (West Virginia), LB97		W	
Thomas, Mark (NC State), DE95	1997-98	Waddle, Tom (Boston College), WR87	1989-94
Thomas, Stan (Texas), T60	1991-92	Wade, Bobby (Arizona), WR84	2003-05
Thompson, Chris (Nicholls State), CB27	2005	Wade, Charles (Tennessee St.), WR83	1974
Thompson, Russ* (Nebraska), T29	1936-39	Wade, William (Vanderbilt), QB9	1961-66
Thornton, James (Cal StF'ton), TE	1988-92	Waechter, Henry (Nebraska), DE70, 75	1982; 84-86
Thrift, Cliff (E Central Oklahoma), LB52	1985	Wager, Clinton* (St. Mary's), E51	1942-43
Thrower, Willie* (Michigan State), QB14	1953	Wagner, Barry (Alabama A&M), WR86	1992
Tillman, Charles "Peanut" (LaLafayette), CB33	2003-13	Wagner, Bryan (Cal StNorthridge), P15	1987-88
Tillman, Lewis (Jackson St.), RB27	1994-95	Walker, Darwin (Tennessee), DT99	2007
Timpson, Michael (Penn State), WR83	1995-96	Wallace, Alonzo (Maryland), DE94	2000
	2009-10	Wallace, Bob (UTEP), E89	1968-72
Tinoisamoa, Pisa (Hawaii), LB59	2009-10	Wallace, John* (Notre Dame), E29	1928
Toeaina, Matt (Oregon), DT75		Wallace, Stan* (Illinois), HB40	1954-58
Tom, Mel (San Jose State), DE89	1973-75	Walquist, Laurie* (Illinois), QB5	1922-31
Tomczak, Mike (Ohio State), QB18	1985-90	Walsh, Steve (Miami-FL), QB4	1994-95
Torrence, Jack* (LSU), T34	1939-40	Walters, Anthony (Delaware), S37	2011-13
Trafton, George* (Notre Dame), C13	1920-32	Walterscheid, Len (S Utah), S23	1977-82
Trahan, Patrick (Mississippi), LB59	2011-12	Ward, John* (Oklahoma State), C/G78	1976
Traylor, Keith (Central State), DT94	2001-03	Warner, Josh (SUNY-Brockport), C/G67	2003
Trimble, Steve (Maryland), DB40	1987	Washington, Cornelius (Georgia), DE94	2013
Trost, Milt* (Marquette), T27	1935-39	Washington, Fred* (TCU), DT91	1990
Tucker, Bill (Tennessee State), RB34	1971	Washington, Harry (Colorado St.), WR	1979
Tucker, Rex (Texas A&M), G64	1999-2004	Washington, Ted (Louisville), DT92	2001-02
		vrasnington, rea (Louisville), D192	2001-02



Watkins, Bobby (Ohio State), HB45	1955-57
Watts, Rickey (Tulsa), WR80	1979-83
Weatherly, Gerald "Bones"* (Rice), C45, 50, 84	1950, 52-54
Webb, J'Marcus (West Texas A&M), T73	2010-12
Weems, Eric (Bethune-Cookman), WR14	2012-13
Wells, Mike (lowa), DT97	1998-2000
Wesley, Dante (ArkPine Bluff), CB21	2006
Wetnight, Ryan (Stanford), TE89	1993-99
Wetoska, Bob (Notre Dame), T63	1960-69
Wetzel, Damon* (Ohio State), HB**	1935
Wheeler, Ted (W Texas State), G69	1970
Wheeler, Wayne (Alabama), WR85	1974
Whigham, Larry (NE Louisiana), S33	2001-02
Whitaker, Danta (Miss. Valley St.), TE88	1993
White, Dez (Georgia Tech), WR80	2000-03
White, Lawrence (Dana), WR83	1987
White, Roy* (Valparaiso), FB	1925, 1927-29
White, Wilford* (Arizona State), HB33	1951-52
Whitman, SJ (Tulsa), HB22	1953-54
Whitsell, Dave* (Indiana), DB23	1961-66
Whittenton, Jesse* (West Texas), HB46	1958
Wiegmann, Casey (lowa), C/G60	1997-2000
Wightkin, Bill* (Notre Dame), DT53, 72, 86	1950-57
Williams, Bob (Notre Dame), QB9	1951-52; 55
Williams, Brock (Notre Dame), CB22	2003
Williams, Brooks (N Carolina), TE88	1981-82
Williams, Broughton* (Florida), T37	1947
Williams, Chris (New Mexico State), WR82	2013
Williams, Chris (Vanderbilt), T74	2008-12
Williams, Dave (Colorado), RB22	1979-81
Williams, D.J. (Miami, FL), LB58	2013
Williams, Edwin (Maryland), G/C70	2010-12
Williams, Fred * (Arkansas), T75	1952-63
Williams, Jabara (Stephen F. Austin), LB52	2011
Williams, Jamar (Arizona State), LB52	2006-09
Williams, James "Big Cat"(Cheyney St.), T/DT 71	1991-2002
Williams, Jeff (Rhode Island), G74	1982
Williams, Oliver (Illinois), WR93	1983
Williams, Perry (Purdue), RB36	1974
Williams, Roosevelt (Tuskegee), CB20	2002
Williams, Roy (Texas), WR11	2011
Williams, Tyrone (Wyoming), DT96	1997
Williams, Walt (New Mexico St.), CB43	1982-83

Willis, Peter Tom (Florida St.), QB10	1990-93
Wilson, C.J. (NC State), CB25	2013
Wilson, George* (Northwestern), E30	1937-46
Wilson, Marquess (Washington St.), WR 10	2013
Wilson, Nemiah (Grambling), CB21	1975
Wilson, Otis (Louisville), LB55	1980-87
Wilson, Rod (South Carolina), LB59, 58	2006-07; 10
Wilson, Troy (Pittsburg State), DE95	2000
Wise, Ty (Miami-FL), C68	2000
Wisne, Jerry (Notre Dame), T79	1999-2000
Wojciechowski, John (Mich. St.), T73	1987-93
Wolden, Allan (Bemidji State), RB39	1987
Wolfe, Garrett (Northern Illinois), RB25	2007-10
Wooden, Shawn (Notre Dame), S22	2000
Woods, Tony (Oklahoma), DT65	1989
Woolford, Donnell (Clemson), CB21	1989-96
Wootton, Corey (Northwestern), DE98	2010-13
Worley, Tim (Georgia), RB38	1993-94
Worrell, Cameron (Fresno State), S 24, 44	2003-06; 08
Wright, Eric (Stephen F. Austin), WR83	1991-92
Wright, Major (Florida), S27, 21	2010-13
Wright, Steve (Alabama), T73	1971
Wrightman, Tim (UCLA), TE80	1985-86
Wrotto, Mansfield (Georgia Tech), G76	2011
Wuerffel, Danny (Florida), QB17	2001
Wynne, Elmer* (Notre Dame), FB17	1928
γ	
Youmans, Maury (Syracuse), T82	1960-63
Young, Adrian (USC), LB54	1973
Young, Randolph* (Millikin), T16	1920
Youngblood, George (LSU), S37	1969
Yourist, Abe* (Heidelberg College), E12	1923
Z	
Zanders, Emanuel (Jackson State), G79	1981
Zarnas, Gust* (Ohio State), G28	1938
Zawatson, Dave (California), T64	1989
Zeller, Joe* (Indiana), G17	1938
Zizak, Vince* (Villanova), G23	1934
Zorich, Chris (Notre Dame), DT97	1991-97
Zorich, George* (Northwestern), G14	1944-46

### **COLLEGE ACCOLADES**

The following reflects Bears players who earned Rose Bowl MVP or college football's most prestigious honor, the Heisman Trophy. Jay Berwanger was drafted but never played for the Bears.

Bears Rose Bowl MVPs					
Player	Year	School			
George Halas	1919	Great Lakes Navy			
Fred "Curley" Morrison	1950	Ohio State			
Rudy Bukich	1953	USC			
Bob Jeter	1959	lowa			
Jim Grabowski	1964	Illinois			
Vince Evans	1977	USC			
Brian Griese	1998	Michigan			

Bears Heisman Trophy Winners				
Player	Year	School		
Jay Berwanger	1935	Chicago		
Tom Harmon	1940	Michigan		
Johnny Lujack	1947	Notre Dame		
John Huarte	1964	Notre Dame		
Doug Flutie	1984	Boston College		
Rashaan Salaam	1994	Colorado		
Danny Wuerffel	1996	Florida		

Zucco, Vic (Michigan State), HB ......48

1957-60

#### **ILLINOIS HIGH SCHOOL BEARS**



### **ILLINOIS HIGH SCHOOL BEARS**

The following reflects Bears players who have appeared in at least one regular season game and who also played their high school football in the state of Illinois.

Player	Illinois High School
Jim Althoff	. McHenry
Tony Ardizzone	. Saint Joseph (Westchester)
Dick Barwegan	. Fenger (Chicago)
Kurt Becker	. Aurora East
Tom Bettis	. Saint Mel (Chicago)
Fabien Bownes	. Waubonsie Valley (Aurora)
Zeke Bratkowski	. Schlarman (Danville)
Bill Brown	. Mendota
Dick Butkus	. Vocational (Chicago)
Sean Cattouse	. Hubbard (Chicago)
Chet Chesney	. St. Hyacinth and Lane Tech
Rich Coady	. Taft (Chicago)
George Connor	. De La Salle (Chicago)
George Corbett	. Arthur
Bryan Cox	. East Saint Louis
John Damore	. Riverside Brookfield
Bill DeCorrevont	. Austin (Chicago)
Chuck Dreesen	. Assumption (East Saint Louis)
Paddy Driscoll	. Evanston
Steve Edwards	. Mount Carmel (Chicago)
Tom Farris	. Englewood (Chicago)
Gary Fencik	. Barrington
Dave Finzer	. Loyola (Wilmette)
Aldo Forte	. Fenger (Chicago)
Andy Frederick	. Saint Joseph (Westchester)
Hugh Gallarneau	. Morgan Park (Chicago)
Brian Glasgow	. Eisenhower (Blue Island)
Lou Gordon	. Lane Tech (Chicago)
Ken Gorgal	. Saint Bede (Peru)
Jim Grabowski	. Taft (Chicago)
Garland Grange	
Red Grange	
George Halas	. Crane Tech (Chicago)
Kelvin Hayden	
	. Willowbrook (Villa Park)
	. Gordon Tech (Chicago)
John Ivlow	
=	. East Leyden (Franklin Park)
Ralph Jecha	
Luke Johnsos	
Nick Kerasiotis	
Tim Lashar	=
Dennis Lick	. St. Rita (Chicago)

Player	Illinois High School
Rusty Lisch	. Belleville West
Bob Macleod	. Glenbard (Glen Ellyn)
Billy Martin	. Phillips (Chicago)
Ray McElroy	. Proviso West (Hillside)
Sherrick McManis	. Richwoods (Peoria)
Ahmad Merritt	. St. Rita (Chicago)
Jerry Meyers	. Lake View (Chicago)
Jim Mooney	. Loyola (Wilmette)
Jerry Moore	. Belleville
Emery Moorehead	. Evanston
Rudy Mucha	. Fenger (Chicago)
Jerry Muckensturm	. Althoff (Belleville)
George Musso	. Collinsville
Brent Novoselsky	. Niles North (Skokie)
Ed O'Bradovich	. Proviso East (Maywood)
Tommy O'Connell	. South Shore (Chicago)
Joe Odom	. Civic Memorial (Bethalto)
Bob Pickens	. Evanston
Paul Podmajersky	. Lane Tech (Chicago)
Jim Purnell	. Evanston
Mike Pyle	. New Trier (Winnetka)
Mike Rabold	. Fenwick (Oak Park)
Jim Schwantz	. Fremd (Palatine)
Bill Senn	. Macomb
Solly Sherman	. Marshall (Chicago)
Johnny Sisk	. Saint Viator (Kankakee)
John Skibinski	. LaSalle-Peru (LaSalle)
Rudy Smeja	. Lindblom (Chicago)
Bill Steinkemper	. De Paul (Chicago)
Ed Sternaman	. Springfield
Joe Sternaman	. Springfield
Billy Stone	. Lanphier (Springfield)
George Streeter	. Julian (Chicago)
Bob Swisher	. Peoria
Tom Thayer	. Joliet Catholic
Mike Tomczak	. Thornton Fractional N. (Calumet City)
George Trafton	. Oak Park
Joe Vodicka	. Lane Tech (Chicago)
Stan Wallace	. Hillsboro
Laurie Walquist	. Rockford Central; Evanston
Garrett Wolfe	. Holy Cross (River Grove)
George Wilson	. Austin (Chicago)
Connie Zelencik	. Thornton Fractional N. (Calumet City)

Chris Zorich..... Vocational (Chicago)



#### CHICAGO BEARS MILITARY SERVICE HONOR ROLL

#### CHICAGO BEARS MILITARY SERVICE HONOR ROLL

The following reflects Bears players who have served in a branch of the military and served our country in war.

Player Conflict
Artoe, LeeWWII
Baisi, AlWWII
Bray, RayWWII
Brown, EdKorean War
Bussey, YoungWWII
Carey, BobKorean War
Casares, RickKorean War
Cifers, EdWWII
Clark, HarryWWII
Connor, GeorgeWWII
Davis, ArtKorean War
Davis, FredWWII
Evans, FredWWII
Flanagan, DickWWII
Forte, AldoWWII
Fortmann, DanWWII
Fortunato, JoeKorean War
Gallerneau, HughWWII
Goodnight, OwenWWII
Gorgal, KenKorean War
Gulyanics, GeorgeWWII
Halas, GeorgeWWII
Hatley, JohnKorean War
Hoffman, JackKorean War
Holovak, MikeWWII
Hugasian, HarryKorean War

Player Conflict
Hughes, BillyWWII
Hunsinger, CharlieKorean War
Ingwerson, BurtWWII
Ippolito, AnthonyWWII
Jones, EdgarWWII
Kavanaugh, KenWWII
Keane, JimWWII
Kolman, EdWWII
Kopcha, JoeWWII
Kreamcheck, John Korean War
Lesane, Jimmy Korean War
Lowe, Lloyd Korean War
Luckman, SidWWII
Magnani, DanteWWII
Maniaci, JoeWWII
Manske, EdgarWWII
Masterson, BernieWWII
Matuza, AlWWII
Maznicki, FrankWWII
McAfee, GeorgeWWII
Merkel, MonteWWII
Mihal, JoeWWII
Mooney, JimWWII
Morris, FrancisWWII
Mucha, RudyWWII
Mullins, NoahWWII

	Conflict
Nowanskey, Bob	WWII
O'Rourke, Charles	WWII
Osmanski, Bill	WWII
Osmanski, Joe	WWII
Patterson, Billy	WWII
Perina, Bob	Korean War
Perini, Pete	Korean War
Petty, John	WWII
Pifferini, Bob	Vietnam
Plasman, Dick	WWII
Pool, Hampton	WWII
Preston, Pat	WWII
Roberts, Tom	WWII
Rosequist, Ted	WWII
Rowland, Brad	Korean War
Schroeder, Gene	Korean War
Siegal, John	WWII
Smith, Ray Gene	Korean War
Standlee, Norm	WWII
Stydahar, Joe	WWII
Turner, Clyde	WWII
Vodicka, Joe	WWII
Weatherly, Gerald	Korean War
Williams, Bob	Korean War
Zeller, Joe	WWII

#### **HIGH SCHOOL BREAKDOWN**

The following reflects the most Illinois-area high schools which have contributed Bears players who have appeared in at least one regular season game and a list of players who played Illinois high school football and for the Bears who are enshrined in the Pro Football Hall of Fame.

(2)

(2)

(2)

(2)

High School
Evanston
Lane Tech (Chicago
Fenger (Chicago)
Austin (Chicago)
Barrington
Loyola (Wilmette)

0.	of	Play	yer
	(5	)	
	(4	)	
	(3	)	
	(2	)	
	(2		
	(2		
	(2		

#### No. of Players **High School** Saint Joseph (Westchester) Saint Rita (Chicago) Springfield Taft (Chicago) Thornton Fractional North Vocational (Chicago) Wheaton

Pro Football H
Dick Butkus
George Connor
Paddy Driscoll
Red Grange
George Halas
George Musso
George Traftor

II of Famers Vocational (Chicago) De La Salle (Chicago) Evanston Wheaton Crane Tech (Chicago) Collinsville Oak Park

#### **ALL-TIME TRADES**



#### Below is an unofficial list of trades involving the Chicago Bears from 1960-present:

Date	Traded Away	То	For
9/2/13	2014 (7th)	Dallas	TE Dante Rosario
6/9/13	G/T Gabe Carimi	Tampa Bay	2014 (6th)
4/27/13	2013 (5th) {#153}	Atlanta	2013 (5th) {#163, T Jordan Mills},
			2013 (7th) {#236, WR Marquess Wilson}
7/26/12	2013 (7th) {#226}	Tampa Bay	DT Brian Price
4/27/12	2012 (2nd) {#50}, 2012 (5th) {#150}	St. Louis	2012 (2nd) {#45, WR Alshon Jeffery}
3/13/12	2012 (3rd from CAR) {#73}, 2013 (3rd) {#82}	Miami	WR Brandon Marshall
7/28/11	TE Greg Olsen	Carolina	2012 (3rd) {#73, traded to MIA}
4/29/11	2011 (2nd) {#62}, 2011 (4th) {#127}	Washington	#2011 (2) {#53, DT Stephen Paea}
10/16/09	2010 (2nd) {#42}	Tampa Bay	DE Gaines Adams
4/25/09	2009 (2nd) {#49}	Seattle	2009 (3rd) {#68, DE Jarron Gilbert},
			2009 (4th) {#105, DL Henry Melton}
4/2/09	QB Kyle Orton, 2009 (1st) {#18}, 2009 (3rd) {#84},	Denver	QB Jay Cutler, 2009 (5th)
	2010 (1st) {#11}		{#140, WR Johnny Knox}
9/2/08	2009 (6th from TB) {#191}	Tampa Bay	G Dan Buenning
4/27/08	2008 (4th from MIA via PHI) {#115}, 2008 (6th) {#175}	Tampa Bay	2008 (4th) {#120, S Craig Steltz},
			2008 (5th) {#158, TE Kellen Davis}
4/27/08	2008 (4th) {#110}	Miami	2008 (4th) {#115, traded to TB},
			2008 (7th) {#208, DE Ervin Baldwin}
3/3/08	QB Brian Griese, 2009 (7th) {#229}	Tampa Bay	2009 (6th) {#191, traded to TB}
B/2/07	S Chris Harris	Carolina	2008 (5th) {#142, CB Zack Bowman}
7/29/07	2008 (5th) {#143}	Buffalo	DT Darwin Walker
4/28/07	2007 (2nd from NYJ via WAS) {#37}	San Diego	2007 (2nd) {#62, Dan Bazuin},
			2007 (3rd) {#93, Garrett Wolfe},
			2007 (5th) {#167, Kevin Payne},
			2008 (3rd) {#90 Marcus Harrison}
3/22/07	2007 (6th) {#205}	Washington	S Adam Archuleta
3/6/07	RB Thomas Jones, 2007 (2nd) {#63}	NY Jets	2007 (2nd) {#37, traded to SD}
8/24/06	G Lennie Friedman	Cleveland	2007 (7th) {#221, CB Trumaine McBride}
4/29/06	2006 (1st) {#26}	Buffalo	2006 (2nd) {#42, S Danieal Manning},
			2006 (3rd) {#73, DT Dusty Dvoracek}
4/25/06	S Mike Green	Seattle	2006 (6th) {#200, G Tyler Reed}
4/24/06	2006 (3rd) {#88}	Carolina	CB Ricky Manning, Jr. (RFA)
8/28/05	TE John Owens, 2006 (7th) {#233}	Miami	LB Brendon Ayanbadejo
8/21/04	WR Marty Booker, 2005 (3rd) {#70}	Miami	DE Adewale Ogunleye
4/25/04	2004 (4th from NE via WAS) {#104}	San Francisco	2004 (4th) {#112, LB Leon Joe},
			2004 (5th) {#147, DE Claude Harriott}
3/29/04	2004 (6th) {#180}	Washington	FB Bryan Johnson
8/19/03	DT Ted Washington	New England	2004 (4th) {#104, traded to SF}
4/27/03	2003 (6th) {#176}, 2003 (6th from NE) {#193},	Jacksonville	2003 (5th) {#143, WR Justin Gage}
	2003 (7th) {#218}		
4/26/03	2003 (1st from NYJ) {#13}	New England	2002 (14) {DE Michael Haynes},
			2003 (6) {#193, traded to JAX}
4/26/03	2003 (1st) {#4}	N.Y. Jets	2003 (1st) {#13, traded to NE},
			2003 (1st) {#22, QB Rex Grossman},
			2003 (4th) {#116, DT lan Scott}
4/00/00	2002 (2nd) {#63}, 2002 (4th) {#129}	Dallas	2002 (3rd) {#72, CB Roosevelt Williams},
4/20/02			2002 (4th) {#104, DE Alex Brown},
4/20/02			
4/20/02			2002 (5th) {#140, S Bobby Gray}
4/20/02 8/22/01	QB Cade McNown, 2002 (7th) {#241}	Miami	



## CHICAGO BEARS ALL-TIME TRADES

4/16/00 21 4/16/00 21 4/16/00 21 4/16/00 21 4/16/00 21 4/16/00 21 4/18/99 15 4/17/99 15 4/17/99 15	2001 (6th) {#169} 2000 (7th from CLE via MIN) {#232} 2001 (7th) {#208} 2000 (7th) {#208} 2000 (7th from SF) {#209}, 2000 (7th from STL via BAL) {#225} 2000 (5th from STL via BAL) {#150} 2000 (5th from STL via DET via BAL) {#150} 2000 (4th) {#104} 2000 (5th) {#138} 2009 (7th from CLE) {#207} 2009 (2th) {#174} 2009 (2th) {#174}	San Francisco Miami Cleveland San Francisco St. Louis New Orleans Cleveland Cleveland Washington  Oakland	CB R.W. McQuarters P Brent Bartholomew  2000 (7th) {#223, LB James Cotton}, 2000 (7th) {#232, traded to MIA}, 2000 (7th) {#254, S Mike Green} 2006 (6th) {#170, RB Frank Murphy}, 2000 (7th) {#209, traded to CLE} 2000 (4th) {#150, traded to SF}, 2000 (5th) {#150, traded to SF}, 2000 (7th) {#225, traded to CLE}  WR Eddie Kennison 1999 (7) {#221, WR Sulecio Sanford}, 1999 (7th) {#253, RB James Finn} 1999 (6th) {#184, S Rashard Cook}, 1999 (7th) {#207, traded to CLE} 1999 (1st) {#12, QB Cade McNown}, 1999 (3rd) {#71, WR D'wayne Bates}, 1999 (3rd) {#71, WR D'wayne Bates}, 1999 (5th) {#106, LB Warrick Holdman}, 1999 (5th) {#143, T Jerry Wisne}, 2000 (3rd) {#87, TE Dustin Lyman} 1999 (2nd) {#48, DT Russell Davis}, 1999 (3rd) {#78, WR Marty Booker}, 1999 (4th) {#111, LB Rosevelt Colvin}
214/16/00 214/16/00 214/16/00 214/16/00 214/16/00 214/18/99 154/17	2001 (7th) {#208} 2000 (7th from SF) {#209}, 2000 (7th from STL via BAL) {#225} 2000 (5th from STL via DET via BAL) {#150} 2000 (4th) {#104} 2000 (5th) {#138} 999 (7th from CLE) {#207} 999 (6th) {#174} 999 (1st) {#7}	Cleveland  San Francisco  St. Louis  New Orleans Cleveland  Cleveland  Washington  Oakland	2000 (7th) {#223, LB James Cotton}, 2000 (7th) {#223, traded to MIA}, 2000 (7th) {#254, S Mike Green} 2006 (6th) {#170, RB Frank Murphy}, 2000 (7th) {#209, traded to CLE} 2000 (4th) {#125, CB Reggie Austin}, 2000 (5th) {#150, traded to CLE} 2000 (7th) {#225, traded to CLE} WR Eddie Kennison 1999 (7) {#221, WR Sulecio Sanford}, 1999 (7th) {#253, RB James Finn} 1999 (6th) {#184, S Rashard Cook}, 1999 (7th) {#207, traded to CLE} 1999 (1st) {#12, QB Cade McNown}, 1999 (3rd) {#71, WR D'wayne Bates}, 1999 (4th) {#106, LB Warrick Holdman}, 1999 (5th) {#143, T Jerry Wisne}, 2000 (3rd) {#87, TE Dustin Lyman} 1999 (2nd) {#48, DT Russell Davis}, 1999 (3rd) {#78, WR Marty Booker},
4/16/00 21 4/16/00 21 4/16/00 21 4/16/00 21 4/18/99 15 4/17/99 15 4/17/99 15	2000 (7th from SF) {#209}, 2000 (7th from STL via BAL) {#225} 2000 (5th from STL via DET via BAL) {#150} 2000 (4th) {#104} 2000 (5th) {#138} 999 (7th from CLE) {#207} 999 (6th) {#174} 999 (1st) {#7}	San Francisco St. Louis  New Orleans Cleveland  Cleveland  Washington  Oakland	2000 (7th) {#232, traded to MIA}, 2000 (7th) {#254, S Mike Green} 2006 (6th) {#170, RB Frank Murphy}, 2000 (7th) {#209, traded to CLE} 2000 (4th) {#125, CB Reggie Austin}, 2000 (5th) {#150, traded to SF}, 2000 (7th) {#225, traded to CLE} WR Eddie Kennison 1999 (7) {#221, WR Sulecio Sanford}, 1999 (7th) {#253, RB James Finn} 1999 (6th) {#184, S Rashard Cook}, 1999 (7th) {#207, traded to CLE} 1999 (1st) {#12, QB Cade McNown}, 1999 (3rd) {#71, WR D'wayne Bates}, 1999 (4th) {#106, LB Warrick Holdman}, 1999 (5th) {#143, T Jerry Wisne}, 2000 (3rd) {#87, TE Dustin Lyman} 1999 (2nd) {#48, DT Russell Davis}, 1999 (3rd) {#78, WR Marty Booker},
21/4/16/00 21/4/16/00 21/4/16/00 21/4/18/99 15/4/17/90 15/4/17/90	2000 (7th from STL via BAL) {#225} 2000 (5th from STL via DET via BAL) {#150} 2000 (4th) {#104} 2000 (5th) {#138} 999 (7th from CLE) {#207} 999 (6th) {#174} 999 (1st) {#7}	San Francisco St. Louis  New Orleans Cleveland  Cleveland  Washington  Oakland	2000 (7th) {#232, traded to MIA}, 2000 (7th) {#254, S Mike Green} 2006 (6th) {#170, RB Frank Murphy}, 2000 (7th) {#209, traded to CLE} 2000 (4th) {#125, CB Reggie Austin}, 2000 (5th) {#150, traded to SF}, 2000 (7th) {#225, traded to CLE} WR Eddie Kennison 1999 (7) {#221, WR Sulecio Sanford}, 1999 (7th) {#253, RB James Finn} 1999 (6th) {#184, S Rashard Cook}, 1999 (7th) {#207, traded to CLE} 1999 (1st) {#12, QB Cade McNown}, 1999 (3rd) {#71, WR D'wayne Bates}, 1999 (4th) {#106, LB Warrick Holdman}, 1999 (5th) {#143, T Jerry Wisne}, 2000 (3rd) {#87, TE Dustin Lyman} 1999 (2nd) {#48, DT Russell Davis}, 1999 (3rd) {#78, WR Marty Booker},
4/16/00 21 4/16/00 21 4/16/00 21 4/18/99 15 4/18/99 15 4/17/99 15 4/17/99 15	2000 (5th from STL via DET via BAL) {#150} 2000 (4th) {#104} 2000 (5th) {#138} 999 (7th from CLE) {#207} 999 (6th) {#174} 999 (1st) {#7} 999 (2nd from WAS) {#40}, 1999 (4th) {#102}	St. Louis  New Orleans Cleveland  Cleveland  Washington  Oakland	2000 (7th) {#254, S Mike Green} 2006 (6th) {#170, RB Frank Murphy}, 2000 (7th) {#209, traded to CLE} 2000 (4th) {#125, CB Reggie Austin}, 2000 (5th) {#150, traded to SF}, 2000 (7th) {#225, traded to CLE} WR Eddie Kennison 1999 (7) {#221, WR Sulecio Sanford}, 1999 (7th) {#253, RB James Finn} 1999 (6th) {#184, S Rashard Cook}, 1999 (7th) {#207, traded to CLE} 1999 (1st) {#12, QB Cade McNown}, 1999 (3rd) {#71, WR D'wayne Bates}, 1999 (4th) {#106, LB Warrick Holdman}, 1999 (5th) {#143, T Jerry Wisne}, 2000 (3rd) {#87, TE Dustin Lyman} 1999 (2nd) {#48, DT Russell Davis}, 1999 (3rd) {#78, WR Marty Booker},
4/16/00 21 4/16/00 21 4/16/00 21 4/18/99 15 4/18/99 15 4/17/99 15 4/17/99 15	2000 (5th from STL via DET via BAL) {#150} 2000 (4th) {#104} 2000 (5th) {#138} 999 (7th from CLE) {#207} 999 (6th) {#174} 999 (1st) {#7} 999 (2nd from WAS) {#40}, 1999 (4th) {#102}	St. Louis  New Orleans Cleveland  Cleveland  Washington  Oakland	2006 (6th) {#170, RB Frank Murphy}, 2000 (7th) {#209, traded to CLE} 2000 (4th) {#125, CB Reggie Austin}, 2000 (5th) {#150, traded to SF}, 2000 (7th) {#225, traded to CLE} WR Eddie Kennison 1999 (7) {#221, WR Sulecio Sanford}, 1999 (7th) {#253, RB James Finn} 1999 (6th) {#184, S Rashard Cook}, 1999 (7th) {#207, traded to CLE} 1999 (1st) {#12, QB Cade McNown}, 1999 (3rd) {#71, WR D'wayne Bates}, 1999 (4th) {#106, LB Warrick Holdman}, 1999 (5th) {#143, T Jerry Wisne}, 2000 (3rd) {#87, TE Dustin Lyman} 1999 (2nd) {#48, DT Russell Davis}, 1999 (3rd) {#78, WR Marty Booker},
14/16/00 21 2/21/00 21 4/18/99 15 14/18/99 15 14/17/99 15 14/17/99 15	2000 (4th) {#104} 2000 (5th) {#138} 999 (7th from CLE) {#207} 999 (6th) {#174} 999 (1st) {#7} 999 (2nd from WAS) {#40}, 1999 (4th) {#102}	St. Louis  New Orleans Cleveland  Cleveland  Washington  Oakland	2000 (7th) {#209, traded to CLE} 2000 (4th) {#125, CB Reggie Austin}, 2000 (5th) {#150, traded to SF}, 2000 (7th) {#225, traded to CLE} WR Eddie Kennison 1999 (7) {#221, WR Sulecio Sanford}, 1999 (7th) {#253, RB James Finn} 1999 (6th) {#184, S Rashard Cook}, 1999 (7th) {#207, traded to CLE} 1999 (1st) {#12, QB Cade McNown}, 1999 (3rd) {#71, WR D'wayne Bates}, 1999 (4th) {#106, LB Warrick Holdman}, 1999 (5th) {#143, T Jerry Wisne}, 2000 (3rd) {#87, TE Dustin Lyman} 1999 (2nd) {#48, DT Russell Davis}, 1999 (3rd) {#78, WR Marty Booker},
2/21/00 2( 4/18/99 15 4/18/99 15 4/17/99 15 4/17/99 15	2000 (5th) {#138} 999 (7th from CLE) {#207} 999 (6th) {#174} 999 (1st) {#7} 999 (2nd from WAS) {#40}, 1999 (4th) {#102}	New Orleans Cleveland Cleveland Washington	2000 (4th) {#125, CB Reggie Austin}, 2000 (5th) {#150, traded to SF}, 2000 (7th) {#225, traded to CLE} WR Eddie Kennison 1999 (7) {#221, WR Sulecio Sanford}, 1999 (7th) {#253, RB James Finn} 1999 (6th) {#184, S Rashard Cook}, 1999 (7th) {#207, traded to CLE} 1999 (1st) {#12, QB Cade McNown}, 1999 (3rd) {#71, WR D'wayne Bates}, 1999 (4th) {#106, LB Warrick Holdman}, 1999 (5th) {#143, T Jerry Wisne}, 2000 (3rd) {#87, TE Dustin Lyman} 1999 (2nd) {#48, DT Russell Davis}, 1999 (3rd) {#78, WR Marty Booker},
2/21/00 2( 4/18/99 15 4/18/99 15 4/17/99 15 4/17/99 15	2000 (5th) {#138} 999 (7th from CLE) {#207} 999 (6th) {#174} 999 (1st) {#7} 999 (2nd from WAS) {#40}, 1999 (4th) {#102}	New Orleans Cleveland Cleveland Washington	2000 (5th) {#150, traded to SF}, 2000 (7th) {#225, traded to CLE} WR Eddie Kennison 1999 (7) {#221, WR Sulecio Sanford}, 1999 (7th) {#253, RB James Finn} 1999 (6th) {#184, S Rashard Cook}, 1999 (7th) {#207, traded to CLE} 1999 (1st) {#12, QB Cade McNown}, 1999 (3rd) {#71, WR D'wayne Bates}, 1999 (4th) {#106, LB Warrick Holdman}, 1999 (5th) {#143, T Jerry Wisne}, 2000 (3rd) {#87, TE Dustin Lyman} 1999 (2nd) {#48, DT Russell Davis}, 1999 (3rd) {#78, WR Marty Booker},
4/18/99 15 4/18/99 15 4/17/99 15 4/17/99 15	999 (7th from CLE) {#207} 999 (6th) {#174} 999 (1st) {#7} 999 (2nd from WAS) {#40}, 1999 (4th) {#102}	Cleveland Cleveland Washington Oakland	2000 (7th) {#225, traded to CLE} WR Eddie Kennison 1999 (7) {#221, WR Sulecio Sanford}, 1999 (7th) {#253, RB James Finn} 1999 (6th) {#184, S Rashard Cook}, 1999 (7th) {#207, traded to CLE} 1999 (1st) {#12, QB Cade McNown}, 1999 (3rd) {#71, WR D'wayne Bates}, 1999 (4th) {#106, LB Warrick Holdman}, 1999 (5th) {#143, T Jerry Wisne}, 2000 (3rd) {#87, TE Dustin Lyman} 1999 (2nd) {#48, DT Russell Davis}, 1999 (3rd) {#78, WR Marty Booker},
4/18/99 15 4/18/99 15 4/17/99 15 4/17/99 15	999 (7th from CLE) {#207} 999 (6th) {#174} 999 (1st) {#7} 999 (2nd from WAS) {#40}, 1999 (4th) {#102}	Cleveland Cleveland Washington Oakland	WR Eddie Kennison 1999 (7) {#221, WR Sulecio Sanford}, 1999 (7th) {#253, RB James Finn} 1999 (6th) {#184, S Rashard Cook}, 1999 (7th) {#207, traded to CLE} 1999 (1st) {#12, QB Cade McNown}, 1999 (3rd) {#71, WR D'wayne Bates}, 1999 (4th) {#106, LB Warrick Holdman}, 1999 (5th) {#143, T Jerry Wisne}, 2000 (3rd) {#87, TE Dustin Lyman} 1999 (2nd) {#48, DT Russell Davis}, 1999 (3rd) {#78, WR Marty Booker},
4/18/99 15 4/18/99 15 4/17/99 15 4/17/99 15	999 (7th from CLE) {#207} 999 (6th) {#174} 999 (1st) {#7} 999 (2nd from WAS) {#40}, 1999 (4th) {#102}	Cleveland Cleveland Washington Oakland	1999 (7) {#221, WR Sulecio Sanford}, 1999 (7th) {#253, RB James Finn} 1999 (6th) {#184, S Rashard Cook}, 1999 (7th) {#207, traded to CLE} 1999 (1st) {#12, QB Cade McNown}, 1999 (3rd) {#71, WR D'wayne Bates}, 1999 (4th) {#106, LB Warrick Holdman}, 1999 (5th) {#143, T Jerry Wisne}, 2000 (3rd) {#87, TE Dustin Lyman} 1999 (2nd) {#48, DT Russell Davis}, 1999 (3rd) {#78, WR Marty Booker},
4/18/99 15 4/18/99 15 4/17/99 15 4/17/99 15	999 (6th) {#174} 999 (1st) {#7} 999 (2nd from WAS) {#40}, 1999 (4th) {#102}	Cleveland Washington Oakland	1999 (7th) {#253, RB James Finn} 1999 (6th) {#184, S Rashard Cook}, 1999 (7th) {#207, traded to CLE} 1999 (1st) {#12, OB Cade McNown}, 1999 (3rd) {#71, WR D'wayne Bates}, 1999 (4th) {#106, LB Warrick Holdman}, 1999 (5th) {#143, T Jerry Wisne}, 2000 (3rd) {#87, TE Dustin Lyman} 1999 (2nd) {#48, DT Russell Davis}, 1999 (3rd) {#78, WR Marty Booker},
4/17/99 19 4/17/99 19 4/17/99 19	999 (1st) {#7} 999 (2nd from WAS) {#40}, 1999 (4th) {#102}	Washington Oakland	1999 (6th) {#184, S Rashard Cook}, 1999 (7th) {#207, traded to CLE} 1999 (1st) {#12, QB Cade McNown}, 1999 (3rd) {#71, WR D'wayne Bates}, 1999 (4th) {#106, LB Warrick Holdman}, 1999 (5th) {#143, T Jerry Wisne}, 2000 (3rd) {#87, TE Dustin Lyman} 1999 (2nd) {#48, DT Russell Davis}, 1999 (3rd) {#78, WR Marty Booker},
4/17/99 19 4/17/99 19 4/17/99 19	999 (1st) {#7} 999 (2nd from WAS) {#40}, 1999 (4th) {#102}	Washington Oakland	1999 (6th) {#184, S Rashard Cook}, 1999 (7th) {#207, traded to CLE} 1999 (1st) {#12, QB Cade McNown}, 1999 (3rd) {#71, WR D'wayne Bates}, 1999 (4th) {#106, LB Warrick Holdman}, 1999 (5th) {#143, T Jerry Wisne}, 2000 (3rd) {#87, TE Dustin Lyman} 1999 (2nd) {#48, DT Russell Davis}, 1999 (3rd) {#78, WR Marty Booker},
4/17/99 19 4/17/99 19 4/17/99 19	999 (1st) {#7} 999 (2nd from WAS) {#40}, 1999 (4th) {#102}	Washington Oakland	1999 (7th) {#207, traded to CLE} 1999 (1st) {#12, QB Cade McNown}, 1999 (3rd) {#71, WR D'wayne Bates}, 1999 (4th) {#106, LB Warrick Holdman}, 1999 (5th) {#143, T Jerry Wisne}, 2000 (3rd) {#87, TE Dustin Lyman} 1999 (2nd) {#48, DT Russell Davis}, 1999 (3rd) {#78, WR Marty Booker},
4/17/99 19 4/17/99 19	999 (2nd from WAS) {#40}, 1999 (4th) {#102}	Oakland	1999 (1st) {#12, QB Cade McNown}, 1999 (3rd) {#71, WR D'wayne Bates}, 1999 (4th) {#106, LB Warrick Holdman}, 1999 (5th) {#143, T Jerry Wisne}, 2000 (3rd) {#87, TE Dustin Lyman} 1999 (2nd) {#48, DT Russell Davis}, 1999 (3rd) {#78, WR Marty Booker},
4/17/99 19 4/17/99 19	999 (2nd from WAS) {#40}, 1999 (4th) {#102}	Oakland	1999 (3rd) {#71, WR D'wayne Bates}, 1999 (4th) {#106, LB Warrick Holdman}, 1999 (5th) {#143, T Jerry Wisne}, 2000 (3rd) {#87, TE Dustin Lyman} 1999 (2nd) {#48, DT Russell Davis}, 1999 (3rd) {#78, WR Marty Booker},
4/17/99 19			1999 (4th) {#106, LB Warrick Holdman}, 1999 (5th) {#143, T Jerry Wisne}, 2000 (3rd) {#87, TE Dustin Lyman} 1999 (2nd) {#48, DT Russell Davis}, 1999 (3rd) {#78, WR Marty Booker},
4/17/99 19			1999 (5th) {#143, T Jerry Wisne}, 2000 (3rd) {#87, TE Dustin Lyman} 1999 (2nd) {#48, DT Russell Davis}, 1999 (3rd) {#78, WR Marty Booker},
4/17/99 19			2000 (3rd) {#87, TE Dustin Lyman} 1999 (2nd) {#48, DT Russell Davis}, 1999 (3rd) {#78, WR Marty Booker},
4/17/99 19			1999 (2nd) {#48, DT Russell Davis}, 1999 (3rd) {#78, WR Marty Booker},
4/17/99 19			1999 (3rd) {#78, WR Marty Booker},
	999 (2nd) {#37}	Washington	
	999 (2nd) {#37}	Washington	1000 (4th) (#111, EB NOSCVCIC GOIVIN)
	555 (Zha) (#67)		1999 (2nd) {#40, traded to OAK},
0/13/98 RI		_	1999 (5th) {#144, LB Khari Samuel}
10/13/30 K	RB Byron "Bam" Morris	Kansas City	1999 (5th) {#147, CB Jerry Azumah}
9/1/98 20	2000 (7th) {#213}	Tennessee	LB Lemanski Hall
	999 (7th) {#213}	Green Bay	RB Glyn Milburn
	999 (5th) {#139}	San Diego	DT Shawn Lee
	B Anthony Peterson	San Francisco	1998 (7th) {#216, G Chad Overhauser}
	998 (5th) {#128}	Kansas City	WR Chris Penn
	998 (7th) {#192}	Jacksonville	T Jimmy Herndon
	997 (2nd) {#40}, 1997 (6th) {#173}	St. Louis	1997 (2nd) {#38, TE John Allred}
	997 (Ist) {#11}	Seattle	QB Rick Mirer, 1997 (4th) {#105, RB Darnell Autry
	996 (1st) {#18}, 1996 (3rd) {#83},	St. Louis	1996 (1st) {#13, CB Walt Harris}
	996 (6th from DAL) {#201}	ot. Louis	1000 (13t) (#15, 05 Walt Halls)
	DE Trace Armstrong	Miami	1995 (2nd) {#56, P Todd Sauerbrun},
4/4/00 DI	at made amounting	Milanni	1995 (3rd) {#87, C Evan Pilgrim}
B/28/94 LE	B Jim Schwantz	Dallas	1996 (6th) {#201, traded to STL}
	995 (5th) {#151}	Pittsburgh	WR Jeff Graham
	994 (5th) {#140}	Pittsburgh	RB Tim Worley
	B John Roper, S Markus Paul, TE Kelly Blackwell	Dallas	LB Vinson Smith and LB Barry Minter
3/17/33 EL	b John Roper, 5 Markus Paul, 12 Keny blackweii	Dallas	
1/25/02 16	003 (5th) {#110} 1003 (6th from IND) {#156}	Green Pov	1995 (6) {#198, DE Carl Reeves} 1993 (4th) {#112, DE Al Fontenot}
	993 (5th) {#119}, 1993 (6th from IND) {#156} 993 (4th) {#92}	Green Bay Indianapolis	1993 (4th) {#112, DE AI FOITIEITOL} 1993 (4th) {#100, LB Myron Baker},
+/20/00 IS	000 (4til) [#JZ]	пинапарина	1993 (4th) {#100, LB My10H Bakel},
0/10/00 10	002 (0+b) (#204)	Coattle	
	993 (8th) {#204}	Seattle	LB Joe Cain (RFA)
	Clay Hilgenberg	Cleveland	1993 (4th) {#97, G Todd Perry}
8/19/91 19	992 (8th) {#219}	N.Y. Jets	T Ron Mattes
4/23/90 19	990 (7th) {#173}	L.A. Raiders	1990 (7th) {#176, C Bill Anderson},



Date	Traded Away	То	For
8/19/89	QB Jim McMahon	San Diego	1990 (2nd) {#33, LB Ron Cox}
4/23/89	1989 (1st) {#25}	Miami	1989 (2nd) {#36, LB John Roper},
			1989 (3rd) {#65, C Jerry Fontenot}
4/23/89	1989 (4th) {#110}, 1989 (6th) {#165}	L.A. Raiders	1989 (4th) {#95, S Markus Paul}
4/23/89	1989 (3rd) {#81}	Philadelphia	1989 (5th) {#130, Mark Green},
		,	1989 (7th) {#189, S Richard Brothers},
			1989 (8th) {#216, DT Tony Woods},
			989 (9th) {#243, LB LaSalle Harper},
			1989 (10th) {#270, TE Todd Millikan},
			1989 (11th) {#297, DT Joe Nelms},
7/00/00	MD MEIL O. H		1989 (12th) {#330, WR Freddy Weygand}
7/28/88	WR Willie Gault	LA Raiders	1989 (1st) {#11, CB Donnell Woolford},
			1990 (3rd) {#63 Peter Tom Willis}
3/18/88	LB Wilbur Marshall (RFA)	Washington	1988 (1st) {#28, WR Wendell Davis},
			1989 (1st) {#12, DE Trace Armstrong}
1013/87	QB Doug Flutie	New England	1988 (8th) {#208, S David Tate}
4/28/87	1987 (4th) {#110}	L.A. Raiders	1987 (5th) {#120, DE Steve Bryan},
			1987 (6th) {#154, C John Adickes}
10/14/86	1987 (3rd) {#82}, 1987 (6th) {#166}	L.A. Rams	Selection rights to QB Doug Flutie,
			1987 (4th) {#101, DT Sean Smith}
8/20/85	1986 (12th) {#333}	San Diego	P Maury Buford
8/15/84	1985 (12th) {#329}	San Diego	P Dave Finzer
5/1/84	1984 (11th) {#293}, 1985 (6th) {#161}	L.A. Rams	QB Steve Fuller
5/1/84	1984 Supp. (1st), 1984 Supp (2nd), 1984 Supp. (3rd)	Cleveland	1984 (9th) {#244, QB Mark Cassale},
			1984 (10th) {#271, S Shaun Gayle},
			1984 (11th) {#297, DT Mark Butkus},
			1984 (12th) {#330, RB Donald Jordon}
7/14/83	1985 (5th) {#134}	N.Y. Jets	DE Tyrone Keys
6/1/83	1984 (6th) {#152}	Dallas	TE Jay Saldi
4/27/83	Past Consideration	Cleveland	T Andy Frederick
4/26/83	T Jeff Williams	San Francisco	
4/20/03	i Jeir Williams	Sall Flaticisco	1983 (9th via CLE) {#235, LB Mark Zavagnin},
4/00/00	DD D	0 5:	1983 (12th) {#313, WR Oliver Williams}
4/22/83	DB Reuben Henderson	San Diego	1983 (4th) {#107, TE Pat Dunsmore},
			1983 (8th) {#219, DT Mark Bortz}
8/31/82	1983 (12th) {#314}, 1984 (5th) {#125}	San Diego	T Jeff Williams
8/23/82	1983 (6th) {#145}	Cleveland	C Gerry Sullivan
8/5/82	1983 (7th) {#176}	Cleveland	LB Bruce Huther
4/28/82	1983 (5th) {#118}	New England	LB Rod Shoate
4/27/82	1982 (2nd) {#32}	Tampa Bay	1983 (1st) {#18, WR Willie Gault}
4/26/82	Past Consideration	San Diego	1982 (5th) {#134, DB Dennis Tabron}
8/3/81	\$100.00	St. Louis	WR Jeff Lee
4/28/81	1981 (2nd) {#40}, 1981 (5th) {#122}	San Francisco	1981 (2nd) {#38, LB Mike Singletary}
7/21/80	DE Tommy Hart	New Orleans	Past Consideration
9/6/78	1979 (5th) {#121}, 1980 (3rd) {#78}	Dallas	WR Golden Richards
9/5/78	RB Alvin Maxson	Pittsburgh	Past Consideration
8/23/78	1979 (4th) {#91}	Cincinnati	TE Mike Cobb
5/2/78	1978 (4th) {#104}	Kansas City	1978 (5th via HOU)
			{traded to SF to complete earlier deal},
			1978 (6th) {#139, RB John Skibinski}
4/20/78	1978 (2nd) {#47}	San Francisco	DE Tommy Hart
			*
4/14/78	DT Wally Chambers	Tampa Bay	1979 (1st) {#4, DT Dan Hampton}, TE Bob Moore
3/28/78	Selection rights to DB John Sciarra	Tampa Bay	Past Consideration



### CHICAGO BEARS ALL-TIME TRADES

Date	Traded Away	То	For
9/1/77	C Connie Zelencik	Buffalo	DE Billy Newsome
6/15/77	QB Pat Sullivan	San Francisco	\$1.00
5/3/77	1977 (4th from MIA via WAS via BAL) {#110},	Cleveland	QB Mike Phipps
	1978 (1st) {#20}		
5/2/77	1977 (3rd) {#71}	Miami	1977 (4th via BAL) {traded to CLE},
			1977 (5th via CHI) {to OAK to complete prior dea
5/2/77	1977 (6th from TB via OAK) {#167}	Kansas City	RB Tommy Reamon
4/15/77	QB Gary Huff	Tampa Bay	1977 (6th) {#140, QB Vince Evans},
			1977 (6th via OAK) {traded to KC}
9/6/76	1978 (5th from KC via HOU) {#127}	San Francisco	RB Larry Schreiber
6/8/76	1978 (5th) {#131}	Cincinnati	DE Royce Berry, LB Brad Cousino,
			rights to K Tom Klaban
4/8/76	1976 (1st) {#10}, 1976 (3rd) {#68}	Detroit	1976 (1st via GB) {#8, T Dennis Lick}
4/2/76	1976 (4th from NYJ) {#98}; 1977 (5th) {#126}	Miami	1976 (4th via DET) {#108, DB Wayne Rhodes},
			1976 (5th via CHI) {to BAL to complete prior dea
9/9/75	RB Carl Garrett	N.Y. Jets	1976 (4th) {#98, traded to MIA},
			RB Mike Adamle, rights to DT Ron Rydalch
9/4/75	1976 (10th) {#272}	Washington	CB Ted Vactor
9/3/75	DE Dave Gallagher	N.Y. Giants	1977 (3rd) {#61, RB Robin Earl}, WR Bob Grim
B/26/75	1976 (2nd) {#37}, 1977 (4th) {#99}	Pittsburgh	WR Ron Shanklin
3/13/75	1976 (7th from BAL) {#201}	New Orleans	C John Didion
3/12/75	1977 (8th) {#210}	N.Y. Jets	DE John Ricca
8/7/75	QB Joe Barnes, TE Fred Pagac	N.Y. Jets	Past Consideration
7/30/75	DT Greg Wojcik	St. Louis	C Wes Miller
4/22/75	1976 (9th) {#247}, 1977 (6th) {#154}	Philadelphia	G Mark Nordquist
4/8/75	1976 (8th) {#220}, 1977 (5th) {#126}	Oakland	DB Nemiah Wilson
1/28/75	RB Jim Harrison	San Diego	1975 (6th via LA Rams) {#151, LB Tom Hicks}
1/28//75	1975 (7th from N.Y. Jets) {#168}, 1976 (5th) {#134}	Baltimore	Rights to T Noah Jackson;
1/20//73	1070 (741 110111 N.1. Jeta) [#100], 1070 (541) [#104]	baitimore	1976 (7th) {#201, traded to NO}
1/28/75	1975 (3rd from LA Rams) {#73}	San Diego	RB Cid Edwards
1/28/75	1975 (3rd 16ff EA Raffis) {#73} 1975 (3rd) {#56}, 1975 (7th) {#160}	Baltimore	Rights to TE Greg Latta
B/13/74		Denver	DB Randy Montgomery
B/9/74	1975 (8th) {#187}	Miami	
10/23/73	1975 (10th) {#239}		WR Charles Wade
		Washington	1974 (3rd via NE) {#62, RB Cliff Taylor}
1974	\$100.00	San Diego	G Tom Forrest
8/14/74	\$200.00	New England	G James Callier
3/16/74	DB Charles Ford	Philadelphia	DE Richard Harris
8/28/74	C Wayne Mulligan	N.Y. Jets	1975 (7th) {#168, traded to BAL}
8/23/74	WR Earl Thomas	St. Louis Cardinal	s C Wayne Mulligan, RB Cliff McClain,
			1975 (7th via WAS) {#178, DB Earl Douthitt}
9/10/73	DB Jerry Moore	New Orleans	1975 (5th) {#110, G Revie Sorey}
4/2/74	G Greg Horton	L.A. Rams	1975 (3rd) {#73, traded to SD},
			1975 (10th) {#254,G Mike Julius}
B/15/74	WR John Isenbarger, TE Dick Witcher	San Francisco	WR Cecil Turner
B/7/74	\$100.00	Dallas	T Bruce Craft
B/2/73	\$1.00	Denver	WR Ike Hill
7/19/73	\$1.00	San Francisco	WR John Wiegman
/30/73	1973 (1st from DET) {#19}	New England	RB Carl Garrett
/30/73	1973 (1st from KC) {#17}, 1973 (3rd) {#58}	Detroit	TE Craig Cotton, 1973 (1st) {#19, traded to NE}
0/16/73	1974 (5th) {#108}	Philadelphia	DE Mel Tom
8/16/73	1974 (2nd) {#30}, 1974 (4th) {#82}	New England	1974 (8th) {#190, RB Ken Grandberry},
			WR Tom Reynolds, LB Ken Lee



Date	Traded Away	То	For
8/10/73	1974 (9th) {#212}	Miami	DB Dave McCurry
8/8/73	1974 (10th) {#238}	Cleveland	QB Randy Mattingly
5/25/73	DB Ron Smith	San Diego	1974 (3rd) {#54,WR Wayne Wheeler}
1972	1974 (6th) {#134}	Green Bay	QB Zeke Bratkowski
10/13/72	Rights to WR Dick Gordon	L.A. Rams	1974 (1st via WAS) {#20, DT Dave Gallagher}
7/26/72	1973 (4th from STL) {#84}	San Diego	DE Steve DeLong
8/8/72	1973 (7th) {#161}	L.A. Rams	T Rich Buzin
8/8/72	DE John Hoffman, T Stephen Wright	St. Louis	1973 (4th) {#84, traded to SD}
8/17/72	Right to QB Jack Concannon	Dallas	DE Billie Line, T Bob Asher,
			1973 (2nd) {#48, DT Gary Hrivnak}
9/7/72	Rights to DT George Seals	Kansas City	1973 (1st) {#17, traded to DET}
9/22/71	LB Lee Roy Caffey	Dallas	1972 (7th) {#182, DT Jim Osborne}
9/13/71	1973 (5th) {#112}	San Francisco	RB Bill Tucker
9/13/71	C Bob Hyland, DB Bennie McRae	N.Y. Giants	1972 (1st) {#3, T Lionel Antoine}
9/13/71	1972 (2nd) {#37}; 1973 (4th) {#83}	Philadelphia	RB Cyril Pinder
8/31/71	RB Mike Hull	Washington	RB Danny Pierce, T Steve Wright
7/21/71	Rights to RB Ronnie Bull	Philadelphia	1973 (5th) {#107, DB Allan Ellis}
7/20/71	1972 (6th) {#142}	Green Bay	DB Bobby Jeter
1970	QB Virgil Carter (via waivers)	Buffalo	1971 (6th) {#135, TE Earl Thomas}
9/2/70	DT Frank Cornish (via waivers)	Cincinnati	1972 (6th) {#133, LB Bob Piffeini}
9/2/70	DT Dick Evey, 1972 (4th) {#87}	L.A. Rams	WR Jim Seymour, DB Ron Smith
3/2/70	DE Loyd Phillips	New Orleans	TE Jim Hester
1/21/70	T Rufus Mayes	Cincinnati	DE Harry Gunner, DT Bill Staley
1/21/70	1970 (1st) {#2}	Green Bay	LB Lee Roy Caffey, C Bob Hyland, RB Elijah Pitts
1/21/70	1970 (2nd) {#27}	Dallas	RB Craig Baynham, DB Phil Clark
10/28/69	DB Roosevelt Taylor, 1971 (5th)	San Francisco	G Howard Mudd
9/8/69	1970 (5th) {#106}	New Orleans	DB George Youngblood
8/12/69	WR David McDaniels	L.A. Rams	1971 (7th) {#176, RB Dennis Ferris}
7/31/69	1970 (7th) {#158}	Philadelphia	WR David McDaniels
7/23/69	DB Curtis Gentry	St. Louis	WR Bobby Lee, 1970 (6th) {#136, T Jeff Curchin}
7/17/69	RB Andy Livingston	New Orleans	1971 (2nd) {#28, RB Jim Harrison}
7/12/69	P Jon Kilgore	L.A. Rams	\$1.00
7/3/69	LB Jim Purnell, CB Rudy Redmond	Atlanta	TE Ray Ogden
5/17/69	S Richie Petitbon	L.A. Rams	CB Lee Calland,
			1970 (4th) {#100, LB Ross Brupbacher},
			1971 (3rd via OAK) {#71, T Bob Newton}
9/6/67	1968 (3rd) {#71}	Dallas	TE Austin Denney, K Mac Percival
7/16/67	DE Doug Atkins, T Herman Lee	New Orleans	G Don Croftcheck
4/26/67	TE Mike Ditka	Philadelphia	QB Jack Concannon,
			1968 (4th via L.A. Rams) {#106, G Alan Bush}
9/14/66	LB Larry Morris	Atlanta	1968 (3rd) {#57, DB Major Hazelton},
			1967 (6th via PIT) {#142, QB Virgil Carter}
8/10/66	DT Earl Leggett	L.A. Rams	1967 (4th) {#95, DB Tom Greenlee},
			1967 (8th) {#200, LB Jerry Griffin}
7/12/66	1967 (10th) {#247}	Washington	CB Johnny Sample
1965	RB Rick Casares, TE Robert Jencks	Washington	C Fred Hageman, T Riley Mattson
5/22/65	1966 (5th) {#76}	Minnesota	G Palmer Pyle
1964	1965 (2nd) {#17}, 1965 (3rd) {#32}	Cleveland	WR Rich Kreitling, DB Lowell Caylor
6/6/64	WR Angelo Coia, DT Fred Williams	Washington	1965 (1st) {#6, T Steve DeLong}
1964	DB Frank Budka, C Joe Wendryhiski,	L.A. Rams	RB Jon Arnett
	G Roger Davis, 1965 (5th) {#60}		
1964	TE Chuck Logan	Pittsburgh	1966 (4th) {#51, T Randy Jackson}



#### CHICAGO BEARS ALL-TIME TRADES

1964   T Steve Barnett   Washington   1966 (6th) {#85. T Dennis Brewster}     1964   DB Tommy Neck   Washington   \$1.00     7/1/64   DE Maury Youmans   Dallas   WR Gary Barnes     1922/63   1964 (2nd) {#28}, 1964 (4th from PIT) {#51}   Pittsburgh   1965 (1st) {#3. LB Dick Butkus}     9/10/63   T Art Anderson   Pittsburgh   1964 (6th via CHI) {#84. E Jimmy Jones}     1963   1964 (6th) {#84}   Pittsburgh   LB Tom Bettis     1963   RB John Adams   L.A. Rams   1964 (2nd) {#21, E Billy Martin}     14/4/62   DB Ed Brown   Pittsburgh   1963 (1st) {#11, C Dave Behrman},     1962   1963 (1st from PIT) {#11}   Pittsburgh   1964 (2nd) {#23. HB Pat Crain}     1962   RB Bill Brown   Minnesota   1964 (4nh) {#37. LB Mike Reilly}     7/22/62   WR Harlon Hill   Pittsburgh   1963 (4th) {#52, HB Charley Mitchell},     1962   1963 (1st) {#10}   LA. Rams   RB Joseph Marconi     1962   1963 (4th) {#53}   Baltmore   DB Pete Manning     1962   1963 (4th) {#33}   Baltmore   DB Pete Manning     1962   1963 (10th) {#137}   Pittsburgh   1963 (6th) {#80, T John Johnson}     1962   1963 (10th) {#137}   Pittsburgh   1963 (6th) {#80, T John Johnson}     1962   1963 (10th) {#137}   Pittsburgh   1963 (6th) {#80, T John Johnson}     1962   1963 (10th) {#137}   Pittsburgh   1963 (6th) {#80, T John Johnson}     1962   1963 (10th) {#137}   Pittsburgh   1963 (6th) {#80, T John Johnson}     1963   1964 (1th) {#177}   Pittsburgh   1963 (1th) {#10, T Steve Barnett}     1964   1965 (1th) {#177}   Philadelphia   1962 (2nd) {#20, T Steve Barnett}     1960   1962 (6th) {#77}   Philadelphia   1962 (1th) {#10, L Larry Onesti}     1960   1960   1960   1960   1960 (2nd) {#20, T Steve Barnett}     1960   1960   1960 (1th) 4800 (1th) 48	Date	Traded Away	То	For
7/1/64   DE Maury Youmans   Dallas   WR Gary Barnes     12/2/63   1964 (2nd) {#28}, 1964 (4th from PIT) {#51}   Pittsburgh   1965 (1st) {#3, LB Dick Butkus}     9/10/63   T Art Anderson   Pittsburgh   1964 (6th via CHI) {#84, E Jimmy Jones}     1963   1964 (6th) {#84}   Pittsburgh   LB Tom Bettis     1963   RB John Adams   L.A. Rams   1964 (2nd) {#21, E Billy Martin}     4/4/62   QB Ed Brown   Pittsburgh   1963 (1st) {#11, C Dave Behrman},     1962   1963 (1st from PIT) {#11}   Pittsburgh   1963 (1st) {#11, C Dave Behrman},     1962   RB Bill Brown   Minnesota   1964 (2nd) {#23, HB Pat Crain}     1962   RB Bill Brown   Minnesota   1964 (4th) {#47, LB Mike Reilly}     7/22/62   WR Harlon Hill   Pittsburgh   1963 (4th) {#47, LB Mike Reilly}     1962   C John Mellekas   San Francisco   1963 (4th) {#51, traded to PIT}     1962   1963 (1st) {#10}   LA. Rams   RB Joseph Marconi     1962   1963 (4th) (#53)   Baltimore   DB Pete Manning     1962   1963 (5th) {#66}   Dallas   RB Preston Powell (via clearing waivers)     1962   1963 (10th) {#137}   Pittsburgh   1963 (6th) {#30, T John Johnson}     1962   1963 (10th) {#137}   Pittsburgh   1963 (6th) {#30, T John Johnson}     1962   T Clyde Brock   Dallas   \$3,500.00     1961   LB Chuck Howley   Dallas   1963 (2nd) {#20, T Steve Barnett},     1963 (9th) {#118, T Monte Day}     1/28/61   DB Erich Barnes, QB Zeke Bratkowski   L.A. Rams   QB Billy Wade     1/28/61   DB Erich Barnes, QB Zeke Bratkowski   L.A. Rams   QB Billy Wade     1/28/61   UR Don Meredith   Dallas   1962 (2nd) (#20, T Steve Barnett},     1960   WR John Aveni   N.Y. Giants   DB Dave Whitsell,     1962 (9th) {#110, C Larry Onesti}     8/18/61   WR Bob Coronado   Pittsburgh   1963 (1st) {#11, traded to PIT}	1964	T Steve Barnett	Washington	1966 (6th) {#85, T Dennis Brewster}
12/2/63         1964 (2nd) (#28), 1964 (4th from PIT) (#51)         Pittsburgh         1965 (1st) (#3, LB Dick Butkus)           9/10/63         T Art Anderson         Pittsburgh         1964 (6th via CHI) (#84, E Jimmy Jones)           1963         1964 (6th) (#84)         Pittsburgh         LB Tom Bettis           1963         RB John Adams         L.A. Rams         1964 (2nd) (#21, E Billy Martin)           4/4/62         QB Ed Brown         Pittsburgh         1963 (1st) (#11, C Dave Behrman),           1964 (2nd) (#23, HB Pat Crain)         1964 (2nd) (#23, HB Pat Crain)           1962         1963 (1st from PIT) (#11)         Pittsburgh         QB Rudy Bukich; 1963 (10th via CHI)           1962         RB Bill Brown         Minnesota         1964 (4th) (#51, HB Mike Reilly)           7/22/62         WR Harlon Hill         Pittsburgh         1963 (4th) (#52, HB Charley Mitchell),           1962         C John Mellekas         San Francisco         1963 (4th) (#44, E Stan Sanders)           1962         1963 (1st) (#10)         L.A. Rams         RB Joseph Marconi           1962         1963 (4th) (#55)         Baltimore         DB Pete Manning           1962         1963 (5th) (#56)         Dallas         RB Preston Powell (via clearing waivers)           1962         1963 (10th) (#137)         Pittsburgh	1964	DB Tommy Neck	Washington	\$1.00
9/10/63   Tart Anderson   Pittsburgh   1964 (6th via CHI) {#84, E Jimmy Jones}     1963   1964 (6th) {#84}   Pittsburgh   LB Tom Bettis     1963   RB John Adams   L.A. Rams   1964 (2nd) {#21, E Billy Martin}     4/4/62   QB Ed Brown   Pittsburgh   1963 (1st) {#11, C Dave Behrman},     1964 (2nd) {#23, HB Pat Crain}     1962   1963 (1st from PIT) {#11}   Pittsburgh   QB Rudy Bukich; 1963 (10th via CHI)     1962   RB Bill Brown   Minnesota   1964 (4th) {#47, LB Mike Reilly}     1962   RB Bill Brown   Pittsburgh   1963 (4th) {#52, HB Charley Mitchell},     1962   C John Mellekas   San Francisco   1963 (4th) {#49, E Stan Sanders}     1962   1963 (1st) {#10}   LA. Rams   RB Joseph Marconi     1962   1963 (1st) {#10}   LA. Rams   RB Preston Powell (via clearing waivers)     1962   1963 (10th) {#137}   Pittsburgh   P Bobby Joe Green     1962   1963 (10th) {#137}   Pittsburgh   1963 (6th) {#80, T John Johnson}     1962   T Clyde Brock   Dallas   83,500.00     1961   LB Chuck Howley   Dallas   3963 (2nd) {#20, T Steve Barnett},     1963 (9th) {#118, T Monte Day}     1/28/61   DB Erich Barnes, OB Zeke Bratkowski   L.A. Rams   OB Billy Wade     1960   WR John Aveni   N.Y. Giants   DB Dave Whitsell,     1960   UR John Aveni   Pittsburgh   1962 (2nd) {#20, T Clyde Brock}     1960   UR John Aveni   Pittsburgh   1962 (2nd) {#20, T Clyde Brock}     1960   UR Budy Bukich   Pittsburgh   1963 (1st) {#11, traded to PIT}	7/1/64	DE Maury Youmans	Dallas	WR Gary Barnes
1963   1964 (6th) {#84}   Pittsburgh   LB Tom Bettis     1963   RB John Adams   LA. Rams   1964 (2rd) {#21, E Billy Martin}     4/4/62   OB Ed Brown   Pittsburgh   1963 (1st) {#11, C Dave Behrman},     1964 (2rd) {#23, HB Pat Crain}     1962   1963 (1st from PIT) {#11}   Pittsburgh   OB Rudy Bukich; 1963 (10th via CHI)     1962   RB Bill Brown   Minnesota   1964 (4th) {#47, LB Mike Reilly}     7/22/62   WR Harlon Hill   Pittsburgh   1963 (4th) {#52, HB Charley Mitchell},     1964 (2th) {#51, traded to PIT}     1965   C John Mellekas   San Francisco   1963 (4th) {#49, E Stan Sanders}     1962   1963 (1st) {#10}   LA. Rams   RB Joseph Marconi     1962   1963 (1st) {#53}   Baltimore   DB Pete Manning     1962   1963 (5th) {#66}   Dallas   RB Preston Powell (via clearing waivers)     1962   1963 (10th) {#137}   Pittsburgh   P Bobby Joe Green     1962   LB Ken Kirk   Pittsburgh   1963 (6th) {#80, T John Johnson}     1962   T Clyde Brock   Dallas   33,500.00     1961   LB Chuck Howley   Dallas   33,500.00     1961   LB Chuck Howley   Dallas   1963 (2nd) {#20, T Steve Barnett},     1962   1963 (6th) {#77}   Philadelphia   DB Bobby Jackson     1960   1962 (6th) {#77}   Philadelphia   DB Bobby Jackson     1960   WR John Aveni   N.Y. Giants   DB Dave Whitsell,     1960   1962 (6th) {#77}   Philadelphia   DB Dave Whitsell,     1960   1962 (10th) {#10, C Larry Onesti}     8/18/61   WR Bob Coronado   Pittsburgh   1963 (1st) {#11, traded to PIT}	12/2/63	1964 (2nd) {#28}, 1964 (4th from PIT) {#51}	Pittsburgh	1965 (1st) {#3, LB Dick Butkus}
1963   RB John Adams	9/10/63	T Art Anderson	Pittsburgh	1964 (6th via CHI) {#84, E Jimmy Jones}
Al/4/62   QB Ed Brown   Pittsburgh   1963 (1st) #11, C Dave Behrman), 1964 (2nd) #23, HB Pat Crain}     1962   1963 (1st from PIT) #11}   Pittsburgh   QB Rudy Bukich; 1963 (10th via CHI)     1962   RB Bill Brown   Minnesota   1964 (4th) #47, LB Mike Reilly}     7/22/62   WR Harlon Hill   Pittsburgh   1963 (4th) #52, HB Charley Mitchell}, 1964 (4th) #51, traded to PIT}     1962   C John Mellekas   San Francisco   1963 (4th) #49, E Stan Sanders}     1963 (1st) #10}   L.A. Rams   RB Joseph Marconi     1962   1963 (4th) #53}   Baltimore   DB Pete Manning     1962   1963 (5th) #66}   Dallas   RB Preston Powell (via clearing waivers)     1962   1963 (10th) #137}   Pittsburgh   P Bobby Joe Green     1962   LB Ken Kirk   Pittsburgh   1963 (6th) #80, T John Johnson}     1962   T Clyde Brock   Dallas   33,500.00     1961   LB Chuck Howley   Dallas   1963 (2nd) #20, T Steve Barnett), 1963 (9th) #118, T Monte Day}     1/28/61   DB Erich Barnes, QB Zeke Bratkowski   L.A. Rams   QB Billy Wade     7/14/60   QB Don Meredith   Dallas   1962 (3rd) #32, E Jim Bates}     1960   1962 (6th) #77}   Philadelphia   DB Bobby Jackson     1960   WR John Aveni   N.Y. Giants   DB Dave Whitsell, 1962 (8th) #110, C Larry Onesti}     8/18/61   WR Bob Coronado   Pittsburgh   1963 (1st) #11, traded to PIT}	1963	1964 (6th) {#84}	Pittsburgh	LB Tom Bettis
1964 (2nd) {#23, HB Pat Crain}	1963	RB John Adams	L.A. Rams	1964 (2nd) {#21, E Billy Martin}
1962   1963 (1st from PIT) {#11}	4/4/62	QB Ed Brown	Pittsburgh	1963 (1st) {#11, C Dave Behrman},
1962   RB Bill Brown   Minnesota   1964 (4th) {#47, LB Mike Reilly}     7/22/62   WR Harlon Hill   Pittsburgh   1963 (4th) {#52, HB Charley Mitchell},     1964 (4th) {#51, traded to PIT}     1962   C John Mellekas   San Francisco   1963 (4th) {#49, E Stan Sanders}     1962   1963 (1st) {#10}   LA. Rams   RB Joseph Marconi     1962   1963 (4th) {#53}   Baltimore   DB Pete Manning     1962   1963 (5th) {#66}   Dallas   RB Preston Powell (via clearing waivers)     1962   1963 (10th) {#137}   Pittsburgh   P Bobby Joe Green     1962   LB Ken Kirk   Pittsburgh   1963 (6th) {#80, T John Johnson}     1962   T Clyde Brock   Dallas   33,500.00     1961   LB Chuck Howley   Dallas   1963 (2nd) {#20, T Steve Barnett},     1963 (9th) {#118, T Monte Day}     1/28/61   DB Erich Barnes, QB Zeke Bratkowski   L.A. Rams   QB Billy Wade     7/14/60   QB Don Meredith   Dallas   1962 (3rd) {#32, E Jim Bates}     1960   1962 (6th) {#77}   Philadelphia   DB Bobby Jackson     1960   WR John Aveni   N.Y. Giants   DB Dave Whitsell,     1962 (8th) {#110, C Larry Onesti}     8/18/61   WR Bob Coronado   Pittsburgh   1963 (1st) {#11, traded to PIT}				1964 (2nd) {#23, HB Pat Crain}
7/22/62         WR Harlon Hill         Pittsburgh         1963 (4th) (#52, HB Charley Mitchell), 1964 (4th) (#51, traded to PIT)           1962         C John Mellekas         San Francisco         1963 (4th) (#49, E Stan Sanders)           1962         1963 (1st) (#10)         L.A. Rams         RB Joseph Marconi           1962         1963 (4th) (#53)         Baltimore         DB Pete Manning           1962         1963 (5th) (#66)         Dallas         RB Preston Powell (via clearing waivers)           1962         1963 (10th) (#137)         Pittsburgh         P Bobby Joe Green           1962         LB Ken Kirk         Pittsburgh         1963 (6th) (#80, T John Johnson)           1962         T Clyde Brock         Dallas         \$3,500.00           1961         LB Chuck Howley         Dallas         1963 (2nd) (#20, T Steve Barnett),           1963         19th (#118, T Monte Day)           1/28/61         DB Erich Barnes, QB Zeke Bratkowski         L.A. Rams         QB Billy Wade           7/14/60         QB Don Meredith         Dallas         1962 (3rd) (#32, E Jim Bates)           1960         1962 (6th) (#77)         Philadelphia         DB Bobby Jackson           1960         WR John Aveni         N.Y. Giants         DB Dave Whitsell,           1962 (8th) (#110, C Larry	1962	1963 (1st from PIT) {#11}	Pittsburgh	QB Rudy Bukich; 1963 (10th via CHI)
1962   C John Mellekas   San Francisco   1963 (4th) {#51, traded to PIT}     1962   C John Mellekas   San Francisco   1963 (4th) {#49, E Stan Sanders}     1962   1963 (1st) {#10}	1962	RB Bill Brown	Minnesota	1964 (4th) {#47, LB Mike Reilly}
1962   C John Mellekas   San Francisco   1963 (4th) (#49, E Stan Sanders)     1962   1963 (1st) (#10)	7/22/62	WR Harlon Hill	Pittsburgh	1963 (4th) {#52, HB Charley Mitchell},
1962   1963 (1st) (#10)				1964 (4th) {#51, traded to PIT}
1962   1963 (4th) (#53)   Baltimore   DB Pete Manning     1962   1963 (5th) (#66)   Dallas   RB Preston Powell (via clearing waivers)     1962   1963 (10th) (#137)   Pittsburgh   P Bobby Joe Green     1962   LB Ken Kirk   Pittsburgh   1963 (6th) (#80, T John Johnson)     1962   T Clyde Brock   Dallas   \$3,500.00     1961   LB Chuck Howley   Dallas   1963 (2nd) (#20, T Steve Barnett),     1963 (9th) (#118, T Monte Day)     1/28/61   DB Erich Barnes, QB Zeke Bratkowski   L.A. Rams   QB Billy Wade     1/28/61   DB Bobby Jackson     1/28/61   DB Gobby Jackson     1/28/61   DB Gobby Jackson     1/28/61   WR John Aveni   N.Y. Giants   DB Dave Whitsell,     1/28/61   WR Bob Coronado   Pittsburgh   1962 (2nd) (#20, T Clyde Brock)     1/29/61   WR Bob Coronado   Pittsburgh   1963 (1st) (#11, traded to PIT)     1/28/61   WR Bob Bobby Bukich   Pittsburgh   1963 (1st) (#11, traded to PIT)	1962	C John Mellekas	San Francisco	1963 (4th) {#49, E Stan Sanders}
1962         1963 (5th) (#66)         Dallas         RB Preston Powell (via clearing waivers)           1962         1963 (10th) (#137)         Pittsburgh         P Bobby Joe Green           1962         LB Ken Kirk         Pittsburgh         1963 (6th) (#80, T John Johnson)           1962         T Clyde Brock         Dallas         \$3,500.00           1961         LB Chuck Howley         Dallas         1963 (2nd) (#20, T Steve Barnett),           1963 (9th) (#118, T Monte Day)         1/28/61         DB Erich Barnes, QB Zeke Bratkowski         L.A. Rams         QB Billy Wade           7/14/60         QB Don Meredith         Dallas         1962 (3rd) (#32, E Jim Bates)           1960         1962 (6th) (#77)         Philadelphia         DB Bobby Jackson           1960         WR John Aveni         N.Y. Giants         DB Dave Whitsell,           1962 (8th) (#110, C Larry Onesti)         8/18/61         WR Bob Coronado         Pittsburgh         1962 (2nd) (#20, T Clyde Brock)           1960         QB Rudy Bukich         Pittsburgh         1963 (1st) (#11, traded to PIT)	1962	1963 (1st) {#10}	L.A. Rams	RB Joseph Marconi
1962         1963 (10th) {#137}         Pittsburgh         P Bobby Joe Green           1962         LB Ken Kirk         Pittsburgh         1963 (6th) {#80, T John Johnson}           1962         T Clyde Brock         Dallas         \$3,500.00           1961         LB Chuck Howley         Dallas         1963 (2nd) {#20, T Steve Barnett},           1963 (9th) {#118, T Monte Day}         1/28/61         DB Erich Barnes, QB Zeke Bratkowski         L.A. Rams         QB Billy Wade           7/14/60         QB Don Meredith         Dallas         1962 (3rd) {#32, E Jim Bates}           1960         1962 (6th) {#77}         Philadelphia         DB Bobby Jackson           1960         WR John Aveni         N.Y. Giants         DB Dave Whitsell,           1962 (8th) {#110, C Larry Onesti}         8/18/61         WR Bob Coronado         Pittsburgh         1962 (2nd) {#20, T Clyde Brock}           1960         QB Rudy Bukich         Pittsburgh         1963 (1st) {#11, traded to PIT}	1962	1963 (4th) {#53}	Baltimore	DB Pete Manning
1962         LB Ken Kirk         Pittsburgh         1963 (6th) {#80, T John Johnson}           1962         T Clyde Brock         Dallas         \$3,500.00           1961         LB Chuck Howley         Dallas         1963 (2nd) {#20, T Steve Barnett}, 1963 (9th) {#118, T Monte Day}           1/28/61         DB Erich Barnes, QB Zeke Bratkowski         L.A. Rams         QB Billy Wade           7/14/60         QB Don Meredith         Dallas         1962 (3rd) {#32, E Jim Bates}           1960         1962 (6th) {#77}         Philadelphia         DB Bobby Jackson           1960         WR John Aveni         N.Y. Giants         DB Dave Whitsell, 1962 (8th) {#110, C Larry Onesti}           8/18/61         WR Bob Coronado         Pittsburgh         1962 (2nd) {#20, T Clyde Brock}           1960         QB Rudy Bukich         Pittsburgh         1963 (1st) {#11, traded to PIT}	1962	1963 (5th) {#66}	Dallas	RB Preston Powell (via clearing waivers)
1962   T Clyde Brock   Dallas   \$3,500.00     1961   LB Chuck Howley   Dallas   1963 (2nd) {#20, T Steve Barnett},     1963 (9th) {#118, T Monte Day}     1/28/61   DB Erich Barnes, QB Zeke Bratkowski   L.A. Rams   QB Billy Wade     1/4/60   QB Don Meredith   Dallas   1962 (3rd) {#32, E Jim Bates}     1960   1962 (6th) {#77}   Philadelphia   DB Bobby Jackson     1960   WR John Aveni   N.Y. Giants   DB Dave Whitsell,     1962 (8th) {#110, C Larry Onesti}     8/18/61   WR Bob Coronado   Pittsburgh   1962 (2nd) {#20, T Clyde Brock}     1960   QB Rudy Bukich   Pittsburgh   1963 (1st) {#11, traded to PIT}	1962	1963 (10th) {#137}	Pittsburgh	P Bobby Joe Green
Dallas   1963 (2nd) {#20, T Steve Barnett},   1963 (9th) {#118, T Monte Day}	1962	LB Ken Kirk	Pittsburgh	1963 (6th) {#80, T John Johnson}
1963 (9th) {#118, T Monte Day}	1962	T Clyde Brock	Dallas	\$3,500.00
1/28/61         DB Erich Barnes, QB Zeke Bratkowski         L.A. Rams         QB Billy Wade           7/14/60         QB Don Meredith         Dallas         1962 (3rd) {#32, E Jim Bates}           1960         1962 (6th) {#77}         Philadelphia         DB Bobby Jackson           1960         WR John Aveni         N.Y. Giants         DB Dave Whitsell,           1962 (8th) {#110, C Larry Onesti}         1962 (8th) {#110, C Larry Onesti}           8/18/61         WR Bob Coronado         Pittsburgh         1962 (2nd) {#20, T Clyde Brock}           1960         QB Rudy Bukich         Pittsburgh         1963 (1st) {#11, traded to PIT}	1961	LB Chuck Howley	Dallas	1963 (2nd) {#20, T Steve Barnett},
7/14/60       QB Don Meredith       Dallas       1962 (3rd) {#32, E Jim Bates}         1960       1962 (6th) {#77}       Philadelphia       DB Bobby Jackson         1960       WR John Aveni       N.Y. Giants       DB Dave Whitsell,         1962 (8th) {#110, C Larry Onesti}         8/18/61       WR Bob Coronado       Pittsburgh       1962 (2nd) {#20, T Clyde Brock}         1960       QB Rudy Bukich       Pittsburgh       1963 (1st) {#11, traded to PIT}				1963 (9th) {#118, T Monte Day}
1960     1962 (6th) {#77}     Philadelphia     DB Bobby Jackson       1960     WR John Aveni     N.Y. Giants     DB Dave Whitsell,       1962 (8th) {#110, C Larry Onesti}       8/18/61     WR Bob Coronado     Pittsburgh     1962 (2nd) {#20, T Clyde Brock}       1960     QB Rudy Bukich     Pittsburgh     1963 (1st) {#11, traded to PIT}	1/28/61	DB Erich Barnes, QB Zeke Bratkowski	L.A. Rams	QB Billy Wade
1960     WR John Aveni     N.Y. Giants     DB Dave Whitsell, 1962 (8th) {#110, C Larry Onesti}       8/18/61     WR Bob Coronado     Pittsburgh     1962 (2nd) {#20, T Clyde Brock}       1960     QB Rudy Bukich     Pittsburgh     1963 (1st) {#11, traded to PIT}	7/14/60	QB Don Meredith	Dallas	1962 (3rd) {#32, E Jim Bates}
1962 (8th) {#110, C Larry Onesti}   8/18/61   WR Bob Coronado   Pittsburgh   1962 (2nd) {#20, T Clyde Brock}   1960   QB Rudy Bukich   Pittsburgh   1963 (1st) {#11, traded to PIT}	1960	1962 (6th) {#77}	Philadelphia	DB Bobby Jackson
8/18/61         WR Bob Coronado         Pittsburgh         1962 (2nd) {#20, T Clyde Brock}           1960         QB Rudy Bukich         Pittsburgh         1963 (1st) {#11, traded to PIT}	1960	WR John Aveni	N.Y. Giants	DB Dave Whitsell,
1960 QB Rudy Bukich Pittsburgh 1963 (1st) {#11, traded to PIT}				1962 (8th) {#110, C Larry Onesti}
	8/18/61	WR Bob Coronado	Pittsburgh	1962 (2nd) {#20, T Clyde Brock}
1960 LB Bill Roehnelt Washington 1962 (5th) {#57, E Mac Burton}	1960	QB Rudy Bukich	Pittsburgh	1963 (1st) {#11, traded to PIT}
	1960	LB Bill Roehnelt	Washington	1962 (5th) {#57, E Mac Burton}

NOTES: Dates included where known; Voided trades are not included.

( ) Indicates the round of a pick; { } Indicates pick # and the player selected at listed pick.

		Overall r	ecord			Since	1977	
	W	L	т	Pct	w	L	T	Pct
Minnesota	310	215	5	.590	212	177		.545
Division Titles: 196	8, 69, 70, 71, 7	3, 74, 75,	76, 77, 7	78, 80, 89, 92, 9	4, 98, 2000			
Green Bay	259	261	10	.498	196	190	4	.508
<b>Division Titles:</b> 1967, 72, 95, 96, 97								
		270						
Division Titles: 198	4, 85, 86, 87,	88, 90, 2						
Detroit	235	286	9	.452	166	223		.427
<b>Division Titles:</b> 1983, 91, 93								
Tampa Bay	148	241		.381	148	241		.381
Division Titles: 197	9, 81, 99							

they would switch to the NFC Central in 1977.

#### **ALL-TIME PRACTICE SQUAD**



### **ALL-TIME PRACTICE SQUAD**

ALL-IIIVIE	1 10/10
Adams, Kris (WR)	2011
Age, Louis (T)	1992
Aiken, Kamar (WR)	2012
Allen, Armando (RB)	2011-12
Allen, James (RB)	1998
Allen, Jermaine (RB)	2007
Allen, Tremayne (TE)	1997-98
Amos, Willie (DB)	
Anderson, Bryan (G)	
Anderson, Joe (WR)	
Anelli, Mark (TE)	
Angulo, Richard (TE)	
Ashman, Duane (DE)	
Asiata, Johan (G)	
Babers, Rod (CB)	
Backes, Tom (DT)	
Baldwin, Ervin (DE)	
Ball, David (WR)	
Ballard, Derrick (LB)	
Balogh, Cody (T)	
Barnes, Freddie (WR)	
Baron, James (DL)	
Basanez, Brett (QB)	
Beck, Tom (QB)	
Bell, Kahlil (RB)	
Bell, Shonn (TE)	
Belton, Keith (RB)	
Bero, Brian (FB)	
Bennett, Brandon (RB)	
Blanchard, Matt (QB)	
Bowman, Zackary (CB)	
Bownes, Fabien (WR)	
Bragg, Craig (WR)	
Brandon, Cory (T)	2012
Brewer, Dewell (FB)	1993
Brock, Kevin (TE)	
Brooks, Macey (WR)	
Broussard, John (WR)	2008
Brown, James (T)	2012
Bryan, Copeland (DE)	2006-07
Buggs, Marcus (LB)	2010
Burger, Todd (G)	1993
Burgess, Rudy (WR)	2008
Cain, Jeremy (LB)	2004-05
Campbell, Darrell (DT)	2005
Carter, Daryl (LB)	1997
Catthouse, Sean (DB)	
Cerqua, Marq (LB)	
Chambers, Marlon (TE/DE	
Christian, Bob (FB)	•
Clermond, Joe (DE)	
(/	30

Cobb, Trevor (FB)	1994
Cohen, Dustin (LB)	
Coleman, Mill (WR)	1995-96
Coleman, Quincy (CB)	
Coleman, Travis (CB)	
Coley, James (TE)	
Collier, Ervin (DT)	
Collins, Jed (FB)	
Cooper, D.J. (DE)	
Cousin, Terry (CB)	
Davis, Jason (FB)	
Davis, Josh (T)	
Dawson, Curry (DT)	
=	
Deligianis, Harry (DL) Demaree, Chris (DE)	
Dennis, Derek (OL)	
Diggs, Carl (LB)	
Dinwiddie, Ryan (QB)	
Dorrestein, Perry (T)	
Dorsey, Quinn (DE)	
Draft, Chris (LB)	
Dragos, Scott (FB)	
Droege, Rob (T)	
Dulaney, Mike (FB)	
Edwards, Brian (RB)	2000
Elliott, Jamin (WR)	2002
Epps, Dedrick (TE)	2012
Everett, Tyler (S)	2006
Fassitt, Greg (CB)	2007
Finn, Jim (FB)	1999
Fletcher, Bryan (TE)	2002
Folsom, J.D. (LB)	2010
Fontenot, Chris (TE)	2000
Forbes, Marlon (CB)	1995-96
Foreman, Tyree (FB)	2002
Franklin, Jerry (LB)	2013
Frey, Isaiah (CB)	2012
Frome, Chris (DE)	
Fryzel, Jimmy (WR)	2003
Gaines, Rogers (T)	
Gaines, Teddy (CB)	
Garay, Antonio (DT)	
Gattis, Josh (S)	
Gerard, K.J. (DB)	
Gibbons, Ryan (OL)	
Gibson, Thaddeas (DE)	
Gilmore, John (TE)	
Gonzalez, Dan (QB)	
Goolsby, Brian (FB)	
Gowins, Brian (K)	
Green Jamaal (NE)	

Greer, Rashaun (WR)	2010
Grice, Shane (G)	
Haggerty, Jonathan (WR)	
Harrell, Reggie (WR)	2005
Harris, Willie (WR)	
Harrison, Todd (TE)	
Hartsell, Mark (QB)	2000
Hass, Mike (WR)	
Henry, Ricky (G)	
Hicks, Dwone (RB)	
Hicks, Michael (RB)	
Hill, Eric (WR)	
Hillenmeyer, Hunter (LB)	
Hollowell, T.J. (LB)	
Holmes, Jaret (K)	
Horn, Levi (T)	
Houston, Harrison (WR)	
Howard, Bobbie (LB)	
Hoyte, Brandon (LB)	
Hughes, Robert (RB)	
Hurst, Demontre (CB)	
Hyche, Steve (LB)	
Idonije, Israel (DT)	
Iglesias, Juaquin (WR)	
Ihnat, Eric (TE)	
Ireland, Darwin (LB)	
Ivlow, John (FB)	
Jefferson, Jason (DT)	
Jenkins, Kerry (T)	
Johnson, Ben (G)	
Johnson, Chris (LB)	
Johnson, Eric (DB)	
Johnson, Jerrod (QB)	
Johnson, Kiah (LB)	
Johnson, Tim (LB)	
Johnson-Webb, Jamaal (T)	
Jones, Carlos (CB)	
Jones, Danté (LB)	
Jones, Jermaine (CB)	
Jones, Mike (G)	
Jones, Tyler (K)	
Joppru, Bennie (TE)	
Joseph, Dwayne (CB)	
Jurovich, Kevin (WR)	
Justin, Paul (QB)	
Kashama, Alain (DE)	
Kelly, Kareem (WR)	
King, Jerome (DE)	
Kmet, Frank (DL/OL)	
Komar, Max (WR)	
Komar, Max (WR)	



#### CHICAGO BEARS ALL-TIME PRACTICE SQUAD

LaRocque, Joey (LB)	2008
Lawrence, Simoni (LB)	2010
Leatherwood, Frank (TE)	2000
Lee, Mark (DT)	1997
Lemons, Devin (LB)	2001
Lethridge, Zebbie (CB)	1999
LeVoir, Mark (T)	2006-07
Lies, Michael (T)	2000
Lindstrom, Gabe (P)	2005
Lockette, Ricardo (WR)	2013
Long, Khari (DE)	2005
Lott, James (CB)	1990-91
Mackey, Chad (WR)	1999
Malast, Kevin (LB)	2009
Marshall, Alfonso (CB)	2004
Marshall, Anthony (S)	1994
Marten, James (T)	2009-10
Martin, Chris (CB)	1996
Mathews, Greg (WR)	2010
Matthews, Shane (QB)	1993
Matthews, Roshaun (LB).	2001
Matusz, Roman (T)	1990
McCardell, Keenan (WR)	1993
McGee, Richmond (P)	2010
McKie, Jason (FB)	2003
McMillon, Todd (CB)	2000-01
Merritt, Ahmad (WR)	2000-01
Miller, Chris (WR)	1997
Miller, David (G)	2004
Miller, Gabe (TE)	2012
Miller, Jordan (DT)	2011
Mines, Fontel (TE)	2007-08
Mitchell, Qasim (T)	2003
Moore, Josh (CB)	2011
Moss, Dale (WR)	2012
Moturi, Jeff (WR)	2010
Newkirk, Robert (DT)	2000
Norman, Todd (OL)	1994

North, Ramondo (WR)200
Oakley, Anthony (OL) 2005; 07
Onobun, Fendi (TE)2013
Oshinowo, Babatunde (DT)2007
0'Sullivan, J.T. (QB)2005
Ozougwu, Cheta (DE)2013
Pearson, Pepe (RB)1998
Peterman, Eric (WR)2009-1
Peters, Leonard (S)2007
Polk, Octus (OL)1995-96
Pope, P.J. (RB)2006-07
Price, Terry (DT)1990
Primus, Greg (WR)1994
Radway, Raymond (WR)2012
Raiola, Donovan (C)2009
Randolph, Charles (TE)1996
Ray, Rodney (DB)1996
Reed, Tyler (G)2006-08
Reese, Marcus (LB)2003
Rideau, Brandon (WR)2006; 08
Rideau, Brandon (WR)2006; 08
Rideau, Brandon (WR)2006; 08 Riley, Chris (G)2012
Rideau, Brandon (WR)2006; 08 Riley, Chris (G)2012 Riley, Marcus (LB)2008
Rideau, Brandon (WR)2006; 0E         Riley, Chris (G)2012         Riley, Marcus (LB)
Rideau, Brandon (WR)2006; DE         Riley, Chris (G)
Rideau, Brandon (WR)2006; DE         Riley, Chris (G)
Rideau, Brandon (WR)2006; DE         Riley, Chris (G)
Rideau, Brandon (WR)2006; DE         Riley, Chris (G)
Rideau, Brandon (WR)2006; DE         Riley, Chris (G)
Rideau, Brandon (WR)2006; DE         Riley, Chris (G)
Rideau, Brandon (WR)2006; DE         Riley, Chris (G)
Rideau, Brandon (WR)2006; DE         Riley, Chris (G)
Rideau, Brandon (WR)

Spencer, Willie (WR)	2001
Stephens, Reggie (G)	2011-12
Streeter, George (S)	1989
Tafoya, Joe (DE)	2001
Ta'ufo'ou, Will (FB)	2009
Taylor, Aaron (G)	1998
Taylor, Brian (CB)	1989
Toliver, Terrence (WR)	2013
Trahan, Patrick (LB)	2011-12
Tugbenyoh, Mawuko (LB)	2000
Tupou, Christian (DT)	2013
Turenne, Woodny (CB)	2009
Turner, Barry (DE)	2010
Unga, Harvey (RB)	2012-13
Venable, Winston (S)	2011
Waddle, Tom (WR)	1989
Wagner, Barry (WR)	1992
Walters, Anthony (S)	2011
Warner, Josh (C/G)	2002
Warner, Ron (DE)	1999
Washburn, Cliff (DE)	2003
Washington, Damon (FB)	1999
Wetnight, Ryan (TE)	1993
Whelihan, Tom (K/P)	1990
Whiteside, Aston (DE)	2012-13
Williams, Brad (G)	2000
Williams, Eddie (FB)	2010
Williams, Harry, Jr. (WR)	2006
Williams, Tyrone (DL)	1997
WIIson, C.J. (CB)	2013
Wilson, Lawrence (LB)	2013
Wilson, Rod (LB)	2006
Wise, Ty (C)	2000
Wright, Eric (WR)	1991-92
Wrotto, Mansfield (G)	2011
Young, Adam (TE)	2001

Zitelli, Emmett (C).....1997

#### **O-LINE RETURNS**

For the first time since 2008, the Chicago Bears had the same five offensive linemen start all 16 games in 2013. The Bears were one of only three teams in the NFL (Philadelphia and Washington) to have the same starting offensive linemen start each game last season. The Bears offensive line had four new starters in 2013 from 2012. In 2013, C Roberto Garza anchored the line as the only returning starter from the 2012 season. The left side of the line consisted of free agent acquisitions Jermon Bushrod (tackle, New Orleans) and Matt Slauson (guard, New York Jets). The right side of the line had two rookie starters in Kyle Long (quard) and Jordan Mills (tackle). Long and Mills were the first two rookies to start along the offensive line for the Bears on opening day since 1983 when Jim Covert started at left tackle and Rob Fada started at left guard.

The Bears offensive line allowed just 30 sacks during the 2013 season, tied for fourth fewest in the NFL. It was the fewest sacks allowed by the Bears since allowing just 29 in 2008. The Bears had 609 total drop backs (579 pass attempts plus 30 sacks) for a 4.9 sack percentage. Since sacks became an official statistic in 1982, the 4.9 sack percentage is the sixth-lowest for the franchise and lowest since a 4.6 percentage in 2006.

#### PRACTICE SQUAD TO 53-MAN ROSTER



#### PRACTICE SQUAD TO 53-MAN ROSTER

Age. Louis (T) Allen, Armando (RB) Allen, James (RB) Allen, Tremavne (TE) Anderson, Bryan (G) Anderson, Joe (WR) Asiata, Johan (G) Baldwin, Ervin (DE) Basanez, Brett (QB) Bell, Kahlil (RB) Belton, Keith (RB) Bowman, Zackary (CB) Bownes, Fabien (WR) Brandon, Cory (T) Brooks, Macey (WR) Brown, James (G/T) Burger, Todd (G) Cain, Jeremy (LB) Carter, Daryl (LB) Cattouse, Sean (S) Cerqua, Marq (LB) Cobb, Trevor (FB) Coleman, Quincy (CB) Coleman, Travis (CB) Colev. James (TE) Collier, Ervin (DT) Cousin, Terry (CB) Davis, Jason (FB) Dorsey, Quinn (DE) Draft, Chris (LB) Dragos, Scott (FB) Dulaney, Mike (FB) Edwards, Brian (RB) Elliott, Jamin (WR)

Everett, Tyler (S)

Franklin, Jerry (LB)

Forhes Marlon (CR) Garay, Antonio (DT) Gattis, Josh (S) Gibson, Thaddeus (DE) Gilmore, John (TE) Gowins, Brian (K) Harris, Willie (WR) Hartsell, Mark (QB) Hass, Mike (WR) Henry, Ricky (G) Hicks, Michael (RB) Hillenmeyer, Hunter (LB) Holmes, Jaret (K) Horn, Levi (T) Howard, Bobbie (LB) Hyche, Steve (LB) Idonije, Israel (DT) Ireland, Darwin (LB) Ivlow, John (FB) Jones, Danté (LB) Jones, Jermaine (CB) Joseph, Dwayne (CB) Kashama, Alain (DE) Komar, Max (WR) LaRocque, Joey (LB) Marshall, Alfonso (CB) Marshall, Anthony (S) Marten, James (T) Martin, Chris (CB) Matthews, Shane (QB) McKie, Jason (FB) McMillon, Todd (CB) Merritt, Ahmad (WR) Mines, Fontel (TE)

Oakley, Anthony (OL) Oshinowo, Babatunde (DT) Ozougwu, Cheta (DE) Polk, Octus (OL) Price, Terry (DT) Primus, Greg (WR) Reese, Marcus (LB) Rideau, Brandon (WR) Robertson, Tracy (DT) Sanford, Sulecio (WR) Schwantz, Jim (LB) Smith, Andre (TE) Smith, DeAngelo (CB) Smith, Eric (WR) Smith, Quintin (WR) Streeter, George (S) Tafoya, Joe (DE) Taylor, Aaron (G) Taylor, Brian (RB) Trahan, Patrick (LB) Tupou, Christian (DT) Turenne, Woodny (CB) Turner, Barry (DE) Unga, Harvey (WR) Venable, Winston (S) Waddle, Tom (WR) Wagner, Barry (WR) Walters, Anthony (S) Warner, Josh (C/G) Wetnight, Ryan (TE) Williams, Tyrone (DL) Wilson, Rod (LB) Wise, Ty (C)

Wright, Eric (WR)

### 3,000-YARD PASSERS

Mitchell, Qasim (T)

Newkirk, Robert (DT)

In 2013, QBs Jay Cutler and Josh McCown combined to throw for 4,281 net passing yards, the most in team history. Neither passer eclipsed 3,000 yards last season, but Cutler has registered three of the Bears eight all-time 3,000yard passing seasons and is the first player in team history with three such occurrences.

#### CHICAGO BEARS 3,000-YARD PASSING SEASONS

_	Player	Season	Passing	_	Player	Season	Passing	۱ ـ	Player	Season	Passing
1.	Erik Kramer	1995	3,838	4.	Rex Grossman	2006	3,193	7.	Jay Cutler	2012	3,033
2.	Jay Cutler	2009	3,666	5.	Billy Wade	1962	3,172	8	Erik Kramer	1997	3,011
3.	Jay Cutler	2010	3,274	6.	Jim Harbaugh	1991	3,121				

Number of 3,000-yard passing seasons: Jay Cutler-3, (2009, '10 & '12); Erik Kramer-2, (1995 & '97); Rex Grossman-1, (2006); Jim Harbaugh-1, (1991); Billy Wade-1, (1962).



#### CHICAGO BEARS ALL-TIME ASSISTANT COACHES

## **ALL-TIME ASSISTANT COACHES**

Name	Seasons	Years
Abramowicz, Danny	5	1992-96
Allen, George		
Anderson, Heartley "Hunk	c" 8	1940-42; 46-50
Armstrong, Keith	4	1997-2000
Arthur, Jim	9	2005-13
Austin, Bill	1	1971
Babich, Bob	9	2004-12
Bajakian, Mike	3	2004-06
Bates, Jeremy	1	2012
Bedford, Vance	6	1999-2004
Bischoff, Andy	1	2013
Blache, Greg	5	1999-2003
Bollman, Jim	2	1999-2000
Boras, Rob	6	2004-09
Borich, Mike	2	1999-2000
Bratkowski, Zeke	3	1972-74
Brauch, Phil	2	2012-13
Brodsky, Joe	1	1998
Brooks, Clarence		
Brooks, Larry		
Brumbaugh, Carl		
Bullough, Chuck		
Butkus, Luke		
Byrd, Gill		
Callahan, Ray		
Carmichael. Pete		
Carr, Jim		
Cavanaugh, Matt		
Cherundolo, Chuck		
Clark, Mike		
Codv. Ed		
Coiner, Charlie		
Connor, George		
Crowton, Gary		
Dav. Shane		
DeBord, Mike		
DeCamillis, Joe		
DeCorrevont, Bill		
Dent. Richard		
Desai. Sean		
Dimancheff, Babe		
Dooley, Jim		
* '		
Dovell, Whitey		
Drake, Darryl		
Driscoll, Paddy		
Dunbar, Karl		
Ecklund, Brad		
Fears, Ivan		
Fewell, Perry	1	2005

Name	Seasons	Years
Fichtner, Ross	3	1975-77
Flaherty, Pat	3	2001-03
Fortunato, Joe	2	1967-68
Frei, Jerry	3	1978-80
George, Bill	1	1972
George, Ryan	2	2007-08
Gerhart, Doug		
Gibron, Abe	7	1965-71
Gillman, Sid	1	1977
Goldston, Ralph	1	1974
Goodwin, Harold		
Grange, Red		
Gray, Torrian		
Groh, Mike		
Haley, Brick		
Haley, Todd		
Hamilton, Pep		
Handler, Phil		
Harris, Chris		
Haupt, Dale		
Hayes-Stoker, Andrew		
Hiestand, Harry		
Hilton, John		
Hoener, Pete		
Hoke, Jon		
Holt, Tim		
Hughes, Ed		
Jagade. Chick		
Jagade, Unick Johnson, Don		
Johnsos, Luke		
Jones, Rusty		
Kazor, Steve		
Kromer, Aaron		
Kuhlmann, Hank		
Landry, Greg		
LaRue, Jim		
Lee, Lloyd		
Levra, John		
Lindsey, Dale		
London, Charles		
Lord, Bob		
Luckman, Sid		
Mainord, Carlos		
Marchibroda, Ted		
Marinelli, Rod		
Martz, Mike		
Mather, Chuck		
McGinnis, David		
Meyer, Ken	3	1978-80

#### **ALL-TIME ASSISTANT COACHES**



Name	Seasons	Years
Meyer, Pat	1	2013
Moeller, Gary	2	2002-03
Mosley, Earle	5	1999-2003
Moss, Perry	4	1970-73
Nickerson, Hardy	1	2007
Norris, Rex	4	1999-2002
Nugent, Brandon	1	2013
O'Connor, Fred	3	1975-77
O'Dea, Kevin	4	2006-07; 11-12
Olson, Greg	1	2003
Peete, Skip	1	2013
Peete, Willie	3	1995-97
Pendry, Joe	2	1993-94
Phair, Mike	3	2011-13
Plumb, Ted	8	1980-85; 96-97
Rapp, Vic	4	1989-92
Ringo, Jim	3	1969-71
Rivera, Ron	3	2004-06
Roland, Johnny	11	1982-92
Ronzani, Gene	3	1947-49
Rossley, Tom	1	1998
Ryan, Buddy	8	1978-85
Schiano, Greg	3	1996-98
Scovil, Doug	1	1978
Shaughnessy, Clark	12	1951-62
Shaw, Bob	3	1969-71
Shea, Terry	1	2004
Shinnick, Don	2	1970-71

Name	Seasons	Years
Shoop, John	5	1999-2003
Shula, Mike	3	1993-95
Sinclair, Michael	1	2013
Slowik, Bob	6	1993-98
Smith, Mikal	3	2010-12
Spencer, Tim	9	2004-12
Stanfel, Dick	12	1981-92
Stoltz, Jerry	4	1973-76
Stukes, Dwayne	1	2013
Stydahar, Joe	2	1963-64
Sweatman, Mike	3	2001-03
Tabor, Chris	3	2008-10
Tibesar, Tim	1	2013
Tice, Mike	3	2010-12
Tobin, Vince	7	1986-92
Toub, Dave	9	2004-12
Tucker, Mel	1	2013
Turner, Clyde "Bulldog"	5	1952-56
Turner, Ron	9	. 1993-96; 2005-09
Walch, Carson	1	2013
Walquist, Laurie	2	1933-34
Washington, Eric	3	2008-10
Wilks, Steven	3	2006-08
Wilson, George	2	1947-48
Wilson, Wade	3	2004-06
Wise, Tony	6	1993-98
Wylie, Bob	5	1999-2003
Yaralian, Zaven	3	1990-92

### YEAR-BY-YEAR TAKEAWAYS/GIVEAWAYS

The Bears recorded 19 interceptions and nine fumble recoveries in 2013, ranking 13th in the NFL in takeaways with 28. Chicago has finished in the top half of the league in takeaways in each of the past eight seasons, ranking first in 2012, tied for fifth in 2011, third in 2010, 12th in 2009, second in 2008, eighth in 2007, first in 2006 and sixth in 2005.

Bears	Į.	Defens	se	Offe	ense			Def	ense		Of	fense	
				INTs							INTs		
2013	19	9	28	13	10	23	2004	17	12	29	16	21	37
2012	24	20	44	16	8	24	2003	15	5	20	20	9	29
2011	20	11	31	20	9	29	2002	9	19	28	18	17	35
2010	21	14	35	21	10	31	2001	20	17	37	16	8	24
2009	13	15	28	27	7	34	2000	- 11	9	20	16	13	29
2008	22	10	32	14	13	27	1999	14	19	33	22	15	37
2007	16	17	33	21	13	34	1998	14	14	28	13	21	34
2006	24	20	44	22	14	36	1997	13	17	30	22	19	41
2005	24	10	34	15	13	28	1996	17	11	28	18	9	27



## CHICAGO BEARS ALL-TIME PRESEASON RESULTS

1921 - 1-0		Chi	Орр
0 2 Waukegan	W	35	0
1923 - 0-0-1		Chi	Орр
D 16 Milwaukee Badgers	Т	0	0
			_
1924 - 2-1 D. 7 Cleveland Bulldogs	W	Chi	Орр
b , olevelana banaogo	•••	23	0
D 13 Frankford Yellow Jackets	W	13	10
D 14 Rock Island Independents	L	6	7
1928 - 1-0		Chi	Орр
0 7 Minneapolis Marines	W	12	6
1929 - 1-1	147	Chi	Opp
N 23 Memphis Tigers	W	39	19
D 22 Memphis Tigers	L	6	16
1930 - 1-1		Chi	Орр
0 2 Milwaukee Nighthawks	W	26	0
N 23 Ironton (OH) Tanks	L	13	26
D 15 Chicago Cardinals	W	9	7
1001 1 0		<b>.</b>	
1931 - 1-0		Chi	Орр
0 4 Cicero Boosters	W	43	0
1932 - 3-0-1		Chi	Орр
S 18 Cleveland Panthers	W	26	0
N 16 St. Louis Gunners	W	35	0
D 25 Portsmouth Spartans	T	6	6
D 26 Boston Braves	W	21	0
1933 - 2-0		Chi	Орр
S 10 Cicero Boosters	W	60	0
S 16 Notre Dame All-Stars	W	14	0
1934 - 4-0-1		Chi	Орр
A 30 Chicago All-Stars	T	0	0
S 5 Indiana Harbor	W	19	6
S 9 Chicago Tigers	W	41	0
S 12 LaCrosse Old Style Lagers	W	25	0
Texas All-Stars	W	34	13
0 12 Green Bay Packers	W	10	6
N 7 Minnesota Stars	W	14	3
D 15 Philadelphia Eagles	W	28	14
D 22 Brooklyn Dodgers	W	20	6
D 23 Memphis Tigers	W	30	13
J 13 Chicago Cardinals	L	9	13
J 20 Pacific Coast Stars	W	26	7
J 27 New York Giants	W	21	0
Italics indicates mid- or post-season	exhib	ition g	james.

_		- 5-0		Chi	0pp
Α	30	College All-Stars	W	5	0
S	8	Badger All-Stars	W	58	0
S	11	Calumet All-Stars	W	40	0
S	15	American Legion All-Stars	W	41	0
19	36 -	- 1-1		Chi	Орр
S	7	Texas All-Stars	L	6	7
S	8	Oklahoma All-Stars	W	14	6
19	37 -	- 3-1		Chi	Орр
S	6	Texas All-Stars	L	0	6
S	7	Oklahoma All-Stars	W	25	0
S	10	Calumet Indians	W	34	0
S	12	Des Moines Comets	W	39	0
19	38 -	- 4-1		Chi	Орр
S	1	Eastern All-Stars	W	26	14
S	5	Southern All-Stars	W	32	18
S	23	Negro All-Stars	W	51	0
S	25	Cincinnati Bengals	L	13	17
S	27	Los Angeles Bulldogs	W	14	12
19	39 -	- 3-0		Chi	Орр
s	5	Calumet All-Stars	W	13	0
S	9	Glen Ellyn All-Stars	W	55	6
S	27	Cincinnati Bengals	W	26	6
19	)40 ·	- 6-1		Chi	Орр
Α	24	Calumet Indians	W	48	6
Α	30	Pittsburgh Steelers	L	9	10
S	5	Philadelphia Eagles	W	27	21
S	8	Newark Bears	W	35	7
S	12	Calumet Indians	W	52	0
S	15	St. Louis Gunners	W	59	0
D	23	National League Stars	W	28	14
19	141 -	- 6-0		Chi	Орр
A	19	Kenosha Cardinals	W	27	6
Α	28	College All-Stars	W	37	13
S	9	Brooklyn Dodgers	W	14	9
S	11	Eastern All-Stars	W	23	6
S	14	Newark Bears	W	47	12
J	4	National League Stars	W	35	24
19	142 -	- 5-0		Chi	Орр
A	22	Camp Grant	W	32	6
Α		College All-Stars	W	21	0
s	5	Pittsburgh Steelers	W	40	20
S	13	Washington Redskins	W	38	14
S	20	Army All-Stars	W	14	7

## ALL-TIME PRESEASON RESULTS



- 3-0		Chi	Орр
New York Giants	W	42	28
Washington Redskins	W	21	14
PhilPitt. Steagles	W	20	7
- 3-1		Chi	Орр
College All-Stars	W	24	21
Washington Redskins	L	7	21
New York Giants	W	20	10
Washington Redskins	W	28	0
- 1-2		Chi	Орр
Washington Redskins	L	7	14
Philadelphia Eagles	L	21	38
New York Giants	W	14	13
- 5-0		Chi	Орр
New York Giants	W	19	0
Boston Yanks	W	24	17
Philadelphia Eagles	W	24	12
Akron Bears	W	38	13
Washington Redskins	W	20	14
· 3-1		Chi	Орр
College All-Stars	L	0	16
Boston Yanks	W	37	20
Philadelphia Eagles	W	13	10
Washington Redskins	W	28	7
- 4-1		Chi	Орр
Pittsburgh Steelers	W	28	14
Philadelphia Eagles		20	14
i illiaacipilla Lagico	W	24	23
Boston Yanks			
· -	W	24	23
Boston Yanks	W W	24 42	23 7
Boston Yanks Boston Yanks	W W	24 42 24	23 7 14
Boston Yanks Boston Yanks New York Giants	W W	24 42 24 7	23 7 14 17
Boston Yanks Boston Yanks New York Giants	W W W L	24 42 24 7 <b>Chi</b>	23 7 14 17 <b>Opp</b>
Boston Yanks Boston Yanks New York Giants  - 4-1 Pittsburgh Steelers	W W L	24 42 24 7 <b>Chi</b>	23 7 14 17 <b>Opp</b>
Boston Yanks Boston Yanks New York Giants  - 4-1  Pittsburgh Steelers New York Bulldogs	W W W L	24 42 24 7 <b>Chi</b> 34 14	23 7 14 17 <b>Opp</b> 0 7
Boston Yanks Boston Yanks New York Giants  - 4-1  Pittsburgh Steelers New York Bulldogs Washington Redskins	W W W L	24 42 24 7 <b>Chi</b> 34 14 28	23 7 14 17 <b>Opp</b> 0 7
Boston Yanks Boston Yanks New York Giants  - 4-1  Pittsburgh Steelers New York Bulldogs Washington Redskins New York Giants	W W W L	24 42 24 7 <b>Chi</b> 34 14 28 20	23 7 14 17 <b>Opp</b> 0 7 17
Boston Yanks Boston Yanks New York Giants  - 4-1  Pittsburgh Steelers New York Bulldogs Washington Redskins New York Giants Philadelphia Eagles	W W W L	24 42 24 7 <b>Chi</b> 34 14 28 20 7	23 7 14 17 <b>Opp</b> 0 7 17 17
Boston Yanks Boston Yanks New York Giants  - 4-1  Pittsburgh Steelers New York Bulldogs Washington Redskins New York Giants Philadelphia Eagles	W W U L	24 42 24 7 <b>Chi</b> 34 14 28 20 7	23 7 14 17 <b>Opp</b> 0 7 17 17 14
Boston Yanks Boston Yanks New York Giants  - 4-1  Pittsburgh Steelers New York Bulldogs Washington Redskins New York Giants Philadelphia Eagles  - 4-2  New York Yanks	W W U L	24 42 24 7 <b>Chi</b> 34 14 28 20 7 <b>Chi</b>	23 7 14 17 <b>Opp</b> 0 7 17 17 14 <b>Opp</b>
Boston Yanks Boston Yanks New York Giants  - 4-1  Pittsburgh Steelers New York Bulldogs Washington Redskins New York Giants Philadelphia Eagles  - 4-2  New York Yanks New York Giants	W W W W L	24 42 24 7 <b>Chi</b> 34 14 28 20 7 <b>Chi</b> 34 7	23 7 14 17 <b>Opp</b> 0 7 17 17 14 <b>Opp</b> 33 10
Boston Yanks Boston Yanks New York Giants  - 4-1  Pittsburgh Steelers New York Bulldogs Washington Redskins New York Giants Philadelphia Eagles  - 4-2  New York Yanks New York Giants Baltimore Colts	W W W W L W L W W	24 42 24 7  Chi 34 14 28 20 7  Chi 34 7 21	23 7 14 17 <b>Opp</b> 0 7 17 14 <b>Opp</b> 33 10 17
	Washington Redskins PhilPitt. Steagles  -3-1  College All-Stars Washington Redskins New York Giants Washington Redskins -1-2  Washington Redskins Philadelphia Eagles New York Giants  -5-0  New York Giants  Boston Yanks Philadelphia Eagles Akron Bears Washington Redskins  -3-1  College All-Stars Boston Yanks Philadelphia Eagles Washington Redskins  -3-1  College All-Stars Boston Yanks Philadelphia Eagles Washington Redskins	Washington Redskins W PhilPitt. Steagles W  -3-1  College All-Stars W Washington Redskins L New York Giants W Washington Redskins U  -1-2  Washington Redskins L Philadelphia Eagles L New York Giants W  -5-0  New York Giants W Boston Yanks W Philadelphia Eagles W Akron Bears W Washington Redskins W  -3-1  College All-Stars L Boston Yanks W Philadelphia Eagles W Washington Redskins W  -3-1  College All-Stars L Boston Yanks W Philadelphia Eagles W Washington Redskins W	Washington Redskins         W 21           PhilPitt. Steagles         W 20           -3-1         Chi           College All-Stars         W 24           Washington Redskins         L 7           New York Giants         W 28           -1-2         Chi           Washington Redskins         L 7           Philadelphia Eagles         L 21           New York Giants         W 14           -5-0         Chi           New York Giants         W 24           Philadelphia Eagles         W 24           Akron Bears         W 38           Washington Redskins         W 20           -3-1         Chi           College All-Stars         L 0           Boston Yanks         W 37           Philadelphia Eagles         W 37           Philadelphia Eagles         W 13           Washington Redskins         W 28

1951 - 3-4			
1001 0 4		Chi	Орр
A 23 Los Angeles Rams	L	14	42
A 26 San Francisco 49ers	W	24	7
S 2 New York Giants	L	0	14
S 9 Cleveland Browns	L	21	32
S 15 Philadelphia Eagles	W	31	6
S 19 Washington Redskins	W	21	19
S 23 Pittsburgh Steelers	L	17	21
1952 - 4-1		Chi	Орр
A 12 Pittsburgh Steelers	W	14	9
A 29 Cleveland Browns	L	7	14
S 6 Philadelphia Eagles	W	37	7
S 14 New York Giants	W	17	7
S 20 Pittsburgh Steelers	W	23	0
1050 0.4		ol. i	
1953 - 2-4 A 15 Pittsburgh Steelers	L	Chi 10	<b>0pp</b> 29
A 22 Philadelphia Eagles	L	10	29
· =	W	31	28
S 3 New York Giants	L	7	14
S 11 Cleveland Browns	L	14	20
	W	14	13
5 20 Chicago Cardinais	vv	14	13
1954 - 3-3		Chi	Орр
A 14 Pittsburgh Steelers	W	21	14
A 14 Pittsburgh Steelers A 18 Chicago Cardinals	W	21 0	
			14
A 18 Chicago Cardinals A 28 Philadelphia Eagles	L	0	14 10
A 18 Chicago Cardinals A 28 Philadelphia Eagles S 4 Washington Redskins	L	0	14 10 24
A 18 Chicago Cardinals A 28 Philadelphia Eagles S 4 Washington Redskins	L L W	0 21 28	14 10 24 24
A 18 Chicago Cardinals A 28 Philadelphia Eagles S 4 Washington Redskins S 12 New York Giants	L L W	0 21 28 28	14 10 24 24 24
A 18 Chicago Cardinals A 28 Philadelphia Eagles S 4 Washington Redskins S 12 New York Giants S 18 Cleveland Browns	L L W	0 21 28 28 7	14 10 24 24 24 24 35
A 18 Chicago Cardinals A 28 Philadelphia Eagles S 4 Washington Redskins S 12 New York Giants S 18 Cleveland Browns	L W W L	0 21 28 28 7 <b>Chi</b>	14 10 24 24 24 35 <b>Opp</b>
A 18 Chicago Cardinals A 28 Philadelphia Eagles S 4 Washington Redskins S 12 New York Giants S 18 Cleveland Browns  1955 - 3-2 A 20 Chicago Cardinals A 26 Philadelphia Eagles	L W W L	0 21 28 28 7 <b>Chi</b>	14 10 24 24 24 35 <b>Opp</b>
A 18 Chicago Cardinals A 28 Philadelphia Eagles S 4 Washington Redskins S 12 New York Giants S 18 Cleveland Browns  1955 - 3-2 A 20 Chicago Cardinals A 26 Philadelphia Eagles S 3 Washington Redskins	L L W W L	0 21 28 28 7 <b>Chi</b> 6 20	14 10 24 24 24 35 <b>Opp</b> 21 27
A 18 Chicago Cardinals A 28 Philadelphia Eagles S 4 Washington Redskins S 12 New York Giants S 18 Cleveland Browns  1955 - 3-2 A 20 Chicago Cardinals A 26 Philadelphia Eagles S 3 Washington Redskins S 10 New York Giants	L L W W L	0 21 28 28 7 <b>Chi</b> 6 20 45	14 10 24 24 24 35 <b>Opp</b> 21 27 10
A 18 Chicago Cardinals A 28 Philadelphia Eagles S 4 Washington Redskins S 12 New York Giants S 18 Cleveland Browns  1955 - 3-2 A 20 Chicago Cardinals A 26 Philadelphia Eagles S 3 Washington Redskins S 10 New York Giants S 15 Cleveland Browns	L W W L L L	0 21 28 28 7 <b>Chi</b> 6 20 45 7 24	14 10 24 24 24 35 <b>Opp</b> 21 27 10 0 21
A 18 Chicago Cardinals A 28 Philadelphia Eagles S 4 Washington Redskins S 12 New York Giants S 18 Cleveland Browns  1955 - 3-2 A 20 Chicago Cardinals A 26 Philadelphia Eagles S 3 Washington Redskins S 10 New York Giants S 15 Cleveland Browns	L W W L L W W	0 21 28 28 7 <b>Chi</b> 6 20 45 7 24	14 10 24 24 24 35  Opp 21 27 10 0 21  Opp
A 18 Chicago Cardinals A 28 Philadelphia Eagles S 4 Washington Redskins S 12 New York Giants S 18 Cleveland Browns  1955 - 3-2 A 20 Chicago Cardinals A 26 Philadelphia Eagles S 3 Washington Redskins S 10 New York Giants S 15 Cleveland Browns  1956 - 5-1 A 18 Chicago Cardinals	L W W L L W W	0 21 28 28 7 <b>Chi</b> 6 20 45 7 24 <b>Chi</b>	14 10 24 24 24 35  Opp 21 27 10 0 21  Opp 7
A 18 Chicago Cardinals A 28 Philadelphia Eagles S 4 Washington Redskins S 12 New York Giants S 18 Cleveland Browns  1955 - 3-2 A 20 Chicago Cardinals A 26 Philadelphia Eagles S 3 Washington Redskins S 10 New York Giants S 15 Cleveland Browns  1956 - 5-1 A 18 Chicago Cardinals A 24 Philadelphia Eagles	L W W L L W W	0 21 28 28 7 <b>Chi</b> 6 20 45 7 24 <b>Chi</b> 31	14 10 24 24 24 35  Opp 21 27 10 0 21  Opp 7 21
A 18 Chicago Cardinals A 28 Philadelphia Eagles S 4 Washington Redskins S 12 New York Giants S 18 Cleveland Browns  1955 - 3-2 A 20 Chicago Cardinals A 26 Philadelphia Eagles S 3 Washington Redskins S 10 New York Giants S 15 Cleveland Browns  1956 - 5-1 A 18 Chicago Cardinals A 24 Philadelphia Eagles S 1 Washington Redskins	L W W L L W W W	0 21 28 28 7 <b>Chi</b> 6 20 45 7 24 <b>Chi</b> 31 28 17	14 10 24 24 24 35  Opp 21 27 10 0 21  Opp 7 21 3
A 18 Chicago Cardinals A 28 Philadelphia Eagles S 4 Washington Redskins S 12 New York Giants S 18 Cleveland Browns  1955 - 3-2 A 20 Chicago Cardinals A 26 Philadelphia Eagles S 3 Washington Redskins S 10 New York Giants S 15 Cleveland Browns  1956 - 5-1 A 18 Chicago Cardinals A 24 Philadelphia Eagles S 1 Washington Redskins S 8 Pittsburgh Steelers	L W W L L W W W	0 21 28 28 7 <b>Chi</b> 6 20 45 7 24 <b>Chi</b> 31 28 17 21	14 10 24 24 24 35  Opp 21 27 10 0 21  Opp 7 21 3 10
A 18 Chicago Cardinals A 28 Philadelphia Eagles S 4 Washington Redskins S 12 New York Giants S 18 Cleveland Browns  1955 - 3-2 A 20 Chicago Cardinals A 26 Philadelphia Eagles S 3 Washington Redskins S 10 New York Giants S 15 Cleveland Browns  1956 - 5-1 A 18 Chicago Cardinals A 24 Philadelphia Eagles S 1 Washington Redskins S 8 Pittsburgh Steelers	L W W L L W W W	0 21 28 28 7 <b>Chi</b> 6 20 45 7 24 <b>Chi</b> 31 28 17	14 10 24 24 24 35  Opp 21 27 10 0 21  Opp 7 21 3



## CHICAGO BEARS ALL-TIME PRESEASON RESULTS

1957 -	- 4-1-1		Chi	Орр
A 17	Pittsburgh Steelers	W	24	7
A 24	Baltimore Colts	T	24	24
A 30	New York Giants	L	17	24
S 8	Philadelphia Eagles	W	24	14
S 14	Pittsburgh Steelers	W	37	10
S 20	Cleveland Browns	W	29	3
1958 -	- 6-0		Chi	Орр
A 17	Chicago Cardinals	W	24	7
A 24	Philadelphia Eagles	W	3	0
A 30	Pittsburgh Steelers	W	17	10
S 5	Detroit Lions	W	24	17
	Cleveland Browns	W	42	31
S 21	Washington Redskins	W	27	24
1050	E 1		Ch:	Onn
1959 A	Green Bay Packers	W	Chi 19	<b>Opp</b> 16
		W		
	Philadelphia Eagles		24	21
	Pittsburgh Steelers	W	54	17
S 5	Washington Redskins	W	52	14
S 11	New York Giants	W	18	6
S 19	Cleveland Browns	L	31	33
1960	- 3-2		Chi	Орр
A 15	New York Giants	W	16	7
A 27	Green Bay Packers	L	7	35
S 3	Washington Redskins	W	17	0
S 10	Cleveland Browns	L	10	16
S 16	Pittsburgh Steelers	W	21	10
1961 -	- 4-2		Chi	Орр
A 5	Montreal Alouettes	W	34	16
A 12	Philadelphia Eagles	L	10	38
A 19	Washington Redskins	W	29	13
A 26	Green Bay Packers	L	14	24
S 2	Minnesota Vikings	W	30	7
S 8	Pittsburgh Steelers	W	24	21
1962	- 0-5		Chi	Орр
A 11	Pittsburgh Steelers	L	14	19
A 18	Philadelphia Eagles	L	14	28
A 25	Green Bay Packers	L	21	35
S 1	Washington Redskins	L	28	29
	Cleveland Browns	L	24	28
1963	- 3-2		Chi	Орр
	New York Giants	W	17	7
	Washington Redskins	W	28	26
	Green Bay Packers	L	7	26
	St. Louis Cardinals	L	14	17
	Baltimore Colts	W	14	7
J /	שמונווווטופ טטונט	VV	14	/

1964	- 3-2		Chi	Орр
A 7	College All-Stars	W	28	17
A 14	Washington Redskins	W	14	13
A 22	Green Bay Packers	L	7	21
A 28	St. Louis Cardinals	L	3	7
S 7	Dallas Cowboys	W	21	6
1965	- 2-3		Chi	Орр
A 12	Washington Redskins	W	31	30
A 21	Green Bay Packers	L	14	31
A 28	Los Angeles Rams	W	28	14
S 3	St. Louis Cardinals	L	3	25
S 11	Dallas Cowboys	L	21	34
1966	- 3-1		Chi	Орр
A 6	Philadelphia Eagles	L	21	40
A 12	Green Bay Packers	W	13	10
A 20	Washington Redskins	W	21	10
S 2	St. Louis Cardinals	W	22	20
J 2	St. Louis Cardinals	vv	22	20
1967	- 2-3		Chi	Орр
A 9	Washington Redskins	L	14	37
A 18	Green Bay Packers	L	0	18
A 23	Kansas City Chiefs	L	24	66
S 1	St. Louis Cardinals	W	42	14
S 9	Philadelphia Eagles	W	14	0
1968	- 4-1		Chi	Орр
A 3	Dallas Cowboys	W	30	24
A 10	Baltimore Colts	L	0	10
A 19	Green Bay Packers	W	10	7
A 24	Washington Redskins	W	45	13
S 6	St. Louis Cardinals	W	19	17
1969	_ 2_2		Chi	Орр
A 2	Washington Redskins	L	7	13
A 2	Miami Dolphins	W	16	10
A 16	Green Bay Packers	W	19	9
A 22	Houston Oilers	L VV	17	19
A 22	Buffalo Bills	W	23	16
м उU	St. Louis Cardinals	VV L		
c 10	at. Louis Cardinais	L	31	37
S 12				
1970	- 1-4-1		Chi	Орр
<b>1970</b> A 8	Houston Oilers	W	<b>Chi</b> 23	<b>Opp</b>
1970		W T	_	
<b>1970</b> A 8 A 15	Houston Oilers		23	13
1970 A 8 A 15 A 24	Houston Oilers Green Bay Packers	Т	23	13 6
1970 A 8 A 15 A 24	Houston Oilers Green Bay Packers San Diego Chargers	T L	23 6 9	13 6 14

## ALL-TIME PRESEASON RESULTS



1971 -	3-3			Chi	Орр
A 7	Green Bay Packers		W	2	0
A 14	Baltimore Colts		L	13	21
A 21	Minnesota Vikings		L	14	34
A 28	Cleveland Browns		W	20	19
S 4	Houston Oilers		L	17	37
S 12	Denver Broncos		W	33	17
1972 -	- 1-4-1			Chi	Орр
A 5	Kansas City Chiefs		L	10	24
A 10	Houston Oilers		W	20	17
A 20	New England Patriots		L	17	27
A 27	Green Bay Packers		L	7	10
S 3	Buffalo Bills		T	24	24
S 9	St. Louis Cardinals		Ĺ	14	33
	ot. Iouio ourumuio		-		00
1973 -	- 3-1-2			Chi	Орр
A 4	Green Bay Packers		T	13	13
A 11	Houston Oilers		W	34	7
A 18	Miami Dolphins		T	9	9
A 26	Buffalo Bills		W	13	10
S 1	St. Louis Cardinals		W	31	20
S 9	Washington Redskins		L	3	7
1974 -	- 1-5			Chi	Орр
А 3	St. Louis Cardinals		L	7	10
A 12	Pittsburgh Steelers		L	21	50
A 17	Green Bay Packers		L	10	20
A 26	Baltimore Colts		W	20	16
A 31	Houston Oilers		L	20	37
S 9	Miami Dolphins		L	7	30
1975 -	- 2-4			Chi	Орр
A 9	San Diego Chargers		W	22	0
A 16	Green Bay Packers		L	9	13
A 23	St. Louis Cardinals		W	14	13
A 30	Denver Broncos		L	0	13
S 6	Miami Dolphins		L	10	21
S 13	Houston Oilers		L	13	24
1976 -	- 5-1			Chi	Орр
J 31	Denver Broncos	(DN)	W	15	14
A 7	Seattle Seahawks	(SP)	W	27	16
A 14	Baltimore Colts	(S)	W	25	14
A 21	St. Louis Cardinals	(S)	L	14	20
A 28	Tampa Bay Buccaneers	(TB)	W	10	7
S 3	Washington Redskins	(DC)	W	9	7
1977 -	- 3-4			Chi	Орр
J 30	New York Jets	(CN)	W	20	6
	New Orleans Saints	(S)	L	14	20
A 6					
A 6 A 13	Oakland Raiders				
	Oakland Raiders	(O) (H)	W W	20 14	13 10

					1
A 25	Cleveland Browns	(CC)	L	7	14
S 2	St. Louis Cardinals	(SC)	L	14	23
	Cincinnati Bengals	(SC)	L	6	24
3 10	Ciricii iiati berigais	(5)	L	0	24
1978	- 0-4			Chi	Орр
A 5	Oakland Raiders	(S)	L	13	14
A 12	St. Louis Cardinals	(S)	L	14	26
A 19	Cincinnati Bengals	(CI)	L	3	27
A 24	Seattle Seahawks	(SE)	L	7	16
1979	- 3-1			Chi	Орр
A 4	New York Jets	(S)	W	27	14
A 11	New Orleans Saints	(NO)	W	13	6
A 18	Cincinnati Bengals	(S)	W	17	13
A 25	St. Louis Cardinals	(SL)	L	7	10
1980				Chi	Орр
A 10	New York Jets	(NJ)	W	21	9
A 16	2	(CI)	L	3	21
	Cleveland Browns	(S)	L	31	33
A 30	St. Louis Cardinals	(S)	L	13	21
1981	- 2-2			Chi	Орр
A 8	New York Giants	(S)	L	7	23
A 15		(KC)	L	0	13
	narious only official	(110)	-	•	
Δ 22	Cincinnati Bengals	(S)	W	24	21
	Cincinnati Bengals St. Louis Cardinals	(S) (SL)	W	24 31	21 27
A 22 A 29	=	(S) (SL)	W	24 31	21 27
	St. Louis Cardinals				
A 29	St. Louis Cardinals			31	27
A 29	St. Louis Cardinals	(SL)	W	31 Chi	27 <b>Opp</b>
A 29  1982 A 16	St. Louis Cardinals  - 1-3 San Diego Chargers	(SL)	W	31 <b>Chi</b> 27	27 <b>Opp</b> 28
A 29  1982  A 16  A 21	St. Louis Cardinals  - 1-3  San Diego Chargers  Buffalo Bills	(SL) (SD) (BF)	W L W	27 21	27 <b>Opp</b> 28 14
A 29  1982  A 16  A 21  A 28	St. Louis Cardinals  - 1-3  San Diego Chargers  Buffalo Bills  St. Louis Cardinals	(SL) (SD) (BF) (S)	L W L	31 <b>Chi</b> 27 21 3	27 <b>Opp</b> 28 14 10
A 29  1982  A 16  A 21  A 28  S 4  1983	St. Louis Cardinals  - 1-3  San Diego Chargers  Buffalo Bills  St. Louis Cardinals  Baltimore Colts  - 3-1	(SL) (SD) (BF) (S) (S)	W L L	27 21 3 17	27 <b>Opp</b> 28 14 10 26
A 29  1982  A 16  A 21  A 28  S 4  1983  A 6	St. Louis Cardinals  - 1-3  San Diego Chargers  Buffalo Bills  St. Louis Cardinals  Baltimore Colts  - 3-1  Buffalo Bills	(SL) (SD) (BF) (S) (S)	W L L W	31  Chi 27 21 3 17  Chi 27	27 <b>Opp</b> 28 14 10 26 <b>Opp</b>
A 29  1982 A 16 A 21 A 28 S 4  1983 A 6 A 13	St. Louis Cardinals  - 1-3  San Diego Chargers  Buffalo Bills  St. Louis Cardinals  Baltimore Colts  - 3-1  Buffalo Bills  St. Louis Cardinals	(SL) (SD) (BF) (S) (S) (S) (SL)	W L W L	31  Chi 27 21 3 17  Chi 27 24	27 Opp 28 14 10 26 Opp 17 27
A 29  1982 A 16 A 21 A 28 S 4  1983 A 6 A 13 A 20	St. Louis Cardinals  - 1-3  San Diego Chargers  Buffalo Bills  St. Louis Cardinals  Baltimore Colts  - 3-1  Buffalo Bills  St. Louis Cardinals  Los Angeles Raiders	(SL) (SD) (BF) (S) (S) (S) (SL) (LA)	W L L W L W V	31  Chi 27 21 3 17  Chi 27 24 27	27 Opp 28 14 10 26 Opp 17 27 21
A 29  1982 A 16 A 21 A 28 S 4  1983 A 6 A 13	St. Louis Cardinals  - 1-3  San Diego Chargers  Buffalo Bills  St. Louis Cardinals  Baltimore Colts  - 3-1  Buffalo Bills  St. Louis Cardinals  Los Angeles Raiders	(SL) (SD) (BF) (S) (S) (S) (SL)	W L W L	31  Chi 27 21 3 17  Chi 27 24	27 Opp 28 14 10 26 Opp 17 27
A 29  1982 A 16 A 21 A 28 S 4  1983 A 6 A 13 A 20 A 27	St. Louis Cardinals  - 1-3  San Diego Chargers Buffalo Bills St. Louis Cardinals Baltimore Colts  - 3-1  Buffalo Bills St. Louis Cardinals Los Angeles Raiders Kansas City Chiefs	(SL) (SD) (BF) (S) (S) (S) (SL) (LA)	W L L W L W V	31  Chi 27 21 3 17  Chi 27 24 27 20	27  Opp  28  14  10  26  Opp  17  27  21  17
1982 A 16 A 21 A 28 S 4 1983 A 6 A 13 A 20 A 27 1984	St. Louis Cardinals  - 1-3  San Diego Chargers Buffalo Bills St. Louis Cardinals Baltimore Colts  - 3-1  Buffalo Bills St. Louis Cardinals Los Angeles Raiders Kansas City Chiefs	(SL) (SD) (BF) (S) (S) (S) (SL) (LA) (S)	W L W L W W W	27 21 3 17  Chi 27 24 27 20 Chi	27  Opp  28  14  10  26  Opp  17  27  21  17  Opp
1982 A 16 A 21 A 28 S 4 1983 A 6 A 13 A 20 A 27 1984 A 4	St. Louis Cardinals  - 1-3  San Diego Chargers Buffalo Bills St. Louis Cardinals Baltimore Colts  - 3-1  Buffalo Bills St. Louis Cardinals Los Angeles Raiders Kansas City Chiefs  - 1-3  St. Louis Cardinals	(SL) (SD) (BF) (S) (S) (SL) (LA) (S)	W L W L W L L	27 21 3 17  Chi 27 24 27 20  Chi 10	27  Opp  28  14  10  26  Opp  17  27  21  17  Opp  19
1982 A 16 A 21 A 28 S 4 1983 A 6 A 13 A 20 A 27 1984 A 1 A 1	St. Louis Cardinals  - 1-3  San Diego Chargers Buffalo Bills St. Louis Cardinals Baltimore Colts  - 3-1  Buffalo Bills St. Louis Cardinals Los Angeles Raiders Kansas City Chiefs  - 1-3  St. Louis Cardinals Green Bay Packers	(SL) (SD) (BF) (S) (S) (SL) (LA) (S) (S) (ML)	W L W L W L L L	27 21 3 17  Chi 27 21 27 24 27 20  Chi 10 10	27  Opp  28  14  10  26  Opp  17  27  21  17  Opp  19  17
1982 A 16 A 21 A 28 S 4 1983 A 6 A 13 A 20 A 27 1984 A 4 A 11 A 18	St. Louis Cardinals  - 1-3  San Diego Chargers Buffalo Bills St. Louis Cardinals Baltimore Colts  - 3-1  Buffalo Bills St. Louis Cardinals Los Angeles Raiders Kansas City Chiefs  - 1-3  St. Louis Cardinals Green Bay Packers Cincinnati Bengals	(SL) (SD) (BF) (S) (S) (SL) (LA) (S) (ML) (S)	W L W L W L L L L L L	27 21 3 17  Chi 27 24 27 20  Chi 10 10 17	27  Opp  28 14 10 26  Opp  17 27 21 17  Opp  19 17 25
1982 A 16 A 21 A 28 S 4 1983 A 6 A 13 A 20 A 27 1984 A 4 A 11 A 18	St. Louis Cardinals  - 1-3  San Diego Chargers Buffalo Bills St. Louis Cardinals Baltimore Colts  - 3-1  Buffalo Bills St. Louis Cardinals Los Angeles Raiders Kansas City Chiefs  - 1-3  St. Louis Cardinals Green Bay Packers	(SL) (SD) (BF) (S) (S) (SL) (LA) (S) (S) (ML)	W L W L W L L L	27 21 3 17  Chi 27 21 27 24 27 20  Chi 10 10	27  Opp  28  14  10  26  Opp  17  27  21  17  Opp  19  17
1982 A 16 A 21 A 28 S 4 1983 A 6 A 13 A 20 A 27 1984 A 4 A 11 A 18	St. Louis Cardinals  - 1-3  San Diego Chargers Buffalo Bills St. Louis Cardinals Baltimore Colts  - 3-1  Buffalo Bills St. Louis Cardinals Los Angeles Raiders Kansas City Chiefs  - 1-3  St. Louis Cardinals Green Bay Packers Cincinnati Bengals Buffalo Bills	(SL) (SD) (BF) (S) (S) (SL) (LA) (S) (ML) (S)	W L W L W L L L L L L	27 21 3 17  Chi 27 24 27 20  Chi 10 10 17	27  Opp  28 14 10 26  Opp  17 27 21 17  Opp  19 17 25
A 29  1982 A 16 A 21 A 28 S 4  1983 A 6 A 13 A 20 A 27  1984 A 11 A 18 A 26	St. Louis Cardinals  - 1-3  San Diego Chargers Buffalo Bills St. Louis Cardinals Baltimore Colts  - 3-1  Buffalo Bills St. Louis Cardinals Los Angeles Raiders Kansas City Chiefs  - 1-3  St. Louis Cardinals Green Bay Packers Cincinnati Bengals Buffalo Bills  - 1-3	(SL) (SD) (BF) (S) (S) (SL) (LA) (S) (ML) (S)	W L W L W L L L L L L	27 21 3 17  Chi 27 24 27 20  Chi 10 10 17 38	27  0pp  28  14  10  26  0pp  17  27  21  17  0pp  19  17  25  7
A 29  1982 A 16 A 21 A 28 S 4  1983 A 6 A 13 A 20 A 27  1984 A 11 A 18 A 26  1985 A 9	St. Louis Cardinals  - 1-3  San Diego Chargers Buffalo Bills St. Louis Cardinals Baltimore Colts  - 3-1  Buffalo Bills St. Louis Cardinals Los Angeles Raiders Kansas City Chiefs  - 1-3  St. Louis Cardinals Green Bay Packers Cincinnati Bengals Buffalo Bills  - 1-3	(SL) (SD) (BF) (S) (S) (SL) (LA) (S) (ML) (S) (II)	W L W W W	Chi  Chi  27 21 3 17  Chi  27 24 27 20  Chi 10 10 17 38  Chi	27  28 14 10 26  0pp 17 27 21 17  0pp 19 17 25 7
A 29  1982 A 16 A 21 A 28 S 4  1983 A 6 A 13 A 20 A 27  1984 A 11 A 18 A 26  1985 A 9 A 17	St. Louis Cardinals  - 1-3  San Diego Chargers Buffalo Bills St. Louis Cardinals Baltimore Colts  - 3-1  Buffalo Bills St. Louis Cardinals Los Angeles Raiders Kansas City Chiefs  - 1-3  St. Louis Cardinals Green Bay Packers Cincinnati Bengals Buffalo Bills  - 1-3  St. Louis Cardinals	(SL) (SD) (BF) (S) (S) (SL) (LA) (S) (ML) (S) (I)	W L W L W W L L L L L L W	Chi  Chi  27 21 3 17  Chi  27 24 27 20  Chi 10 10 17 38  Chi 3	27  28 14 10 26  0pp 17 27 21 17  0pp 19 17 25 7  0pp 10
A 29  1982 A 16 A 21 A 28 S 4  1983 A 6 A 13 A 20 A 27  1984 A 11 A 18 A 26  1985 A 9 A 17 A 26	St. Louis Cardinals  - 1-3  San Diego Chargers Buffalo Bills St. Louis Cardinals Baltimore Colts  - 3-1  Buffalo Bills St. Louis Cardinals Los Angeles Raiders Kansas City Chiefs  - 1-3  St. Louis Cardinals Green Bay Packers Cincinnati Bengals Buffalo Bills  - 1-3  St. Louis Cardinals	(SL) (SD) (BF) (S) (S) (SL) (LA) (S) (ML) (S) (I) (SL) (SL) (SS)	W L L L W W L L L L L L L L L L L L L L	Chi 10 17 28 27 21 3 17 27 24 27 20 Chi 10 10 17 38 Chi 3 13	27  0pp  28  14  10  26  0pp  17  27  21  17  0pp  19  17  25  7  0pp  10  24



## CHICAGO BEARS ALL-TIME PRESEASON RESULTS

1986	- 4-1			Chi	Орр
3	**Dallas Cowboys	(LN)	W	17	6
9	Pittsburgh Steelers	(TR)	W	33	13
A 16	Indianapolis Colts	(S)	W	38	21
4 23	St. Louis Cardinals	(S)	L	7	14
A 30	Buffalo Bills	(ND)	W	31	17
1987 -	- 3-1			Chi	Орр
A 16	Miami Dolphins	(JR)	W	10	3
A 22	Pittsburgh Steelers	(S)	W	50	14
A 31	*St. Louis Cardinals	(S)	L	16	20
S 5	Los Angeles Raiders	(LA)	W	20	17
1988	- 1-3			Chi	Орр
A 6	Miami Dolphins	(S)	W	20	17
۹ 14	**Minnesota Vikings	(SW)	L	21	28
A 22	*Dallas Cowboys	(DA)	L	9	17
4 26	Los Angeles Raiders	(S)	L	22	37
1989	- 2-2			Chi	Орр
A 14	*Miami Dolphins	(JR)	W	28	20
A 19	San Diego Chargers	(S)	L	7	24
A 27	Kansas City Chiefs	(S)	L	17	22
S 2	Los Angeles Raiders	(LA)	W	41	38
1990	- 4-1			Chi	Орр
4 4	Cleveland Browns	(CN)	W	13	0
A 11	Miami Dolphins	(S)	W	10	6
A 18	Phoenix Cardinals	(TM)	W	17	9
4 24	Los Angeles Raiders	(S)	L	3	20
	Buffalo Bills	(SC)	W	35	7
A 30	burraio bilis	(50)			
A 30		(30)		Chi	Орр
		(JR)	W	Chi 6	<b>Opp</b>
1991 -	· 2-3		W L		
<b>1991 -</b> J 26	- <b>2-3</b> Miami Dolphins	(JR)		6	0
1 <b>991 -</b> J 26 A 3	- 2-3 Miami Dolphins **San Francisco 49ers	(JR) (G)	L	6 7	0 21
1 <b>991 -</b> J 26 A 3 A 11	- 2-3 Miami Dolphins **San Francisco 49ers Phoenix Cardinals	(JR) (G) (S)	L L	6 7 10	0 21 12
1991 - 1 26 A 3 A 11 A 17	Miami Dolphins **San Francisco 49ers Phoenix Cardinals Los Angeles Raiders Buffalo Bills	(JR) (G) (S) (LA)	L L L	6 7 10 10	0 21 12 13
1991 - J 26 A 3 A 11 A 17 A 24	Miami Dolphins **San Francisco 49ers Phoenix Cardinals Los Angeles Raiders Buffalo Bills	(JR) (G) (S) (LA)	L L L	6 7 10 10 30	0 21 12 13 13
1991 - J 26 A 3 A 11 A 17 A 24	Miami Dolphins **San Francisco 49ers Phoenix Cardinals Los Angeles Raiders Buffalo Bills	(JR) (G) (S) (LA) (S)	L L W	6 7 10 10 30 <b>Chi</b>	0 21 12 13 13
1991 - 1 26 A 3 A 11 A 17 A 24	Miami Dolphins **San Francisco 49ers Phoenix Cardinals Los Angeles Raiders Buffalo Bills - 1-3 *New Orleans Saints	(JR) (G) (S) (LA) (S)	L L W	6 7 10 10 30 <b>Chi</b>	0 21 12 13 13 <b>Opp</b>
1991 - 1 26 A 3 A 11 A 17 A 24 I992 - A 10 A 15	Miami Dolphins **San Francisco 49ers Phoenix Cardinals Los Angeles Raiders Buffalo Bills - 1-3 *New Orleans Saints Phoenix Cardinals	(JR) (G) (S) (LA) (S) (S)	L L W	6 7 10 10 30 <b>Chi</b> 31	0 21 12 13 13 <b>Opp</b> 34 20
1991 - 1 26 A 3 A 11 A 17 A 24 1992 A 10 A 15 A 23	*San Francisco 49ers Phoenix Cardinals Los Angeles Raiders Buffalo Bills  -1-3 *New Orleans Saints Phoenix Cardinals Pittsburgh Steelers Dallas Cowboys	(JR) (G) (S) (LA) (S) (S) (TM) (S)	L L W	6 7 10 10 30 <b>Chi</b> 31 17	0 21 12 13 13 <b>Opp</b> 34 20 28
1991 - 26 J 26 A 3 A 11 A 17 A 24 1992 - 4 A 10 A 15 A 23 A 28	*San Francisco 49ers Phoenix Cardinals Los Angeles Raiders Buffalo Bills  -1-3 *New Orleans Saints Phoenix Cardinals Pittsburgh Steelers Dallas Cowboys	(JR) (G) (S) (LA) (S) (S) (TM) (S)	L L W	6 7 10 10 30 <b>Chi</b> 31 17 17 20	0 21 12 13 13 <b>Opp</b> 34 20 28 13
1 26 A 3 A 11 A 17 A 24 A 10 A 15 A 23 A 28 A 28	#San Francisco 49ers Phoenix Cardinals Los Angeles Raiders Buffalo Bills  - 1-3  *New Orleans Saints Phoenix Cardinals Pittsburgh Steelers Dallas Cowboys  - 1-3	(JR) (G) (S) (LA) (S) (TM) (S) (TX)	L L W	6 7 10 10 30 <b>Chi</b> 31 17 17 20	0 21 12 13 13 <b>Opp</b> 34 20 28 13
1 26 A 3 A 11 A 17 A 24 A 10 A 15 A 23 A 28 A 28 A 8	#San Francisco 49ers Phoenix Cardinals Los Angeles Raiders Buffalo Bills  - 1-3  *New Orleans Saints Phoenix Cardinals Pittsburgh Steelers Dallas Cowboys  - 1-3  Philadelphia Eagles	(JR) (G) (S) (LA) (S) (TM) (S) (TX)	L L W	6 7 10 10 30 <b>Chi</b> 31 17 17 20 <b>Chi</b>	0 21 12 13 13 <b>Opp</b> 34 20 28 13 <b>Opp</b>

1994	- 4-0			Chi	Орр
A 5	Philadelphia Eagles	(S)	W	12	6
A 13	Arizona Cardinals	(TM)	W	16	0
A 22	*Kansas City Chiefs	(KC)	W	21	18
A 27	New York Giants	(S)	W	27	21
1995	- 1-3			Chi	Орр
A 4	Carolina Panthers	(S)	W	18	15
A 14	*Cleveland Browns	(CL)	L	13	55
A 20	Arizona Cardinals	(S)	L	16	17
A 24	Indianapolis Colts	(1)	L	7	29
1996	- 1-3			Chi	Орр
A 3	Carolina Panthers	(C)	L	12	30
A 11	Miami Dolphins	(S)	W	24	21
A 17	New Orleans Saints	(NO)	L	21	31
A 22	# Kansas City Chiefs	(S)	L	10	14
1997	- 2-3			Chi	Орр
J 27	**Pittsburgh Steelers	(DB)	L	17	30
A 2	Buffalo Bills	(BF)	W	20	17 ot
A 10	Miami Dolphins	(PP)	L	14	21
A 17	Arizona Cardinals	(S)	W	22	10
A 22	New Orleans Saints	(S)	L	7	13
1998	- N-4			Chi	Орр
A 8	Baltimore Ravens	(BA)	L	14	19
A 14	Arizona Cardinals	(TM)	L	24	27
A 21	Buffalo Bills	(S)	L	9	17
A 28	New York Jets	(S)	L	7	24
1000				<b>0</b> 1-1	
1999		(C)	14/	Chi	Opp
A 7	Indianapolis Colts	(S)	W	9	6
A 13	Pittsburgh Steelers	(TR)	L	23	30
A 21	St. Louis Rams Cleveland Browns	(S)	W	38	24
A 28	cieveland Browns	(CB)	L	24	35
2000	- 2-2			Chi	Орр
A 5	New York Giants	(NJ)	W	20	8
A 12	Cleveland Browns	(S)	W	19	6
A 19	Cincinnati Bengals	(CI)	L	20	24
A 26	Tennessee Titans	(S)	L	28	34
2001	- 1-3			Chi	Орр
A 4	Cincinnati Bengals	(S)	W	16	13 ot
A 11	Tennessee Titans	(AD)	L	24	27
A 18	Kansas City Chiefs	(KC)	L	9	10
A 25		(S)	L	20	24
2002	- 1-3			Chi	Орр
A 10	Denver Broncos	(IL)	L	3	27
A 16	St. Louis Rams	(AC)	W	19	17
A 23		(IL)	L	16	24
A 29	Miami Dolphins	(PP)	L	22	24
	- p	/	-		-

#### ALL-TIME PRESEASON RESULTS



A 9 Indianapolis Colts (IL) W 20 18 A 16 Denver Broncos (IL) L 10 15 A 23 Arizona Cardinals (TM) L 17 27 A 29 New England Patriots (CG) L 23 38 B 2004 -2-2 Chi Opp A 12 St. Louis Rams (EJ) W 13 10 ot A 27 loakland Raiders (S) L 10 25 A 27 New Orleans Saints (S) L 13 17 S 3 Cleveland Browns (S) L 10 25 A 27 New Orleans Saints (S) L 13 17 S 3 Cleveland Browns (S) L 10 25 A 27 New Orleans Saints (S) L 13 17 S 3 Cleveland Browns (S) L 10 25 A 27 New Orleans Saints (S) L 13 17 S 3 Cleveland Browns (S) L 10 25 A 27 New Orleans Saints (S) L 13 17 S 3 Cleveland Browns (S) L 10 25 A 27 New Orleans Saints (S) L 13 17 S 3 Cleveland Browns (S) L 10 25 A 27 New Orleans Saints (S) L 13 17 S 2005 -3-2 Chi Opp A 8 Miami Dolphins (CN) W 27 24 A 12 St. Louis Rams (EJ) L 13 17 A 29 Indianapolis Colts (I) W 24 17 A 20 Indianapolis Colts (I) W 24 17 A 26 Buffalo Bills (S) W 16 12 S 1 Cleveland Browns (S) L 6 16 2006 -2-2 Chi Opp A 11 San Francisco 49ers (S) W 24 3 A 25 Arizona Cardinals (S) L 16 23 A 13 Icleveland Browns (CB) L 16 23 A 13 Icleveland Browns (CB) W 20 19 A 11 Houston Texans (R) W 20 19 A 20 Indianapolis Colts (I) W 27 24 A 15 San Francisco 49ers (S) W 24 33 A 20 Cleveland Browns (CB) W 20 19 A 20 Indianapolis Colts (I) W 27 24 A 25 San Francisco 49ers (S) W 20 19 A 20 Indianapolis Colts (I) W 27 24 A 25 San Francisco 49ers (S) W 20 19 A 20 Indianapolis Colts (I) W 27 24 A 25 San Francisco 49ers (S) W 20 19 A 20 Indianapolis Colts (I) W 27 24 A 28 Cleveland Browns (S) L 6 18 A 29 Cleveland Browns (S) L 16 18 A 10 San Francisco 49ers (S) L 20 24 A 16 Seattle Seahawks (SS) L 26 29 A 28 Cleveland Browns (CB) W 16 10	2003	- 1-3			Chi	Орр	2	009	- 3-1			Chi	Орр
A 23 Arizona Cardinals (TM) L 17 27	A 9	Indianapolis Colts	(IL)	W	20	18	A	15	Buffalo Bills	(BF)	L	20	27
A 29 New England Patriots   CG   L 23   38	A 16	Denver Broncos	(IL)	L	10	15	A	22	New York Giants	(S)	W	17	3
Chi	A 23	Arizona Cardinals	(MT)	L	17	27	А	30	Denver Broncos	(IN)	W	27	17
A 12 St. Louis Rams   (E1) W 13 10 ot     A 12 St. Louis Rams   (E3) W 13 10 ot     A 21 San Francisco 49ers   (S) W 20 13     A 27 New Orleans Saints   (S) L 13 17     A 28 Arizona Cardinals   (S) L 9 14     S 3 Cleveland Browns   (CB) L 10 24     S 2 Cleveland Browns   (CB) L 10 13	A 29	New England Patriots	(CG)	L	23	38	S	3	Cleveland Browns	(S)	W	26	23
A 12 St. Louis Rams   (E1) W 13 10 ot     A 12 St. Louis Rams   (E3) W 20 13     A 21 San Francisco 49ers   (S) W 20 13     A 27 New Orleans Saints   (S) L 13 17     S 3 Cleveland Browns   (CB) L 10 24     S 2 Cleveland Browns   (CB) L 10 24     S 2 Cleveland Browns   (CB) L 10 13													
A 21 San Francisco 49ers (S) W 20 13 A 27 New Orleans Saints (S) L 13 17 S 3 Cleveland Browns (CB) L 10 24 S 2 Cleveland Browns (CB) L 10 13  2005 - 3-2	2004	- 2-2			Chi	Орр	2	010	- 0-4			Chi	Орр
A 27 New Orleans Saints (S) L 13 17	A 12	St. Louis Rams	(EJ)	W	13	10 ot	Α	14	San Diego Chargers	(SD)	L	10	25
CR   CR   CR   CR   CR   CR   CR   CR	A 21	San Francisco 49ers	(S)	W	20	13	A	21	Oakland Raiders	(S)	L	17	32
2005   -3-2   Chi   Opp	A 27	New Orleans Saints	(S)	L	13	17	Α	28	Arizona Cardinals	(S)	L	9	14
A 8 Miami Dolphins (CN) W 27 24 A 12 St. Louis Rams (E1) L 13 17 A 20 Indianapolis Colts (I) W 24 17 A 26 Buffalo Bills (S) W 16 12 S 1 Cleveland Browns (S) L 6 16	S 3	Cleveland Browns	(CB)	L	10	24	S	2	Cleveland Browns	(CB)	L	10	13
A 8 Miami Dolphins (CN) W 27 24 A 12 St. Louis Rams (E1) L 13 17 A 20 Indianapolis Colts (I) W 24 17 A 26 Buffalo Bills (S) W 16 12 S 1 Cleveland Browns (S) L 6 16													
A 12 St. Louis Rams (E1) L 13 17 A 20 Indianapolis Colts (II) W 24 17 A 26 Buffalo Bills (S) W 16 12 S 1 Cleveland Browns (S) L 6 16	2005	- 3-2					2	011	- 2-2				
A 20 Indianapolis Colts	A 8	Miami Dolphins	(CN)	W	27	24	A	13	Buffalo Bills	(S)	W	10	3
S	A 12	St. Louis Rams	(EJ)	L	13	17	Α	22	New York Giants	(NM)	L	13	41
S   Cleveland Browns   CS   L   6   7   7   7   7   7   7   7   7   7	A 20	Indianapolis Colts	(1)	W	24	17	Α	27	Tennessee Titans	(CO)	L	13	14
Color   Colo	A 26	Buffalo Bills	(S)	W	16	12	S	1	Cleveland Browns	(S)	W	24	14
A   11   San Francisco 49ers   (SF)   L   14   28     A   18   San Diego Chargers   (S)   W   24   3     A   31   Cleveland Browns   (CB)   W   20   7     A   31   Cleveland Browns   (CB)   W   20   7     A   11   Houston Texans   (R)   W   27   24     A   12   San Francisco 49ers   (S)   W   31   28     A   30   Cleveland Browns   (S)   L   9   19     A   7   Kansas City Chiefs   (S)   L   20   24     A   16   Seattle Seahawks   (SS)   L   3   31     A   9   Denver Broncos   (S)   L   3   31     A   9   Denver Broncos   (S)   L   3   31     A   9   Denver Broncos   (S)   U   3   31     A   12   Washington Redskins   (S)   W   33   31     A   12   Washington Redskins   (S)   W   33   31     A   12   Washington Redskins   (S)   W   33   31     A   12   Cleveland Browns   (CB)   W   20   17     A   20   Cleveland Browns   (CB)   W   20   17     A   21   San Francisco 49ers   (S)   W   20   7     A   9   Cerveland Browns   (CB)   W   20   17     A   17   Candina Panthers   (C)   L   17   24     A   18   San Diego Chargers   (S)   W   33   28     A   20   Indianapolis Colts   (I)   W   27   24     A   21   San Francisco 49ers   (S)   L   20   24     A   18   San Diego Chargers   (S)   W   33   31     A   22   Washington Redskins   (S)   W   33   31     A   22   Washington Redskins   (S)   W   33   31     A   27   New York Giants   (NM)   W   20   17     A   27   Vew York Giants   (NM)   W   20   17     A   27   Vew York Giants   (NM)   W   20   17     A   27   Vew York Giants   (NM)   W   20   17     A   27   Vew York Giants   (NM)   W   20   17     A   27   Vew York Giants   (NM)   W   20   17     A   27   Vew York Giants   (NM)   W   20   17     A   28   Calveland Browns   (S)   W   33   28     A   29   Calveland Browns   (S)   U   16   18     A   20   Calveland Browns   (S)   U   17   24     A   21   San Francisco 49ers   (S)   U   20   24     A   21   San Francisco 49ers   (S)   U   20   24     A   22   Vereland Browns   (S)   U   20   24     A   23   Calveland Browns   (S)   U   20   20     A   29   Clevelan	S 1	Cleveland Browns	(S)	L	6	16							
A 11 San Francisco 49ers (SF) L 14 28 A 18 San Diego Chargers (S) W 24 3 A 25 Arizona Cardinals (S) L 16 23 A 31 Cleveland Browns (CB) W 20 7  2007 - 3-1							2	012	- 3-1			Chi	Орр
A 18 San Diego Chargers (S) W 24 3 3	2006	- 2-2			Chi	Орр	Α	9	Denver Broncos	(S)	L	3	31
A 25 Arizona Cardinals (S) L 16 23 (CB) W 20 7  A 31 Cleveland Browns (CB) W 20 7  2007 - 3-1	A 11	San Francisco 49ers	(SF)	L	14	28	Α	22	Washington Redskins	(S)	W	33	31
CB   W   20   7   2007   3-1   Celeval Browns   CB   W   20   7   2007   3-1   Celeval Browns   CB   W   20   19   A   11   Houston Texans   CB   W   27   24   A   15   San Diego Chargers   CB   W   33   28   A   20   Indianapolis Colts   CB   W   31   28   A   25   San Francisco 49ers   CB   W   31   28   A   30   Cleveland Browns   CB   L   9   19	A 18	San Diego Chargers	(S)	W	24	3	A	27	New York Giants	(NM)	W	20	17
Part													20
Chi   Opp	A 25	Arizona Cardinals	(S)	L	16	23	S	1	Cleveland Browns	(CB)	W	28	
A 11 Houston Texans (R) W 20 19 A 20 Indianapolis Colts (I) W 27 24 A 25 San Francisco 49ers (S) W 31 28 A 30 Cleveland Browns (S) L 9 19  Chi Opp  A 7 Kansas City Chiefs (S) L 20 24 A 16 Seattle Seahawks (SS) L 26 29 A 21 San Francisco 49ers (S) L 30 37				_			S	1	Cleveland Browns	(CB)	W	28	
A 20 Indianapolis Colts (I) W 27 24 A 23 Oakland Raiders (O) W 34 26 A 25 San Francisco 49ers (S) W 31 28 A 29 Cleveland Browns (S) L 16 18 A 30 Cleveland Browns (S) L 9 19 All-time Preseason Record: 230-166-8 (.579)  2008 -1-3 Chi Opp A 7 Kansas City Chiefs (S) L 20 24 A 16 Seattle Seahawks (SS) L 26 29 A 21 San Francisco 49ers (S) L 30 37				_				-		(CB)	W		Орр
A 25 San Francisco 49ers (S) W 31 28 A 30 Cleveland Browns (S) L 9 19  2008 -1-3	A 31	Cleveland Browns		_	20	7	2	013	- 2-2			Chi	
A 30 Cleveland Browns (S) L 9 19  2008 -1-3	A 31	Cleveland Browns	(CB)	W	20 Chi	7 <b>Opp</b>	2 A	<b>013</b>	- 2-2 Carolina Panthers San Diego Chargers	(C)	L	<b>Chi</b> 17	24
All-time Preseason Record: 230-166-8 (.579)  2008 -1-3	A 31  2007  A 11	Cleveland Browns  - 3-1  Houston Texans	(CB)	W	20 Chi	7 <b>Opp</b> 19	2 A	<b>013</b> 9 15	- 2-2 Carolina Panthers San Diego Chargers	(C) (S)	L W	<b>Chi</b> 17 33	24 28
A 7 Kansas City Chiefs (S) L 20 24 A 16 Seattle Seahawks (SS) L 26 29 A 21 San Francisco 49ers (S) L 30 37	A 31  2007  A 11  A 20	Cleveland Browns  - 3-1  Houston Texans Indianapolis Colts	(CB) (R) (I)	W W W	20 <b>Chi</b> 20 27	7 <b>Opp</b> 19 24	2 A A	9 15 23	- 2-2 Carolina Panthers San Diego Chargers Oakland Raiders	(C) (S) (O)	L W	17 33 34	24 28 26
A 7 Kansas City Chiefs (S) L 20 24 A 16 Seattle Seahawks (SS) L 26 29 A 21 San Francisco 49ers (S) L 30 37	A 31  2007  A 11  A 20  A 25	- 3-1 Houston Texans Indianapolis Colts San Francisco 49ers	(CB) (R) (I) (S)	W W W	20 Chi 20 27 31	7 <b>Opp</b> 19 24 28	2 A A A	9 15 23 29	- 2-2 Carolina Panthers San Diego Chargers Oakland Raiders Cleveland Browns	(C) (S) (O) (S)	L W W L	Chi 17 33 34 16	24 28 26
A 16 Seattle Seahawks (SS) L 26 29 A 21 San Francisco 49ers (S) L 30 37	A 31  2007  A 11  A 20  A 25  A 30	- 3-1  Houston Texans Indianapolis Colts San Francisco 49ers Cleveland Browns	(CB) (R) (I) (S)	W W W	20 Chi 20 27 31 9	7  Opp 19 24 28 19	2 A A A	9 15 23 29	- 2-2 Carolina Panthers San Diego Chargers Oakland Raiders Cleveland Browns	(C) (S) (O) (S)	L W W L	Chi 17 33 34 16	24 28 26
A 21 San Francisco 49ers (S) L 30 37	A 31  2007 A 11 A 20 A 25 A 30  2008	Cleveland Browns  - 3-1  Houston Texans Indianapolis Colts San Francisco 49ers Cleveland Browns  - 1-3	(CB) (R) (I) (S) (S)	W W W L	20 Chi 20 27 31 9 Chi	7  Opp 19 24 28 19 Opp	2 A A A	9 15 23 29	- 2-2 Carolina Panthers San Diego Chargers Oakland Raiders Cleveland Browns	(C) (S) (O) (S)	L W W L	Chi 17 33 34 16	24 28 26
	A 31  2007  A 11  A 20  A 25  A 30  2008  A 7	- 3-1  Houston Texans Indianapolis Colts San Francisco 49ers Cleveland Browns - 1-3  Kansas City Chiefs	(CB) (R) (I) (S) (S)	W W W L	20 Chi 20 27 31 9 Chi 20	7  Opp 19 24 28 19 Opp 24 4	2 A A A	9 15 23 29	- 2-2 Carolina Panthers San Diego Chargers Oakland Raiders Cleveland Browns	(C) (S) (O) (S)	L W W L	Chi 17 33 34 16	24 28 26
A 28 Cleveland Browns (CB) W 16 10	A 31  2007  A 11  A 20  A 25  A 30  2008  A 7  A 16	- 3-1  Houston Texans Indianapolis Colts San Francisco 49ers Cleveland Browns  - 1-3  Kansas City Chiefs Seattle Seahawks	(CB) (R) (I) (S) (S) (S) (SS)	W W W L	20  Chi 20 27 31 9  Chi 20 26	7  Opp 19 24 28 19 Opp 24 28 29	2 A A A	9 15 23 29	- 2-2 Carolina Panthers San Diego Chargers Oakland Raiders Cleveland Browns	(C) (S) (O) (S)	L W W L	Chi 17 33 34 16	24 28 26
	A 31  2007  A 11  A 20  A 25  A 30  2008  A 7  A 16  A 21	- 3-1  Houston Texans Indianapolis Colts San Francisco 49ers Cleveland Browns  - 1-3  Kansas City Chiefs Seattle Seahawks San Francisco 49ers	(CB) (R) (I) (S) (S) (S) (SS) (SS)	W W W L	20 Chi 20 27 31 9 Chi 20 26 30	7  Opp 19 24 28 19  Opp 24 29 37	2 A A A	9 15 23 29	- 2-2 Carolina Panthers San Diego Chargers Oakland Raiders Cleveland Browns	(C) (S) (O) (S)	L W W L	Chi 17 33 34 16	24 28 26

<sup>\*</sup> Indicates Monday Night Football

#### **WRIGLEY RECORD**

The Bears' all-time record at Wrigley Field stands at 221-89-22, a total of 332 games, 330 as the home team. (Two of those victories came with the Bears as the "road" team: twice in 1920 against the Chicago Tigers). The 330 Bears' home games at Wrigley Field appears to be a National Football League record, though unofficial. The Bears-Wrigley connection edges out Cleveland's Municipal Stadium as host for 324 home games of the Cleveland Browns, from 1950 through 1995. As the reincarnation of the Cleveland Browns play in a new stadium since their return in 1999, the Bears-Wrigley "record" appears safe.

In fact, Wrigley Field has hosted a total of 342 NFL games: 330 Bears home games, five home games of the Chicago Tigers in 1920, and seven home games of the Chicago Cardinals in 1931 and 1932. Besides the Browns' 324 home games at Cleveland's Municipal Stadium, the Cleveland Indians played two home games there in 1931, and the Cleveland Rams played sixteen home contests in 1937 and 1939-1941. Municipal Stadium appears to have hosted a total of 342 total NFL games-same as Wrigley Field.

<sup>\*\*</sup> American Bowl game (overseas)

<sup>#</sup> Game terminated in 3rd quarter due to lightning.

<sup>†</sup> See page 430 for stadium codes.



#### CHICAGO BEARS ALL-TIME PLAYOFF SUMMARY

Date	Game	Winner	Loser	Chi-Opp	Site
12-17-33	NFL Championship	BEARS	NY Giants	23-21	Wrigley Field
12-9-34	NFL Championship	NY Giants	BEARS	13-30	Polo Grounds
12-12-37	NFL Championship	Washington	BEARS	21-28	Wrigley Field
12-8-40	NFL Championship	BEARS	Washington	73-0	Griffith Stadium
12-14-41	Conference Championship	BEARS	Green Bay	33-14	Wrigley Field
12-21-41	NFL Championship	BEARS	NY Giants	37-9	Wrigley Field
12-13-42	NFL Championship	Washington	BEARS	6-14	Griffith Stadium
12-26-43	NFL Championship	BEARS	Washington	41-21	Wrigley Field
12-15-46	NFL Championship	BEARS	NY Giants	24-14	Polo Grounds
12-17-50	Conference Championship	LA Rams	BEARS	14-24	LA Coliseum
12-30-56	NFL Championship	NY Giants	BEARS	7-47	Yankee Stadium
12-29-63	NFL Championship	BEARS	NY Giants	14-10	Wrigley Field
12-26-77	NFC Divisional	Dallas	BEARS	7-37	Texas Stadium
12-23-79	NFC Wild Card	Philadelphia	BEARS	17-27	Veterans Stadium
12-30-84	NFC Divisional	BEARS	Washington	23-19	RFK Memorial
1-6-85	Conference Championship	San Francisco	BEARS	0-23	Candlestick Park
1-5-86	NFC Divisional	BEARS	NY Giants	21-0	Soldier Field
1-12-86	Conference Championship	BEARS	LA Rams	24-0	Soldier Field
1-26-86	Super Bowl XX	BEARS	New England	46-10	Louisiana Superdome
1-3-87	NFC Divisional	Washington	BEARS	13-27	Soldier Field
1-10-88	NFC Divisional	Washington	BEARS	17-21	Soldier Field
12-31-88	NFC Divisional	BEARS	Philadelphia	20-12	Soldier Field
1-8-89	Conference Championship	San Francisco	BEARS	3-28	Soldier Field
1-6-91	First Round	BEARS	New Orleans	16-6	Soldier Field
1-13-91	NFC Divisional	NY Giants	BEARS	3-31	Giants Stadium
12-29-91	First Round	Dallas	BEARS	13-17	Soldier Field
1-1-95	First Round	BEARS	Minnesota	35-18	HHH Metrodome
1-7-95	NFC Divisional	San Francisco	BEARS	15-44	Candlestick Park
1-19-02	NFC Divisional	Philadelphia	BEARS	19-33	Soldier Field
1-15-06	NFC Divisional	Carolina	BEARS	21-29	Soldier Field
1-14-07	NFC Divisional	BEARS	Seattle	27-24 (ot)	Soldier Field
1-21-07	Conference Championship	BEARS	New Orleans	39-14	Soldier Field
2-4-07	Super Bowl XLI	Indianapolis	BEARS	17-29	Dolphin Stadium
1-16-11	NFC Divisional	BEARS	Seattle	35-24	Soldier Field
1-23-11	Conference Championship	Green Bay	BEARS	14-21	Soldier Field

### **THE PLAYOFFS**

	Ві	EARS IN I
Bears vs.:	Carolina	0-1 (.000)
	Dallas	0-2 (.000)
	Green Bay	1-1 (.500)
	Indianapolis	0-1 (.000)
	Los Angeles Rams	1-1 (.500)
	Minnesota	1-0 (1.000)
	New England	1-0 (1.000)
	New Orleans	2-0 (1.000)
	New York Giants	5-3 (.625)
	Philadelphia	1-2 (.333)
	San Francisco	0-3 (.000)
	Seattle	2-0 (1.000)
	Washington	3-4 (.429)

Playoff record: 17-18 (.486)

Record at home: 12-8 (.600)

NFL Championship/Super Bowl game record: 7-5 (.583)

NFC Central Division Championships: 1984, 85, 86, 87, 88, 90, 2001

NFC North Division Championships: 2003, 05, 06, 10



1963 N	IFL	Cha	amp	ioi	nshi	p		Chi	cag	jo B	ea	rs 1	14, No	ew York	Gia	nts	10
December	29, 1	963	V	Vrigl	ey Fiel	d	ŀ	Attend	lance	: 45,8	01		Weath	er: 11 degrees	; wind	d W 11	mph
Obi B			1		2	3	4		Fina				TEAN	STATISTICS		СНІ	NY
Chicago Bears N.Y. Giants			7 7		0	7 0	0		14 10				Total	First Downs		14	1
														By Rushing		6	
-	<b>ay</b> fford	14-vai	d nas	s fror	n Tittle	(Chandler I	kick)			7	CHI O			By Passing		7	
CHI 1 W	ade 2	-yard	run (J	enck	s kick)	(=::=:=:=:	,			7	7			By Penalty		1	
			/ard fie run (Je							10 10	7 14			Third Down: Mo	d/Att.	5/15	7/1
J.II	uuc i	julu	(30		, KIOK)									Third Down: Eff	f.	33%	50
			EIN	AI IN	וחועוחו	JAL STATIST	rice						Total	Net Yards		222	26
			FIN	AL III	יטוייוטו	JAL STATIST	1103							Total Offensive	Play	s 60	6
Chicago Bear	s					New Yo	rk Gia	ants						Average Per Pl	ay	3.7	3.
RUSHING	NO	YDS	AVG	LG	TD	RUSHING		NO	YDS	AVG	LG	TD	Net Y	ards Rushing		93	12
Bull	13	42	3.2	12	0	Morrison		18	61	3.4	20	0		Total Rushing I	Plays	31	3
Wade	8	34	4.3	12	2	King		9	39	4.3	10	0		Avg. Per Rush		3.0	3.4
Galimore	7	12	1.7	7	0	McElhenn	y	7	19	2.7	8	0	Net Y	ards Passing		129	14
Marconi	3	5	1.7	3	0	Webster		3	7	2.3	6	0		Sacked/Yards	Lost	1/9	1/
						Tittle		1	2	2.0	2	0		Gross Yards Pa		-	14
														AttCompInt.		8-10-0	
RECEIVING	NO	YDS	AVG	LG	TD	RECEIVING	3	NO	YDS	AVG	LG	TD		Completion Pc		35.7	36.
Marconi	3	64	21.3	34	0	Gifford		3	45	15.0	16	1		s/Average		7/40.9	
Ditka	3	38	12.7	15	0	Morrison		3	18	6.0	11	0		lties/Yards		5/35	3/2
Morris	2	19	9.5	11	0	Thomas		2	46	23.0	36	0		oles/Lost		2/2	2/
Coia	1	22	22.0	22	0	McElhenn	y	2	20	10.0	12	0		Goals		28, 34	<u>13</u> , 3
Bull	1	-5	-5.0	-5	0	Webster		1	18	18.0	18	0	_ Der	notes Converte	ed Fie	eld Goal	
INTERCEPTIONS	NO	YDS	AVG	LG	TD	INTERCEP	TIONS	NO	YDS	AVG	LG	TD		Chicago Bears	Start	ing Line	eups
L. Morris	1	61	61.0	61	0	None								J. Farrington	LE		adovic
O'Bradovich	1	10	10.0	10	0									H. Lee	LT	S. Jon	
McRae	1	0	0.0	0	0									T. Karras	RT	F. Willi	
Petitbon	1	0	0.0	0	0									M. Pyle	RE	D. Atki	
Whitsell	1	0	0.0	0	0									R. Davis		J. Fort	
														B. Wetoska		B. Geo	-
PUNTING NO	YDS	AVG	LG I	N20	ТВ	PUNTING	NO	YDS	AVG	LG	N20	TB		M. Ditka		L. Mori	
Green 7	286	40.9	48	3	0	Chandler	4	173	43.3	52	2	0	1	B. Wade		B. McF D. Whi	
														J. Morris	LS		
PUNT RETURNS	NO	YDS	AVG	LG	TD	PUNT RET	URNS	NO	YDS	AVG	LG	TD		W. Galimore  J. Marconi	RS	R. Peti	
J. Morris	2	5	2.5	3	0	McElhenn	у	2	19	9.5	10	0	гв	J. Marcuii	кэ	R. Tay	IUI
Taylor	1	0	0.0	0	0	Dove		1	2	2.0	2	0	Ne	ew York Giants	Star	ting Lir	neups
KICKOFF RET.	NO	YDS	AVG	LG	TD	KICKOFF F	RET.	NO	YDS	AVG	LG	TD		D. Shofner	LE	J. Kato	-
Martin	1	11	11.0	11	0	Dove		2	50	25.0	26	0		R. Brown	LT		izelews
Bull	2	24	12.0	14	0	McElhenn	у	1	47	47.0	47	0		D. Dess		J. LoVe	
PASSING (CHI)	AT	т	сом	D	YDS	PCT	TD	INT	L	3	SK/Y	ne		G. Larson	RE	A. Rob	
Wade	2		COIWII		138	35.7	0	0	34		1/9			B. Bolin		J. Hille	
wate	2	J	- 11	J	130	JJ./	U	U	34	*	1/9	,		J. Stroud		S. Huft	
PASSING (NYG)	AT	т	сом	D	YDS	PCT	TD	INT	L	3	SK/Y	ne		J. Walton		T. Sco	
	2			1	147	37.9	1	5	30		1/7		1 -	Y.A. Tittle F. Gifford		E. Barr	
		_			1-1	37.3		J	01	_	1//		I HI		PHR	D. Lyn	CU
Fittle Griffing		1		0	0	0.0	0	0		)	0/0			P. King	LS	D. Pes	



19	77 I	NFC	Div	isio	na				Da	alla	s C	ow	bo!	ys 3	7, Chicag	о В	ears	s 7
Dec	embe	r 26, 1	1977	1	exas	s Stad	ium	A	Attenc	lance	: 64,7	58		Weath	er: 46 degrees	s; win	d S 12	mph
				1		2	3	4		Fina	-			TEA	M STATISTICS		СНІ	DAI
Chicago E Dallas Cov				7		0 10	0 17	7 3		37				Tota	al First Downs		15	20
	-														By Rushing		4	13
		<b>lay</b> enniso	on 2-y	ard ru	n (He	errera k	(ick)				<b>:НІ</b> О	<b>DA</b> I	-		By Passing		9	7
	2 0	uPree	28-ya	ard pa	ss fro	om Sta	ubach (Herr	era kic	k)		0	14			By Penalty		2	C
		errera orsett				al rrera k	ick)				0 0	17 24			Third Down: M			3/9
	3 H	errera	31-ya	rd fiel	d goa	al					0	27			Third Down: Ef	f.	20%	339
		orsett errera				era kic al	K)				0 0	34 37		Tota	al Net Yards		224	365
							vellini (Thon	nas kic	k)		7	37			Total Offensive			64
															Average Per P	lay	4.0	5.7
				FIN	AL IN	IDIVID	UAL STATIST	rics						Net	Yards Rushing		81	233
Chicago	Roa	re					Dallas C	`owb	ove						Total Rushing	Plays		48
RUSHING	реа		YDS	AVG	LG	TD	RUSHING	JUWDI	-	YDS	AVG	LG	TD		Avg. Per Rush		3.0	4.8
Payton		19	60	3.1	11	0	Dorsett		17	85		23t	2	Net	Yards Passing		143	132
Harper		5	11	2.2	6	0	Newhous	۵	16	80	5.0	19	0		Sacked/Yards		3/34	2/2
Earl		2	6	3.0	3	0	Dennison	_	8	40	5.0	11	1		Gross Yards P		-	134
Avellini		1	4	4.0	4	0	Staubach		4	25	6.2	11	0		AttCompInt.		5-15-4	14-8-1
							Brinson		3	3	1.0	3	0	Door	Completion Po		60.0 <b>6/42.5</b>	57.1 <b>3/37.0</b>
															alties/Yards		4/43	3/37.0
RECEIVING	à	NO	YDS	AVG	LG	TD	RECEIVING	G	NO	YDS	AVG	LG	TD		ibles/Lost		3/3	2/2
Schubert		5	69	13.8	34t	1	D. Pearso	n	2	38	19.0	31	0		d Goals			21, 31, 2
Payton		3	33	11.0	20	0	Dorsett		2	37	18.5	32	0		enotes Convert	od Fio		
Scott		3	29	9.7	15	0	DuPree		1	28	28.0	28t	1					
Latta		2	25	12.5	16	0	Newhous	e	1	13	13.0	13	0		Chicago Bears	Start	ina Line	eups
Earl		1	15	15.0	15	0	Richards		1	12	12.0	12	0	WR	B. Rather	LE	_	tenstine
Harper		1	6	6.0	6	0	Brinson		1	6	6.0	6	0	LT	T. Albrecht	LT	J. Osb	orne
														LG	N. Jackson	RT	R. Ryd	alch
INTERCEP	TIONS		YDS	AVG	LG	TD	INTERCEP	TIONS		YDS	AVG		TD	С	D. Peiffer	RE	B. Nev	vsome
Livers		1	8	8.0	8	0	Waters		3	53	17.7	25	0	RG	R. Sorey	LLB	D. Buft	fone
							Lewis		1	23	23.0	23	0	RT	D. Lick	MLB	T. Hick	s
														TE	G. Latta	RLB	W. Bry	ant
PUNTING	NO		AVG		N20	ТВ	PUNTING	NO		AVG		IN2O	ТВ	WR	J. Scott	LCB	A. Ellis	
Parsons	6	255	42.5	52	0	1	D. White	3	III	37.0	41	1	0	QB	B. Avellini	RCB	V. Live	ers
							PUNT RET	UDNC	NO	YDS	AVG	LG	TD	RB	R. Harper	SS	G. Fen	cik
PUNT RET	URNS		YDS	AVG	LG	TD	Johnson	UKNS	3	26	8.7	13	0	RB	W. Payton	FS	D. Plar	nk
Schubert		1	7	7.0	7	0	Hill		1	12	12.0	12	0					
											12.0	12	Ü		Dallas Cowboys	Star	ting Lin	eups
KICKOFF F	ET	NO	vne	AVG	LG	TD	KICKOFF F	RFT.	NΩ	YDS	ΔVG	IG	TD	WR	G. Richards	LE	E. Jone	es
Waltersch		4	98	24.5	40	0	Brinson		1		28.0		0	LT	R. Neely	LT	J. Pugl	h
Payton	iciu	3	57	19.0	27	0	Johnson		1		16.0		0	LG	H. Scott	RT	R. Whi	te
Musso		1		7.0	7	0								С	J. Fitzgerald	RE	H. Mar	tin
														RG	T. Rafferty			derson
PASSING	(CHI)	AT		COM		YDS	PCT	TD	INT	LG		SK/Y		RT	P. Donovan		B. Brei	-
Avellini		2	5	1	5	177	60.0	1	4	34	t	3/3	14	TE	B. DuPree		D.D. Le	
			_		_									WR	D. Pearson		B. Bair	
PASSING		AT.		COM		YDS	PCT	TD .	INT	LG		SK/Y		QB	R. Staubach		A. Kyle	
Staubach			3		8	134	61.5	1	1	32	_	2/2	:	RB	T. Dorsett	SS	C. Wat	ters
D. White			1		0	0	0.0	0	0	(		0/0		RB	R. Newhouse	FS	C. Harı	

## PLAYOFF SUMMARY



19	<b>79</b> I	NFC	Wi	ldca	ard			Phi	la <u>d</u>	elpi	hi <u>a</u>	Ea	gles	s <b>2</b> 7	, Chicago	Ве	ears	17
		er 23,					tadium				: 70,7		_		er: 45 degrees			
				1	ı	2	3	4		Fina	ıl			TEA	M STATISTICS		СНІ	PHI
Chicago E				7		10	0	0		1				Total	al First Downs		15	18
Philadelpl	nia Ea	gies		7		3	7	10		2	/				By Rushing		7	8
		lay									CHI	PH	I		By Passing		7	8
						from Ja nas kic	iworski (Fran sk)	klin kic	k)		0 7	7 7			By Penalty		1	2
PHI	2 F	ranklir	1 29-y	ard fie	ld go	al					7	10			Third Down: Mo	d/Att.	4/14	5/13
		ayton homas				nas kic	k)				14 17	10 10			Third Down: Eff		29%	38%
							aworski (Frar	nklin kid	ck)		17	17		Total	al Net Yards		241	315
							worski (Franl	klin kick	()		17	24			Total Offensive	Plays	s 60	63
PHI	4 F	ranklir	1 34-y	ard ne	ia go	aı					17	27			Average Per Pl	-	4.0	5.0
														Net	Yards Rushing	-,	99	139
				FIN	AL IN	IDIVIDI	UAL STATIS	rics							Total Rushing I	Plavs	29	37
Chicago	Bea	rs					Philade	lphia	Eagl	es					Avg. Per Rush	, -	3.4	3.8
RUSHING			YDS	AVG	LG	TD	RUSHING		_	YDS	AVG	LG	TD	Net	Yards Passing		142	176
Payton		16	67	4.2	12	2	Montgom	erv	26	87	3.4	12	0		Sacked/Yards	ost	1/0	3/28
Williams		10	23	2.3	12	0	Harris	,	8	33	4.1	16	0		Gross Yards Pa			204
McClendo	ın	2	6	3.0	3	0	Jaworski		3	19	6.3	20	0		AttCompInt.	-		23-12-1
Phipps		1	3	3.0	3	0	Javoroki		·		0.0		Ü		Completion Pct		43.3	52.2
														Pur	ts/Average			4/40.5
RECEIVING	3	NO	YDS	AVG	LG	TD	RECEIVIN	G	NO	YDS	AVG	LG	TD		alties/Yards	•	4/35	4/46
Payton	-	3	52	17.3	31	0	Carmicha		6	111	18.5		2		nhles/Lost		1/1	4/2
Watts		3	42	14.0	19	0	Campfield		2	70	35		1	Fiel	d Goals	:	30, 50	29, 34
Baschnad	ıel	3	38	12.7	15	0	Montgom		2	0	0.0	8	0	_ D	enotes Converte			
Latta	,	2	6	3.0	4	0	Harris	,	1	15	15.0	15	0					
Williams		2	4	2.0	4	0	Smith		1	8	8.0	8	0		Chicago Bears	Starti	ina Lina	euns
														WR	-	LE	D. Han	•
INTERCEP	TIONS	NO	YDS	AVG	LG	TD	INTERCEP	TIONS	NO	YDS	AVG	LG	TD	LT	T. Albrecht	LT	J. Osbo	
Ellis		1	25	25.0	25	0	Howard		1	0	0.0	0	0	LG	N. Jackson	RT	A. Paq	e
							Edwards		1	5	5.0	5	0	С	D. Neal	RE	M. Har	tenstine
														RG	R. Sorey	LLB	J. Mucl	ensturm
PUNTING	NO	YDS	AVG	LG I	N20	тв	PUNTING	NO	YDS	AVG	LG	IN20	тв	RT	D. Lick	MLB	T. Hick	S
Parsons	6	234	39.0	47	1	0	Runager	4	162	40.5	50	2	0	TE	M. Cobb	RLB	G. Can	npbell
							_							WR	B. Baschnagel	LCB	T. Sch	midt
PUNT RET	URNS	NO	YDS	AVG	LG	TD	PUNT RET	URNS	NO	YDS	AVG	LG	TD	QB	M. Phipps		A. Ellis	
Waltersch	neid	0	0	0.0	0	0	Henry		4	51	12.8	34	0	НВ	W. Payton	SS	G. Fen	cik
							,							FB	D. Williams	FS	D. Plar	ık
KICKOFF F	RET.	NO	YDS	AVG	LG	TD	KICKOFF F	RET.	NO	YDS	AVG	LG	TD					
Waltersch	nied	3	66	22.0	24	0	Henry		3	76	25.3	29	0	Pi	iladelphia Eagl	es Sta	arting I	ineups
Watts		2	31	15.5	22	0	,							WR	H. Carmichael		_	nphrey
Baschnag	jel	1	27	27.0	27	0								LT	S. Walters	MG	C. Johi	
														LG	W. Key	RE	C. Hair	ston
PASSING	(CHI)	AT	т	сом	P	YDS	PCT	TD	INT	L	G	SK/\	/DS	С	G. Morriss		J. Bunt	
Phipps	,	3	-	1	3	142	43.3	0	2	3	_	1/0		RG	W. Peoples		J. Robi	-
						-			-	_		,		RT	J. Sisemore	RILB	F. LeM	aster
PASSING	(PHI)	AT	т	сом	P	YDS	PCT	TD	INT	L	G	SK/\	/DS	TE	K. Krepfle		R. Wilk	
Jaworski	,	2	-		2	204	52.2	3	1	63		3/2		WR	C. Smith	LCB	B. Hov	ard
		_						-	·	50		-/-		QB	R. Jaworski		H. Edw	

FS J. Sciarra

**HB** W. Montgomery **SS** R. Logan

FB L. Harris



1984	1 1	IFC	Div	visi	ona	al	C	hica	go	Bea	rs :	23,	Wa	ashi	ngton Re	dsl	kins	19
Decem	ber	30,	1984		RFK I	Memoi	ial	ļ	Attend	dance	: 55,4	431		Weath	er: 57 degrees	s; win	d N 12	mph
				1		2	3	4		Fina	l			TEA	M STATISTICS		СНІ	WA
Chicago Bear		leina		0		10	13	0		23				Tota	al First Downs		13	2
Washington F	(eas	KINS		3	i	0	14	2		19	1				By Rushing		5	
Team Q	Pla										HI	WAS	;		By Passing		7	
WAS 1 CHI 2				ard fie ard fie							D 3	3			By Penalty		1	
CHI 2	Dui	nsmo	ore 19	yard p	oass	from P	ayton (Tho		k)	1	0	3			Third Down: M	d/Att.	3/13	6/
CHI 3 WAS 3						Fuller eley kid	(kick failed	)			6 6	3 10			Third Down: Et	f.	23%	38
CHI 3	Mc	Kinno	on 16-	yard p	ass	from Fi	uller (Thom	as kick)		2	23	10		Tota	al Net Yards		310	3
NAS 3 NAS 4				d run ( safety	Mose	eley kid	ck)				:3 :3	17 19			Total Offensiv	e Play	s 57	
WAO 4		2010	ukco .	Juicty						-	.0	10			Average Per P	lay	5.4	4
				FIN	IAL II	NDIVID	UAL STATIS	STICS						Net	Yards Rushing		114	
															Total Rushing	Plays	35	
Chicago Be	ars	3					Washir	ngton	Reds	kins					Avg. Per Rush		3.3	3
RUSHING		NO	YDS	AVG	LG	TD	RUSHING	ì	NO	YDS	AVG	LG	TD	Net	Yards Passing		196	2
Payton		24	104	4.3	12	0	Riggins		21	50	2.4	8	2		Sacked/Yards	Lost	5/34	7/4
Suhey		7	7	1.0	6	0	Theisma		5	38	7.6	13	0		Gross Yards P	assing	230	29
Fuller		2	5	2.5	5	0	Washing	ton	1	5	5.0	5	0		AttCompInt	. 1	7-10-0	42-22
C. Thomas		1	5	5.0	5	0									Completion Po	t.	58.8	52
Finzer		1	-7	-7.0	-7	0								Pun	ts/Average	į	5/39.4	5/36
														Pen	alties/Yards		6/34	7/
RECEIVING			YDS	AVG	LG	TD	RECEIVIN	IG		YDS	AVG		TD	Fun	bles/Lost		2/1	3
McKinnon		4	72	18.0	36	1	Monk		10	122	12.2	35	0	Fiel	d Goals		<u>34</u>	<u>25,</u>
Gault		1		75.0		1	Muhamn	nad	5	62	12.4	23	0	_ De	notes Convert	ed Fie	ld Goal	
Suhey		1		33.0	33	0	Didier		4	85	21.3	29	0					
Dunsmore C. Thomas		1	19	19.0	19t 13	0	Washing Warren	ton	2	12	6.0	8	0		Chicago Bears	Start	ing Line	eups
Payton		1	12	13.0 12.0	12	0	wanen			- 11	11.0	- 11	U	WR	W. Gault	LE	M. Har	
Moorehead		1	6	6.0	6	0								LT	J. Covert	LT	S. McN	
vioorerieau			U	0.0	U	U								LG	M. Bortz	RT	D. Han	
NTERCEPTION	15	NO	YDS	AVG	LG	TD	INTERCE	PTIONS	NΩ	YDS	AVG	LG	ΤN	С	J. Hilgenberg	RE	R. Den	
Richardson		1	0	0.0	0	0	None	110110						RG	K. Becker		0. Wils	
world door		·	Ü	0.0	Ü	Ü	Home							RT	K. Van Horne		M. Sin	_
PUNTING N	0	YDS	AVG	LG I	N20	тв	PUNTING	NO	YDS	AVG	LG	IN20	тв	TE	E. Moorehead			
	5		39.4	45	3	0	Hayes	5		36.8	45	3	0	WR	D. McKinnon		M. Rich	
							,							QB	S. Fuller		T. Schi	miat
PUNT RETURN	s	NO	YDS	AVG	LG	TD	PUNT RE	TURNS	NO	YDS	AVG	LG	TD	FB	M. Suhey	SS	T. Bell	oik
isher		2	17	8.5	11	0	Nelms		3	29	9.7	20	0	RB	W. Payton	гэ	G. Fen	CIK
														Wa	shington Redsl	rine C	tortina	Linou
CICKOFF RET.		NO	YDS	AVG	LG	TD	KICKOFF	RET.	NO	YDS	AVG	LG	TD		C. Muhamma		C. Man	
Bault		3	74	24.6	29	0	Nelms		4	77	19.3	27	0	TE	C. Didler	LT	D. Butz	
							Kane		1	10	10.0	10	0	LT	J. Jacoby	RT	D. Gran	
							Griffin		1	0	0.0	0	0	LG	R. Grimm	RE	D. Man	
							Coleman		0	25	25.0	25	0	C	R. Donnalley		M. Kau	-
							1							RG	K. Huff		N. Olke	
PASSING (CHI Fuller	)	AT		COM		YDS	PCT	TD	INT	LG		SK/Y		RT	M. May		R. Milo	
		15	2		9 1	211 19	60.0 50.0	2	0	751 191		5/3 0/0		TE	D. Warren		D. Gree	
									-	.01		2, 3					o. uice	
														WP	A. Monk	RCR	V. Dea	n
Payton Passing (WA	S)	AT	т	СОМ	P	YDS	PCT	TD	INT	LG	i	SK/Y	DS	WR OB	A. Monk J. Theismann		V. Dea K. Coff	



198	84 I	NFC	Ch	amı	pio	nsh	ıp	San	Fra	inc	SC	o 4	9er	's 23	, Chicag	οВ	ears	0
Janu	ary 6	, 1985	5	C	Cand	lestic	k Park	A	ttend	lance	: 61,0	40		We	ather: 52 deg	rees	wind l	light
				1		2	3	4		Fina	ı			TEAM	STATISTICS		СНІ	s
Chicago B		0		0		0	0 7	0 10		(				Total	First Downs		13	2
San Franc	ISCO 4	sers		3	5	3	/	10		23	5				By Rushing		9	
eam (	-	lay									HI	SF			By Passing		3	1
SF 1 SF 2				ard fie yard fie							0 0	3 6			By Penalty		1	
SF 3	Tyle	er 10-y	ard ru	ın (We	rschi	ng kic					0	13		1	Third Down: Mo	d/Att.	5/16	4/
SF 4 SF 4				d pass yard fi			tana (Werso	hing k	ick)		0 0	20 23		1	Third Down: Eff		31%	36
, ,	***	JUITIN	g 0	yara m	ciu g	oui					0	20		Total	Net Yards		186	38
				EIM	A1 1N	חועום	UAL STATIST	rice						1	Total Offensive	Play	s 63	6
				FIN	AL III	טועוטו	UAL STATIS	1165							Average Per Pla	-	3.0	5.
Chicago	Bea	rs					San Fra	ncisc	o 49	ers					ards Rushing		149	15
RUSHING		NO	YDS	AVG	LG	TD	RUSHING		NO	YDS	AVG	LG	TD		Fotal Rushing F	Plavs	32	2
Payton		22	92	4.2	20	0	Tyler		10	68	6.8	25	1		Avg. Per Rush	,	4.7	5.
uller		6	39	6.5	23	0	Craig		8	44	5.5	39	0		ards Passing		37	22
Suhey		3	16	5.3	15	0	Montana		5	22	4.4	9	0		Sacked/Yards I	Lost	9/50	3/
C. Thomas	3	1	2	2.0	2	0	Harmon		3	18	6.0	14	0		Gross Yards Pa			23
							Ring		2	5	2.5	3	0		AttCompInt.		2-13-1	
							Cavanaug	gh	1	2	2.0	2	0		Completion Pct		59.1	54.
															s/Average		7/43.1	
RECEIVING	i	NO	YDS	AVG	LG	TD	RECEIVIN	G	NO	YDS	AVG	LG	TD		lties/Yards		7/50	3/2
Suhey		4	11	2.8	7	0	Solomon		7	73	10.4	15	1		les/Lost		1/0	1/
McKinnon		3	48	16.0	21	0	D. Clark		4	83	20.8	38	0		Goals		41	21, 22
Payton		3	11	3.7	5	0	Wilson		2	25	12.5	14	0	1.0.0	otes Converte	ed Fie		
Moorehea	d	2	14	7.0	8	0	Tyler		2	22	11.0	16	0					
Dunsmore	!	1	3	3.0	3	0	Francis		2	20	10.0	12	0	C	hicago Bears	Starti	ina Line	eups
							Nehemiah	ı	1	10	10.0	10	0		W. Gault	LE	M. Hari	-
							Harmon		1	3	3.0	3	0	LT	J. Covert	LT	S. McN	lichael
														LG	M. Bortz	RT	D. Ham	pton
INTERCEPT	TIONS	NO	YDS	AVG	LG	TD	INTERCEP	TIONS	NO	YDS	AVG	LG	TD	С	J. Hilgenberg	RE	R. Den	t
Fencik		2	5	2.5	5	0	Hicks		1	0	0.0	0	0		K. Becker	LLB	0. Wils	
														RT	K. Van Horne	MLB	M. Sing	aletary
PUNTING	NO	YDS	AVG	LG I	N20	тв	PUNTING	NO	YDS	AVG	LG	IN20	ТВ	TE	E. Moorehead		A. Harr	
Finzer	7	302	43.1	55	1	0	Runager	3	117	39.0	41	1	0	WR	D. McKinnon	LCB	M. Rich	nardso
														QB	S. Fuller	RCB	L. Fraz	ier
PUNT RETU	JRNS	NO	YDS	AVG	LG	TD	PUNT RET	URNS	NO	YDS	AVG	LG	TD		M. Suhey	SS	T. Bell	
Fisher		2	12	6.0	9	0	McLemor	е	4	69	17.8	25	0		W. Payton	FS	G. Fen	cik
															-			
KICKOFF R	ET.	NO	YDS	AVG	LG	TD	KICKOFF F	RET.	NO	YDS	AVG	LG	TD	San	Francisco 49e	ers St	arting I	.ineup
Gentry		3	49	16.3	18	0	Harmon		1	15	15.0	15	0	WR	D. Clark	LE	L. Pille	rs
Gault		1	18	18.0	18	0								LT	B. Paris	NT	M. Tuia	sosop
														LG	J. Ayers	RE	D. Boa	rd
			_		_									С	F. Quillan	OLB	D. Bun	Z
PASSING (	CHI)	AT		COM		YDS	PCT	TD	INT	L		SK/Y		RG	R. Cross	LILB	R. Ellis	on
uller		2		1		87	59.1	0	1	2		8/5		RT	K. Fahnhorst	RILB	J. Reyr	olds
Payton			0		0	0	0.00	0	0	(	)	1/0	)	TE	R. Francis	OLB	K. Turn	er
														WR	F. Solomon	LCB	R. Lott	
PASSING (	SF)	AT	T	COM	P	YDS	PCT	TD	INT	L	à	SK/Y	DS	QB	J. Montana	RCB	E. Wrig	ht
Montana		3	4	18	8	233	52.9	1	2	38	3	3/8	3	RB	W. Tyler	SS	C. Willi	amsor
	h		1		1	3	100.0	0	0	;		0/0		FB	R. Craiq			



198	85 I	NFC	Div	/isio	ona				C	:hic	ago	οB	ear	s 21	l, New Yo	rk (	Gian	ts O
Janu	ary 5	, 1986	6	5	Soldi	er Field	d	At	ttend	lance	: 62,0	76	١	Weath	er: 14 degrees	winc	I W 13	mph
				1		2	3	4		Fina	ıl			TEA	M STATISTICS		СНІ	NY
New York ( Chicago B		3		7		0	0 14	0		2	_			Tot	al First Downs		17	1
Jilicago Bi	ears			,		U	14	U		_					By Rushing		9	
<b>Feam (</b> CHI 1	-	lay	-vard	nunt r	otur	n (Butle	er kick)				1 <b>YG</b> 0	<b>CH</b> I	l		By Passing		8	
CHI 3							AcMahon (Bu	ıtler kic	ck)		0	14			By Penalty		0	
CHI 3	3 M	lcKinn	on 20	-yard	pass	from N	McMahon (Bu	ıtler kic	ck)		0	21			Third Down: M	d/Att.	7/16	0/
															Third Down: Ef	f.	44%	0
				FIN		IDIVIDI	JAL STATIST	icc						Tot	al Net Yards		363	1
				FIN	IAL II	וטוייוטו	JAL STATIST	ILS							Total Offensive	Play	s 66	5
Chicago	Bea	rs					New Yor	k Gia	nts						Average Per P	lay	5.6	3
RUSHING		NO	YDS	AVG	LG	TD	RUSHING		NO	YDS	AVG	LG	TD	Net	Yards Rushing		147	3
Payton		27	93	3.4	12	0	Morris		12	32	2.7	14	0		Total Rushing	Plays	44	1
Suhey		6	33	5.5	9	0	Galbreath		1	9	9.0	9	0		Avg. Per Rush		3.3	2
McMahon		5	18	3.6	10	0	B. Williams	3	1	-9	-9.0	-9	0	Net	Yards Passing		216	14
homas		4	11	2.8	5	0									Sacked/Yards	Lost	0/0	6/6
McKinnon		1	-7	-7.0	-7	0									Gross Yards P	assing	216	20
Gentry		1	-1	-1.0	-1	0									AttCompInt.	. 2	21-11-0	35-14
															Completion Po	t.	52.4	40
RECEIVING	i	NO	YDS	AVG	LG	TD	RECEIVING	ì	NO	YDS	AVG	LG	TD	Pur	its/Average	(	6/37.3	9/38
Gault		3	68	22.7	28	0	Bavaro		4	36	9.0	11	0	Per	alties/Yards		2/20	4/2
McKinnon		3	52	17.3	23t	2	Adams		3	65	21.7	31	0	Fun	ıbles/Lost		0/0	3
Suhey		2	5	2.5	3	0	Carpenter		3	24	8.0	16	0		d Goals		49, 38	
Wrightmar	n	1	46	46.0	46	0	B. Williams	3	1	33	33.0	33	0	_ D	enotes Convert	ed Fie	ld Goal	
Gentry		1	41	41.0	41	0	McConkey	,	1	23	23.0	23	0					
Payton		1	4	4.0	4	0	Johnson		1	17	17.0	17	0		Chicago Bears			
							Galbreath		1	11	11.0	11	0		W. Gault	LE	D. Ham	
														LT	J. Covert	LT	S. McN	
INTERCEPT	TIONS	NO	YDS	AVG	LG	TD	INTERCEPT	TIONS	NO	YDS	AVG	LG	TD	LG	M. Bortz	RT	W. Per	
None							None							C	J. Hilgenberg	RE	R. Den	
														RG	T. Thayer	LLB	O. Wils	
PUNTING	NO	YDS	AVG	LG I	N20	ТВ	PUNTING	NO	YDS	AVG	LG I	IN20	ТВ	RT	K. Van Horne		M. Sin	-
Buford	6	224	37.3	51	1	1	Landeta	9	343	38.1	63	3	0	TE	E. Moorehead			
														WR	D. McKinnon		M. Rich	
PUNT RETU	JRNS		YDS	AVG	LG	TD	PUNT RETU			YDS	AVG	LG	TD	QB	J. McMahon	SS	L. Fraz D. Due	
Ortego		5	22	4.4	9	0	McConkey	,	2	9	4.5	5	0	FB RB	M. Suhey	FS	G. Fen	
Bayle		1	5	5.0	5t	1								KD	W. Payton	гэ	u. ren	CIK
CICKOFF R	ET.	NO	YDS	AVG	LG	TD	KICKOFF R	ET.	NO	YDS	AVG	LG	TD		New York Giant	s Star	ting Lin	neups
Bault		1	21	21.0	21	0	Rouson		2	58	29.0	42	0	WR	B. Johnson	LE	C. McG	Briff
							Hasselbed	k	1	20	20.0	20	0	LT	B. Benson	NT	J. Burt	
							Galbreath		1	17	17.0	17	0	LG	B. Ard		L. Mars	
					_									С	B. Oates	OLB	B. Hun	t
		AT		COM		YDS	PCT	TD	INT	LO		SK/Y		RG			G. Rea	
		2	1		11	216	52.4	2	0	40	3	0/0	)	RT	K. Nelson	RILB	H. Cars	son
McMahon														TE	M. Bavaro	OLB	L. Tayl	or
PASSING ( McMahon PASSING (		AT		СОМ		YDS	РСТ	TD	INT	L		SK/Y			M. Bavaro L. Manuel		L. Tayl E. Patt	
McMahon					<b>P</b>	<b>YDS</b> 209	<b>PCT</b> 40.0	<b>TD</b> 0	INT O	L(		<b>SK/Y</b> 6/6				LCB		erson

RB R. Carpenter FS T. Kinard



Frazier   1 -3 -3.0   -3   -3   0   None	Rams	s R	s Angeles	4, Lc	24	ars	Ве	ago	hic	C	ip	nsh	oic	amp	Ch	NFC	35 N	198
Total   First Downs	nd W 23 m	wind	r: 39 degrees; w	Weathe	W	22	63,5	lance	ttenc	А	i	er Field	Soldie	5	6	2, 198	ary 12	Janua
Team   O   Play	СНІ		M STATISTICS	TEA			ı	Fina			3	2						
By Rushing   By	13		al First Downs	Tota													are	
Description   California   Ca	5		By Rushing							,	,	0		10			Luis	ougo be
By Penalty   Chill   1	8		By Passing								iok)	utlor k	un (D	vord r	on 16			
Chicago Bears	0		By Penalty								ick)							
Chicago Bears	Att. 4/16	d/Att.	Third Down: Md/															
Total Offensive Final Interview   Tota	25%	f.	Third Down: Eff.			24	U			.)	(butter kici	retuii	IIIDIE	/aru ru	11 52-5	aisiia	IVI	4
Chicago Bears   Rushing   No YDS   AVG   LG   TD   Total Rushing   No YDS   AVG   LG   TD   Sukey   G   23   38   89   0   Dickerson   17   46   2.7   9   0   Net Yards Rushing   No YDS   AVG   LG   TD   AVG   LG   TD   Total Rushing   No YDS   AVG   LG   TD   Total Rushing   No Y	232		al Net Yards	Total						100	IAL CTATICT	וחועוחו	A1 18	FIN				
No	lays 61	Play	Total Offensive F	-						163	JAL STATIST	יטועוטו	AL IN	FIN				
No.   10   10   10   10   10   10   10   1	3.8	lay	Average Per Play					3	Rams	eles I	Los Ang					s	Bear	icago
Avg. Per Rush   Net Yards Passing   Sacked/Yards Logross Yards Passing   Sacked/Yar	91		Yards Rushing	Net	TD	LG	AVG	YDS	NO		RUSHING	TD	LG	AVG	YDS	NO		SHING
McMahon	iys 33	Plays	Total Rushing Pl		0	9	2.7	46	17		Dickerson	0	8	1.8	32	18		/ton
Sacked/Yards Logross Yards Passakel/Yards	2.8		Avg. Per Rush		0	12	4.4	40	9		Redden	0	9	3.8	23	6		ney
Gentry 2 9 4.5 7 0 6 Gentry 2 9 4.5 7 0 6 Gentry 2 9 4.5 7 0 0	141		Yards Passing	Net								1	16t	7.0	28	4		Mahon
AttCompInt.   Completion Pct.	st 3/23	Lost	Sacked/Yards Lo									0	1	-0.3	-1	3		omas
Completion Pct.   Completion Pct.   Payton	-	assing	Gross Yards Pas									0	7	4.5	9	2		ntry
Payton 7 48 6.9 19 0 Hunter 3 29 9.7 15 0 Punts/Average Gault 4 56 14.0 22t 1 Dickerson 3 10 3.3 7 0 Fumbles/Lost McKinnon 1 1 11 17.0 17 0 Duckworth 1 8 8.0 8 0 Fumbles/Lost Mrightman 1 8 8.0 8 0 Ellard 1 5 5.0 5 0 Fumbles/Lost Mrightman 1 8 8.0 8 0 Ellard 1 5 5.0 5 0 Fumbles/Lost Mrightman 1 8 8.0 8 0 Fumbles/Lost Mrightman 1 8 8 8.0 8 0 Fumbles/Lost	25-16-0																	
Gault	64.0				TD	LG	AVG	YDS	NO	ì	RECEIVING	TD	LG	AVG	YDS	NO		CEIVING
Moorehead   2   28   14,0   20   0   Brown   2   14   7,0   11   0     Fumbles/Lost	10/36.3 1	10	-		0	15	9.7	29	3		Hunter	0	19	6.9	48	7		/ton
McKinnon	6/48				0	7	3.3	10	3		Dickerson	1	22t	14.0	56	4		ult
Morightman	3/1				0	11	7.0	14	2		Brown	0	20	14.0	28	2	i	orehead
Suhey	34				0	8	8.0	8	1	h	Duckwort	0	17	17.0	11	1		Kinnon
Chicago Bears State	Field Goal	ed Fie	enotes Converted	_ D	0	5	5.0	5	1		Ellard	0	8	8.0	8	1	1	ghtman
Note												0	7	7.0	7	1		ney
Frazier 1 -3 -3.0 -3 0 None	_	LE	-	WD														
PUNTING   NO   YDS   AVG   LG   IN20   TB   PUNTING   NO   YDS   AVG   LG   IN20   TB   RG   T. Thayer   LG   M. Gortz   RT   K. Van Horne   M. RT   K. Van Ho		LT			TD	LG	AVG	YDS	NO	TIONS							IONS	
PUNTING   NO		RT									None	0	-3	-3.0	-3	1		zier
Buford   10   363   36.3   55   2   0   Hatcher   11   431   39.2   51   3   0   RG   T. Thayer   L   RT   K. Van Horne   M   RT   K. Van Horne   M   RT   K. Van Horne   M   RT   RT   RT   RT   RT   RT   RT		RE																
PUNT RETURNS   NO   YDS   AVG   LG   TD   PUNT RETURNS   NO   YDS   AVG   LG   TD   TE   E. Moorehead   RT   K. Van Horne   MRT   K.	LB O. Wilso																	
PUNT RETURNS         NO VDS         AVG         LG         TD         PUNT RETURNS         NO VDS         AVG         LG         TD         TE         E.Moorehead         RWR         D.McKinnon         L           Ortego         4         21         5.3         8         0         Johnson         2         6         3.0         3         0         WR         D.McKinnon         L           Phillips         1         0         0.0         0         0         Ellard         1         6         6.0         6         0         0         JMcMahon         FB           KICKOFF RET.         NO         YDS         AVG         LG         TD         KICKOFF RET.         NO         YDS         AVG         LG         TD           Gentry         1         22         22.0         22         0         Brown         3         63         21.0         45         0         Los Angeles Rams           Redden         1         13         13.0         13         0         WR         H. Ellard         L           PASSING (CHI)         ATT         COMP         VDS         PCT         TD         INT         LG         SKI/VDS         C <td>ILB M. Singl</td> <td></td> <td>,</td> <td></td> <td>Ü</td> <td>3</td> <td>51</td> <td>39.2</td> <td>431</td> <td>11</td> <td>Hatcher</td> <td>0</td> <td>2</td> <td>55</td> <td>36.3</td> <td>363</td> <td>10</td> <td>ord</td>	ILB M. Singl		,		Ü	3	51	39.2	431	11	Hatcher	0	2	55	36.3	363	10	ord
Ortego         4         21         5.3         8         0         Johnson         2         6         3.0         3         0         WR         D. McKinnon         L           Phillips         1         0         0.0         0         0         Ellard         1         6         6.0         6         0         0         J. McMahon         R           Irvin         1         4         4.0         4         0         FB         M. Suhey         S           RB         W. Payton         F         RB         W. Payton         F           Gentry         1         22         22.0         22         0         Brown         3         63         21.0         45         0         Los Angeles Rams           Redden         1         13         13.0         13         0         WR         H. Ellard         L         LT         I. Pankey         M           PASSING (CHI)         ATT         COMP         YDS         PCT         TD         INT         LG         SK/YDS         LG         K. Hill         R	LB W. Mars																	
Phillips	CB M. Richa									URNS							RNS	
FB   M. Suhey   SRB   W. Payton   FR   FB   M. Suhey   SRB   W. Payton   FR   FB   M. Suhey   SRB   W. Payton   FR   FB   FB   FB   FB   FB   FB   FB	CB L. Frazie																	
RB   W. Payton   FRICKOFF RET.   NO YDS   AVG   LG   TD   Cos Angeles Rams		SS		1 .								U	U	0.0	U	- 1		IIIps
KICKOFF RET.         NO         YDS         AVG         LG         TD         KICKOFF RET.         NO         YDS         AVG         LG         TD         Los Angeles Rams           Gentry         1         22         22.0         22         0         Brown         3         63         21.0         45         0         WR         H. Ellard         L           Redden         1         13         13.0         13         0         WR         H. Ellard         L           LT         I. Pankey         N         PC         TD         INT         LG         SK/VDS         LG         K. Hill         R           McMahon         25         16         164         64.0         1         0         22t         3/23         C         T. Slaton         C		FS	-		U	4	4.0	4			Irvin							
Gentry         1         22         22.0         22         0         Brown         3         63         21.0         45         0         Los Angeles Rams           Redden         1         13         13.0         13         0         WR         H. Ellard         L           LT         I. Pankey         M           PASSING (CHI)         ATT         COMP         YDS         PCT         TD         INT         LG         SK/YDS         LG         K. Hill         R           McMahon         25         16         164         64.0         1         0         22t         3/23         C         T. Slaton         C					TD		****	VDO			KIOKOEE E			****	VDO			VOEE DE
Redden   1   13   13   0   WR   H. Ellard   LT   I. Pankey   M	Starting Lin	ıs Sta	os Angeles Rams	L						EI.							:1.	
PASSING (CHI)         ATT         COMP         YDS         PCT         TD         INT         LG         SK/YDS         LG         K. Hill         R           McMahon         25         16         164         64.0         1         0         22t         3/23         C         T. Slaton         C	_	LE	_									U	22	22.0	22	'		ıtry
McMahon 25 16 164 64.0 1 0 22t 3/23 C T. Slaton C	T C. DeJur	NT	I. Pankey I	LT	U	13	13.0	13	'		Reduell	I						
McMahon 25 16 164 64.0 1 0 22t 3/23 C T. Slaton C	E R. Doss	RE	K. Hill	LG	ne	cv/v			INIT	TD	DCT	VDC	ь	COM		ΑТ	oui)	ceine (c
McMarion 25 10 104 04.0 1 0 22t 3/25	LB M. Ower	OLB	T. Slaton (	С													JIII)	
	LB C. Ecker				J	3/2		22	U	1	U4.U	104	U		J	2		wanun
DT 1 Stater D	ILB J. Collins				ns	CK/V		10	INT	TD	PCT	VDC	D	CUM	т	Α.Τ	ΔD)	י) מעופצ
FASSING (LAR) ATT COMP TOS PCT TO INT LG SK/TOS	LB M. Wilch																an)	
BIOCK 31 10 00 32.3 0 1 13 3/22	CB G. Greer				_	J) Z	•	15		U	٥٤.٥	50	_	,		3		NOR.
	CB L. Irvin	RCB																
RB B. Redden S	S N. Crom	SS	B. Redden	RB														
	S J. Johns	FS																



198	5	Sup	er I	Bow	I X	X	Cl	nica	go	Bea	ırs	46,	Ne	w E	ngland P	atr	iots	10
Janua	ary 2	26, 198	36	L	ouis.	iana S	uperdome	А	ttenc	lance	: 73,8	18			V	Veath	ner: Ind	oors
				1	l	2	3	4		Fina	ı			TEAL	M STATISTICS		СНІ	N
chicago Be				13		10	21	2		40				Tota	l First Downs		23	1
lew Englar	nd Pa	atriots		3	i	0	0	7		10	)				By Rushing		13	
eam Q	P	lay								(	н	NE			By Passing		9	1
IE 1		ranklin									0	3			By Penalty		1	
H 1 Butler 28-yar H 1 Butler 24-yar						3 6		3			-	d/A++		1/				
HI 1 Suhey 11-yar										13	3			Third Down: Mo				
CHI 2 McMahon 2- CHI 2 Butler 24-ya							ck)		20 23		3		l		1.	50%	10	
CHI 3 McMahon 1-							ck)	30		3		lota	l Net Yards		408	12		
HI 3 Phillips 28-y			28-ya	rd inte	ercep	tion re		37		3			Total Offensive			5		
HI 3 IE 4		Perry 1-yard run (Butler kick Fryar 8-yard pass from Gro							44 44		3 10			Average Per Pl	ay	5.4	2	
CHI 4	afety, Grogan tackled by Waed								46		10		Net	Yards Rushing		167		
															Total Rushing	Plays	49	
															Avg. Per Rush		3.4	0.
				FIN	AL IN	IDIVID	UAL STATIST	rics						Net	Yards Passing		241	11
Shiongo	Doo						New En	aland	Dot	ioto					Sacked/Yards	Lost	3/15	7/6
Chicago Bears RUSHING NO YDS			vns	AVG	LG	TD	RUSHING	yıarıu		YDS	AVG	LG	TD		Gross Yards Pa	assin	g 256	17
Payton		22	61	2.8	7	0	C. James		5	1	0.2	3	0		AttCompInt.	2	4-12-0	36-17-
Suhey		11	52	4.7	11t	1	Collins		3	4	1.3	3	0		Completion Pc	t.	50.0	47
McMahon		5	14	2.8	7	2	Grogan		1	3	3.0	3	0	Pun	ts/Average		4/43.3	6/43
Sanders		4	15	3.8	10	0	Weathers	;	1	3	3.0	3	0	Pen	alties/Yards		7/40	5/3
Sentry		3	15	5.0	8	0	Hawthorn	ie	1	-4	-4.0	-4	0		bles/Lost		3/2	4/
homas		2	8	4.0	7	0									i Goals	28	24. 24	3
Perry		1	1	1.0	1t	1									notes Convert	_		_
uller		1	1	1.0	1	0								_ De	notes convert	eu rie	eiu uoai	
RECEIVING			YDS	AVG	LG	TD	RECEIVING		YDS	AVG	LG	TD		Chicago Bears	Start	ing Line	eups	
Gault		4	129 41	32.3	60 27	0	Morgan		7	70 39	10.0 19.5	19 24	0	WR	W. Gault	LE	D. Han	npton
Gentry Margerum		2	36	20.5 18.0	29	0	Starring Fryar		2	24	12.0	16	1	LT	J. Covert	LT	S. McN	/lichae
Moorehead		2	22	11.0	14	0	Collins		2	19	9.5	11	0	LG	M. Bortz	RT	W. Per	ry
Suhey		1	24	24.0	24	0	Ramsey		2	16	8.0	11	0	С	J. Hilgenberg	RE	R. Den	t
homas		1	4	4.0	4	0	C. James		1	6	6.0	6	0	RG	T. Thayer	LLB	O. Wils	on
							Weathers	;	1	3	3.0	3	0	RT	K. Van Horne	MLB	M. Sin	oletary
														TE	E. Moorehead		W. Mai	
NTERCEPT	ONS	NO	YDS	AVG	LG	TD	INTERCEP	TIONS	NO	YDS	AVG	LG	TD	WR	D. McKinnon		M. Rich	
Morrissey		1	47	47.0	47	0	None							QB	J. McMahon		L. Fraz	
Phillips		1	28	28.0	28t	1								FB		SS		
UNTING	NO	vns	AVG	LG I	พวก	тв	PUNTING	NO	vns	AVG	ın	IN20	тв		M. Suhey		D. Due	
Buford	4		43.3	52	1	1	Camarillo	6		43.8	62	1	1	RB	W. Payton	FS	G. Fen	CIK
NINT DETII			YDS	****		TD	PUNT RET	unuo.		YDS	AVG		TD	Nev	v England Patri	ots S	tarting	Lineur
<b>PUNT RETU</b> Ortego	KNS	2		AVG 10.0	<b>LG</b> 12	0	Fryar	UKNS	2	22	11.0	12	0	WR	S. Morgan	LE	G. Vari	s
ricgo		_	20	10.0	12	0	TTydi		-		11.0	12	Ü	LT	B. Holloway	NT	L. Willi	ams
ICKOFF RE	T.	NO	YDS	AVG	LG	TD	KICKOFF F	RET.	NO	YDS	AVG	LG	TD	LG	J. Hannah	RE	J. Adar	ns
ault		4	49	12.3	18	0	Starring		7	153	21.9	36	0	С	P. Brock		A. Tipp	
														RG	R. Wooten		S. Nels	
PASSING (CHI)		ATT				YDS	PCT TD		INT	LG		SK/YDS		RT	S. Moore		L. McG	
McMahon		20		12		256	60.0 0		0	60		1/3					D. Blac	
Fuller		4		0		0	00.0		0			1/11		TE	L. Dawson			
erry		0		0		0	0.00	0	0	(	)	1/1		WR	S. Starring		R. Lipp	
						VDC	DCT	TP	INT			CK/VDC		QB RB	T. Eason		R. Clay	
PASSING (NE) Grogan		ATT COI		COM			<b>PCT</b> 56.2	TD 1	INT 2		LG :		<b>SK/YDS</b> 4/33		T. Collins	SS	R. Jam	es
-		) 17 6 0		1//	00.0 0						28 <b>FB</b> (					on		



## Washington Redskins 27, Chicago Bears 13

			1
January 3, 1987	Soldier Field	Attendance: 65,141	Weather: 35 degrees; wind NW 6 mph

			1	2	3	4	Final	
Team	Q	Play					WAS	CHI
WAS	1	Monk 28-yard p	ass fror	n Schroed	der (Atkins	on kick)	7	0
CHI	2	Gault 50-yard p	ass fror	n Flutie (E	Butler kick)	)	7	7
CHI	2	Butler 23-yard f	ield goa	ıl			7	10
CHI	2	Butler 41-yard f	eld goa	I			7	13
WAS	3	Monk 23-yard p	ass fror	n Schroed	der (Atkins	on kick)	14	13
WAS	4	Rogers 1-yard ru	ın (Atkir	nson kick)			21	13
WAS	4	Atkinson 35-yaı	d field	goal			24	13
WAS	4	Atkinson 25-yar	d field o	goal			27	13

### FINAL INDIVIDUAL STATISTICS

Chicago Bea	rs					Washir	ngton	Reds	kins			
RUSHING	NO	YDS	AVG	LG	TD	RUSHING	ì	NO	YDS	AVG	LG	TD
Payton	14	38	2.7	9	0	Rogers		28	72	2.6	9	1
Suhey	4	14	3.5	5	0	Bryant		8	46	5.8	12	0
Thomas	3	18	6.0	13	0	Schroed	er	3	16	5.3	11	0
Flutie	2	12	6.0	11	0							
Anderson	1	11	11.0	11	0							
RECEIVING	NO	YDS	AVG	LG	TD	RECEIVIN	IG	NO	YDS	AVG	LG	TD
Gault	5	82	16.4	50t	1	Monk		5	81	16.2	28t	2
Ortego	2	36	18.0	27	0	Clark		5	37	7.4	13	0
Wrightman	2	16	8.0	9	0	Bryant		4	61	15.3	24	0
Suhey	1	2	2.0	2	0	Warren		1	5	5.0	5	0
Payton	1	-2	-2.0	-2	0							
INTERCEPTIONS	NO	YDS	AVG	LG	TD	INTERCE	PTIONS	NO	YDS	AVG	LG	TD
Richardson	1	43	43.0	43	0	Green		1	17	17.0	17	0
						Dean		1	16	16.0	16	0
PUNTING NO	YDS	AVG	LG I	N20	TB	PUNTING	NO	YDS	AVG	LG I	IN20	ТВ
Buford 5	203	40.6	49	0	0	Cox	7	275	39.3	54	1	0
PUNT RETURNS		YDS	AVG	LG	TD	PUNT RE	TURNS		YDS	AVG	LG	TD
Barnes	5	27	5.4	23	0	Yarber		3	22	7.3	8	0
KICKOFF RET.		YDS	AVG	LG	TD	KICKOFF	RET.		YDS	AVG	LG	TD
Gentry	3		42.3	60	0	Garner		3	/1	23.7	36	0
Thomas	2	15	7.5	11	0							
Anderson	1	17	17.0	17	0							
DACCING (CI!!)	,-	-	сом	n	VDC	DCT	TD	INT			CV/N	nc.
PASSING (CHI) Flutie	AT	T 81		<b>P</b> 11	YDS 134	PCT 35.5	TD 1	INT 2	<b>L</b> (	_	SK/Y	
riutie	3	) [		11	134	35.5	1	2	50	ι	1//	
PASSING (WAS)	АТ	т	сом	D	YDS	PCT	TD	INT	L	3	SK/Y	ns
		-		-					_	_		
Schroeder	3	2	1	5	184	46.9	2	1	28	t	2/1	6

TEAM STATISTICS	CHI	WAS
Total First Downs	14	19
By Rushing	8	8
By Passing	5	8
By Penalty	1	3
Third Down: Md/Att	. 1/11	6/16
Third Down: Eff.	9%	38%
Total Net Yards	220	302
Total Offensive Play	ys 56	73
Average Per Play	3.9	4.1
Net Yards Rushing	93	134
Total Rushing Plays	3 24	39
Avg. Per Rush	3.9	3.4
Net Yards Passing	127	168
Sacked/Yards Lost	1/7	2/16
Gross Yards Passin	ig 134	184
AttCompInt.	31-11-2	32-15-1
Completion Pct.	35.5	46.9
Punts/Average	5/40.6	7/39.3
Penalties/Yards	4/42	8/65
Fumbles/Lost	3/2	2/0
Field Goals	<u>23</u> , <u>41</u>	<u>35, 25,</u>
_ Denotes Converted Fi	eld Goa	ı

### Denotes Converted Field Goal

Chicago Bears	Starting	Lineups
---------------	----------	---------

WR	W. Gault	LE	D. Hampton
LT	J. Covert	LT	S. McMichael
LG	M. Bortz	RT	W. Perry
C	J. Hilgenberg	RE	R. Dent
RG	T. Thayer	LLB	0. Wilson
RT	K. Van Horne	MLB	M. Singletary
TE	E. Moorehead	RLB	W. Marshall
WR	K. Ortego	LCB	M. Richardson
QB	D. Flutie	RCB	V. Jackson
FB	M. Suhey	SS	D. Duerson
RB	W. Payton	FS	G. Fencik

### **Washington Redskins Starting Lineups**

WR	A. Monk	LE	C. Mann
TE	D. Warren	LT	D. Butz
LT	J. Jacoby	RT	D. Grant
LG	R. Grimm	RE	D. Manley
С	J. Bostic	LLB	C. Daniels
RG	R. Thielemann	MLB	N. Olkewicz
RT	M. May	RLB	R. Milot
TE	C. Didier	LCB	D. Green
WR	G. Clark	RCB	V. Dean
QB	J. Schroeder	SS	A. Walton
-			

FS C. Jordan

RB G. Rogers



1987	7 1	IFC	Div	isic	ma		W	ash	ing	ton	Re	ds	kin	s 21	, Chicago	В	ears	17
Januar	y 10	), 188	8	9	Soldi	er Fiel	d	А	ttend	lance	: 58,1	53	٧	Veathe	er: 4 degrees; v	wind	SW 12	mph
				1		2	3	4		Fina	ı			TEA	M STATISTICS		СНІ	WA
Washington Chicago Bea		skins		7		14 7	7 3	0		2				Tota	al First Downs		15	1
лисауо веа	15			,		,	3	U		1.	,				By Rushing		8	
eam Q		ay	_								AS	CHI			By Passing		7	
CHI 1 CHI 2						er kick 1 McM:	:) ahon (Butler	kick)			0 0	7 14			By Penalty		0	
VAS 2	Ro	gers	3-yarı	d run (	Haji-	Shiekh	kick)				7	14			Third Down: M	d/Att.	4/13	7/
VAS 2 VAS 3							ms (Haji-Shie i-Shiekh kick		k)		4  21	14 14			Third Down: Ef	f.	31%	50
HI 3				d field		iii (iiaj	i onickii kici	٠,			21	17		Tota	al Net Yards		280	2
															Total Offensive	Play	s 64	
				FIN	AL IN	IDIVIDI	UAL STATIST	ICS							Average Per Pl	ay	4.6	4
chicago B	021						Washing	aton I	Dode	kine				Net	Yards Rushing		110	
RUSHING	cai		YDS	AVG	LG	TD	RUSHING	J.OII I		YDS	AVG	LG	TD		Total Rushing	Plays	30	2
Payton		18	85	4.7	16	0	Smith		16	66	4.1	13	0		Avg. Per Rush		3.7	2.
Suhey		4	8	2.0	5	0	Rogers		6	13	2.2	4	1	Net	Yards Passing		170	20
Gentry		2	5	2.5	3	0	Bryant		3	8	2.7	6	0		Sacked/Yards	Lost	5/27	1
/IcMahon		2	5	2.5	5	0	Williams		2	-1	-0.5	-1	0		Gross Yards Pa			20
Sanders		2	4	2.0	3	0	Clark		1	-6	-6.0	-6	0		AttCompInt.		9-15-3	
homas		2	3	1.5	2t	1	Schroeder		1	-8	-8.0	-8	0		Completion Pc		51.7	48
														Pun	ts/Average		4/36.3	
RECEIVING		NO	YDS	AVG	LG	TD	RECEIVING	i		YDS	AVG	LG	TD		alties/Yards		5/50	3/2
Sentry		3	43 20	14.3	24 9	0	Sanders Clark		6 4	92	15.3	32	0		ibles/Lost		1/0	1/
Payton Boso		3	19	6.7 6.3	10	0	Didier		2	56 32	14.0 16.0	21 18t	1		d Goals		48, 2 <u>5</u>	.,
Morris		2	47	23.5	33	1	Warren		1	16	16.0	16	0		enotes Convert			
Gault		1	44	44.0	44	0	Rogers		1	11	11.0	11	0		inotes convert	cu i ic	.iu uou	•
McKinnon		1	16	16.0	16	0	- 3								Chicago Bears	Start	ina Lin	oune
Suhey		1	6	6.0	6	0								WR	W. Gault	LE	A. Hari	-
Sanders		1	2	2.0	2	0								LT	J. Covert	LT		nis Michae
														LG	M. Bortz	RT	D. Han	
INTERCEPTIO	NS	NO	YDS	AVG	LG	TD	INTERCEP	TIONS		YDS	AVG	LG	TD	C	J. Hilgenberg	RE	R. Den	
Richardson		1	0	0.0	0	0	Davis		1	23	23.0	23	0	RG	T. Thayer		R. Rive	
							Wilburn Woodbury	,	1	0	0.0	0	0	RT	K. Van Horne		M. Sin	
							woodbary			Ü	0.0	Ü	Ü	TE	E. Moorehead			,
PUNTING	NO	YDS	AVG	LG I	N20	тв	PUNTING	NO	YDS	AVG	LG	IN20	тв	WR	R. Morris		M. Dou	
Barnhardt	4	145	36.3	44	0	0	Cox	4	169	42.3	46	1	1	QB	J. McMahon		V. Jac	_
														FB	M. Suhey	SS	D. Due	
OUNT RETUR	NS	NO	YDS	AVG	LG	TD	PUNT RET	JRNS	NO	YDS	AVG	LG	TD	RB	W. Payton	FS	G. Fen	
McKinnon		2	12	6.0	13	0	Yarber		2	13	6.5	8	0	I ND	vv. r dyton	13	u. i eii	ICIK
							Green		1	52	52.0	52t	1	Wa	shington Redsk	ine S	tartina	Lineu
ICKOFF RET.			VDO	****			KIOKOEE D			VDO	41/0			WR	A. Jones	LE	C. Mar	
Gault	•	1	YDS 29	AVG 29.0	<b>LG</b> 29	<b>TD</b> 0	KICKOFF R Sanders	E1.	2	YDS 25	AVG 12.5	13	<b>TD</b> 0	TE	D. Warren	LT	D. But	
aduit			20	25.0	20	0	Smith		1		19.0	19	0	LT	J. Jacoby	RT	D. Gra	
							Branch		1		12.0	12	0	LG	R. McKenzie	RE	D. Mar	
														C	J. Bostic		M. Kau	-
PASSING (CH	II)	AT	т	СОМ	P	YDS	PCT	TD	INT	LC	ì	SK/Y	DS	RG				
AcMahon	,	2		1:		197	51.7	1	3	44		5/2			M. Mav			
-		-												RT	.,		M. Col	
ASSING (W	AS)	AT	т	СОМ	P	YDS	PCT	TD	INT	LC	ì	SK/Y	DS	TE	C. Didier		D. Gre	
Villiams	-,	2		1.		207	48.3	1	1	32		1/7		WR			B. Will	
														QB	D. Williams	SS	A. Wal	ton
														RB	G. Rogers	FS	T. Bow	



																		_
198							d								adelphia		_	
Decen	nber	31, I	988		ooldi	er Fiel	u	μ	ttenc	ance	: 65,5	34	V	reathe	er: 29 degree	s; wind	75W 5	mpn
Dhiladalahia	Fool			1		<b>2</b> 6	<b>3</b> 3	<b>4</b> 0		Fina				TEA	M STATISTICS	i	CHI	P
Philadelphia Chicago Bea		es		7		10	0	3		2				Tot	al First Down	s	14	
															By Rushing		8	
Team Q	Pla Mo	-	on 64	-vard	pass	from 1	Tomczak (Bu	utler kid	ck)		<b>PHI</b> 0	<b>CH</b> 7	•		By Passing		6	
PHI 1	Ze	ndeja	as 42-	yard f	ield o	joal					3	7			By Penalty		0	
PHI 2 CHI 2				yard f		joal utler ki	ck)				6 6	7 14			Third Down:	Md/Att.	4/13	3,
CHI 2	Bu	tler 4	l6-yar	d field	l goa	I	,				6	17			Third Down:	Eff.	31%	2
PHI 2 PHI 3				yard f yard f							9 12	17 17		Tot	al Net Yards		341	4
CHI 4				d field							12	20			Total Offens	ive Play	/s 57	
															Average Per	Play	6.0	
				FIN	IAL IN	IDIVID	UAL STATIS	TICS						Net	Yards Rushi	ng	164	
Chicago B	loor						Philade	Inhia	Fanl	06					Total Rushir			
CITICAGO L RUSHING	cai	NO	YDS	AVG	LG	TD	RUSHING	ipilia	NO		AVG	LG	TD		Avg. Per Rus		5.0	3
Anderson		14	54	3.9	23	1	Byars		7	34	4.9	13	0	Net	Yards Passii	-	177	3
Sanders		8	94	11.8	58	0	Toney		5	3	0.6	3	0		Sacked/Yard		1/8	4/
Muster		6	12	2.0	6	0	Cunningh	ıam	3	12	4.0	11	0		Gross Yards		_	4
Gentry		1	6	6.0	6	0	Haddix		1	3	3.0	3	0		AttCompI	nt. 2	23-12-3	55-27
Suhey		1	0	0.0	0	0									Completion		52.2	4
Tomczak		1	0	0.0	0	0								Pui	nts/Average		2/43.0	4/3
McMahon		2	-2	-1.0	0	0								Per	nalties/Yards		1/5	7/
RECEIVING		NO	YDS	AVG	LG	TD	RECEIVIN	c	NO	YDS	AVG	LG	TD		nbles/Lost		1/1	C
McKinnon		4	108		64t	1	Byars	u	9	103	11.4	24	0	Fie	d Goals	51, <u>46</u> ,	33, <u>27</u>	
Boso		2	16	8.0	9	0	Jackson		7		20.3	65	0					9, 30,
Gentry		2	9	4.5	7	0	Quick		5	82	16.4	23	0		Denotes Conv			
Morris		1	27	27.0	27	0	Haddix		2	23	11.5	13	0		Chicago Bea	rs Start	ting Line	eups
Davis		1	11	11.0	11	0	Toney		2	9	4.5	7	0		D. Gentry	LE	A. Harr	is
Sanders		1	8	8.0	8	0	Johnson		1	31	31.0	31	0	LT	J. Covert	LT	S. McN	/licha
Anderson		1	6	6.0	6	0	Carter		1	17	17.0	17	0	LG	M. Bortz	RT	D. Han	ıpton
INTEROFRE			VDO	41/0			INTEROFF	TIONO		VDO	****			С	J. Hilgenber	_	S. Smi	
INTERCEPTION  Jackson	JNO	<b>NO</b>	<b>YDS</b> 51	<b>AVG</b> 51.0	<b>LG</b> 51	<b>TD</b> 0	Hoage	TIUNS	<b>NO</b>	YDS 12	AVG 12.0	<b>LG</b> 12	<b>TD</b> 0	RG	T. Thayer		R. Rive	
Douglass		1	47	47.0	47	0	Joyner		1	8	8.0	8	0	RT	K. Van Horn		M. Sin	_
Pruitt		1	0	0.0	0	0	Bell		1	4	4.0	4	0	TE	J. Thornton		J. Mori	issey
															D. McKinnor		M. Ric	
PUNTING	NO	YDS	AVG	LG I	N20	тв	PUNTING	NO	YDS	AVG	LG	IN20	ТВ	QB	M. Tomczak	RCB	V. Jack	cson
Wagner	2	86	43.0	46	0	0	Teltschik	4	130	32.5	36	3	0	FB	M. Suhey	SS	D. Due	
														RB	N. Andersor	ı FS	M. Dou	ıglass
PUNT RETUR	NS	NO	YDS	AVG	LG	TD	PUNT RET	URNS	NO	YDS	AVG	LG	TD					
McKinnon		1	0	0.0	0	0	Garrity		1	3	3.0	3	0		niladelphia Ea	-	-	
KICKOFF RET	г.	NO	YDS	AVG	LG	TD	KICKOFF I	RET.	NO	YDS	AVG	LG	TD		M. Quick		R. Whit	
Gentry		4	63	15.8	23	0	Jenkins		5	101	20.2	25	0	LT	M. Darwin		M. Pitts	
Kozlowski		1		23.0		0								LG	D. Alexande		J. Brow	
														C	D. Rimingto		C. Simr	
PASSING (CI	HI)	AT	Т	СОМ	P	YDS	PCT	TD	INT	L	G	SK/Y	/DS	RG	R. Baker		S. Joyn	
Tomczak		20	0	1	0	172	50.0	1	3	64	t	0/0	)	RT	R. Heller		M. Reic	nenb
McMahon		;	3		2	13	66.7	0	0		7	1/8	3	TE	K. Jackson		T. Bell	
															C. Carter		R. Your	
PASSING (PI	HI)	AT	T	СОМ	P	YDS	PCT	TD	INT	L	G	SK/Y	/DS	QB	R. Cunningh			
Cunningham	1	5	4	2	7	407	50.0	0	3	6	5	4/2	29	FB	A. Toney	SS	A. Wate	ers
														DD	V Dyoro		M/ Hon	

FS W. Hopkins

RB K. Byars

0/0

Carter



19	88 I	NFC	Ch	amp	oiq	nsh	ip	San	Fra	inc	isc	o 4	9er	s 2	8, Chicag	οВ	ears	3
Janu	uary 8	, 1989	)	S	Soldi	er Field	i	A	ttenc	lance	: 64,8	30	V	Veath	er: 17 degrees;	wind	W 29	mph
				1		2	3	4		Fina	ıl			TEA	M STATISTICS		СНІ	:
San Franc		9ers		7 0		7 3	7 0	7 0		28	3			Tot	al First Downs		15	
Chicago B	ears			U	,	3	U	U		,	3				By Rushing		8	
		lay									SF	CHI	l		By Passing		7	
							na (Cofer kio na (Cofer kio				7 14	0			By Penalty		0	
CHI 2	2 B	utler 2	5-yar	d field	goa						14	3			Third Down: M	d/Att.	4/14	9/
						Monta fer kicl	na (Cofer kid k)	ck)			21 28	3			Third Down: Ef	f.	29%	60
-	- 10	atriirio	<del></del> y	ara rai	11 (00	TET KICI	×)				_0	Ü		Tot	al Net Yards		267	40
				FIN	AL IN	IDIVID	JAL STATIS	rics							Total Offensive	e Play:	s 66	(
Chicago	Doo						San Fra	nalaa	- 40						Average Per P	lay	4.0	Е
Chicago	реа		VDO	****				IICISC			41/0		TD	Net	Yards Rushing		91	13
RUSHING		NO	YDS	AVG	LG	TD	RUSHING			YDS	AVG	LG	TD		Total Rushing	Plays	25	;
Anderson		14	59	4.2	16	0	Craig		18	68	3.8	11	0		Avg. Per Rush		3.6	3
Sanders		7	22	3.1	14	0	Rathman		10	36	3.6	12	1	Net	Yards Passing		176	26
McMahon		1	9	9.0	9	0	Montana		3	12	4.0	7	0		Sacked/Yards	Lost	0/0	2/2
Suhey		1	3	3.0	3	0	Flagler		3	7	2.3	6	0		Gross Yards P	assing	176	28
Muster		1	2	2.0	2	0	Sydney		2	12	6.0	8	0		AttCompInt.	. 4	1-20-1	27-17
McKinnon		1	-4	-4.0	-4	0	Rice		1	3	3.0	3	0		Completion Po	t.	48.8	63
								_						Pui	nts/Average		7/31.4	6/34
RECEIVING	i	NO	YDS	AVG	LG	TD	RECEIVIN	G	NO	YDS	AVG	LG	TD	Per	nalties/Yards		3/35	0.
Anderson		5	31	6.2	13	0	Rice		5	133	26.6	61t	2	Fur	nbles/Lost		2/1	1
Thornton		4	52	13.0	18	0	Rathman		5	51	10.2	22	0	Fie	ld Goals		<u>25</u>	
McKinnon		4	32	8.0	13	0	Taylor		3	51	17.0	32	0	_ D	enotes Convert	ed Fie	ld Goal	
Morris		2	25	12.5	25	0	Craig		2	33	16.5	23	0					
Suhey		2	8	4.0	4	0	Frank		2	20	10.0	15	1		Chicago Bears	Start	ing Line	ups
Sanders		1	12	12.0	12	0								WR	D. Gentry	LE	A. Harı	is
Muster		1	9	9.0	9	0								LT	J. Covert	LT	S. McN	/lichae
Gentry		1	7	7.0	7	0								LG	M. Bortz	RT	D. Han	npton
														С	J. Hilgenberg	RE	S. Smi	th
INTERCEP	HUNS	NU	YDS	AVG	LG	TD	INTERCEP	TIUNS		YDS	AVG	LG	TD	RG	T. Thayer	LLB	R. Rive	era
None							Fuller		1	0	0.0	0	0	RT	K. Van Horne	MLB	M. Sin	gletary
DUNTING		VDO	****				PUNTING		VDC	****				TE	J. Thornton	RLB	J. Mori	issey
PUNTING	<b>NO</b>	YDS	31.4	<b>LG I</b> 48	<b>N2U</b> 2	<b>TB</b> 0		<b>NO</b>		AVG	55	1 <b>N20</b> 2	TB	WR	D. McKinnon	LCB	M. Ric	nardso
Wagner	,	220	31.4	46	2	U	Helton	ь	207	34.5	55	2	1	QB	J. McMahon	RCB	V. Jack	cson
PUNT RETI	IIDNC	NO	YDS	AVG	LG	TD	PUNT RET	UDNC	NO	YDS	AVG	LG	TD	FB	M. Suhey	SS	D. Due	rson
McKinnon	UKNS	1	100	1.0	1	0	Taylor	UKNS	4	24	6.0	11	0	RB	N. Anderson	FS	M. Dou	ıglass
WICKIIIIIOII				1.0			rayioi		4	24	0.0	"	U					
KICKOFF R	FT	NΩ	YDS	AVG	LG	TD	KICKOFF F	DET	NO	YDS	AVG	LG	TD	Sa	ın Francisco 49	ers St	arting	Lineup
Sanders		2	31	15.5	19	0	Sydney		1	14	14.0	14	0	SE	J. Taylor	LE	L. Rob	
Muster		1	21	21.0	21	0	Taylor		1		22.0		0	LT	S. Wallace	NT	M. Car	
Gentry		1	19	19.0	19	0	.ay.o.				LL.O		Ü	LG	J. Sapolu		K. Fag	
Stinson		1		18.0	18	0								С	R. Cross		C. Hale	
			10	.5.0	10	5								RG	G. McIntyre		J. Fahr	
PASSING (	(CHI)	AT	Т	сом	P	YDS	PCT	TD	INT	L	3	SK/Y	DS	RT	H. Barton		M. Wa	
McMahon		2		14		121	48.3	0	1	18		0/0		TE	J. Frank		K. Turr	
Tomczak		1:			6	55	50.0	0	0	13		0/0		FL	J. Rice		T. McK	
														QB	J. Montana	RCB	D. Grift	in
PASSING (	(SF)	AT	T	СОМІ	P	YDS	PCT	TD	INT	L	3	SK/Y	DS	RB	R. Craig	SS	J. Fulle	er .
Montana		2	7	1	7	288	63.0	3	0	61	t	2/2	0.	TE	B. Jones	FS	R. Lott	



199	90 <sub>.</sub> I	NFC	Fir	st F	lou	nd		Ch	nica	go	Bea	ars	16,	Nev	v Orlea	ns S	Saint	s 6
Janu	ary 6	6, 1991		5	Soldi	er Fiel	d	A	Attend	lance	: 60,7	67	٧	Veath	er: 30 degre	es; w	ind N 13	mph
						2	3	4		Fina				TEA	M STATISTICS	S	СНІ	N
New Orlea Chicago B		ints		3		3 7	0 3	3		16	3			Tota	al First Down	ıs	18	
_															By Rushing		9	
<b>Team (</b> CHI 1		lay	9-var	d field	nnal						<b>00</b> 0	<b>CH</b> I			By Passing		8	
CHI 2						rom To	mczak				0	10			By Penalty		1	
NO 2 CHI 3				-yard f d field							3	10 13			Third Down:	Md/At	tt. 5/16	2/
NO 4				-yard	_						6	13			Third Down:	Eff.	31%	15
CHI 4	В	utler 2	21-yar	d field	goal						6	16		Tota	al Net Yards		365	19
															Total Offens	sive Pla	ays 71	Ę
				FIN	IAL IN	IDIVIDI	JAL STATIST	ICS							Average Pe	r Play	5.1	3
	_													Net	Yards Rushi	ng	189	
Chicago	веа						New Orl	eans							Total Rushir	ng Play	/s 43	
RUSHING Anderson		NU 27	YDS 102	<b>AVG</b> 3.8	13	<b>TD</b> 0	RUSHING Fenerty		<b>NU</b> 8	YDS 29	<b>AVG</b> 3.6	<b>LG</b> 14	<b>TD</b> 0		Avg. Per Ru	sh	4.4	3
Muster		12	71	5.9	28	0	Hilliard		4	13	3.3	9	0	Net	Yards Passi	ng	176	12
Tomczak		2	8	4.0	10	0	Heyward		4	10	2.5	6	0		Sacked/Yar	ds Los	t 2/12	2/2
Green		2	8	4.0	5	0	Fourcade		2	13	6.5	9	0		Gross Yards	s Passi	ing 188	15
															AttComp	Int.	26-13-0	34-11-
RECEIVING	i	NO	YDS	AVG	LG	TD	RECEIVING	3	NO	YDS	AVG	LG	TD		Completion	Pct.	50.0	32
Anderson		4	42	10.5	31	0	Fenerty		4	22	5.5	9	0	Pun	ts/Average		2/27.5	3/30
Thornton		2	43	21.5	25	1	Martin		2	47	23.5	36	0		alties/Yards		7/57	2/
Gentry		2	41		38	0	Scales		1	31	31.0	31	0	Fun	bles/Lost		2/1	1/
Morris		2	28	14.0	22	0	Tice		1	19	19.0	19	0		d Goals	19. 2	2, 36, <u>21</u>	41. 4
Muster		2	21	10.5	11	0	Brenner		1	17	17.0	17	0					42, 3
Davis		'	13	13.0	13	0	Perriman Turner		1	11 6	11.0	11	0	_ De	enotes Conv	erted F	Field Goa	
							runci				0.0	Ü	Ü		Chicago Bea	ars Sta	rting Lir	eups
INTERCEPT	IONS	NO	YDS	AVG	LG	TD	INTERCEP	TIONS	NO	YDS	AVG	LG	TD	WR	W. Davis	LE	-	nstrong
Gayle		1	27	27.0	27	0	None							LT	J. Covert	LT	W. Pe	
Mangum		1	9	9.0	9	0								LG	M. Bortz	RT	S. Mc	Michae
Carrier		1	0	0.0	0	0								С	J. Hilgenber	ra RE		
														RG	T. Thayer	_	B R. Riv	era
PUNTING	NO		AVG		N20	ТВ	PUNTING	NO		AVG		IN20	ТВ	RT	K. Van Horn		LB M. Sir	
Buford	2	55	27.5	36	0	0	Barnhardt	3	90	30.0	38	0	0	TE	J. Thornton		<b>B</b> J. Moi	-
PUNT RETU	IDNC	NO	YDS	AVG	LG	TD	PUNT RET	IIDNG	NO	YDS	AVG	LG	TD	WR	R. Morris		<b>B</b> D. Wo	
Bailev	MNO	1	13	13.0	13	0	Buck	UKNO	1	2	2.0	2	0	ОВ	M. Tomczal		B V. Jac	
Jackson		1	0	0.0	0	0	Buok			_	0	_	Ü	FB	B. Muster	SS		
														RB	N. Anderso			
KICKOFF R	ET.	NO	YDS	AVG	LG	TD	KICKOFF R	ET.	NO	YDS	AVG	LG	TD				00	
Gentry		1	39	39.0	39	0	Fenerty		2	33	16.5	18	0	Ne	w Orleans S	aints \$	Starting	Lineup
							Hilliard		1	21	21.0	21	0		E. Martin	LE	_	-
							Jordan		1	17	17.0	17	0	LT	K. Haverdin			
							Heyward		1	14	14.0	14	0	LG	J. Dombrow			
														C	J. Hilgenber			
PASSING (	CHI)	AT		COM		YDS	PCT	TD	INT	L		SK/Y		RG	S. Trapilo	-	S. Mil	
Tomczak		2		1	2	166	48.0	1	0	38		2/1		RT	S. Brock		3 V. Joh	
Anderson			1		1	22	100.0	0	0	2	2	0/0	ı	TE	H. Brenner		<b>.B</b> P. Sw	
			_		_										B. Perriman		B R. Ma	_
PASSING (	NO)	AT.		COM		YDS	PCT	TD	INT	L		SK/Y			S. Walsh		B T. Coo	
Fourcade		- 1	8		5	79	27.8	0	2	3	I	1/1	ь	QB.	J. Waisil	RU	D 1. CO	JK.

Walsh

16

74

37.5

0 1 36

1/9



1990 I	VFC	Div	/isic	one	ıl			Ne	w )	ork	( Gi	ant	ts 31, Chicag	о Ве	ears	3
January 13	3, 199	ı	G	Siant	s Stad	ium	A	ttend	lance	77,0	25	We	eather: 32 degrees; v	vind N	W 13 i	mph
			1		2	3	4		Fina	ı			TEAM STATISTICS		СНІ	N
Chicago Bears			0		3	0	0		3				Total First Downs		11	2
New York Giants			10		7	7	7		3	1			By Rushing		0	
	ay									HI	NYG	ì	By Passing		11	
			field g		Hosto	tler (Bahr ki	ck)			0 0	3 10		By Penalty		0	
CHI 2 B	utler 3	3-yar	d field	goal						3	10		Third Down: Mo	d/Att.	3/11	6/
						ler (Bahr kid	k)			3 3	17 24		Third Down: Eff	i.	27%	43
			d run (		hr kick ' kick)	)				3	31		Total Net Yards		232	2
													Total Offensive	Plavs		-
			FIN	AL IN	IDIVIDU	JAL STATIST	ics						Average Per Pla	-	4.5	4
													Net Yards Rushing	-,	27	19
Chicago Bear						New Yo	rk Gia						Total Rushing F	Plays	16	
RUSHING	NO	YDS	AVG	LG	TD	RUSHING		NO	YDS	AVG	LG	TD	Avg. Per Rush	layo	1.7	4
Inderson	12	19	1.6	9	0	Anderson		21	80	3.8	10	0	Net Yards Passing		205	-
Muster	4	8	2.0	3	0	Tillman		9	31	3.4	6	0	Sacked/Yards	Inet	0/0	3/
						Carthon		8	19	2.4	5	1	Gross Yards Pa			1
						Hostetler		6	43	7.2	11	1		_	3-17-2	
						Meggett		2	18	9.0	10	0	AttCompInt. Completion Pci		47.2	58
						Hampton		2	3	1.5	3	0			/42.0	
													Punts/Average	2		
RECEIVING	NO	YDS	AVG	LG	TD	RECEIVING	à	NO	YDS	AVG	LG	TD	Penalties/Yards		4/30	2/
Anderson	4	23	5.8	12	0	Baker		3	58	19.3	25	1	Fumbles/Lost Field Goals		0/0	1
Davis	3	76	25.3	37	0	Bavaro		3	25	8.3	11	0			<u>33</u>	4
Thornton	3	28	9.3	18	0	Ingram		1	12	12.0	12	0	_ Denotes Converte	a Field	a Goai	
Muster	3	21	7.0	20	0	Mrosko		1	6	6.0	6	0	Chinaga Bassa	Charti		
Gentry	2	23	11.5	12	0	Anderson		1	6	6.0	6	0	Chicago Bears WR W. Davis		T. Arm:	-
Morris	1	24	24.0	24	0	Cross		1	5	5.0	5t	1	LT J. Covert			
Kozlowski	1	10	10.0	10	0								LG M. Bortz		W. Per S. McN	-
NTERCEPTIONS	NO	YDS	AVG	LG	TD	INTERCEP	TIONS	NO	YDS	AVG	LG	TD	C J. Hilgenberg  RG T. Thayer		R. Den	
None						Walls		1	37	37.0	37	0	,		R. Rive	
						Collins		1	11	11.0	11	0			M. Sing	
													TE J. Thornton WR R. Morris		J. Morr	
PUNTING NO	YDS	AVG	LG II	N20	ТВ	PUNTING	NO	YDS	AVG	LG	N20	TB			D. Woo V. Jack	
Buford 2	84	42.0	50	1	0	Landeta	3	122	40.7	51	0	0				
													FB B. Muster		S. Gay	
PUNT RETURNS	NO	YDS	AVG	LG	TD	PUNT RET	URNS	NO	YDS	AVG	LG	TD	RB N. Anderson	FS	M. Cari	rier
Bailey	2	3	1.5	2	0	Meggett		1	13	13.0	13	0				
													New York Giants		-	•
CICKOFF RET.	NO	YDS	AVG	LG	TD	KICKOFF F	ET.	NO	YDS	AVG	LG	TD	WR M. Ingram		J. Was	_
Bailey	2	61	30.5	44	0	Ingram		1	18	18.0	18	0	LT J. Elliott		M. Fox	
Gentry	2	42	21.0	29	0								LG W. Roberts		E. How	
Rouse	1	9	9.0	9	0								C B. Oates		L. Mars	
1400ING (0::::			001		VES	PC-					01.		RG E. Moore		C. Ban	
PASSING (CHI)	AT		COMI		YDS	PCT 47.2	TD	INT	LG		SK/Y		RT D. Riesenberg			
omczak	36	)	1	/	205	47.2	0	2	37	′	0/0		TE M. Bavaro		L. Taylı	
		_	001		VES	PC-					01.		WR S. Baker		M. Coll	
						DCT	TD	INT	10	4	SK/Y	115			E Mall	S
PASSING (NYG) Hostetler	<b>AT</b>		COMI		YDS 112	<b>PCT</b> 58.8	2	0	<b>L0</b> 25		3/1		QB J. Hostetler RB O. Anderson	RCB SS	c. wan G. Jack	



	אונ		1 11 3	st R	uul	ııu _				ııas	-	***	Uy.	9 I/,	Chicago		u	
Dece	embei	r 29, 1	991	S	oldie	er Field	d	At	tend	lance	62,5	94	W	eather	: 35 degrees; v	wind	NW 9	mph
				1		2	3	4		Fina				TEA	A STATISTICS		СНІ	DAI
allas Cow Chicago Be				10 0		0	7 3	0 7		10 10				Tota	l First Downs		26	15
_				J		Ü	Ü	•							By Rushing		12	
eam Q		lay	7-vard	l field (	leor						AL 3	CHI			By Passing		14	
DAL 1				run (W		kick)					0	0			By Penalty		0	
CHI 2 CHI 3				d field d field							0	3 6			Third Down: Mo	l/Att.	10/17	3/
DAL 3							erlein (Willis	kick)			17	6			Third Down: Eff		59%	339
CHI 4	. W	/addle	6-yar	d pass	s froi	n Harb	augh (Butler	kick)			17	13		Tota	l Net Yards		372	28
															Total Offensive	Plays	82	48
				FIN	AL IN	IDIVIDI	JAL STATIST	ICS							Average Per Pla	ау	4.5	6.0
Chicago	Rear	re				- 1	Dallas C	nwhn	vs					Net	Yards Rushing		150	108
RUSHING	Deu.	NO	YDS	AVG	LG	TD	RUSHING	01150	NO	YDS	AVG	LG	TD		Total Rushing F	Plays	34	30
Anderson		13	34	2.6	15	0	Smith		26	105	4.0	18	1		Avg. Per Rush		4.4	3.6
ewis.		9	65	7.2	11	0	Beuerlein		4	3	0.8	5	0	Net	Yards Passing		222	180
Harbaugh		7	26	3.7	9	0	bedellelli		4	J	0.0	J	U		Sacked/Yards L	ost	3/11	0/0
Muster		5	25	5.0	9	0									Gross Yards Pa	ssing	233	180
viustei		J	25	5.0	5	0									AttCompInt.	45	-23-2	18-9-0
RECEIVING		NO	YDS	AVG	LG	TD	RECEIVING		NO	YDS	AVG	LG	TD		Completion Pct	i.	51.1	50.0
Vaddle		9	104	11.6	19	1	Irvin		4	83	20.8	25	0	Punt	s/Average		1/0.0	3/44.
Davis		7	79	11.3	17	0	Harper		3		29.3	45	0	Pena	alties/Yards		4/16	2/16
Javis		,	/ 5	11.5	17	0	Haipei		J	00	20.0	40		Fum	bles/Lost		1/1	2/0
Anderson		3	5	17	Ω	n	lohneton		1	6	6.0	6	Λ	i uiii	DIES/LUST			
		3	5	1.7	8	0	Johnston		1	6	6.0	6	0		l Goals		<u>19, 43</u>	<u>27</u> , 38
ewis		2	18	9.0	11	0	Johnston Novacek		1	6 3	6.0 3.0	6 3t	1	Field				
ewis Rivera		2	18 15	9.0 15.0	11 15	0								Field	l Goals			
Lewis Rivera		2	18	9.0	11	0								Field _ De	l Goals	d Fie	ld Goal	4
Lewis Rivera Thornton	PAGE	2	18 15 12	9.0 15.0 12.0	11 15 12	0 0	Novacek	TIONS	1	3	3.0	3t	1	Field _ De	l Goals notes Converte	d Fie	ld Goal	•
Lewis Rivera Thornton	TIONS	2	18 15 12	9.0 15.0	11 15	0	Novacek	TIONS	1 NO	3 YD <b>S</b>	3.0 AVG	3t	1 <b>TD</b>	Field _ De	l Goals notes Converte Chicago Bears	ed Fie Starti LE	<b>ng Line</b> T. Arm	4: eups
Anderson Lewis Rivera Thornton INTERCEPT None	TIONS	2	18 15 12	9.0 15.0 12.0	11 15 12	0 0	Novacek  INTERCEPT Bates	TIONS	1 <b>NO</b>	3 YDS 7	3.0 <b>AVG</b> 7.0	3t <b>LG</b> 7	1 <b>TD</b> 0	Field _ De	l Goals notes Converte Chicago Bears : W. Davis	ed Fie Starti LE	<b>ng Line</b> T. Arm	47 eups strong lichael
Lewis Rivera Thornton	TIONS	2	18 15 12	9.0 15.0 12.0	11 15 12	0 0	Novacek	TIONS	1 NO	3 YD <b>S</b>	3.0 AVG	3t	1 <b>TD</b>	Field _ De WR LT	I Goals notes Converte Chicago Bears : W. Davis J. Wojciechowski M. Bortz	ed Fie Starti LE LT	ng Line T. Arm S. McN	eups strong dichael
Lewis Rivera Thornton NTERCEPT None		2 1 1 <b>NO</b>	18 15 12 <b>YDS</b>	9.0 15.0 12.0 <b>AVG</b>	11 15 12 <b>LG</b>	0 0 0	INTERCEPT Bates Brown		NO 1	3 YDS 7 0	3.0 <b>AVG</b> 7.0 0.0	3t <b>LG</b> 7 0	1 <b>TD</b> 0	Field _ De WR LT LG	Chicago Bears : W. Davis 1. Wojciechowski M. Bortz J. Hilgenberg	Starti LE LT RT RE	ng Line T. Arm S. McN W. Per	47 eups strong Michael ry t
ewis Rivera Thornton NTERCEPT None	NO	2	18 15 12 <b>YDS</b>	9.0 15.0 12.0	11 15 12 <b>LG</b>	0 0	INTERCEPT Bates Brown PUNTING	NO	NO 1 1 YDS	3  YDS  7  0  AVG	3.0 AVG 7.0 0.0	3t LG 7 0	1 TD 0 0	Field _ De WR LT LG	I Goals notes Converte Chicago Bears S W. Davis J. Wojciechowski M. Bortz J. Hilgenberg T. Thayer	Starti LE LT RT RE LLB	ing Line T. Arm S. McN W. Per R. Den	47 eups strong flichael ry t
ewis Rivera Thornton NTERCEPT None		2 1 1 <b>NO</b>	18 15 12 <b>YDS</b>	9.0 15.0 12.0 <b>AVG</b>	11 15 12 <b>LG</b>	0 0 0	INTERCEPT Bates Brown		NO 1 1 YDS	3 YDS 7 0	3.0 <b>AVG</b> 7.0 0.0	3t <b>LG</b> 7 0	1 <b>TD</b> 0	Field _ De WR LT LG C RG	I Goals notes Converte Chicago Bears S W. Davis J. Wojciechowski M. Bortz J. Hilgenberg T. Thayer	Starti LE LT RT RE LLB	ng Lind T. Arm S. McM W. Per R. Den R. Rive	eups strong dichael ry t t era
ewis Rivera Thornton  NTERCEPT None  PUNTING Blocked	<b>NO</b>	2 1 1 NO	18 15 12 YDS	9.0 15.0 12.0 AVG	11 15 12 LG	0 0 0 TD	INTERCEPT Bates Brown PUNTING Saxon	<b>NO</b>	NO 1 1 YDS 134	3 YDS 7 0 AVG 44.7	3.0 AVG 7.0 0.0 LG I	3t LG 7 0	TD 0 0 TB 0	Field _ De WR LT LG C RG	Chicago Bears : W. Davis J. Wojciechowski M. Bortz J. Hilgenberg T. Thayer K. Van Horne K. Jennings	Starti LE LT RT RE LLB MLB	ing Line T. Arm S. McN W. Per R. Den R. Rive M. Sine	eups strong dichael ry t tera gletary issey
ewis Rivera Thornton NTERCEPT None PUNTING Blocked	<b>NO</b>	2 1 1 NO YDS	18 15 12 YDS AVG	9.0 15.0 12.0 AVG	11 15 12 LG N20	0 0 0 TD TB	INTERCEPT Bates Brown PUNTING Saxon	<b>NO</b>	NO 1 1 YDS	3 YDS 7 0 AVG 44.7	3.0 AVG 7.0 0.0	3t LG 7 0	1 TD 0 0	Field _ De	Chicago Bears : W. Davis J. Wojciechowski M. Bortz J. Hilgenberg T. Thayer K. Van Horne K. Jennings	Starti LE LT RT RE LLB MLB RLB	ing Line T. Arm S. McM W. Per R. Den R. Rive M. Sine J. Morr	eups strong dichael ry t tera gletary issey
Lewis Rivera Thornton NTERCEPT None PUNTING Blocked	<b>NO</b>	2 1 1 NO	18 15 12 YDS	9.0 15.0 12.0 AVG	11 15 12 LG	0 0 0 TD	INTERCEPT Bates Brown PUNTING Saxon	<b>NO</b>	NO 1 1 YDS 134	3 YDS 7 0 AVG 44.7	3.0 AVG 7.0 0.0 LG I	3t LG 7 0	TD 0 0 TB 0	Field _ De	Chicago Bears : W. Davis J. Wojciechowski M. Bortz J. Hilgenberg T. Thayer K. Van Horne K. Jennings T. Waddle	Starti LE LT RT RE LLB MLB RLB	ng Line T. Arm S. McN W. Per R. Den R. Rive M. Sine J. Morr	eups strong dichael ry t tera gletary issey olford son
ewis Rivera Infornton  NTERCEPT None  PUNTING Blocked  PUNT RETU Woolford	NO 1 JRNS	2 1 1 NO NO 2	18 15 12 YDS AVG YDS	9.0 15.0 12.0 AVG LG I	11 15 12 <b>LG</b> N20	0 0 0 TD TB	INTERCEPT Bates Brown PUNTING Saxon PUNT RETU	NO 3 JRNS	NO 1 1 YDS 134 NO	3 YDS 7 0 AVG 44.7 YDS	3.0 AVG 7.0 0.0 LG I 52	3t  LG 7 0  N20 1	TD 0 0 TB 0	Field _ De	Chicago Bears : W. Davis J. Wojciechowski M. Bortz J. Hilgenberg T. Thayer K. Van Horne K. Jennings T. Waddle J. Harbaugh	ed Fie Starti LE LT RT RE LLB MLB RLB LCB	Ing Line T. Arm S. McN W. Per R. Den R. Rive M. Sine J. Morr D. Woo	eups strong dichael ry t tera gletary issey olford son
Lewis Rivera Thornton  NTERCEPT None  PUNTING Blocked  PUNT RETU Woolford  KICKOFF RE	NO 1 JRNS	2 1 1 1 NO YDS NO 2 NO	18 15 12 YDS AVG YDS 5	9.0 15.0 12.0 AVG  AVG  2.5	11 15 12 LG N20	0 0 0 0 TD TB	INTERCEPT Bates Brown PUNTING Saxon PUNT RETU None KICKOFF R	NO 3 JRNS	NO 1 1 1 YDS 134 NO NO	3 YDS 7 0 AVG 44.7 YDS	3.0  AVG 7.0 0.0  LG I 52  AVG	3t  LG 7 0  N20 1  LG LG	TD 0 0 TB 0 TD	Field _ De WR LT LG C RG RT TE WR QB FB	Chicago Bears : W. Davis J. Wojciechowski M. Bortz J. Hilgenberg T. Thayer K. Van Horne K. Jennings T. Waddle J. Harbaugh B. Muster	ed Fie Starti LE LT RT RE LLB MLB RLB LCB RCB	Ing Line T. Arm S. McN W. Per R. Den R. Rive M. Sine J. Morr D. Woo L. Stine	eups strong dichael ry t tera gletary issey olford son
Lewis Rivera Riv	NO 1 JRNS	2 1 1 NO YDS NO 2 NO 3	18 15 12  YDS  AVG  YDS 5  YDS 44	9.0 15.0 12.0 AVG LG I AVG 2.5 AVG	11 15 12 <b>LG</b> N20 5	0 0 0 0 TD TB TB 0 0	INTERCEPT Bates Brown PUNTING Saxon PUNT RETU None KICKOFF R Wright	NO 3 JRNS	NO 1 1 1 1 1 1 1 1 1 1 1 1 1 1 1 1 1 1 1	3 YDS 7 0 AVG 44.7 YDS 18	3.0  AVG 7.0 0.0  LG I 52  AVG  AVG	3t  LG 7 0  N20 1  LG LG 18	1 TD 0 0 TB 0 TD 0	Field _ De	Chicago Bears : W. Davis J. Wojciechowski M. Bortz J. Hilgenberg T. Thayer K. Van Horne K. Jennings T. Waddle J. Harbaugh B. Muster	Starti LE LT RE LLB MLB RLB LCB RCB SS FS	ng Line T. Arm S. McA W. Per R. Den R. Rive M. Sini D. Wor L. Stin S. Gay M. Car	45 eups strong dichael rry t t terra gletary issey olford son le
ewis Rivera Thornton NTERCEPT None PUNTING Blocked PUNT RETU Woolford GICKOFF RI ewis	NO 1 JRNS	2 1 1 1 NO YDS NO 2 NO	18 15 12 YDS AVG YDS 5	9.0 15.0 12.0 AVG  AVG  2.5	11 15 12 LG N20	0 0 0 0 TD TB	INTERCEPT Bates Brown PUNTING Saxon PUNT RETU None KICKOFF R	NO 3 JRNS	NO 1 1 1 YDS 134 NO NO	3 YDS 7 0 AVG 44.7 YDS	3.0  AVG 7.0 0.0  LG I 52  AVG	3t  LG 7 0  N20 1  LG LG	TD 0 0 TB 0 TD	Field _ De	Chicago Bears : W. Davis J. Wojciechowski M. Bortz J. Hilgenberg T. Thayer K. Van Horne K. Jennings T. Waddle J. Harbaugh B. Muster N. Anderson	Starti LE LT RE LLB MLB RLB LCB RCB SS FS	ng Line T. Arm S. McA W. Per R. Den R. Rive M. Sini D. Wor L. Stin S. Gay M. Car	4:  eups strong dichael rry t trra gletary issey son ele rier
ewis Rivera Thornton NTERCEPT None PUNTING Blocked PUNT RETU Woolford CICKOFF RI Lewis Green	NO 1 IJRNS	2 1 1 NO YDS NO 2 NO 3 1 1	18 15 12 YDS AVG YDS 5 YDS 44 15	9.0 15.0 12.0 AVG LG I AVG 2.5 AVG 14.7 15.0	11 15 12 <b>LG</b> N20 5 LG 5 LG 5	0 0 0 TD 0 TD 0 0 0	INTERCEPT Bates Brown PUNTING Saxon PUNT RETU None KICKOFF RI Wright Gant	NO 3 JRNS ET.	NO 1 1 1 1 1 1 1 1 1 1 1 1 1 1 1 1 1 1 1	3 YDS 7 0 AVG 44.7 YDS 18 16	3.0  AVG 7.0 0.0  LG I 52  AVG 18.0 16.0	3t  LG 7 0  N20 1  LG 18 16	1 TD 0 0 TD TD 0 0 0	Field _ De	Chicago Bears : W. Davis J. Wojciechowski M. Bortz J. Hilgenberg T. Thayer K. Van Horne K. Jennings T. Waddle J. Harbaugh B. Muster N. Anderson  allas Cowboys R. Awalt	Starti LE LT RT RE LLB MLB RCB SS FS	ng Lind T. Arm S. McN W. Per R. Den R. Rive M. Sin J. Morr J. Woo L. Stin S. Gay M. Car	4's strong dichael fry terra gletary issey olford son le errier eups ert
ewis Rivera Thornton NTERCEPT None PUNTING Blocked PUNT RETU Woolford CICKOFF RI Lewis Green	NO 1 IJRNS	2 1 1 1 NO YDS NO 2 NO 3 1 AT	18 15 12 YDS AVG 5 YDS 44 15	9.0 15.0 12.0 AVG LG I AVG 2.5 AVG 14.7 15.0	11 15 12 <b>LG</b> N20 5 LG 5 LG 26 15	0 0 0 TD TB TD 0 0 0 YDS	INTERCEPT Bates Brown PUNTING Saxon PUNT RETU None KICKOFF RI Wright Gant	NO 3 JIRNS ET.	NO 1 1 1 1 1 1 1 1 1 1 1 1 1 1 1 1 1 1 1	3 YDS 7 0 AVG 44.7 YDS 18 16	3.0  AVG 7.0 0.0  LG I 52  AVG 18.0 16.0	3t  LG 7 0  N20 1  LG 18 16  SK/Y	TD 0 0 TD 0 0 0 0 0 0 0 0 0 0 0 0 0 0 0	Field  Def  WR  LT  LG  C  RG  RT  TE  WR  QB  FB  RB	Chicago Bears : W. Davis J. Wojciechowski M. Bortz J. Hilgenberg T. Thayer K. Van Horne K. Jennings T. Waddle J. Harbaugh B. Muster N. Anderson  allas Cowboys R. Awalt	Starti LE LT RT RE LLB MLB RCB RCB SS FS	Id Goal T. Arm S. McN W. Per R. Den R. Rive M. Sinu J. Morr D. Woo L. Stin S. Gay M. Car	4's strong dichael ry t era gleetary issey olford son le erier eups ert llas
ewis Rivera Rhornton NTERCEPT Rone Blocked PUNT RETU Woolford GICKOFF RI Lewis Green PASSING (I Harbaugh	NO 1 IJRNS	2 1 1 1 NO VDS NO 2 NO 3 1 AT 4-0	18 15 12 YDS AVG YDS 5 YDS 44 15 TT 4	9.0 15.0 12.0 AVG LG I AVG 2.5 AVG 14.7 15.0 COMM	11 15 12 <b>LG</b> N20 <b>LG</b> 5 <b>LG</b> 26 15 <b>P</b> 2	0 0 0 TD TB TB TD 0 0 1 YDS 218	INTERCEPT Bates Brown PUNTING Saxon PUNT RETU None KICKOFF R Wright Gant PCT 50.0	NO 3 JIRNS ET.	NO 1 1 1 1 1 1 1 1 1 1 1 1 1 1 1 1 1 1 1	3 YDS 7 0 AVG 44.7 YDS 18 16	3.0  AVG 7.0 0.0  LG I 52  AVG 18.0 16.0	3t  LG 7 0  N20 1  LG 18 16  SK/YY 3/1'	1	WR LT LG C RG RT TE WR QB FB RB	Chicago Bears : W. Davis J. Wojciechowski M. Bortz J. Hilgenberg T. Thayer K. Van Horne K. Jennings T. Waddle J. Harbaugh B. Muster N. Anderson  Lallas Cowboys R. Awalt M. Tuinei	Starti LE LT RE LLB MLB RCB SS FS Starti LE LT	Id Goal  Ing Line S. McM W. Per R. Den R. Rive M. Sine J. Morr D. Woo L. Stin S. Gay M. Car  T. Tolb T. Casi R. Mar	4 distribution of the strong o
ewis Rivera Rhornton NTERCEPT Rone Blocked PUNT RETU Woolford GICKOFF RI Lewis Green PASSING (I Harbaugh	NO 1 IJRNS	2 1 1 1 NO VDS NO 2 NO 3 1 AT 4-0	18 15 12 YDS AVG 5 YDS 44 15	9.0 15.0 12.0 AVG LG I AVG 2.5 AVG 14.7 15.0 COMM	11 15 12 <b>LG</b> N20 5 LG 5 LG 26 15	0 0 0 TD TB TD 0 0 0 YDS	INTERCEPT Bates Brown PUNTING Saxon PUNT RETU None KICKOFF RI Wright Gant	NO 3 JIRNS ET.	NO 1 1 1 1 1 1 1 1 1 1 1 1 1 1 1 1 1 1 1	3 YDS 7 0 AVG 44.7 YDS 18 16	3.0  AVG 7.0 0.0  LG I 52  AVG 18.0 16.0	3t  LG 7 0  N20 1  LG 18 16  SK/Y	1	WR LT LG C RG RT TE WR OB FB RB	Chicago Bears : W. Davis J. Wojciechowski M. Bortz J. Hilgenberg T. Thayer K. Van Horne K. Jennings T. Waddle J. Harbaugh B. Muster N. Anderson  Lallas Cowboys R. Awalt M. Tuinei K. Gogan M. Stepnoski	ed Fie Starti LE LT RT RE LLB MLB RCB SS FS Starti LE LT RT	Id Goal  Ing Line S. McM W. Per R. Den R. Rive M. Sine J. Morr D. Woo L. Stin S. Gay M. Car  T. Tolb T. Casi R. Mar	4 distribution of the strong o
ewis Rivera Thornton NTERCEPT None PUNTING Blocked Voolford CICKOFF RI Lewis Green PASSING (I Harbaugh Buford	NO 1 IJRNS ET.	2 1 1 NO YDS NO 2 NO 3 1 AT 44	18 15 12 YDS AVG YDS 5 YDS 44 15 TT 44 1	9.0 15.0 12.0 AVG LG I AVG 2.5 AVG 14.7 15.0 COMM	11 15 12 <b>LG</b> 8 <b>N20</b> 5 <b>LG</b> 26 15	0 0 0 TD TB TD 0 0 1 YDS 218 15	INTERCEPT Bates Brown PUNTING Saxon PUNT RETL None KICKOFF R Wright Gant PCT 50.0 100.0	NO 3 JIRNS ET.	NO 1 1 1 1 1 1 1 1 1 1 1 1 1 1 1 1 1 1 1	3 YDS 7 0 AVG 44.7 YDS 18 16	3.0  AVG 7.0 0.0  LG I 52  AVG 18.0 16.0	3t  LG 7 0  N20 1  LG 18 16  SK/YY 3/1' 0/00	TD 0 0 TD TD 0 0 0 TD 0 0 TD	Field  Def  WR  LT  LG  C  RG  RT  TE  WR  OB  FB  RB  C  TE  LG  C  C	Chicago Bears : W. Davis J. Wojciechowski M. Bortz J. Hilgenberg T. Thayer K. Van Horne K. Jennings T. Waddle J. Harbaugh B. Muster N. Anderson  Lallas Cowboys R. Awalt M. Tuinei K. Gogan M. Stepnoski	ed Fie	Id Goal  ng Line S. McM W. Per R. Den R. Rive M. Sine J. Morr D. Woo L. Stin S. Gay M. Car  ting Lin T. Tolb T. Casi R. Mar J. Jeffe	4:  sups strong dichael ry t t trra sups sups sups dichael ry t t t rra dichael ricra sups sups dichael dichae
ewis Rivera Thornton NTERCEPT None PUNTING Blocked Voolford CICKOFF RI Lewis Green PASSING (I Harbaugh Buford	NO 1 IJRNS ET.	2 1 1 1 NO VDS NO 2 NO 3 1 AT 4-0	18 15 12 YDS AVG YDS 5 YDS 44 15 TT 44 1	9.0 15.0 12.0 AVG LG I AVG 2.5 AVG 14.7 15.0 COMM	11 15 12 <b>LG</b> 8 <b>N20</b> 5 <b>LG</b> 26 15	0 0 0 TD TB TB TD 0 0 1 YDS 218	INTERCEPT Bates Brown PUNTING Saxon PUNT RETU None KICKOFF R Wright Gant PCT 50.0 100.0	NO 3 JIRNS ET.	NO 1 1 1 1 1 1 1 1 1 1 1 1 1 1 1 1 1 1 1	3 YDS 7 0 AVG 44.7 YDS 18 16	3.0  AVG 7.0 0.0  LG I 52  AVG 18.0 16.0	3t  LG 7 0  N20 1  LG 18 16  SK/YY 3/1'	TD 0 0 TD TD 0 0 0 TD 0 0 TD	Field  Def  WR  LT  LG  C  RG  RT  TE  WR  OB  FB  RB  C  TE  LT  LG  C  RG	Chicago Bears : W. Davis J. Wojciechowski M. Bortz J. Hilgenberg T. Thayer K. Van Horne K. Jennings T. Waddle J. Harbaugh B. Muster N. Anderson  Lallas Cowboys R. Awalt M. Tuinei K. Gogan M. Stepnoski J. Gesek	d Fie Starti LE LT RT RE LLB MLB RCB SS FS Start LE LT RT RE MLB MLB RCB RCB RCB RCB RCB RCB RCB RCB RCB RC	ng Lind T. T. Arm S. McA W. Per R. Den R. Rive M. Sind J. Morr D. Woo L. Stin S. Gay M. Car T. Tolb T. Casi R. Mar J. J. Mar K. Rive R. Gay M. Sind K. Car K. Ca K.	4:  sups strong dichael ry t t trra sups sups dichael ry sups dichael ry sups dichael ricr sups dichael dichae
ewis Rivera Rive	NO 1 IJRNS ET.	2 1 1 NO YDS NO 2 NO 3 1 AT 44	18 15 12 YDS AVG YDS 5 YDS 44 15 TT 44 1	9.0 15.0 12.0 AVG LG I AVG 2.5 AVG 14.7 15.0 COMM	11 15 12 <b>LG</b> 8 <b>N20</b> 5 <b>LG</b> 26 15	0 0 0 TD TB TD 0 0 1 YDS 218 15	INTERCEPT Bates Brown PUNTING Saxon PUNT RETL None KICKOFF R Wright Gant PCT 50.0 100.0	NO 3 JRNS ET.  TD 1 0	NO 1 1 1 1 1 1 1 1 1 1 1 1 1 1 1 1 1 1 1	3 YDS 7 0 AVG 44.7 YDS 18 16	3.0  AVG 7.0 0.0  LG I 52  AVG 18.0 16.0	3t  LG 7 0  N20 1  LG 18 16  SK/YY 3/1' 0/00	1	WR LT LG C RG RB LT LG C RG RB RB	Chicago Bears : W. Davis J. Wojciechowski M. Bortz J. Hilgenberg T. Thayer K. Van Horne K. Jennings T. Waddle J. Harbaugh B. Muster N. Anderson  Lallas Cowboys R. Awalt M. Tuinei K. Gogan M. Stepnoski J. Gesek N. Newton J. Novacek	ed Fie	Id Goal  Ing Lind  T. Arm  S. McA  W. Per  R. Den  R. Rive  M. Sind  J. Morr  D. Woo  L. Stin  S. Gay  M. Car  T. Tolb  T. Casi  R. Mar  J. Jeff  K. Nort  J. Del I	4:  sups strong dichael ry t t trra sups sups dichael ry sups dichael ry sups dichael ricr sups dichael dichae
ewis Rivera Rive	NO 1 IJRNS ET.	2 1 1 NO YDS NO 2 NO 3 1 AT 4.	18 15 12 YDS AVG YDS 5 YDS 44 15 TT 44 1	9.0 15.0 12.0 AVG LG I AVG 2.5 AVG 14.7 15.0 COMM	11 15 12 <b>LG</b> N20 5 <b>LG</b> 26 15	0 0 0 TD TB TD 0 0 1 YDS 218 15 YDS	INTERCEPT Bates Brown PUNTING Saxon PUNT RETU None KICKOFF R Wright Gant PCT 50.0 100.0	NO 3 JRNS ET.  TD 1 0	NO 1 1 1 1 1 1 1 1 1 1 1 1 1 1 1 1 1 1 1	3 YDS 7 0 AVG 44.7 YDS 18 16 LC 18 18 LC	3.0  AVG 7.0 0.0  LG I 52  AVG 18.0 16.0	3t  LG 7 0  N20 1  LG 18 16  SK/Y  SK/Y	1	WR LT LG C RG RT TE TE TE	Chicago Bears : W. Davis J. Wojciechowski M. Bortz J. Hilgenberg T. Thayer K. Van Horne K. Jennings T. Waddle J. Harbaugh B. Muster N. Anderson  Lallas Cowboys R. Awalt M. Tuinei K. Gogan M. Stepnoski J. Gesek N. Newton J. Novacek A. Roberts	ed Fie	Id Goal Ing Lind T. Arm S. McM W. Per R. Den R. Rive M. Sinu J. Morr D. Woo L. Stin T. Tolb T. Casi R. Mar T. Tolb K. Nort T. Tolb J. J. J. Holt J. Smill J. Holt	4 strong dichael ry t terra gletary issey olford son de rier eups ert llas yland coat on Rio chael rier con Rio chael rier reconstruction on Rio chael rier reconstruction
ewis Rivera Infornton  NTERCEPT None  PUNTING Blocked  PUNT RETU Woolford	NO 1 IJRNS ET.	2 1 1 NO YDS NO 2 NO 3 1 AT 4.	18 15 12 YDS AVG YDS 5 YDS 44 15 TT 44 1	9.0 15.0 12.0 AVG LG I AVG 2.5 AVG 14.7 15.0 COMM	11 15 12 <b>LG</b> N20 5 <b>LG</b> 26 15	0 0 0 TD TB TD 0 0 1 YDS 218 15 YDS	INTERCEPT Bates Brown PUNTING Saxon PUNT RETU None KICKOFF R Wright Gant PCT 50.0 100.0	NO 3 JRNS ET.  TD 1 0	NO 1 1 1 1 1 1 1 1 1 1 1 1 1 1 1 1 1 1 1	3 YDS 7 0 AVG 44.7 YDS 18 16 LC 18 18 LC	3.0  AVG 7.0 0.0  LG I 52  AVG 18.0 16.0	3t  LG 7 0  N20 1  LG 18 16  SK/Y  SK/Y	1	WR LT LG C RG RT LT LG C RG RT TE LT LG C RG RT LT LG C RG RT TE	Chicago Bears : W. Davis J. Wojciechowski M. Bortz J. Hilgenberg T. Thayer K. Van Horne K. Jennings T. Waddle J. Harbaugh B. Muster N. Anderson  Lallas Cowboys R. Awalt M. Tuinei K. Gogan M. Stepnoski J. Gesek N. Newton J. Novacek	ed Field Startific LE LT RE LLB MLB RCB SS FS LE LT RT RE LLB RCB RCB RCB RCB RCB RCB RCB RCB RCB RC	Id Goal  Ing Lind  T. Arm  S. McM  W. Per  R. Den  R. Rive  M. Sinu  J. Morr  J. Word  L. Stin  T. Tolb  T. Casi  R. Mar  T. Tolb  T. Casi  R. Mar  J. Jeffe  K. Nort  J. Del J  V. Smi  I. Holt  L. Brov	4:  Eups strong dichael ry t terra gletary issey olford son de rier eups ert llas yland coat on Rio th



1994	NFC	Fir	st R	lou	nd		Ch	ica	go	Bea	rs	35,	Mir	nesota '	Viki	ngs	18
January	/ 1, 1995	,	ŀ	нн м	Metroc	lome	А	ttenc	lance	: 60,3	47			١	Neath	er: Ind	oors
			1		2	3	4		Fina				TEA	M STATISTICS		СНІ	М
Chicago Bear:			0		14 6	7 3	14 6		3				Tot	al First Downs		18	2
Minnesota Vik	angs		J	5	ь	3	Ь		18	В				By Rushing		5	
Team Q	Play									CHI	MIN	ı		By Passing		11	
MIN 1 CHI 2	Reveiz Tillman									0 7	3			By Penalty		2	
CHI 2						lsh (Butler k	kick)			14	3			Third Down: M	ld/Att.	5/11	11/
MIN 2 CHI 3	Carter 4 Harris 2					(Two-pt fail	ed)			14 21	9			Third Down: E	ff.	45%	5
AIN 3	Reveiz									21	12		Tot	al Net Yards		308	3
CHI 4						lsh (Butler k				28	12			Total Offensiv	e Plays	s 54	
MIN 4 CHI 4						wo-pt failed rn (Butler ki				28 35	18 18			Average Per P		5.7	4
			,			,	,						Net	Yards Rushing		94	
			FIN	ΔΙ ΙΝ	ınıvını	JAL STATIS	TICS						1100	Total Rushing		30	
				AL		DAL CIATIO								Avg. Per Rush	-	3.1	2
Chicago Be	ears					Minnes	ota Vi	king	S				Not	Yards Passing		214	34
RUSHING	NO	YDS	AVG	LG	TD	RUSHING		NO	YDS	AVG	LG	TD	Nec	Sacked/Yards		1/7	2/
Harris	13	67	5.2	29t	1	Allen		12	27	2.3	10	0		Gross Yards P			3
Tillman	11	19	1.7	8	1	Graham		4	13	3.3	9	0			-	•	
Walsh	5	5	1.0	5	0	Moon		2	9	4.5	9	0		AttCompInt		3-15-1	
Graham	1	3	3.0	3	0	Smith		1	0	0.0	0	0	_	Completion Po		65.2	54
														its/Average	•	3/38.7	
RECEIVING	NO	YDS	AVG	LG	TD	RECEIVIN	G	NO	YDS	AVG	LG	TD		alties/Yards		6/30	11/8
Graham	4	108	27.0	52	1	Lee		11	159	14.5	38	1		ıbles/Lost		1/1	3
Conway	4	56	14.0	23	0	Carter		8	61	7.6	19	1		d Goals			<u>29,</u> 4
Harris	3	20	6.7	8	0	P. Jordan		4	35	8.8	16	0	_ D	enotes Convert	ed Fie	ld Goal	
Carter	1	16	16.0	16	0	Reed		3	39	13.0	18	0					
lennings	1	9	9.0	9t	1	Ismail		3	29	9.7	20	0		Chicago Bears	Starti	ing Line	eups
Fillman	1	7	7.0	7	0	S. Jordan		2	16	8.0	11	0	WR	J. Graham	LE	T. Arm	strong
Green	1	5	5.0	5	0	Palmer		1	11	11.0	11	0	LT	A. Heck	LT	C. Sim	pson
						Allen		1	1	1.0	1	0	LG	T. Perry	RT	C. Zori	ch
													C	J. Fontenot	RE	A. Spel	llman
NTERCEPTION	IS NO	YDS	AVG	LG	TD	INTERCEP	TIONS		YDS	AVG	LG	TD	RG	J. Leeuwenburg	g <b>WLB</b>	J. Cain	
incoln	1	12	12.0	12	0	Parker		1	10	10.0	10	0	RT	J. Williams	MLB	D. Jone	28
Minter	1	7	7.0	7	0								TE	M. Cook	SLB	V. Smit	th
													WR	C. Conway	LCB	D. Woo	olford
PUNTING N	O YDS	AVG	LG I	N20	ТВ	PUNTING	NO	YDS	AVG	LG I	N20	ТВ	QB	S. Walsh	RCB	M. Dou	ıglass
Bardocki	3 116	38.7	45	1	0	Saxon	4	131	32.8	34	3	0	FB	R. Harris	SS	S. Gay	le
													RB	L. Tillman	FS	M. Cari	rier
PUNT RETURN	S NO	YDS	AVG	LG	TD	PUNT RET	URNS	NO	YDS	AVG	LG	TD					
Graham	1	1	1.0	1	0	Palmer		0	0	0.0	0	0	l N	innesota Vikin	as Sta	rtina Li	neup
													TE	S. Jordan	LE	R. Harr	-
CICKOFF RET.	NO	YDS	AVG	LG	TD	KICKOFF F	RET.	NO	YDS	AVG	LG	TD	TE	A. Jordan	LT	H. Tho	mas
.ewis	2	47	23.5	28	0	Smith		6	132	22.0	58	0	LT	T. Steussie	RT	J. Rand	dle
Green	1	18	18.0	18	0								LG	R. McDaniel	RE	J. Harri	
		_		_						_			C	J. Christy		C. Jenk	
PASSING (CHI			COM		YDS	PCT	TD	INT	L		SK/Y		RG	B. Dafney		J. Del F	
Valsh	2	3	1	5	221	65.2	2	1	5	2	1/7		RT	C. Hinton		E. McD	
													TE	J. Gerek		A. Park	
					VDC	DCT	TD	INIT		•	CVA	DC.				A. Paik	CI
			COM		YDS	PCT	TD	INT	L		SK/Y						shir
PASSING (MIN Moon Salisbury	5		2		292 59	55.8 44.4	2	2	38	В	2/1	1	WR QB	C. Carter W. Moon		D. Was	



1	994	NFC	Div	visio	ona	al	5	San	Fra	ncis	CO	49	ers	s 44, Chicago Bears 15
Ja	anuary	7, 199	5	(	Cand	lesticl	k Park	A	ttenc	lance	: 64,6	44		Weather: 60 degrees; wind S 17 mph
				1		2	3	4		Fina	ı			TEAM STATISTICS CHI SF
Chicago				3		0 23	0 7	12 7		15 44				Total First Downs 20 27
San Fra	IIICISCI	J 49el S		,	,	23	,	,		44	+			By Rushing 4 13
Team	Q	Play									HI	SF		By Passing 13 11
CHI SF	1	Butler : Floyd 2									3 3	0 7		By Penalty 3 3
SF	2						g (kick failed	i)			3	13		Third Down: Md/Att. 8/16 4/9
SF	2	Floyd 4				kick)					3	20		Third Down: Eff. 50% 44%
SF SF	2	Brien 3 Young				kick)					3 3	23		Total Net Yards 247 330
SF	3	Floyd 1	-yard	run (Bı	rien k	ick)					3	37		Total Offensive Plays 69 64
CHI SF	4	Flaniga Walker					mer (Two-p	t failed	)		9 9	37 44		Average Per Play 3.6 5.2
CHI	4	Tillman					ed)				15	44		Net Yards Rushing 39 145
														_
				FIN	AL IN	IDIVID	UAL STATIS	TICS						Total Rushing Plays 18 37  Avg. Per Rush 2.2 3.9
Chica	go Be	ears					San Fra	ncisc	o 49	ers				Net Yards Passing 208 185
RUSHIN	_		YDS	AVG	LG	TD	RUSHING		NO	YDS	AVG	LG	TD	Sacked/Yards Lost 4/31 1/5
Harris		8	26	3.3	11	0	Watters		11	55	5.0	15	0	Gross Yards Passing 239 190
Tillman		6	5	0.8	3	1	Floyd		10	25	2.5	5	3	AttCompInt. 47-29-2 26-18-0
Green		2			5	0	Young		5	32	6.4	7	1	Completion Pct. 61.7 69.2
Walsh		1			0	0	Grbac		4	-5	-1.3	0	0	Punts/Average 4/36.8 2/38.5
T. Carte	r	1	0	0.0	0	0	Carter		3	20	6.7	23	0	Penalties/Yards 4/32 3/16
							Walker		3	3 15	1.0 15.0	2 15	1 0	Fumbles/Lost 2/0 3/1
							Taylor		'	13	15.0	13	U	Field Goals 39 36
RECEIV	ING	NO	YDS	AVG	LG	TD	RECEIVIN	G	NO	YDS	AVG	LG	TD	
Green		5			22	0	Jones	_	5	26	5.2	11	1	_ Denotes Converted Field Goal
Wetnig	ht	5	39	7.8	19	0	Taylor		4	51	12.8	15	0	
Harris		5	24	4.8	10	0	Rice		4	48	12.0	18	0	Chicago Bears Starting Lineups
Graham	1	4	33	8.3	13	0	Watters		3	18	6.0	11	0	WR J. Graham LE T. Armstrong
Waddle		3	49	16.3	20	0	D. Carter		1	44	44.0	44	0	LT A. Heck LT C. Simpson
Conway		3		8.3	9	0	Popson		1	3	3.0	3	0	LG T. Perry RT C. Zorich
Jenning	js	2			14	0								C J. Fontenot RE A. Spellman
Tillman	n	1		4.0 2.0	4 2t	0								RG J. Leeuwenburg WLB J. Cain
Flaniga	11	'	2	2.0	21	'								RT J. Williams MLB D. Jones
INTERC	FPTINI	us NO	YDS	AVG	IG	TD	INTERCEF	PTIONS	NΩ	YDS	AVG	IG	TD	TE K. Jennings SLB V. Smith
None							Hanks		1	31	31.0	31	0	WR C. Conway LCB D. Woolford
							Davis		1	0	0.0	0	0	QB S. Walsh RCB J. Lincoln
														FB R. Harris SS S. Gayle
PUNTIN	G N	O YDS	AVG	LG I	N20	ТВ	PUNTING	NO	YDS	AVG	LG	N20	TB	TE R. Wetnight FS M. Carrier
Gardoc	ki	4 147	36.8	50	0	0	Wilmsme	yer 2	77	38.5	39	0	1	
DUNT D	FTUDA		VDO	****			PUNT RET	runuo.		VDO	41/0			San Francisco 49ers Starting Lineups
PUNT R Graham		I <b>S NO</b> 0		<b>AVG</b> 0.0	LG O	<b>TD</b> 0	D. Carter	IUKNS	<b>NO</b> 2	YDS 6	<b>AVG</b> 3.0	<b>LG</b> 6	<b>TD</b> 0	SE J. Taylor LE D. Brown
urariari	'	U	U	0.0	U	U	D. Carter		_	U	5.0	U	U	LT S. Wallace LT B. Young
KICKOFI	F RET.	NO	YDS	AVG	LG	TD	KICKOFF	RET.	NO	YDS	AVG	LG	TD	LG J. Sapolu RT D. Stubblefield
Lewis				25.0	32	0	Walker		1		14.0	14	0	C B. Oates RE R. Jackson
Green		1		12.0	12	0	D. Carter		1		10.0	10	0	RG D. Deese LLB L. Woodall
			_		_									RT H. Barton MLB G. Plummer
PASSIN		-		СОМ		YDS	PCT	TD ,	INT	LC		SK/\		TE B. Jones RLB K. Norton
Kramer Walsh			28 19		9 0	161 78	67.9 52.6	1 0	0	20		4/3 0/0		FL J. Rice LCB E. Davis
**0:511			J	'	J	70	J2.U	J	۷	24	-	U/L	,	QB S. Young RCB D. Sanders
PASSIN	G (SF)	A1	п	сом	P	YDS	PCT	TD	INT	LC	à	SK/\	/DS	RB R. Watters SS T. McDonald
Young	J (01)		22		6	143	72.3	1	0	18		1/5		FB W. Floyd FS M. Hanks
Grbac			4		2	47	50.0	0	0	44		0/0		W. Hoyd 19 W. Hanks



200	1 NF	-C	Div	isid	ona	ıl			hila	ade	elph	ia I	ag	les	s 33, Chicago Be	ars	19
Januar	y 19, 2	200	2		Soldi	er Field	i		At	ttenc	lance:	66,9	44		Weather: 31 degrees; win	d W 8	mph
					1	2		3	4		Final				TEAM STATISTICS	СНІ	F
Philadelphia		3		Е		7		7	13		33				Total First Downs	10	
Chicago Bea	rs			(	)	7		7	5		19	9				6	
Team Q	Play										Р	н	СНІ		By Rushing		
PHI 1			4-yard	l field	goal							3	0		By Passing	2	
PHI 1			3-yard			1.:-	.1.\					6	0		By Penalty	2	
CHI 2 PHI 2						nger kid n McNa		ers ki	ck)			6 3	7 7		Third Down: Md/Att.	5/14	4
CHI 3	Azur	mah	39-y	ard in	terce	ption r	eturn (	Eding	er kick	)	1	3	14		Third Down: Eff.	36%	2
PHI 3 CHI 4						McNal	ob (Ake	ers kic	k)			20 20	14 17		Total Net Yards	184	3
лі 4 РНІ 4			38-ya D-yard			aı						23	17		Total Offensive Play	s 47	
PHI 4			6-yard									26	17		Average Per Play	3.9	
PHI 4 CHI 4						rs kick Id zone						3 3	17 19		Net Yards Rushing	111	
JIII 4	Jaic	Ly,	Lanue	ta ob	III CI	iu zone						,,,	10		Total Rushing Plays	23	
				FIN	141 18	IDIVIDU	IAL CT	ATICTI	cc						Avg. Per Rush	4.8	
				FIIN	IAL III	יחואוחו	JAL SI	AIISII	us .						Net Yards Passing	73	2
Chicago B	ears						Phil	adel	ohia I	Eagl	es				Sacked/Yards Lost	2/16	2
RUSHING		NO	YDS	AVG	LG	TD	RUSI	-		_	YDS	AVG	LG	TD	Gross Yards Passing		2
homas		15	36	2.4	6	0	Stale	<u>e</u> y		18	66	3.7	13	0	1	-	
ohnson		3	7	2.3	3	0	McN	abb		8	37	4.6	14	1		22-11-3	
Allen		2	7	3.5	4	0	Buck	chalter		3	5	1.7	2	0	Completion Pct.	50.0	6
Merritt		1	47	47.0	47t	1	Read	ler		1	-1	-1.0	-1	0	Punts/Average	5/38.2	4/4
White		1	15	15.0	15	0	Land	leta		1	-20 -	-20.0	-20	0	Penalties/Yards	1/5	6
Matthews		1	-1	-1.0	-1	0									Fumbles/Lost	1/1	(
DEGENUNG			YDS	AVG			DEOL	EIVING			VDO	4140		<b>TD</b>	Field Goals	38	<u>34</u> ,
RECEIVING White		NO 4	30	7.5	<b>LG</b> 12	<b>TD</b> 0	Stale			NU 7	<b>YDS</b> 54	7.7	<b>LG</b> 14	TD 1			<u>40</u> ,
Booker		2	18	9.0	14	0	Thra	•		5	73	14.6	43	0	_ Denotes Converted Fie	ld Goal	l
Terrell		2	18	9.0	11	0	Lewi			3	32	10.7	14	0	Chicago Bears Start	ing Lind	eups
Thomas		1	11	11.0	11	0	Mart	in		3	18	6.0	13t	1	WR D. Terrell LE	B. Rob	insoi
Allen		1	9	9.0	9	0	Thon	nason		2	39	19.5	30	0	LT B. Brockermeyer LT	T. Was	
Baxter		1	3	3.0	3	0	Pinks	ston		2	19	9.5	13	0	LG R. Tucker RT	K. Tray	_
							Mitcl	hell		2	14	7.0	8	0		P. Dan	
							Buck	chalter		2	13	6.5	9	0	<b>3</b> 5. M.C		
																W. Hol	
INTERCEPTIO	NS		YDS			TD		RCEPT	IONS		YDS	AVG	LG	TD		B. Urla	
Azumah		1	39	39.0	39t	1	Moor			1	18	18.0	18	0	TE F. Baxter SLB	R. Colv	/in
							Cook			1	15	15.0	15	0	WR M. Booker LCB	R. McQ	)uart
							Emm	IONS		1	0	0.0	0	0	QB J. Miller RCB	W. Har	ris
PUNTING	NO Y	ns	AVG	IG I	N20	тв	PUN	TING	NO	VDS	AVG	LG I	พอก	тв	RB A. Thomas SS	T. Parr	ish
Maynard			38.2	54	1	0	Land		4		41.5	49	1	0	TE J. Davis FS	M. Bro	wn
,																	
PUNT RETUR	NS	NO	YDS	AVG	LG	TD	PUN	T RETU	RNS	NO	YDS	AVG	LG	TD	Philadelphia Eagles St	arting L	ineu
McQuarters		1	10	10.0	10	0	Mitcl	hell		2	27	13.5	15	0	WR T. Pinkston LE	B. Whi	
lohnson		1	3	3.0	3	0									LT Tr. Thomas LT	C. Sim	_
								OFF RI	ET.		YDS	AVG	LG				
CICKOFF RET	.		YDS			TD	Mitcl	hell		4	84	21.0	30	0	LG J. Welbourn RT	P. Gras	
Denson		6	120		24	0									C H. Fraley RE	H. Dou	-
lohnson		2	60	30.0	32	0										M. Calo	
PASSING (CH	II) A		СОМР	v	ne	DCT	TD	INT		_	v/vna		TING		RT J. Runyan MLB	J. Trott	ter
-	II) AI 11		COMP 8		J <b>S</b> 36	<b>PCT</b> 47.1	<b>TD</b> 0	INT 2	<b>LG</b> 12	S	1/9		<b>TING</b> 7.9		TE C. Lewis SLB	C. Emr	nons
Matthews Miller		5	3		23	60.0	0	1	14		1/9		7.9 31.7		WR J. Thrash LCB	T. Vinc	ent
viii[C]		_	ی	4	_0	00.0	U	1	14		177		,,,,		QB D. McNabb RCB	B. Tayl	lor
PASSING (PH	II) AT	т	COMP	YI	10	PCT	TD	INT	LG		K/YDS	DA	TING		RB D. Staley FS	B. Daw	/kins
			COMP	11		FUI	I D										

# PLAYOFF SUMMARY



2005	5 NF	C	Div	/isi	ona	al			Ca	arol	ina	Pa	nth	ers	29	, Chicago	Ве	ears	21
January	/ 15, 2	00	6	9	oldie	er Field	d		А	ttend	ance	: 62,2	09	W	eathe	r: 40 degrees;	wind	SE 15	mph
				1		2	3	3	4		Fina	ı			TEA	M STATISTICS		CAR	CH
Carolina Panti				7		9	7		6		29				Tot	al First Downs		21	2
Chicago Bear	S			0		7	7	/	7		2	1				By Rushing		6	
Team Q	Play										C	AR	СНІ			By Passing		14	
CAR 1							e (Kasay	y kick)				7	0			By Penalty		1	
CAR 2 CAR 2				d field d field								10 13	0			Third Down: Mo	d/Att.	5/12	3/1
CHI 2		•		n (Gou	_							13	7			Third Down: Eff		42%	23
CAR 2				d field								16	7		Tot	al Net Yards		434	28
CHI 3 CAR 3							an (Gou omme (I					16 23	14 14		100	Total Offensive	Dlav		6
CHI 4				run (G			Jc (.	naoay	icioic)			23	21				-	6.7	4
CAR 4	Mang	jun	ı 1-ya	rd pas	s fro	m Dell	nomme	(kick f	ailed	)	2	29	21		Not	Average Per Pl	ay	123	
															Net	Yards Rushing	DI		9
				FIN	AL IN	DIVID	JAL STA	ATISTIC	CS							Total Rushing I	Plays	31	2
Chicago Be	are						Caro	olina	Dani	hore					Not	Avg. Per Rush Yards Passing		4.0 <b>311</b>	3. <b>18</b>
RUSHING		ın	YDS	AVG	LG	TD	RUSH		raiii		YDS	AVG	LG	TD	Net	Sacked/Yards	Loot	1/8	1/
lones		20	80	4.0	24	0	Foste			16	54	3.4	17	0		Gross Yards Pa			19
Peterson		5	9	1.8	5	1	Going			10	34	3.4	10	0		AttCompInt.		3-24-1	
		о 1				0	Smith				26			0					41-17-
Grossman			5	5.0	5					3		8.7	22		_	Completion Pc		72.7	41.
McKie		1	3	3.0	3t	1	Deino	omme		2	9	4.5	9	0		its/Average		5/41.2	7/35.
	_															alties/Yards		9/50	4/1
RECEIVING	N		YDS	AVG	LG	TD		IVING		NO	YDS	AVG	LG	TD		nbles/Lost		3/0	0/
Berrian		5	68	13.6	17	0	Smith			12	218	18.2		2		d Goals		<u>38</u> , <u>37</u>	Non
Muhammad		3	58	19.3	24	0	Proeh			3	28	9.3	11	0	_ D	enotes Converte	ed Fie	ld Goal	
lones		3	30	10.0	27	0	Carte			2	43	21.5	29	0					
Gage		3	28	9.3	24	0	Hoov			2	13	6.5	7	0		Chicago Bears		-	-
Clark		2	5	2.5	4	1	Going			1	14	14.0	14	0	WR	M. Muhammad	LE	A. Ogui	nleye
Peterson		1	3	3.0	3	0	Colbe	ert		1	9	9.0	9	0	LT	J. Tait	LT	T. Harri	S
							Foste	er		1	3	3.0	3	0	LG	R. Brown	RT	I. Scott	
							Mang	gum		1	1	1.0	1t	1	С	O. Kreutz	RE	A. Brov	/n
							Robe	rtson		1	-10	-10.0	-10	0	RG	R. Garza	WLB	L. Brigg	js
															RT	F. Miller	MLB	B. Urla	cher
INTERCEPTION	NS N	10	YDS	AVG	LG	TD	INTER	RCEPTI	ONS	NO	YDS	AVG	LG	TD	TE	D. Clark	SLB	H. Hille	nmeye
Jrlacher		1	20	20.0	20	0	Lucas	S		1	1	1.0	1	0	WR	J. Gage	LCB	C. Tillm	an
															QB	R. Grossman	RCB	N. Vasl	ner
PUNTING N	10 YD	S	AVG	LG I	N20	тв	PUNT	ING	NO	YDS	AVG	LG I	N20	ТВ	RB	T. Jones	SS	M. Brov	vn
Maynard	7 24	16	35.1	54	0	0	Baker	r	5	206	41.2	47	3	1	TE	J. McKie	FS	C. Harr	S
PUNT RETURN	IS N	10	YDS	AVG	LG	TD	PUNT	RETUI	RNS	NO	YDS	AVG	LG	TD		arolina Panther	s Sta	rtina Li	neuns
Vasher		2	1	0.5	6	0	Smith			2	-1	-0.5	0	0		S. Smith	LE	J. Pepp	
															LT	T. Wharton	LT	B. Bucl	
CICKOFF RET.	N	10	YDS	AVG	LG	TD	KICKO	OFF RE	т.	NO	YDS	AVG	LG	TD	LG	M. Wahle	RT	J. Cars	tens
Davis		5	115	23.0	31	0	Robe	rtson		4	100	25.0	34	0	С	J. Mitchell		M. Ruc	
Peterson		1		17.0	17	0									RG	T. Reyes	WLB	W. With	nerspo
															RT	J. Gross		D. More	
PASSING (CHI	) ATT		СОМЕ	YE	ıs	PCT	TD	INT	LG	i S	K/YDS	6 R#	TING			M. Gaines		B. Shor	
Grossman	41		17	19		41.5	1	1	27		1/7		4.1			K. Colbert		C. Gam	
	••		.,	.0	-	0	•		_,						QB	J. Delhomme		K. Luca	
PASSING (CAF	) ATT		СОМЕ	YE	ıs	PCT	TD	INT	LG		K/YDS		TING		'				
AJJINU (CAI	v, AII		COMI	11	,5	FUI	10	1141	LU	. 3	K/ ID	, RA	········		RB	D. Foster	33	M. McC	166

1 58t

1/8

120.6

24 319 72.7 3

Delhomme 33

FS M. Minter

FB B. Hoover



2006	NFC	: Div	visi	ona	al		Ch	ica	go	Bea	ars	27	, Se	att	le Seahav	vks	24	ot
January	14, 200	07	5	Soldi	er Field	t		At	tenc	lance:	62,1	84	٧	Neat	her: 32 degrees	s; win	d N 8	mph
				ı	2	:	3	4		ОТ	Fir	nal		TEA	M STATISTICS		SEA	CI
Seattle Seahav	vks		(		14	10		0		0		24		Tot	al First Downs		18	:
Chicago Bears			7	7	14	(	D	3		3		27			By Rushing		12	
ream Q I	Play									S	EA	CHI			By Passing		6	
	Jones 9	-				sselbe	ok (Pro	wan ki	ok)		0 7	7 7			By Penalty		0	
						ssman			UK)		7	14			Third Down: Mo	d/Att.	5/15	8/
	Alexand					ick)					4	14			Third Down: Eff		33%	40
	Jones 7 Brown 4	-									4  7	21 21		Tot	al Net Yards		306	3
SEA 3	Alexano	der 13-	yard ı	un (E		kick)				2	24	21			Total Offensive	Plays	s 67	
	Gould 4 Gould 4			_							24 24	24 27			Average Per Pla	ay	4.6	2
лп 5 (	doulu 4	io-yai	u neiu	yuai						-	-4	21		Net	Yards Rushing		127	1
			FIN	AL IN	IDIVID	JAL ST	ATISTIC	cs							Total Rushing F	Plays	31	:
01-1 B						0									Avg. Per Rush		4.1	3
Chicago Bea							ttle S	eana						Net	Yards Passing		179	2
RUSHING		YDS	AVG	LG	TD	RUSI				YDS	AVG	LG	TD		Sacked/Yards I	ost	3/16	3/
lones -	21	66	3.1	9	2		ander		26	108	4.2	13t	2		Gross Yards Pa	ssing	195	28
Benson	12	45	3.8	12	0	Morri	-		4	11	2.8	6	0		AttCompInt.	3	3-18-1	38-2
Davis	1	9	9.0	9	0	Hass	elbeck		1	8	8.0	8	0		Completion Pct		54.5	55
														Pur	nts/Average	6	3/36.3	6/40
RECEIVING		YDS	AVG	LG	TD		IVING		NO	YDS	AVG	LG	TD		alties/Yards		4/16	5/4
Berrian	5	105	21.0		1	Jack			4	49	12.3	24	0	Fun	nbles/Lost		0/0	_
Davis	4	84	21.0	37	0	Bran			4	48	12.0	22	0	Fiel	d Goals		40	41,
Muhammad	3	38	12.7	21	0	Engr			3	32	10.7	16	0	_ D	enotes Converte	d Fie	ld Goal	
Benson	3	24	8.0	11	0	Helle			3	20	6.7	10	0					
Jones	2	6	3.0	3	0	Stev			2	18	9.0	10	0		Chicago Bears	Starti	ng Line	eups
Clark	1	13	13.0	13	0	Burle			1	16	16.0	16t	1	WR	M. Muhammad	LE	A. Ogu	nleye
Bradley	1	5	5.0	5	0	Alexa	ander		1	12	12.0	0	0	LT	J. Tait	LT	Ta. Joh	nson
Reid	1	5	5.0	5	0									LG	R. Brown	RT	I. Scot	t
McKie	1	2	2.0	2	0									С	O. Kreutz	RE	A. Brov	vn
														RG	R. Garza	WLB	L. Brig	qs
INTERCEPTIONS	S NO	YDS	AVG	LG	TD		RCEPTI	ONS	NO	YDS	AVG	LG	TD	RT	F. Miller	MLB	B. Urla	cher
R. Manning	1	6	6.0	6	0	Hunt	er		1	16	16.0	16	0	TE	D. Clark	SLB	H. Hille	nmey
														WR	B. Berrian	LCB	C. Tilln	nan -
PUNTING NO		AVG		N20	ТВ	PUNT				AVG		N20	ТВ	QВ	R. Grossman	RCB	N. Vas	her
Maynard 6	242	40.3	51	1	1	Plack	kemeie	r 6	218	36.3	56	2	0	RB	T. Jones	SS	C. Harı	is
														FB	J. McKie	FS	D. Mar	ning
PUNT RETURNS		YDS	AVG	LG	TD		RETUI	RNS		YDS	AVG	LG	TD					
Hester	3	5	1.7	5	0	Burle	eson		3	2	0.7	2	0	s	eattle Seahawk	s Sta	rting Li	neup
														WR	D. Branch	LE	B. Fish	er .
KICKOFF RET.		YDS	AVG	LG	TD		OFF RE	Т.		YDS	AVG	LG	TD	LT	W. Jones	LT	C. Darl	ογ
Hester	3	53	17.7	20	0	Burle	eson		6	166	27.7	41	0	LG	R. Sims	RT	R. Beri	nard
Reid	1	20	20.0	20	0									С	C. Spencer	RE	G. Wis	
Vecime (em.)	ATT	COL	, v	ne	DOT	TD	INT	10	_	v/vn^		TING		RG	C. Gray		L. Hill	
PASSING (CHI) Grossman	38	<b>COM</b> 2		32	<b>PCT</b> 55.2	<b>TD</b> 1	INT 1	<b>LG</b> 68t		<b>K/YDS</b> 3/31	, RA	76.9		RT	S. Locklear		L. Tatu	pu
arodonian	30	_	. 20	-	JJ.2			oot		0/01		70.5		TE	J. Stevens		J. Pete	
PASSING (SEA)	ATT	CUR	, v	ne	рст	TD	INT	10	_	K/YDS		TING		TE	W. Heller		J. Babi	
PASSING (SEA) Hasselbeck	33	COME		) <b>S</b> 95	<b>PCT</b> 54.5	<b>TD</b> 1	INT 1	<b>LG</b> 24		3/16	K/	69.6		WR	D. Jackson		K. Jeni	
COOCIDEUR	00	10	- 16		U- <b>1.</b> U	'		24		3,10		55.0		QB	M. Hasselbeck		M. Bou	_
														40	wi. Hadacinetk	55	.vi. DUL	*** C1 t

RB S. Alexander FS K. Hamlin



<b>2006</b> January					er Field					lance					Orleans  ler: 28 degrees			
January	ZI, ZUL	,,	-	ouluit	ei rieit	1		A	llent	lalice	01,0	17	١	weau	ier: 26 degrees	; wiii	u E IU	шрп
			1		2	3		4		Fina	I			TEA	M STATISTICS		NO	С
lew Orleans S Chicago Bears	aints		0		7 13	7		0 21		14 39				Tot	al First Downs		15	
nicago Bears			ď	i	13	4	_	21		39					By Rushing		3	
eam Q	Play									ľ	10	CHI	l		By Passing		12	
	Gould 1										0	3			By Penalty		0	
	Gould 4 Gould 2										0 0	6 9			Third Down: Mo	d/Att.	5/13	3/
	Jones 2				kick)						0	16			Third Down: Eff		38%	19
		-				es (Carr	-				7	16		Tot	al Net Yards		375	34
						Carne) nd zone					4  4	16 18			Total Offensive	Dlov		
						ssman					14	25			Average Per Pl	-	5.9	_
	Benson					:)					14	32				ау		
CHI 4	Jones 1	5-yard	ı run (	Gould	1 KICK)					-	14	39		Net	Yards Rushing		56	19
			FIN	A1 18	וחווייוחו	JAL STA	TICTI	20							Total Rushing I	Plays		4
			FIN	AL III	וטוייוטו	JAL STA	4115111								Avg. Per Rush		4.7	4
Chicago Bea	ars				1	New	Orle	ans :	Sain	ts				Net	Yards Passing		319	14
RUSHING	NO	YDS	AVG	LG	TD	RUSH	IING		NO	YDS	AVG	LG	TD		Sacked/Yards		3/35	0
ones	19	123	6.5	33	2	Bush			4	19	4.8	12	0		Gross Yards Pa			14
Benson	24	60	2.5	12t	1	McAll	ister		6	18	3.0	6	0		AttCompInt.	4	9-27-1	26-11
Davis	1	16	16.0	16	0	Karne	2V		1	11	11.0	11	0		Completion Pc	t.	55.1	42
Grossman	2	-3	-1.5	-1	0	Brees	-		1	8	8.0	8	0	Pur	nts/Average		5/38.8	7/47
														Per	alties/Yards		7/47	1
RECEIVING	NO	YDS	AVG	LG	тр	RECE	IVING		NΩ	YDS	AVG	LG	TD	Fun	nbles/Lost		4/3	1
Berrian	5	85	17.0		1	Bush			7	132	18.9		1	Fiel	d Goals		47	<u>19, 4</u>
McKie	3	6	2.0	4	0	Colst			5	63	12.6	29	1	_ D	enotes Converte	ed Fie	ld Goa	ı
Clark	1		30.0	30	0	Miller			4	31	7.8	12	0					
Muhammad	1		20.0	20	0	Сорр			3	29	9.7	14	0		Chicago Bears	Start	ing Lin	eups
Gilmore	1	3	3.0	3	0	McAll			3	27	9.0	15	0	WR	M. Muhammad	LE	A. Ogu	ınleye
ammore		Ü	0.0	Ü			erson		2	57	28.5	40	0	LT	J. Tait	LT	Ta. Jol	nnson
						Camp			2	6	3.0	5	0	LG	R. Brown	RT	I. Scot	t
												9		С	O. Kreutz	RE	A. Bro	wn
						Karne	2y		1	9	9.0	9	0	RG	R. Garza	WLB	L. Brig	gs
														RT	F. Miller	MLB	B. Urla	cher
NTERCEPTIONS		YDS	AVG	LG	TD		RCEPTI	ONS	NO	YDS	AVG	LG	TD	TE	D. Clark	DB	R. Mar	nning
/asher	1	0	0.0	0	0	None								WR	B. Berrian	LCB	C. Tilln	nan
														QB	R. Grossman	RCB	N. Vas	her
PUNTING NO	YDS	AVG	LG I	N20	ТВ	PUNT	ING	NO	YDS	AVG	LG	N20	TB	RB	T. Jones	SS	C. Har	ris
Maynard 7	332	47.4	66	4	1	Weat	herfor	d 5	194	38.8	45	1	1		J. McKie	FS	D. Mar	
															3. mone			9
UNT RETURNS	NO.	YDS	AVG	LG	TD	PUNT	RETU	RNS	NO	YDS	AVG	LG	TD	N	ew Orleans Sain	te St	arting I	ineun
lester	2	24	12.0	14	0	Bush			3	10	3.3	8	0	WR		LE	C. Gra	
						Lewis	3		1	5	5.0	5	0	LT	J. Brown	LT	H. Tho	
ICKOFF RET.	NO	YDS	AVG	LG	TD	KICKO	OFF RE	T.	NO	YDS	AVG	LG	TD	LG	J. Nesbit	RT	B. You W. Sm	
lester	3	39	13.0	19	0	Lewis	6		7	132	18.9	25	0	C	J. Faine			
					'									RG	J. Evans		S. Sha	
ASSING (CHI)	ATT	COME	YE	ıs	PCT	TD	INT	LG	•	K/YDS	, R/	TING		RT	J. Stinchcomb			
rossman	26	1		14	42.3	1	0	33t		0/0		73.2		TE	M. Campbell		S. Fuji	
	_0			•	0	·	٥	500						WR	T. Copper	LCB	M. Mc	Kenzie
ASSING (NO)	ATT	СОМЕ	У УЕ	15	PCT	TD	INT	LG		K/YDS		ATING		QB	D. Brees	RCB	F. Tho	mas
		COINI	· TL	, ,	FUI	ıD	11/11	LU	5	W IDS	, K	HING		RB	D. McAllister	SS	1 Dolla	amy
rees	49	27	7 35	54	55.1	2	1	88t		3/35		83.2		KD.	D. WICAIIISTEI	33	J. Bella	airry



Supe	r Bo	wl)	(LI				In	dia	nap	olis	s C	olts	s 29, Chicago B	ears	17
February	4, 200	07	[	Dolph	nin Sta	dium	A	ttenc	lance	74,5	12 1	Weat	her: 67 degrees; wind N	10 mph,	, rain
ndianapolis Co	lte		1		<b>2</b> 10	<b>3</b> 6	<b>4</b> 7		Fina 29	I			TEAM STATISTICS	IND	C
Chicago Bears	ito		14		0	3	0		17				Total First Downs	24	
_													By Rushing	12	
	<b>Play</b> Hester !	92-va	rd kick	off r	eturn (	Gould kick)				<b>VID</b> O	CHI 7		By Passing	11	
						ning (kick ab	orted	)		6	7		By Penalty	1	
			-			Grossman (Go	ould k	ick)		6 9	14 14		Third Down: Md/At	t. 8/18	3
	/inatier Rhodes					ck)				5  6	14		Third Down: Eff.	44%	3
	/inatier									9	14		Total Net Yards	430	2
	/inatier Gould 4									22	14 17		Total Offensive Pla	iys 81	
						eturn (Vinatie	ri kick	()		29	17		Average Per Play	5.3	
			FIN		IDIVIDI	IAL CTATICTI	00						Net Yards Rushing	191	
			FIN	IAL IN	וטוייוטו	JAL STATISTI	LS						Total Rushing Play		
Chicago Bea	ırs					Indianap	olis (	Colts	3				Avg. Per Rush  Net Yards Passing	4.5 <b>239</b>	
RUSHING	NO	YDS	AVG	LG	TD	RUSHING		NO	YDS	AVG	LG	TD	Sacked/Yards Los		
ones	15	112	7.5	52	0	Rhodes		21	113	5.4	36	1	Gross Yards Passi		
Grossman	2	0	0.0	0	0	Addai		19	77	4.1	14	0		38-25-1	
Benson	2	-1	-0.5	4	0	Clark		1	1	1.0	1	0	Completion Pct.	65.7	-00
						Manning		1	0	0.0	0	0	Punts/Average	4/40.5	
													Penalties/Yards	6/40	4
RECEIVING	NO	YDS	AVG	LG	TD	RECEIVING		NO	YDS	AVG	LG	TD	Fumbles/Lost	2/2	7
Clark	6	64	10.7	18	0	Addai		10	66	6.6	12	0	Field Goals	29, 36,	
Berrian	4	38	9.5	14	0	Harrison		5	59	11.8	22	0	i ieiu uoais	24, 20	
lones	4	18	4.5	14	0	Clark		4	36	9.0	17	0	_ Denotes Converted F		
Muhammad	3	35	11.7	22	1	Wayne		2	61	30.5	53t	1	Chicago Bears Sta		
McKie	2	8	4.0	4	0	Fletcher		2	9	4.5	6	0	WR M. Muhammad LE	A. Ogu	
Davis	1	2	2.0	2	0	Rhodes		1	8	8.0	8	0	LT J. Tait LT	Ta. Joh	
						Utecht		1	8	8.0	8	0	LG R. Brown RT	I. Scot	
													C O. Kreutz RE		
NTERCEPTIONS	NO.	YDS	AVG	LG	TD	INTERCEPT	IONS	NO	YDS	AVG	LG	TD		B L. Brig	
C. Harris	1	6	6.0	6	0	Hayden		1	56	56.0	56t	1		B B. Urla	-
						Sanders		1	38	38.0	38	0		B H. Hille	
														B C. Tilln	
PUNTING NO	YDS	AVG	LG I	N20	ТВ	PUNTING	NO	YDS	AVG	LG I	N20	TB		B N. Vas	
Maynard 5	226	45.2	58	0	1	Smith	4	162	40.5	50	2	1	RB T. Jones SS		
													FB J. McKie FS	D. Mar	
PUNT RETURNS	NO	YDS	AVG	LG	TD	PUNT RETU	RNS		YDS	AVG	LG	TD			
lester	1	3	3.0	3	0	Wilkins		3	42	14.0	18	0	Indianapolis Colts S	tarting Li	ineu
CICKOFF RET.	NO	YDS	AVG	LG	TD	KICKOFF RE	т.	NO	YDS	MG	LG	TD	WR R. Wayne LE	R. Mat	his
	2				0			4				0	LT T. Glenn LT	A. McF	arla
Gilmore Hester	1	12	6.0	9	1	Wilkins		4	03	22.3	20	U	LG R. Lilja RT	R. Bro	ck
Davis	1	15	92.0 15.0	15	0								C J. Saturday RE	D. Free	eney
Peterson	1	10	10.0	10	0								RG J. Scott WI	B C. Jun	e
	1												RT R. Diem ML	B G. Brad	cket
Reid	- 1	9	9.0	9	0								TE D. Clark SL	B R. Mor	ris
ASSING (CHI)	ATT	COME	YE	os	PCT	TD INT	LG	S	K/YDS	R/	TING		WR M. Harrison LC	B N. Harı	per
Brossman	28	20	16	35	71.4	1 2	22		1/11		68.3		QB P. Manning RC	<b>B</b> J. Davi	id
													RB J. Addai SS	A. Betl	hea
PASSING (IND)		COME	YE		PCT	TD INT	LG		K/YDS		TING				



2010	MFU	, טוע	risil	عااد	11			CIII	ca	yo I	oea	TS	35,	<b>5</b> ea	attle Seal	Tav	vks	<b>Z</b> 4
January	16, 20	11	5	Soldie	er Fiel	d		At	ttenc	dance:	62,2	65	Wea	ther:	24 degrees; wi	ind W	/NW 4	mph
· · ·				1	2	-:	3	4	F	inal				TEA	M STATISTICS		SEA	С
Seattle Seaha			C		0		3	21		24				Tot	al First Downs		18	
thicago Bears	3		14	1	7		7	7		35					By Rushing		1	
eam Q	Play									S	EΑ	CHI			By Passing		14	
HI 1						r (Gould	d kick)				0	7			By Penalty		3	
HI 1 HI 2	Taylor Cutler										0 0	14 21			Third Down: Mo	1/Δtt	3/14	10/
CHI 3	Cutler	9-yard	run (0	Gould							0	28			Third Down: Eff		21%	50
EA 3	Mare 3	-		_	m Haa	اممطامما	(More	n kiak			3	28		Tot	al Net Yards		276	4
EA 4 HI 4						selbeck tler (Go			)		0 0	28 35			Total Offensive	Dlave		_
EA 4		-				selbecl			)		7	35			Average Per Pl	,	4.6	į
SEA 4	Stokle	y 9-yai	d pas	s fror	n Hass	selbeck	(Mare	kick)		2	24	35		Net	-	ау	34	1
			FIN	ΙΔΙ ΙΝ	וחועוחו	UAL STA	ATISTIC	cs						Net	Yards Rushing	J		
															Total Rushing I	-iays	12	,
Chicago Be	ars					Sea	ttle S	eaha	wks	S					Avg. Per Rush		2.8	:
USHING	NC	YDS	AVG	LG	TD	RUSH	IING		NO	YDS	AVG	LG	TD	Net	Yards Passing		242	2
orté	25	80	3.2	11	0	Tate			1	13	13.0	13	0		Sacked/Yards		2/16	3/
aylor	1	44	4.0	11	1	Forse	ett		4	9	2.3	8	0		Gross Yards Pa		•	2
utler	8	43	5.4	21	2	Wash	ningtor	n	1	9	9.0	9	0		AttCompInt.	46	6-26-0	29-1
Bennett	1	9	9.0	9	0	Lync	h		4	2	0.5	4	0		Completion Pc	t.	56.5	5
						Robir			1	1	1.0	1	0	Pur	its/Average	,	9/35.0	5/39
						Hass	elbeck	(	1	0	0.0	0	0	Per	alties/Yards		3/20	8
FOEWING		. vpc	****			DEGE				VDO	****			Fun	nbles/Lost		1/0	2
RECEIVING (nox	NC 2		AVG 12.0	<b>LG</b> 18	<b>TD</b>		IVING		NU 8	<b>YDS</b> 85	AVG 10.6	<b>LG</b> 21	TD 1	Fiel	d Goals		30	
lisen	3		37.7		1	Stokl Obon	-		4	68	17.0	46	0	_ D	enotes Converte	d Fie	ld Goa	I
orté	3		18.0	26	0	Willia			4	15	3.8	7	2					
C. Davis	2		21.0		1	Morra			3	25	8.3	10	0		Chicago Bears	Start	ing Lin	eups
lester	2		2.0	6	0	Forse			3	25	8.3	16	0	WR	J. Knox	LE	I. Idon	ije
Bennett		13	13.0	13	0	Carls	on		1	14	14.0	14	0	LT	F. Omiyale	DT	T. Hari	ris
						Marti	in		1	13	13.0	13	0	LG	C. Williams	NT	A. Ada	ıms
						Wash	ningtor	n	1	10	10.0	10	0	С	O. Kreutz	RE	J. Pep	pers
						Robir	nson		1	3	3.0	3	0	RG	R. Garza	WLB	L. Brig	as
															J. Webb		B. Urla	_
NTERCEPTION	S NO	YDS	AVG	LG	TD		RCEPTI	ONS	NO	YDS	AVG	LG	TD		G. Olsen		T. Jeni	
lone						Curry	/		1	23	23.0	23	0		D. Hester		C. Tillr	_
															J. Cutler	SS	D. Mar	
UNTING N		AVG		N20	ТВ	PUNT		NO		AVG		IN2O	ТВ	-	M. Forté	FS	C. Har	_
Maynard	5 195	39.0	47	3	0	Ryan	ı	9	315	35.0	42	1	0					
UNT RETURN	e nu	YDS	AVG	LG	TD	DIINT	RETU	DNC	NO	YDS	AVG	LG	TD	FB	B. Manumaleun	a N	D. Mod	ore
lester	3 NC		15.0	26	0	Tate	KLIU	KNO	1	11	11.0	11	0					
icatei	-	. 00	10.0	20	0	rute					11.0		Ü		eattle Seahawk		_	
ICKOFF RET.	NC	YDS	AVG	LG	TD	KICK	OFF RE	т.	NO	YDS	AVG	LG	TD		B. Obomanu	LE	C. Clei	
lanning	1	18	18.0	18	0	Wash	ningtor	n	5	143	28.6	62	0	LT	R. Okung	LT	B. Mel	
ester	1	6	6.0	6	0									LG	T. Polumbus	RT	C. Cole	
nox	1	0	0.0	0	0									С	C. Spencer	RE	K. Balı	mer
														RG	M. Gibson	OLB	D. Hav	vthor
ASSING (CHI)	ATT	сомі	P YI	os	PCT	TD	INT	LG	s	K/YDS	R/A	ATING		RT	S. Locklear	MLB	L. Tatı	ıpu
utler	28	1		74	53.6	2	0	58t		3/13		111.3		WR	B. Stokley	OLB	A. Cur	ry
orté	1		)	0	0.0	0	1	0		0/0		0.0		WR	M. Williams	LCB	M. Tru	fant
														QB	M. Hasselbeck	RCB	K. Jen	nings
ASSING (SEA	) ATT	сомі	P YI	os	PCT	TD	INT	LG	s	K/YDS	R/A	ATING		RB	L. Washington		L. Millo	
HOOING (DEA																		



20	110	NFC	Ch	amı	pio	nsh	p	Gr	een	Ba	y P	ack	er	s 21	, Chicago	Bea	ars	14
Jan	uary	23, 20	11	5	Soldie	er Field	i	A	ttend	lance:	62,3	77	W	eathe/	r: 20 degrees; v	vind S	E 14 r	nph
				1	ı	2	3	4		Final				TEA	M STATISTICS		GB	CH
reen Ba	y Pac	kers		7	7	7	0	7		21				Tota	al First Downs		23	1
hicago I	Bears			C	)	0	0	14		14					By Rushing		9	
eam	0	Play								G	В	СНІ			By Passing		11	
		Rodger	s 1-ya	rd run	(Cros	sby kic	k)				7	0			-			
		Stark 4									4	0			By Penalty		3	
		Taylor Raii 18-					(Crosby k	ick)			4 21	7			Third Down: Md/	Att.	2/11	1/1
HI		-	-				nie (Gould				21	14			Third Down: Eff.		18%	8
														Tota	al Net Yards		356	30
				FIN	IAL IN	IDIVIDI	JAL STATIS	STICS							Total Offensive	-	63	6
	_						_								Average Per Pla	У	5.7	4
hicago	o Re						Green	-						Net	Yards Rushing		120	8
USHING			YDS	AVG	LG	TD	RUSHING	i		YDS	AVG		TD		Total Rushing Pl	ays	32	2
orté utler		17 2	70	4.1 5.0	14	0	Starks		22	74 39	3.4 5.6	16 25	1		Avg. Per Rush		3.8	3.
lanie		1	10	3.0	3	0	Rodgers Jackson		7	39 5	2.5	10	1 0	Net	Yards Passing		236	21
aylor		3	2	0.7	4	1	Kuhn		1	2	2.0	2	0		Sacked/Yards Lo	ost	1/8	2/1
Bennett		1	-2	-2.0	-2	0	Kuiiii			_	2.0	_	Ü		Gross Yards Pas	ssing	244	23
															AttCompInt.	30-	-17-2	38-19-
RECEIVIN	G	NO	YDS	AVG	LG	TD	RECEIVII	NG	NO	YDS	AVG	LG	TD		Completion Pct.		56.6	50.
orté		10	90	9.0	24	0	Jennings	3	8	130	16.3	26	0	Pun	ts/Average	8/	41.8	9/37
Bennett		3	45	15.0	35t	1	Nelson		4	67	16.8	22	0	Pen	alties/Yards		6/40	9/8
lsen		3	30	10.0	13	0	Jackson		1	16	16.0	16	0	Fun	ibles/Lost		2/0	1/
nox		2	56	28.0	32	0	Jones		1	10	10.0	10	0	Fiel	d Goals			
Taylor		1	12	12.0	12	0	Driver		1	9	9.0	9	0	_ De	enotes Converted	d Field	l Goal	
							Kuhn		1	6	6.0	6	0					
							Starks		1	6	6.0	6	0		Chicago Bears S	tartin	q Line	ups
NTERCEP	TION	e NO	YDS	AVG	LG	TD	INTERCE	DTIONS	NO	YDS	AVG	LG	TD	WR	J. Knox	LE	I. Ido	nije
Jrlacher	TION	3 NU 1	39	39.0	39	0	Shields	FIIUNS	2		20.0	32	0	LT	F. Omiyale	DT	T. Ha	rris
Briggs		1	4	4.0	4	0	Raji		1	18	18.0	18t	1	LG	C. Williams	NT	A. Ad	ams
55-						-								С	O. Kreutz	RE	J. Per	ppers
PUNTING	NO	YDS	AVG	LG I	N20	тв	PUNTING	i NO	YDS	AVG	LG I	N20	тв			WLB	L. Bri	
Maynard	9	334	37.1	48	2	1	Masthay	/ 8	334	41.8	65	5	1			MLB		lacher
																SLB		oisam
OUNT RET	URNS	NO.	YDS	AVG	LG	TD	PUNT RE	TURNS	NO	YDS	AVG	LG	TD			LCB		nnings
lester		3	16	5.3	11	0	Williams		3	13	4.3	11	0			RCB	C. Till	_
Bennett		1	22	22.0	22	0								1		SS		
															M. Forté  B. Manumaleuna		C. Ha	anning
ICKOFF I	RET.		YDS	AVG	LG	TD	KICKOFF	RET.		YDS	AVG		TD	FB	B. Manumaleuna	гə	с. па	IIIS
lester		1		24.0	24	0	Starks		2	30	15.0	18	0					
R. Davis		1	16	16.0	16	0	Woodso	n	1	14	14.0	14	0		een Bay Packers		-	
Manning (. Davis		1	15 8	15.0 8.0	15 8	0								WR	a. seriiiiigo	LE	R. Pic	
. Davis		'	0	0.0	0	U								LT	0. 0	NT	B. Ra	•
														LG	D. Colledge	RE	H. Gr	een
ASSING	(CHI)	ATT	COMI	Y Y	os	PCT	TD II	IT LO	i S	K/YDS	R/	TING		С		LOLB		
anie		20	13		53	65.0	1	2 35		0/0		65.2		RG	J. Sitton	LILB	A. Ha	wk
utler		14	(		30	42.8	0	1 24		2/15		31.8		RT	B. Bulaga	RILB	D. Bis	shop
ollins		4	(	)	0	0.0	0	0 0	)	0/0		39.6		TE	D. Lee	ROLB	E. Wa	alden
								_						WR	J. Nelson	LCB	C. Wo	oodso
ASSING	(GB)	ATT	COMI		os	PCT		IT LG		K/YDS	R/	TING		QВ	A. Rodgers	RCB	T. Wil	lliams
		20	1	/ 24	14	56.6	0	2 26	i	1/8		55.4		1				
odgers		30						2 20		., 0				FB	Q. Johnson	SS	S. Sh	ields



### 1920 (10-1-2, .909)

George S. Halas - Coach [	)eca	atur	
:	Stal	eys	Орр
0 3 Moline Tractors	W	20	0
0 10 Kewanee Walworths	W	25	7
0 17 @ Rock Island Indep.	W	7	0
024 @ Chicago Tigers	W	10	0
0 31 @ Rockford AAC	W	29	0
N 7 @ Rock Island Indep.	T	0	0
N 11 @ Champaign Am. Leg	. W	20	0
N 14 @ Minneapolis Marine	sW	3	0
N 21 Hammond Pros	W	28	7
N25 @ Chicago Tigers	W	6	0
N28 @ Chicago Cardinals	L	6	7
D 5 @ Chicago Cardinals	W	10	0
D 12 Akron Pros	T	0	0
		164	21

### 1921 (9-1-1, .900)

			•	
Geor	ge S. Halas - Coach	Chic	ago	
		Stal	eys	Орр
0 10	Rock Island Indep.	W	14	10
0 16	Rochester Jeffersons	W	16	13
023	Dayton Triangles	W	7	0
N 6	Detroit Tigers	W	20	9
N 13	Rock Island Indep.	W	3	0
N20	Cleveland Indians	W	22	7
N24	Buffalo All-Americans		6	7
N27	Green Bay Packers	W	20	0
D 4	Buffalo All-Americans	W	10	7
D 11	Canton Bulldogs	W	10	0
D 18	Chicago Cardinals		0	0
			128	53

### 1922 (9-3, .750)

George S. Halas - Coach Bears Opp			
0 1 @ Racine Legion	W	6	0
0 8 @ Rock Island Indep.	W	10	6
0 15 Rochester Jeffersons	W	7	0
022 Buffalo All-Americans	W	7	0
029 Canton Bulldogs	L	6	7
N 5 Dayton Triangles	W	9	0
N 12 Oorang Indians	W	33	6
N 19 Rock Island Indep.	W	3	0
N26 Akron Pros	W	20	10
N30 @ Chicago Cardinals	L	0	6
D 3 Toledo Maroons	W	22	0
D 10 @ Chicago Cardinals	L	0	9
		123	44

Black box indicates World Championship.

### 1923 (9-2-1, .818)

George S. Halas - Coach Bears Op			Орр
S30 @ Rock Island Indep.	L	0	3
0 7 @ Racine Legion	W	3	0
014 @ Green Bay Packers	W	3	0
0 21 Canton Bulldogs	L	0	6
028 Buffalo All-Americans	W	18	3
N 4 Oorang Indians	W	26	0
N 11 Akron Pros	W	20	6
N 18 Rock Island Indep.	W	7	3
N25 Hammond Pros	W	14	7
N29 Chicago Cardinals	W	3	0
D 2 Milwaukee Badgers	T	0	0
D 9 Rock Island Indep.	W	29	7
		123	35

### 1924 (6-1-4, .857)

• •		•	
George S. Halas - Coach	В	ears	Орр
S28 @ Rock Island Indep.	T	0	0
0 5 @ Cleveland Bulldogs	L	14	16
0 12 Racine Legion	T	10	10
0 19 Chicago Cardinals	W	6	0
026 Frankford Yel'jackets	W	33	3
N 2 Rock Island Indep.	T	3	3
N 9 Columbus Tigers	W	12	6
N 16 Racine Legion	T	3	3
N23 Green Bay Packers	W	3	0
N27 @ Chicago Cardinals	W	21	0
N30 Milwaukee Badgers	W	31	14
		136	55

### 1925 (9-5-3, .643)

	1929 (9-9-9, .0	4.	"	
George S. Halas - Coach Bears Opp				
S20	@ Rock Island Indep.	T	0	0
S 27	@ Green Bay Packers	L	10	14
0 4	Detroit Panthers	T	0	0
0 11	Hammond Pros	W	28	7
0 18	Cleveland Bulldogs	W	7	0
025	Chicago Cardinals	L	0	9
N 1	Rock Island Indep.	W	6	0
N 8	Frankford Yel'jackets	W	19	0
N 15	Detroit Panthers	W	14	0
N22	Green Bay Packers	W	21	0
N26	Chicago Cardinals	T	0	0
N29	Columbus Tigers	W	14	13
D 5	@ Frankford Yel'jackets	sW	14	7
D 6	New York Giants	W	19	7
D 9	@ Providence Ste. Rol.	L	6	9
D 12	a Detroit Panthers	L	0	21
D 13	New York Giants	L	0	9
טוט	MEM TOLK GIGHTS	L	U	

### 1926 (12-1-3, .923)

158 96

George S. Halas - Coach	Вє	ears C	)pp
S 19 @ Milwaukee Badgers	W	10	7
S26 @ Green Bay Packers	Т	6	6
0 3 @ Detroit Panthers	W	10	7
0 10 New York Giants	W	7	0
0 17 Chicago Cardinals	W	16	0

			216	63
D 19	Green Bay Packers	T	3	3
D 12	Pottsville Maroons	W	9	7
D 3	@ Frankford Yel'jacket	tsL	6	7
N28	Canton Bulldogs	W	35	0
N25	Chicago Cardinals	T	0	0
N 21	Green Bay Packers	W	19	13
N 13	Milwaukee Badgers	W	10	7
N 11	@ Chicago Cardinals	W	10	0
N 7	Louisville Colonels	W	34	0
0 31	Akron Indians	W	17	0
024	Duluth Eskimos	W	24	6

### 1927 (9-3-2, .750)

1327 (3-3-2, .7	J	''	
George S. Halas - Coach	В	ears	Орр
S25 @ Chicago Cardinals	W	9	0
0 2 @ Green Bay Packers	W	7	6
0 16 New York Yankees	W	12	0
023 Cleveland Bulldogs	W	14	12
030 Dayton Triangles	W	14	6
N 6 Providence Ste. Rol.	T	0	0
N 8 @ New York Yankees	L	6	26
N 13 Pottsville Maroons	W	30	12
N20 Green Bay Packers	W	14	6
N24 Chicago Cardinals	L	0	3
N27 @ New York Giants	L	7	13
D 3 @ Frankford Yel'jacket	sT	0	0
D 4 Frankford Yel'jackets	W	9	0
D 11 Duluth Eskimos	W	27	0
		149	84

### 1928 (7-5-1, .636)

1020 (7 0 1, 1000)				
Geor	ge S. Halas - Coach	В	ears	Орр
S23	Chicago Cardinals	W	15	0
S30	@ Green Bay Packers	T	12	12
0 14	New York Giants	W	13	0
0 21	Green Bay Packers	L	6	16
028	Detroit Wolverines	L	0	6
N 4	New York Yankees	W	27	0
N 11	Dayton Triangles	W	27	0
N 18	Pottsville Maroons	W	13	6
N25	Detroit Wolverines	L	7	14
N29	Chicago Cardinals	W	34	0
D 2	Frankford Yel'jackets	W	28	6
D 9	Green Bay Packers	L	0	6
D 15	@ Frankford Yel'jacket	sL	0	19
			182	85

1929 (4-9-2, .308)							
Geor	George S. Halas - Coach Bears Opp						
S22	Minneapolis Marines	W	19	6			
S29	@ Green Bay Packers	L	0	23			
0 6	@ Minneapolis Marines	s W	7	6			
0 13	Buffalo Bisons	W	16	0			
020	Chicago Cardinals	T	0	0			
027	Minneapolis R'jackets	W	27	0			
N 3	New York Giants	L	14	26			
N 10	Green Bay Packers	L	0	14			
N 16	@ Frankford Yel'jacket	sL	14	20			
N 17	New York Giants	L	0	34			



### CHICAGO BEARS ALL-TIME RESULTS

New York Giants	L	9	14
Green Bay Packers	L	0	25
Frankford Yel'jackets	T	0	0
© Chicago Cardinals	L	6	40
Buffalo Bisons	L	7	19
	© Chicago Cardinals Frankford Yel'jackets	<ul><li>© Chicago Cardinals L</li><li>Frankford Yel'jackets T</li></ul>	<ul><li>© Chicago Cardinals L 6</li><li>Frankford Yel'jackets T 0</li></ul>

### 1930 (9-4-1, .692)

Ralph Jones - Coach	В	ears	Орр
S 21 Brooklyn Dodgers	T	0	0
S28 @ Green Bay Packers	L	0	7
0 5 @ Minneapolis R'jacke	tsW	20	0
0 12 New York Giants	L	0	12
0 19 @ Chicago Cardinals	W	32	6
022 @ Portsmouth Spartar	ısL	6	7
026 Frankford Yel'jackets	W	13	7
N 2 Minneapolis R'jackets	W	20	7
N 9 Green Bay Packers	L	12	13
N 16 @ New York Giants	W	12	0
N22 @ Frankford Yel'jacket	sW	13	6
N27 Chicago Cardinals	W	6	0
N30 Portsmouth Spartans	W	14	6
D 7 Green Bay Packers	W	21	0
		169	71

### 1931 (8-5, .615)

Ralp	h Jones - Coach	В	ears	Орр
S 18	Cleveland Indians	W	21	0
S27	@ Green Bay Packers	L	0	7
0 11	New York Giants	W	6	0
0 18	Chicago Cardinals	W	26	13
025	Frankford Yel'jackets	L	12	13
N 1	Green Bay Packers	L	2	6
N 8	Portsmouth Spartans	W	9	6
N 15	New York Giants	W	12	6
N22	Brooklyn Dodgers	W	26	0
N26	Chicago Cardinals	W	18	7
N29	@ Portsmouth Spartar	ısL	0	3
D 6	Green Bay Packers	W	7	6
D 13	New York Giants	L	6	25
			145	92

1932 (7-1-6, .875)							
Ralph Jones - Coach Bears Opp							
S25	@ Green Bay Packers		0	0			
0 2	@ Staten Isl. Stapletor	ısT	0	0			
0 9	@ Chicago Cardinals		0	0			
0 16	Green Bay Packers		0	2			
023	Staten Isl. Stapletons	W	27	7			
030	@ Boston Braves		7	7			
N 6	@ New York Giants	W	28	8			
N 13	Portsmouth Spartans		13	13			
N20	Brooklyn Dodgers	W	20	0			
N24	Chicago Cardinals	W	34	0			
N27	@ Portsmouth Spartar	nsT	7	7			
D 4	New York Giants	W	6	0			
D 11	Green Bay Packers	W	9	0			
D 18	Portemouth Spartage	w	۵	n			

### 1933 (10-2-1, .833)

George S. Halas - Coach		ears	Орр
S24 @ Green Bay Packers	W	14	
0 1 Boston Redskins	W	7	0
0 8 @ Brooklyn Dodgers	W	10	0
0 15 @ Chicago Cardinals	W	12	9
022 Green Bay Packers	W	10	
029 New York Giants	W	14	10
N 5 @ Boston Redskins		0	10
N 12 @ Philadelphia Eagles		3	3
N 19 @ New York Giants		0	3
N26 Portsmouth Spartans	W	17	14
N30 Chicago Cardinals	W	22	6
D 3 @ Portsmouth Spartar	nsW	17	
D 10 Green Bay Packers	W	7	6

### D 17 New York Giants W 23 21

1934 (13-0, 1.000)

Geor	ge S. Halas - Coach	В	ears	Орр
S23	@ Green Bay Packers	W	24	10
S30	② Cincinnati Reds	W	21	3
0 7	Brooklyn Dodgers	W	21	7
0 10	@ Pittsburgh Pirates	W	28	0
0 14	Chicago Cardinals	W	20	0
0 21	Cincinnati Reds	W	41	7
028	Green Bay Packers	W	27	14
N 4	New York Giants	W	27	7
N 11	@ Boston Redskins	W	21	0
N 18	New York Giants	W	10	9
N25	Chicago Cardinals	W	17	6
N29	② Detroit Lions	W	19	16
D 2	Detroit Lions	W	10	7
			286	86
PLAYOFFS				

# D 9 @ New York Giants L 13 30 1935 (6-4-2, .600)

	1000 (0 4 2, .0		•,	
Geor	ge S. Halas - Coach	В	ears	Орр
S22	@ Green Bay Packers	L	0	7
S29	@ Pittsburgh Pirates	W	23	7
0 13	Philadelphia Eagles	W	39	0
020	Brooklyn Dodgers	W	24	14
027	Green Bay Packers	L	14	17
Ν3	New York Giants	W	20	3
N 10	@ Boston Redskins	W	30	14
N 17	New York Giants	L	0	3
N24	Detroit Lions	T	20	20
N28	② Detroit Lions	L	2	14
D 1	Chicago Cardinals	T	7	7
D 8	Chicago Cardinals	W	13	0
			192	106

### 1936 (9-3, .750)

Geor	Beorge S. Halas - Coach		ears (	)pp
S20	@ Green Bay Packers	W	30	3
S 27	Philadelphia Eagles	W	17	0
0 4	@ Pittsburgh Pirates	W	27	9

			222	94	
N29	Chicago Cardinals	L	7	14	
N26	Detroit Lions	L	7	13	
N22	Philadelphia Eagles	W	28	7	
N 15	@ Boston Redskins	W	26	0	
N 8	New York Giants	W	25	7	
N 1	Green Bay Packers	L	10	21	
025	Detroit Lions	W	12	10	
0 18	Pittsburgh Pirates	W	26	7	
0 11	Chicago Cardinals	W	7	3	

## 1937 (9-1-1, .900)

	1337 (3-1-1, 1300)				
George S. Halas - Coach Bears Op					
S 19	@ Green Bay Packers	W	14	2	
0 4	Pittsburgh Steelers	W	7	0	
0 10	© Cleveland Rams	W	20	2	
0 17	Chicago Cardinals	W	16	7	
024	Detroit Lions	W	28	20	
0 31	New York Giants	T	3	3	
N 7	Green Bay Packers	L	14	24	
N 14	Brooklyn Dodgers	W	29	7	
N25	② Detroit Lions	W	13	0	
N28	Cleveland Rams	W	15	7	
D 5	Chicago Cardinals	W	42	28	
			201	100	

### PLAYOFFS

D 12 Washington Redskins L 21 28

### 1938 (6-5, 545)

1936 (0-3, .34	·J	,	
ge S. Halas - Coach	В	ears	Орр
© Chicago Cardinals	W	16	13
@ Green Bay Packers	W	2	0
Philadelphia Eagles	W	28	6
© Cleveland Rams	L	7	14
Chicago Cardinals	W	34	28
Cleveland Rams	L	21	23
Detroit Lions	L	7	13
Green Bay Packers	L	17	24
Washington Redskins	W	31	7
Brooklyn Dodgers	W	24	6
② Detroit Lions	L	7	14
		194	148
	ge S. Halas - Coach  © Chicago Cardinals  © Green Bay Packers  © Philadelphia Eagles  © Cleveland Rams  Chicago Cardinals  Cleveland Rams  Detroit Lions  Green Bay Packers  Washington Redskins  © Brooklyn Dodgers	ge S. Halas - Coach  © Chicago Cardinals  © Green Bay Packers  © Philadelphia Eagles  © Cleveland Rams  Clicveland Rams  L Cleveland Rams  L Detroit Lions  Green Bay Packers  L Washington Redskins  W  © Brooklyn Dodgers	Chicago Cardinals         W         34           Cleveland Rams         L         21           Detroit Lions         L         7           Green Bay Packers         L         17           Washington Redskins         W         31           @ Brooklyn Dodgers         W         24           @ Detroit Lions         L         7

1939 (8-3, .727)					
George S. Halas - Coach Bears Opp					
S 15 Cleveland Ran	ns W	30	21		
S24 @ Green Bay F	ackers L	16	21		
0 2 @ Pittsburgh S	Steelers W	32	0		
0 8 @ Cleveland R	ams W	35	21		
0 15 Chicago Cardii	nals W	44	7		
022 @ New York Gi	ants L	13	16		
029 Detroit Lions	L	0	10		
N 5 Green Bay Pag	kers W	30	27		
N 12 @ Detroit Lions	s W	23	13		
N 19 Philadelphia E	agles W	27	14		
N26 @ Chicago Car	dinals W	48	7		

Black box indicates World Championship.

298 157

160 44



1940 (8-3, .727)						
George S. Ha	alas - Coach	В	ears	Орр		
S22 @ Gree	n Bay Packers	W	41	0		
S25 @ Chic	ago Cardinals		7	21		
0 6 @ Clev	eland Rams	W	21	14		
0 13 Detroit	Lions	W	7	0		
020 Brookly	n Dodgers	W	16			
027 @ New	York Giants	W	37	21		
N 3 Green I	Bay Packers	W	14			
N 10 @ Detr	oit Lions		14	17		
N 17 @ Was	hington Redski	nsL	3			
N24 Clevela	ind Rams	W	47	25		
D 1 Chicag	o Cardinals	W	31	23		
			238	142		
PLAYOFFS						

### 1943 (8-1-1, .889)

Heartley "Hunk" Anderson,				
Luke Johnsos - Coaches	В	Bears Opp		
S26 @ Green Bay Packers		21	21	
0 3 @ Detroit Lions	W	27	21	
0 10 Chicago Cardinals	W	20	0	
0 17 Philadelphia "Steagles"	W	48	21	
024 Brooklyn Dodgers	W	33	21	
0 31 Detroit Lions	W	35	14	
N 7 Green Bay Packers	W	21		
N 14 @ New York Giants	W	56		
N 21 @ Washington Redskins	s L	7	21	

N28 @ Chicago Cardinals W 35 24 303 157 PLAYOFFS

### 1946 (8-2-1, .800)

			l .		
	Geor	ge S. Halas - Coach	В	ears (	pp
	S29	@ Green Bay Packers	W	30	7
	0 6	Chicago Cardinals	W	34	17
	0 13	Los Angeles Rams		28	28
	020	Philadelphia Eagles	W	21	14
	027	New York Giants		0	14
	Ν3	Green Bay Packers	W	10	7
	N 10	a Los Angeles Rams	W	27	2
	N 17	Washington Redskins	W	24	20
	N24	Detroit Lions	W	42	6
	D 1	Chicago Cardinals		28	35
	D 8	Detroit Lions	W	45	24
				289	93
	DIAV	OFFC			

D 15 @ New York Giants W 24 14

D 8 @ Washington Redskins W	73	0
1941 (10-1, .909)		

George S. Halas - Coach	S. Halas - Coach Bears Opp			
S28 @ Green Bay Packers	W	25	17	
0 5 @ Cleveland Rams	W	48	21	
0 12 Chicago Cardinals	W	53		
0 19 Detroit Lions	W	49	0	
026 Pittsburgh Steelers	W	34		
N 2 Green Bay Packers		14	16	
N 9 Cleveland Rams	W	31	13	
N 16 Washington Redskins	W	35	21	
N23 @ Detroit Lions	W	24		
N30 @ Philadelphia Eagles	W	49	14	
D 7 @ Chicago Cardinals	W	34	24	
		396	147	
PLAYOFFS	PLAYOFFS			
D 14 Green Bay Packers	W	33	14	

# D26 Washington Redskins W 41 21 1944 (6-3-1, .667)

Heartley "Hunk" Anderson,					
Luke Johnsos - Coaches	Luke Johnsos - Coaches Bears Opp				
S24 @ Green Bay Packers	L	28	42		
0 8 @ Cleveland Rams	L	7	19		
0 15 Card-Pitt	W	34	7		
022 Detroit Lions	Т	21	21		
029 Cleveland Rams	W	28	21		
N 5 Green Bay Packers	W	21	0		
N 12 Boston Yanks	W	21	7		
N 19 @ Detroit Lions	L	21	41		
N26 @ Philadelphia Eagles	W	28	7		
D 3 @ Card-Pitt	W	49	7		
		258	172		

### 1947 (8-4, .667)

George S. Halas - Coach	В	ears	Орр
S28 @ Green Bay Packers	L	20	29
0 5 @ Chicago Cardinals	L	7	31
0 12 Philadelphia Eagles	W	40	7
0 19 Detroit Lions	W	33	24
026 @ Washington Redskins	W	56	20
N 2 @ Boston Yanks	W	28	24
N 9 Green Bay Packers	W	20	17
N 16 @ Los Angeles Rams	W	41	21
N23 Pittsburgh Steelers	W	49	7
N27 @ Detroit Lions	W	34	14
D 7 Los Angeles Rams	L	14	17
D 14 Chicago Cardinals	L	21	30
		363	241

### 1942 (11-0, 1.000)

W 37 9

D 21 New York Giants

George S. Halas - Coach Bears Opp					
S27 @ Green Bay Packers	W	44	28		
O 4 @ Cleveland Rams	W	21	7		
O 11 Chicago Cardinals	W	41	14		
0 18 New York Giants	W	26	7		
025 Philadelphia Eagles	W	45	14		
Heartley "Hunk" Anderson,					
Luke Johnsos – Coaches					
N 1 Detroit Lions	W	16	0		
N 8 @ Brooklyn Dodgers	W	35	0		
N 15 Green Bay Packers	W	38	7		
N22 @ Detroit Lions	W	42	0		
N29 Cleveland Rams	W	47	0		
D 6 @ Chicago Cardinals	W	21	7		
		376	84		
PLAYOFFS					

D 13 @ Wash. Redskins L 6 14

### 1945 (3-7, .300)

Heartley "Hunk" Anderson,			
Luke Johnsos - Coaches	В	ears	Орр
S30 @ Green Bay Packers	L	21	31
0 7 @ Cleveland Rams	L	0	17
0 14 Chicago Cardinals	L	7	16
0 21 Cleveland Rams	L	21	41
028 @ Detroit Lions	L	10	16
N 4 Green Bay Packers	W	28	24
N 11 Detroit Lions	L	28	35
N 18 @ Washington Redskin	sL	21	28
N25 Pittsburgh Steelers	W	28	7
D 2 @ Chicago Cardinals	W	28	20
		192	235

1948 (10-2, .833)				
George S. Halas - Coach	В	ears	Орр	
S26 @ Green Bay Packers	W	45	7	
O 4 @ Chicago Cardinals	W	28	17	
0 10 Los Angeles Rams	W	42	21	
0 17 Detroit Lions	W	28	0	
024 @ Philadelphia Eagles	L	7	12	
0 31 New York Giants	W	35	14	
N 7 @ Los Angeles Rams	W	21	6	
N 14 Green Bay Packers	W	7	6	
N 21 @ Boston Yanks	W	51	17	
N28 Washington Redskins	W	48	13	
D 5 @ Detroit Lions	W	42	14	
D 12 Chicago Cardinals	L	21	24	
		375	151	

Black box indicates World Championship.



### CHICAGO BEARS ALL-TIME RESULTS

### 1949 (9-3, .750)

	_	,	
George S. Halas - Coach	В	ears	Орр
S25 @ Green Bay Packers	W	17	0
0 2 @ Chicago Cardinals	W	17	7
0 9 Los Angeles Rams	L	16	31
0 16 Philadelphia Eagles	W	38	21
023 @ New York Giants	L	28	35
030 @ Los Angeles Rams	L	24	27
N 6 Green Bay Packers	W	24	3
N 13 Detroit Lions	W	27	24
N20 @ Washington Redskins	W	31	21
N24 @ Detroit Lions	W	28	7
D 4 Pittsburgh Steelers	W	30	21
D 11 Chicago Cardinals	W	52	21
		332	218

### 1950 (9-3, .750)

( /			
George S. Halas - Coach	В	ears	Орр
S 17 @ Los Angeles Rams	W	24	20
S24 @ San Francisco 49er	sW	32	20
0 1 @ Green Bay Packers	L	21	31
0 8 Chicago Cardinals	W	27	6
0 15 Green Bay Packers	W	28	14
029 @ New York Yanks	L	27	38
N 5 @ Detroit Lions	W	35	21
N 12 New York Yanks	W	28	20
N 19 San Francisco 49ers	W	17	0
N26 Los Angeles Rams	W	24	14
D 3 @ Chicago Cardinals	L	10	20
D 10 Detroit Lions	W	6	3
		279	207

### PLAYOFFS

D 17 @ Los Angeles Rams L 14 24

### 1951 (7-5, .583)

		, ,			
George S. Halas - Coach Be				ears	Орр
	S30	@ Green Bay Packers	W	31	20
	0 7	② Chicago Cardinals	L	14	28
	0 14	New York Yanks	W	24	21
	0 21	San Francisco 49ers	W	13	7
	028	a Detroit Lions	W	28	23
	N 4	(a) Washington Redskins	W	27	0
	N 11	Detroit Lions	L	28	41
	N 18	Green Bay Packers	W	24	13
	N25	② Cleveland Browns	L	21	42
	D 2	Los Angeles Rams	L	17	42
	D 9	a New York Yanks	W	45	21
	D 16	Chicago Cardinals	L	14	24
				286	282

### 1952 (5-7, .416)

(	-,		
George S. Halas - Coach Bears			
S28 @ Green Bay Packers	W	24	14
0 5 @ Chicago Cardinals	L	10	21
0 12 Dallas Texans	W	38	20
0 19 San Francisco 49ers	L	16	40
026 @ Los Angeles Rams	L	7	31
N 2 @ San Francisco 49ers	W	20	17
N 9 Green Bay Packers	L	28	41

N 16	Los Angeles Rams	L	24	40
N23	Detroit Lions	W	24	23
N 27	<ul><li>Dallas Texans</li></ul>	L	23	27
D 7	② Detroit Lions	L	21	45
D 14	Chicago Cardinals	W	10	7
			245	326

### 1953 (3-8-1, .273)

	1999 (3-0-1, .2	/ 3	,			
Geor	George S. Halas - Coach Bears Opp					
S 27	<ul><li>Baltimore Colts</li></ul>	L	9	13		
0 4	@ Green Bay Packers	W	17	13		
0 11	Baltimore Colts	L	14	16		
0 18	San Francisco 49ers	L	28	35		
025	a Los Angeles Rams	L	24	28		
N 1	a San Francisco 49ers	L	14	24		
N 8	Green Bay Packers	Т	21	21		
N 15	Washington Redskins	W	27	24		
N22	Detroit Lions	L	16	20		
N29	Los Angeles Rams	W	24	21		
D 6	② Detroit Lions	L	7	13		
D 13	Chicago Cardinals	L	17	24		
			218	252		

### 1954 (8-4, .667)

	(5 .,	,	,	
George S. Halas - Coach Bear				Орр
S26	② Detroit Lions	L	23	48
0 3	@ Green Bay Packers	W	10	3
0 10	Baltimore Colts	W	28	9
0 17	San Francisco 49ers	L	24	31
024	a Los Angeles Rams	L	38	42
0 31	a San Francisco 49ers	W	31	27
N 7	Green Bay Packers	W	28	23
N 14	Cleveland Browns	L	10	39
N 21	Baltimore Colts	W	28	13
N28	Los Angeles Rams	W	24	13
D 5	Chicago Cardinals	W	29	7
D 12	Detroit Lions	W	28	24
			301	279

### 1955 (8-4, .667)

(5 .)	/	,	
George S. Halas - Coach Bears Opp			
S25 @ Baltimore Colts	L	17	23
0 2 @ Green Bay Packers	L	3	24
0 9 San Francisco 49ers	L	19	20
0 16 Baltimore Colts	W	38	10
023 @ San Francisco 49ers	W	34	23
030 @ Los Angeles Rams	W	31	20
N 6 Green Bay Packers	W	52	21
N 13 Los Angeles Rams	W	24	3
N20 @ Detroit Lions	W	24	14
N27 @ Chicago Cardinals	L	14	53
D 4 Detroit Lions	W	21	20
D 11 Philadelphia Eagles	W	17	10
		294	241

### 1956 (9-2-1, .818)

John IIDaddull Drianell Cooch		,	0			
John "Paddy" Driscoll - Coach Bears Opp						
S30 @ Baltimore Colts	L	21	28			
0 7 @ Green Bay Packers	W	37	21			
0 14 San Francisco 49ers	W	31	7			
0 21 Baltimore Colts	W	58	27			
028 @ San Francisco 49ers	W	38	21			
N 4 @ Los Angeles Rams	W	35	24			
N 11 Green Bay Packers	W	38	14			
N 18 Los Angeles Rams	W	30	21			
N25 @ New York Giants	T	17	17			
D 2 @ Detroit Lions	L	10	42			
D 9 Chicago Cardinals	W	10	3			
D 16 Detroit Lions	W	38	21			
363 246						
PLAYOFFS						

D30 @ New York Giants L 7 47

### 1957 (5-7, .417)

	1337 (3-7, .41	,,	,				
John	John "Paddy" Driscoll - Coach Bears Opp						
S29	@ Green Bay Packers	L	17	21			
0 5	<ul><li>Baltimore Colts</li></ul>	L	10	21			
0 13	San Francisco 49ers	L	17	21			
020	Los Angeles Rams	W	34	26			
027	@ San Francisco 49ers	L	17	21			
Ν3	② Los Angeles Rams	W	16	10			
N 10	Green Bay Packers	W	21	14			
N 17	Baltimore Colts	L	14	29			
N24	@ Detroit Lions	W	27	7			
D 1	Washington Redskins	L	3	14			
D 8	Chicago Cardinals	W	14	6			
D 15	Detroit Lions	L	13	21			
			203	211			

### 1958 (8-4 667)

	1958 (8-4, .667)					
George S. Halas - Coach Bears Op					Орр	
	S 27	@ Green Bay Packers	W	34	20	
	0 4	<ul><li>Baltimore Colts</li></ul>	L	38	51	
	0 12	San Francisco 49ers	W	28	6	
	0 19	Los Angeles Rams	W	31	10	
	026	@ San Francisco 49ers	W	27	14	
	N 2	a Los Angeles Rams	L	35	41	
	N 9	Green Bay Packers	W	24	10	
	N 16	Baltimore Colts	L	0	17	
	N23	a Detroit Lions	W	20	7	
	N30	@ Pittsburgh Steelers	L	10	24	
	D 7	Chicago Cardinals	W	30	14	
	D 14	Detroit Lions	W	21	16	
				298	230	



### 1959 (8-4, .667)

George S. Halas - Coach	Bears Opp			
S 27 @ Green Bay Packers	L	6	9	
0 3 @ Baltimore Colts	W	26	21	
0 11 Los Angeles Rams	L	21	28	
0 18 Baltimore Colts	L	7	21	
025 @ San Francisco 49ers	L :	17	20	
N 1 @ Los Angeles Rams	W	26	21	
N 8 Green Bay Packers	W	28	17	
N 15 San Francisco 49ers	W	14	3	
N22 @ Detroit Lions	W	24	14	
N29 @ Chicago Cardinals	W	31	7	
D 6 Pittsburgh Steelers	W	27	21	
D 13 Detroit Lions	W	25	14	
		252	196	

### 1960 (5-6-1, .455)

George S. Halas - Coach	Bears Opp			
S25 @ Green Bay Packers	W	17	14	
0 2 @ Baltimore Colts	L	7	42	
0 9 Los Angeles Rams	W	34	27	
0 16 San Francisco 49ers	W	27	10	
023 @ Los Angeles Rams	T	24	24	
030 @ San Francisco 49ers	L	7	25	
N 13 Baltimore Colts	L	20	24	
N20 Detroit Lions	W	28	7	
N27 Dallas Cowboys	W	17	7	
D 4 Green Bay Packers	L	13	41	
D 11 @ Cleveland Browns	L	0	42	
D 18 @ Detroit Lions	L	0	36	
		194	299	

### 1961 (8-6, .571)

Geor	ge S. Halas - Coach	В	ears	Орр
S 17	Minnesota Vikings	L	13	37
S23	a Los Angeles Rams	W	21	17
0 1	@ Green Bay Packers	L	0	24
0 8	② Detroit Lions	W	31	17
0 15	Baltimore Colts	W	24	10
022	San Francisco 49ers	W	31	0
029	Baltimore Colts	W	21	20
N 5	Philadelphia Eagles	L	14	16
N 12	Green Bay Packers	L	28	31
N 19	a San Francisco 49ers	L	31	41
N26	Los Angeles Rams	W	28	24
D 3	Detroit Lions	L	15	16
D 10	Cleveland Browns	W	17	14
D 17	Minnesota Vikings	W	52	35
			326	302

### 1962 (9-5, .643)

		(5 5)	_,		
Ge	or	ge S. Halas - Coach	В	ears	Орр
S	16	@ San Francisco 49ers	W	30	14
S2	23	a Los Angeles Rams	W	27	23
S3	0	@ Green Bay Packers	L	0	49
0	7	Minnesota Vikings	W	13	0
0	4	San Francisco 49ers	L	27	34
0 2	21	Baltimore Colts	W	35	15
02	8	a Detroit Lions	L	3	11
Ν	4	Green Bay Packers	L	7	38
Ν	11	Minnesota Vikings	W	31	30
N	8	a Dallas Cowboys	W	34	33
N2	25	a Baltimore Colts	W	57	0
D	2	New York Giants	L	24	26
D	9	Los Angeles Rams	W	30	14
D 1	16	Detroit Lions	W	3	0
				321	287

### 1963 (11-1-2, .917)

	1303 (11-1-2, .5	ш	,	
Geor	ge S. Halas - Coach	В	ears	Орр
S 15	@ Green Bay Packers	W	10	3
S22	Minnesota Vikings	W	28	
S29	a Detroit Lions	W	37	21
0 6	Baltimore Colts	W	10	3
0 13	a Los Angeles Rams	W	52	14
020	@ San Francisco 49ers		14	20
0 27	Philadelphia Eagles	W	16	
N 3	@ Baltimore Colts	W	17	
N 10	Los Angeles Rams	W	6	0
N 17	Green Bay Packers	W	26	
N24	@ Pittsburgh Steelers		17	17
D 1	Minnesota Vikings		17	17
D 8	San Francisco 49ers	W	27	17
D 15	Detroit Lions	W	24	14
			301	154
PLAY	OFFS			

### 1964 (5-9, .357)

George S. Halas - Coach	Bears Opp			
S 13 @ Green Bay Packers	L	12	23	
S20 @ Minnesota Vikings	W	34	28	
S 27 @ Baltimore Colts	L	0	52	
0 4 @ San Francisco 49ers	L	21	31	
O 11 Los Angeles Rams	W	38	17	
0 18 Detroit Lions	L	0	10	
025 @ Washington Redskins	s L	20	27	
N 1 Dallas Cowboys	L	10	24	
N 8 Baltimore Colts	L	24	40	
N 15 @ Los Angeles Rams	W	34	24	
N22 San Francisco 49ers	W	23	21	
N26 @ Detroit Lions	W	27	24	
D 5 Green Bay Packers	L	3	17	
D 13 Minnesota Vikings	L	14	41	
		260	379	

Black box indicates World Championship.

### **CHAMPIONSHIP LEADERS**

The Chicago Bears rank second in the NFL in championships won with nine, trailing the Green Bay Packers who have earned 13 world championships. Both the Bears and Packers fall short of championships won by teams in various other sports, breakdown below:

### **Total Championship Leaders** Major League Baseball (MLB) New York Yankees (27) National Basketball Association (NBA) Boston Celtics (17) National Hockey League (NHL)

Montreal Canadiens (24) National Football League (NFL) Green Bay Packers (13)

NEL CHAINPIONSIND LEAGES		
Green Bay Packers	13	
Chicago Bears	9	
New York Giants	8	
Pittsburgh Steelers	6	
Dallas Cowboys	5	
San Francisco 49ers	5	
Washington Redskins	5	



### CHICAGO BEARS ALL-TIME RESULTS

### 1965 CHICAGO BEARS STATISTICS

Record: 9-5, .643

09/19	L	24-52	at San Francisco	33,211
09/25	L	28-30	at L.A. Rams	36,359
10/03	L	14-23	at Green Bay	50,852
10/10	W	31-6	L.A. RAMS	45,760
10/17	W	45-37	at Minnesota	47,426
10/24	W	38-3	DETROIT	45,658
10/31	W	31-10	GREEN BAY	45,664
11/07	L	21-26	BALTIMORE	45,656
11/14	W	34-13	ST. LOUIS	45,663
11/21	W	17-10	at Detroit	51,499
11/28	W	35-14	at N.Y. Giants	62,933
12/05	W	13-0	at Baltimore	60,238
12/12	W	61-20	SAN FRANCISCO	46,278
12/19	L	17-24	MINNESOTA	46,604

Score by Period	1	2	3	4	Tot
BEARS	64	99	93	153	409
OPPONENTS	35	90	64	86	268

SCORING	TDs:	Ru-	Pa	-R	K-PAT	FG	S	Pts
Sayers	22	14	6	2			0	132
Leclerc	0	0	0	0	52/52	11/26	0	85
Arnett	5	5	0	0			0	30
Bull	4	3	1	0			0	24
J. Jones	4	0	4	0			0	24
J. Morris	4	0	4	0			0	24
Bukich	3	3	0	0			0	18
Gordon	3	0	3	0			0	18
Bivins	2	0	2	0			0	12
Ditka	2	0	2	0			0	12
Livingston	2	2	0	0			0	12
Taylor	1	0	0	1			0	6
McRae	-1	0	0	1			0	6
Whitsell	-1	0	0	1			0	6
BEARS	54	27	22	5	52/52	11/26	0	409
OPPONENTS	33	15	18	0	30/33	15/24	1	275

PUNTING	No	Yds	Avg	Net	TB	In	Lg
Green	58	2479	42.7				66
BEARS	58	2479	42.7				66
<b>OPPONENTS</b>	65	2750	423				NΔ

В

INIS	NO	Yas	Avg	Lg	עו	
Butkus	5	84	16.8	38	0	
McRae	4	116	29.0	89t	- 1	
Whitsell	4	67	16.8	32	1	
Petitbon	2	22	11.0	18	0	
Fortunato	2	0	0.0	0	0	
Evey	- 1	15	15.0	15	0	
Taylor	1	3	3.0	3	0	
Atkins	- 1	0	0.0	0	0	
BEARS	20	307	15.4	89t	2	
OPPONENTS	12	219	18.3	NA	3	
KO RETURNS	No	Yds	Avg	Lg	TD	
Sayers	21	660	31.4	96t	- 1	
Cordon	1.4	242	17.0	41	0	

KO KLIOKIO	110	Ius	avy	Ly	
Sayers	21	660	31.4	96t	1
Gordon	14	242	17.3	41	0
Arnett	5	150	30.0	77	0
Livingston	2	66	33.0	66	0
Smith	- 1	17	17.0	17	0
Kurek	- 1	- 11	11.0	- 11	0
Leclerc	- 1	0	0.0	0	0
BEARS	52	1132	21.8	96t	1
OPPONENTS	38	921	24.3	86	0

PUNT RET.	Ret	FC	Yds	Avg	Lg	TD
Sayers	16	9	238	14.9	85t	1
Arnett	- 11	4	52	4.7	22	0
Smith	- 1	0	2	2.0	2	0
Gordon	- 1	0	-3	-3.0	-3	0
BEARS	29	13	289	9.9	85t	1
OPPONENTS	22	14	123	5.6	NA	0

	Bears	Орр
TOTAL FIRST DOWNS	257	244
Rushing	132	87
Passing	110	136
Penalty	15	21
3rd Down: Made/Att	NA	NA
3rd Down Pct.	NA	NA
4th Down: Made/Att	NA	NA
4th Down Pct.	NA	NA
TOTAL NET YARDS	4897	4268
Avg. Per Game	350	305
Total Plays	870	884
Avg. Per Play	5.6	4.8
NET YARDS RUSHING	2131	1530
Avg. Per Game	152.2	109.3
Total Rushes	479	400
NET YARDS PASSING	2766	2738
Avg. Per Game	197.6	195.6
Sacked/Yards Lost	30/254	40/348

3020

361/201

55.7

58/42.7

96/826

12

NA

33

54

27

22

5

3086 444/217

48.9

65/42.3

68/611

20

NA

33

33

11

18

4

Gross Yards

Completion Pct.

Had Intercepted

Att./Comp.

PUNTS/AVERAGE

NET PUNTING AVG.

PENALTIES/YARDS

TOUCHDOWNS

FIIMBLES

Rushing

Passing

Returns

DAGGING

Bull	91	417	4.6	331	3	
Arnett	102	363	3.6	24t	5	
Livingston	63	363	5.8	30	2	
Marconi	19	47	2.5	10	0	
Bukich	28	33	1.2	24	3	
Wade	5	18	3.6	16	0	
J. Jones	2	13	6.5	7	0	
Gordon	2	10	5.0	6	0	
Kurek	1	0	0.0	0	0	
BEARS	479	2131	4.4	61t	27	
OPPONENTS	400	1530	3.8	NA	15	
		.000	0.0	II.A		
RECEIVING	No	Yds	Avg	Lg	TD	
RECEIVING  J. Morris	<b>No</b>					
		Yds	Avg	Lg	TD	

867 5.2 61t 14

TD Lq

No Yds Avg

J. Morris	53	846	15.9	80t	4
Ditka	36	454	12.6	44	2
Sayers	29	507	17.5	80t	6
J. Jones	21	350	16.7	54	4
Bull	16	186	11.6	41	1
Gordon	13	279	21.5	51	3
Livingston	12	134	11.2	30	0
Arnett	12	114	9.5	30	0
Bivins	4	108	27.0	52t	2
Marconi	4	43	10.8	29	0
Martin	1	-1	-1.0	-1	0
BEARS	201	3020	10.0	80t	22
OPPONENTS	150	3086	14.9	77	18

PASSING	Att	Cmp	Yas	Cmp%	Yd/Att	טו	10%	Int	Int%	Lg	Sack/Lost	Rating
Bukich	312	176	2641	56.4	8.46	20	6.4	9	2.9	80t	25/214	93.7
Wade	41	20	204	48.8	4.98	0	0.0	2	4.9	29	5/40	43.1
Bull	3	2	63	66.7	21.00	0	0.0	0	0.0	54	0/0	109.7
Sayers	3	2	53	66.7	17.67	1	33.3	- 1	33.3	27	0/0	109.7
Arnett	2	1	59	50.0	29.50	- 1	50.0	0	0.0	59t	0/0	135.4
BEARS	361	201	3020	55.7	8.37	22	6.1	12	3.3	80t	30/254	89.8
OPPONENTS	444	217	3086	48.9	6.17	18	4.1	20	4.5	NA	40/348	63.3

RUSHING

Savers

### **RETIRED NUMBERS**

The Bears have retired 14 jersey numbers, most in the NFL and two behind baseball's New York Yankees with 16. Both clubs are short of the NBA's Boston Celtics 21 retired numbers.

3 Bronko Nagurski, RB-T George McAfee, RB-DB George Halas, E 28 Willie Galimore, RB 34 Walter Payton, RB **4**0 Gale Sayers, RB Brian Piccolo, RB 41

- 42 Sid Luckman, QB
  - Dick Butkus, LB 56 Bill Hewitt, E
  - 61 Bill George, LB
  - 66 Clyde "Bulldog" Turner, C-LB

Harold "Red" Grange, RB-DB

89 Mike Ditka, TE



## 1966 CHICAGO BEARS STATISTICS

# Record: 5-7-2, .429

09/11	L	3-14	at Detroit	52,225
09/16	L	17-31	at L.A. Rams	58,916
10/02	W	13-10	at Minnesota	47,426
10/09	W	27-17	BALTIMORE	47,452
10/16	L	0-17	GREEN BAY	48,573
10/23	W	17-10	L.A. RAMS	47,475
10/31	L	17-24	at St. Louis	49,516
11/06	Τ	10-10	DETROIT	47,041
11/13		30-30	SAN FRANCISCO	47,078
11/20	L	6-13	at Green Bay	50,861
11/27	W	23-6	ATLANTA	44,777
12/04		16-21	at Baltimore	60,238
12/11	L	14-41	at San Francisco	37,170
12/18	W	41-28	MINNESOTA	45,191

		,
	Bears	Opp
TOTAL FIRST DOWNS	196	239
Rushing	96	102
Passing	85	116
Penalty	15	21
3rd Down: Made/Att	44/182	67/198
3rd Down Pct.	24.2	33.8
4th Down: Made/Att	5/13	8/14
4th Down Pct.	38.5	57.1
TOTAL NET YARDS	3699	3971
Avg. Per Game	264.2	283.6
Total Plays	801	872
Avg. Per Play	4.6	4.6
NET YARDS RUSHING	1927	1604
Avg. Per Game	137.6	114.6
Total Rushes	463	466
NET YARDS PASSING	1772	2367
Avg. Per Game	140.4	170.5
Sacked/Yards Lost	29/244	29/233
Gross Yards	2016	2600
Att./Comp.	338/159	406/202
Completion Pct.	47.0	49.8
Had Intercepted	15	23
PUNTS/AVERAGE	80/41.9	71/42.4
NET PUNTING AVG.	37.9	39.9
PENALTIES/YARDS	80/714	71/686
FUMBLES/BALL LOST	26/12	35/23
TOUCHDOWNS	26	34
Rushing	12	13
Passing	10	13
Returns	4	8

BEARS		75	5	57	26	76		234
OPPONENTS		5	9	79	62	72		272
SCORING	TDs:	Ru-	Pa	-R	K-PA1	FG	s	Pts
Leclerc	0	0	0	0	24/25	18/30	0	78
Sayers	12	8	2	2			0	72
Jones	5	0	5	0			0	30
Bukich	2	2	0	0			0	12
Ditka	2	0	2	0			0	12
Arnett	1	1	0	0			0	6
Fortunato	-1	0	0	1			0	6
Gordon	-1	0	1	0			0	6
Kurek	-1	1	0	0			0	6
O'Bradovich	1	0	0	1			0	6
BEARS	26	12	10	4	24/25	18/30	0	234
OPPONENTS	34	13	13	8	32/34	12/29	0	272

Score by Period 1 2 3 4

0'Bradovich		0 0			0
BEARS			4 24/25		
OPPONENTS	34 1	3 13 8	32/34	12/29	0 27
RUSHING	No	Yds		Lg	TD
Sayers	229	1231		58t	8
Bull	100	318		13	0
Arnett	55	178		21	1
Kurek	52	179	3.4	12	1
Bukich	18	14		12t	2
Piccolo	3	12		5	0
Marconi	3	5	1.6	3	0
Gordon	1	2	2.0	2	0
Rakestraw	1	-5	-5.0	-5	0
Jones	1	-7	-7.0	-7	0
BEARS	463	1927	4.2	58t	12
OPPONENTS	466	1604	3.4	30	13
RECEIVING	No	Yds		Lg	TD
Sayers	34	447		80t	2
Ditka	32	378		30	2
Jones	28	504		80t	5
Bull	20	174		28	0
Gordon	15	210		40t	1
Kurek	10	178		49	0
Arnett	10	42		- 11	0
Morris	5	49		15	0
Allen	3	28	9.3	14	0
Bivins	2	6		4	0
BEARS	159	2016		80t	10
OPPONENTS	202	2600	11.7	84t	13
DACCING			vda c		// / 8 4 4

PUNTING	No	Yds	Avg	Net	тв	In	Lg	В
Green	80	3358	41.9	37.9	4	12	69	0
BEARS	80	3358	41.9	37.9	4	12	69	0
OPPONENTS	71	3010	42.4	39.9	4	22	70	0

INTS	No	Yds	Avg	Lg	TD
Petitbon	4	34	8.5	20	0
Whitsell	3	44	14.7	21	0
McRae	3	53	17.7	53	0
Taylor	- 1	15	15.0	15	0
Butkus	- 1	3	3.0	3	0
Atkins	1	3	3.0	3	0
Fortunato	- 1	3	3.0	3	0
Gentry	1	0	0.0	0	0
BEARS	15	155	10.3	53	0
OPPONENTS	23	426	18.5	94t	6

KO RETURNS	No	Yds	Avg	Lg	TD
Sayers	23	718	31.2	93t	2
Gordon	19	521	27.4	94	0
Arnett	2	39	19.5	25	0
Butkus	3	32	10.7	18	0
Taylor	- 1	3	3.0	3	0
Brown	0	28	28.0	28	0
BEARS	48	1341	27.9	94	2
OPPONENTS	49	1055	21.5	80	0

PUNT RET.	Ret	FC	Yds	Avg	Lg	TD
Arnett	15	10	58	3.9	13	0
Sayers	6	-11	44	7.3	27	0
Gordon	4	2	-5	-1.3	0	0
BEARS	25	23	97	3.9	27	0
OPPONENTS	46	16	250	5.4	44t	1

PASSING	Att	Стр	Yds	Cmp%	Yd/Att	TD	TD%	Int	Int%	Lg	Sack/Lost	Rating
Bukich	309	147	1858	47.6	6.01	10	3.2	21	6.8	80t	26/211	49.3
Wade	21	9	79	42.9	3.76	0	0.0	1	4.8	14	0/0	33.6
Sayers	6	2	58	33.3	9.67	0	0.0	1	16.7	39	0/0	30.6
Bull	1	- 1	21	100.0	21.0	0	0.0	0	0.0	21	0/0	118.8
Arnett	1	0	0	0.00	0.0	0	0.0	0	0.0	0	0/0	39.6
Rakestraw	0	0	0	0.00	0.0	0	0.0	0	0.0	0	3/33	0.0
BEARS	338	159	2016	47.0	5.82	10	3.0	23	6.8	80t	29/244	47.0
OPPONENTS	406	202	2600	49.8	5.80	13	3.2	15	3.7	84t	29/233	65.5

### BEARS STADIUM RECORD BREAKDOWN

The Bears' regular season combined record at Soldier Field (old and new) stands at 191-125-1. The Bears have also played home games at Normal Park (multiple games, 1920, 1927, 1928); Decatur (1921, victory over Rock Island); Comiskey Park (multiple games, 1922, 1924); DePaul (1925, victory over Hammond); Mills (1930, tie versus Brooklyn); Loyola (1931, victory over Cleveland); Chicago Stadium (1932, victory over Portsmouth); Dyche Stadium (1970, victory over Philadelphia); and Memorial Stadium in Champaign (2002).

- . Bears record at Wrigley Field\*:
- · Bears home record at Wrigley Field:
- Bears home record at other Chicago sites:
- . Bears record at Soldier Field (through 2001):
- Bears record at Soldier Field (since 2003):
- Bears record at Memorial Stadium (2002):
- Bears regular season combined home record:

221-89-22 (.699)

219-89-22 (.697)

17-7-2 (.692) 140-96-1 (.593)

56-32 (.636)

3-5 (.375)

425-229-25 (.650)

\*Bears played the Tigers at Wrigley as the visiting team in 1920



Record:	7-6-1,	.538
---------	--------	------

09/17 L	13-41	at Pittsburgh	53,365
09/24 L	10-13	at Green Bay	50,861
10/01 W	17-7	at Minnesota	44,868
10/08 L	3-24	BALTIMORE	47,190
10/15 W	14-13	DETROIT	46,024
10/22 L	0-24	at Cleveland	83,183
10/29 L	17-28	L.A. RAMS	46,073
11/05 W	27-13	at Detroit	55,606
11/12 W	34-7	N.Y. GIANTS	46,223
11/19 W	30-3	ST. LOUIS	47,147
11/26 L	13-17	GREEN BAY	47,513
12/03 W	28-14	at San Francisco	25,613
12/10 T	10-10	MINNESOTA	40,110
12/17 W	23-14	at Atlanta	54,107

	Bears	Opp
TOTAL FIRST DOWNS	175	215
Rushing	98	91
Passing	62	98
Penalty	15	26
3rd Down: Made/Att	NA	NA
3rd Down Pct.	NA	NA
4th Down: Made/Att	NA	NA
4th Down Pct.	NA	NA
TOTAL NET YARDS	3293	3406
Avg. Per Game	235.2	243.3
Total Plays	757	789
Avg. Per Play	4.4	4.3
NET YARDS RUSHING	1852	1534
Avg. Per Game	132	110
Total Rushes	489	419
NET YARDS PASSING	1441	1875
Avg. Per Game	102.9	133.9
Sacked/Yards Lost	27/232	30/271
Gross Yards	1673	2146
Att./Comp.	268/131	370/168
Completion Pct.	48.9	42.6
Had Intercepted	18	28
PUNTS/AVERAGE	79/42.9	77/41.3
NET PUNTING AVG.	NA	NA
PENALTIES/YARDS	98/953	82/782
FUMBLES/BALL LOST	25/14	23/16
TOUCHDOWNS	29	27
Rushing	12	12
Passing	9	14
Returns	8	1

Score by Period	1	2	3	4	Tot
BEARS	68	81	56	34	239
OPPONENTS	41	48	54	75	228

RUSHING	No	Yds	Avg	Lg	TD
Sayers	186	880	4.5	70	7
Piccolo	86	317	3.7	31	0
Concannon	67	279	4.2	31	3
Bull	61	176	2.9	- 11	0
Kurek	37	112	3.0	13	0
Rakestraw	11	42	3.8	20	2
Livingston	30	41	1.4	6	0
J. Jones	4	19	4.8	24	0
Morris	1	6	6.0	6	0
Gordon	3	-7	-2.3	9	0
Bukich	4	-13	-3.3	2	0
BEARS	489	1852	3.8	70	12
OPPONENTS	419	1534	3.7	-	12

Yds Avg

93t

31 534 16.8

BEARS	131	1673	12.7	93t	9
Stoepel	1	6	6.0	6	C
R.Jones	3	80	26.6	51t	1
Kurek	5	30	6.0	8	0
Livingston	5	62	12.4	38	0
J. Jones	7	138	19.7	34	0
Denney	12	113	9.4	19	0
Piccolo	13	103	7.9	25	0
Sayers	16	126	7.9	32t	- 1
Bull	18	250	13.9	63	- 1
MUITIS	20	231	11.0	31	

OPPONENTS 168 2146 12.8

RECEIVING

Gordon

PUNTING	No	Yds	Avg	Net	TB	In	Lg	ı
Green	79	3392	42.9				68	(
BEARS	79	3392	42.9				68	-
OPPONENTS	77	3180	41.3				NA	

INTS

			~ ~ ~	-9		
B. McRae	5	94	18.8	34	2	
Petitbon	5	73	14.6	35	0	
R. Taylor	5	19	3.8	10	0	
Gentry	4	25	6.3	17	0	
Buffone	3	39	13.0	22	0	
Cornish	2	10	5.0	6	0	
J. Taylor	1	27	27.0	27	0	
Butkus	1	24	24.0	24	0	
Brown	1	23	23.0	23	0	
Amsler	1	0	0.0	0	0	
BEARS	28	332	11.9	35	2	
OPPONENTS	18	246	13.7	-	1	

KU RETURNS	NO	Yas	Avg	Lg	Iυ
Sayers	16	603	37.7	103t	3
Gordon	16	397	24.8	32	0
Kurek	5	81	16.2	25	0
Dodd	3	34	11.3	24	0
Brown	2	34	17.0	17	0
J. Taylor	1	8	8.0	8	0
Jackson	1	0	0.0	0	0
Kriewald	1	0	0.0	0	0
Kuechenberg	1	0	0.0	0	0
Stoepel	1	0	0.0	0	0
BEARS	47	1157	24.6	103t	3
OPPONENTS	52	1064	20.5	-	0

PUNT RET.	Ret	FC	Yds	Avg	Lg	TD
Gordon	12	12	82	6.8	43	0
Morris	4	4	24	6.0	15	0
Sayers	3	8	80	26.7	58t	1
Dodd	3	4	8	2.7	6	0
BEARS	22	28	194	8.8	58t	1
ODDONENTS	41	10	100	41	_	0

PASSING	Att	Cmp	Yas	Cmp%	Yd/Att	Iυ	10%	Int	Int%	Lg	Sack/Lost	Rating
Concannon	186	92	1260	49.5	6.77	6	3.2	14	7.5	93	19/168	50.9
Bukich	33	18	185	54.5	5.61	0	0.0	2	6.1	30	5/42	45.6
Rakestraw	44	21	228	47.7	5.18	3	6.8	2	4.5	34	2/15	67.2
Sayers	5	0	0	0.0	0.0	0	0.0	0	0.0	0	0/0	39.6
Petitbon	0	0	0	0.0	0.0	0	0.0	0	0.0	0	1/7	0.0
BEARS	268	131	1673	48.9	6.24	9	3.4	18	6.7	93	27/232	52.0
OPPONENTS	370	168	2146	45.4	5.80	14	3.8	28	7.6	-	30/271	45.2

### **FRANCHISE MOVES**

Detroit Lions.....known as Portsmouth Spartans prior to 1934 Arizona Cardinals......played in Chicago 1920-59; played in St. Louis 1960-87; known as Phoenix 1988-93 Cleveland Browns.....suspended operations in 1996; resumed play in 1999 Tennessee Titans ......played in Houston 1960-96; retained nickname "Oilers" through 1998 Indianapolis Colts.....played in Baltimore prior to 1984 New England Patriots.....played in Boston prior to 1971 Philadelphia Eagles.....played as a merged team with Pittsburgh in 1943 (one season only) Pittsburgh Steelers.....known as Pirates prior to 1941; merged with Philly for 1943 season and with the Chicago Cardinals (Card-Pitt) in 1944 Oakland Raiders .....played in Los Angeles 1982-94

St. Louis Rams.....played in Cleveland 1937-45; in Los Angeles 1946-94 Washington Redskins.....known as Braves prior to 1933; played in Boston prior to 1937

**Tot** 250



# 1968 CHICAGO BEARS STATISTICS

Score by Period 1

BEARS

Record:	7-7,	.500

09/15 L	28-38	WASHINGTON	41,321
09/22 L	0-42	at Detroit	50,688
09/29 W	27-17	at Minnesota	47,644
10/6 L	7-28	at Baltimore	60,238
10/13 L	10-28	DETROIT	46,996
10/20 W	29-16	at Philadelphia	60,858
10/27 W	26-24	MINNESOTA	46,562
11/03 W	13-10	at Green Bay	50,861
11/10 W	27-19	SAN FRANCISCO	46,978
11/17 L	13-16	ATLANTA	44,214
11/24 L	3-34	DALLAS	46,667
12/01 W	23-17	at New Orleans	78,285
12/08 W	17-16	at L.A. Rams	66,368
12/15 L	27-28	GREEN BAY	46,435

	Bears	000
TOTAL FIRST DOWNS	219	240
Rushing	121	102
Passing	78	102
Penalty	20	36
3rd Down: Made/Att	. NA	NA
3rd Down Pct.	NA	NA
4th Down: Made/Att	. NA	NA
4th Down Pct.	NA	NA
TOTAL NET YARDS	4058	4371
Avg. Per Game	289.9	312.2
Total Plays	857	899
Avg. Per Play	4.7	4.9
NET YARDS RUSHING	2377	1704
Avg. Per Game	169.8	121.7
Total Rushes	500	427
NET YARDS PASSING	1681	2667
Avg. Per Game	135.9	171.7
Sacked/Yards Lost	24/187	30/226
Gross Yards	1868	2893
Att./Comp.	343/158	333/172
Completion Pct.	46.1	51.7
Had Intercepted	18	21
PUNTS/AVERAGE	66/38.0	66/40.1
NET PUNTING AVG.	NA	NA
PENALTIES/YARDS	113/1194	91/896
FUMBLES/BALL LOST	28/12	20/16
TOUCHDOWNS	25	43
Rushing	14	17
Passing	10	25
Returns	1	1

PASSING	Att	Cmp	Yds	Cmp%	Yd/Att	TD	TD%	Int	Int%	Lg	Sack/Lost	Rating
Concannon	143	71	715	49.7	5.00	5	3.5	9	6.3	51	9/72	49.7
Carter	122	55	769	45.1	6.30	4	3.3	5	4.1	50	6/45	59.8
Rakestraw	67	30	361	44.7	5.39	1	1.5	7	10.4	80	6/49	27.2
Bukich	7	2	23	28.6	3.29	0	0.0	0	0.0	13	3/21	40.8
Sayers	2	0	0	0.0	0.00	0	0.0	0	0.0	0	0/0	39.6
Kilgore	- 1	0	0	0.0	0.00	0	0.0	0	0.0	0	0/0	39.6
Bull	- 1	0	0	0.0	0.00	0	0.0	0	0.0	0	0/0	39.6
BEARS	343	158	1868	46.1	4.90	10	2.9	21	6.1	80	24/187	45.1
OPPONENTS	333	172	2893	51.7	8.01	25	7.5	18	5.4	99t	30/226	81.0

BEARS

OPPONENTS		6	8 1	37	60	68		333
SCORING	TDs:	Ru-	Pa	R I	(-PAT	FG	s	Pts
Percival	0	0	0	0 2	25/25	25/36	0	100
Carter	4	4	0	0			0	24
Gordon	4	0	4	0			0	24
Bull	3	3	0	0			0	18
Concannon	2	2	0	0			0	12
Sayers	2	2	0	0			0	12
Piccolo	2	2	0	0			0	12
Denney	2	0	2	0			0	12
Wallace	2	0	2	0			0	12
Turner	2	0	2	0			0	12
Kurek	1	1	0	0			0	6
R. Taylor	1	0	0	1			0	6
BEARS	25	14	10	1 2	25/25	25/36	0	250
OPPONENTS	43	17	25	13	8/40	11/31	0	333

68 95 27 60

DEMINO				_0,00	0 -00
OPPONENTS	43	17 25 1	38/40	11/31	0 333
RUSHING	No	Yds	Avg	Lg	TD
Sayers	138	856	6.2	63	2
Bull	107	472	4.4	24	3
Piccolo	123	450	3.7	19	2
Carter	48	265	5.5	31	4
Concannon	28	104	3.7	16	2
Kurek	17	95	5.6	23	1
Wallace	3	29	9.7	18	0
Lyle	4	28	7.0	26	0
Livingston	7	25	3.6	8	0
Hull	12	22	1.8	12	0
Turner	2	16	8.0	14	0
Rakestraw	9	12	1.3	7	0
Green	1	4	4.0	4	0
Denney	1	-1	-1.0	-1	0
BEARS	500	2377	4.8	63	14
OPPONENTS	427	1704	4.0	46	17
RECEIVING	No	Yds	Avg	Lg	TD
Gordon	29	_		51	4
Piccolo	28		10.4	44	0
Denney	23			46	2
Wallace	19		14.8	27	2
Bull	17			24	0
Sayers	15	117	7.8	21	0
Turner	14			80	2
Lvle	5			13	0
Kurek	4			23	0
Hull	4	20	5.0	9	0

158 1868 10.6

OPPONENTS 172 2893 15.5 99t

80 10

25

No	Yds	Avg	Net	TB	In	Lg	В
27	1142	42.3				58	1
35	1231	35.2				50	2
4	144	33.5				39	0
66	2508	38.0				58	3
66	2640	40.1				63	0
	27 35 4 <b>66</b>	27 1142 35 1231 4 144 <b>66 2508</b>	27 1142 42.3 35 1231 35.2 4 144 33.5 66 2508 38.0	27 1142 42.3 35 1231 35.2 4 144 33.5 66 2508 38.0	27 1142 42.3 35 1231 35.2 4 144 33.5 66 2508 38.0	27 1142 42.3 35 1231 35.2 4 144 33.5 66 2508 38.0	27 1142 42.3 58 35 1231 35.2 50 4 144 33.5 39 66 2508 38.0 58

INTS	No	Yds	Avg	Lg	TD
McRae	4	41	10.3	22	0
R. Taylor	3	96	32.0	96t	1
Butkus	3	14	4.7	14	0
Phillips	2	23	11.5	17	0
Petitbon	2	18	9.0	18	0
Buffone	- 1	21	21.0	21	0
Gentry	- 1	7	7.0	7	0
Evey	1	6	6.0	6	0
J. Taylor	- 1	0	0.0	0	0
BEARS	18	226	12.6	96t	1
ODDONENTS	21	260	12 /	50	1

No	Yds	Avg	Lg	TD
20	363	18.2	33	0
17	461	27.1	46	0
8	291	36.4	88	0
4	48	12.0	20	0
3	97	32.3	37	0
3	80	26.7	42	0
2	30	15.0	28	0
1	0	0.0	0	0
58	1370	23.6	88	0
54	968	17.9	41	0
	20 17 8 4 3 3 2 1 58	20 363 17 461 8 291 4 48 3 97 3 80 2 30 1 0 58 1370	20 363 18.2 17 461 27.1 8 291 36.4 4 48 12.0 3 97 32.3 3 80 26.7 2 30 15.0 1 0 0.0 58 1370 23.6	20 363 18.2 33 17 461 27.1 46 8 291 364 88 4 48 12.0 20 3 97 32.3 37 3 80 26.7 42 2 30 15.0 28 1 0 0.0 0 58 1370 23.6 88

PUNT RET.	Ret	FC	Yds	Avg	Lg	TD
Turner	9	17	19	2.1	12	0
Wallace	6	3	27	4.5	9	0
Sayers	2	3	29	14.5	18	0
Gordon	1	- 1	5	5.0	5	0
Hazelton	1	0	1	1.0	1	0
BEARS	19	24	81	4.3	18	0
OPPONENTS	28	19	120	4.3	40	0

Percival	7/	6/	5/	6/	1/	
BEARS	7/	6/	5/	6/	1/	
OPPONENTS	2/	2/	4/	3/	0/	
Percival: 43, 31, 33, 39, 31, 28, 15, 14, 12, 42, 21, 47,						
10, 43, 42, 15,	34.14	. 20. 5	0. 46. 20	. 20. 1	4. 26	

**OPPONENTS:** 37,43,30,37,44,38,19,20,21,49,19

DEFE	NSE	
(Top	9)	

(Top 9)	- 1	S	Α	FF	FR	PU	Sa	Int
Butkus	127	55	NA	1	NA	NA	0.0	3
Buffone	92	34	NA	1	NA	NA	9.0	1
Evey	52	36	NA	0	NA	NA	8.0	1
R. Taylor	47	- 11	NA	0	NA	NA	0.0	3
Phillips	35	20	NA	0	NA	NA	9.0	2
J. Taylor	35	9	NA	1	NA	NA	0.0	1
McRae	32	9	NA	0	NA	NA	7.0	4
Johnson	26	19	NA	0	NA	NA	5.0	0
Cornish	23	- 11	NA	0	NA	NA	0.0	0
SACKS: Buffe	one 9.0	), Phil	lips 9	9.O, E	vey	8.0,	McR	ae

7.0, Johnson 5.0 TEAM: 30.0; OPPONENTS: 24.0

IISIIA	II S	TAR	TFF

Offense	Defense
WR Dick Gordon	RE Lloyd Phillips
LTRandy Jackson	RT Dick Evey
LG George Seals	LT John Johnson
C Mike Pyle	LE Ed 0'Bradovich
RG James Cadile	WLB James Purnell
RT Bob Wetoska	MLB Dick Butkus
TE Austin Denney	SLB Doug Buffone
WR Cecil Turner	RCB Joe Taylor
QB Jack Concannon	LCB Bennie McRae
RB Gale Sayers	SS Richie Petitbon
FR Ronnie Bull	FS Roosevelt Taylo

Team Stats	Bears	
Total Yards	4058	289.9
Rushing Yards	2377	169.8
Passing Yards	1681	120.1
Points Scored	250	17.9

	Орр	Avg
Total Yards	4371	312.2
Rushing Yards	1704	121.7
Passing Yards	2667	190.5
Points Scored	333	23.8



Record: 1-13, .0	71
4th Place, NFC Cent	
<b>Head Coach: Jim Dool</b>	ev

09/21 L	0-17	at Green Bay	50,861
09/28 L	17-20	at St. Louis	50,039
10/05 L	24-28	at N. Y. Giants	62,583
10/12 L	0-31	MINNESOTA	45,757
10/19 L	7-13	at Detroit	54,732
10/26 L	7-9	L.A. RAMS	45,985
11/02 L	14-31	at Minnesota	47,900
11/09 W	/ 38-7	PITTSBURGH	45,851
11/16 L	31-48	at Atlanta	53,722
11/23 L	21-24	BALTIMORE	45,455
11/30 L	24-28	CLEVELAND	45,050
12/06 L	21-42	at San Francisco	32,826
12/14 L	3-21	GREEN BAY	45,216
12/21 L	3-20	DETROIT	41,879

	Bears	Орр
TOTAL FIRST DOWNS	237	208
Rushing	120	89
Passing	97	98
Penalty	20	21
3rd Down: Made/Att	NA	NA
3rd Down Pct.	NA	NA
4th Down: Made/Att	NA	NA
4th Down Pct.	NA	NA
TOTAL NET YARDS	3568	3881
Avg. Per Game	255	278
Total Plays	901	769
Avg. Per Play	3.9	5.1
NET YARDS RUSHING	2078	1900
Avg. Per Game	148	136
Total Rushes	462	440
NET YARDS PASSING	1490	1981
Avg. Per Game	106	142
Sacked/Yards Lost	55/439	33/258
Gross Yards	1929	2239
Att./Comp.	384/193	296/150
Completion Pct.	50.1	50.7
Had Intercepted	21	16
PUNTS/AVERAGE	76/39.0	59/41.7
NET PUNTING AVG.	NA	NA
PENALTIES/YARDS	89/940	66/612
FUMBLES/BALL LOST	27/17	21/11
TOUCHDOWNS	26	43
Rushing	14	17
Passing	11	23
Returns	1	3

PASSING	Att	Cmp	Yds	Cmp%	Yd/Att	TD	TD%	Int	Int%	La	Sack/Lost	Rating
Concannon	160	87	783	54.4	4.89	4	2.5	8	5.0	38	14/104	55.3
Douglass	148	68	773	45.9	5.22	5	3.4	8	5.4	48	37/312	50.9
Carter	71	36	343	50.7	4.83	2	2.8	5	7.0	41	3/20	44.5
Green	2	2	30	100.0	15.00	0	0.0	0	0.0	19	0/0	118.8
Bull	- 1	0	0	0.0	0.00	0	0.0	0	0.0	0	0/0	39.6
Sayers	2	0	0	0.0	0.00	0	0.0	0	0.0	0	1/3	39.6
BEARS	384	193	1929	50.1	5.02	11	2.9	21	5.5	48	55/439	51.7
OPPONENTS	296	150	2239	50.7	7.56	23	7.8	16	5.4	77	33/258	79.2

SS..... George Youngblood

FS..... Dick Daniels

Score by Pe	eriod	1		2	3	4		Tot
BEARS		3	0	86	57	37		210
OPPONENTS		7	9	88	76	96		339
SCORING	TDs:	Ru-	Pa	ı-R	K-PA	T FG	s	Pts
Percival	0	0	0	0	26/26	8/21	0	50
Sayers	8	8	0	0			0	48
Wallace	5	0	5	0			0	30
Gordon	4	0	4	0			0	24
Piccolo	3	2	1	0			0	18
Douglass	2	2	0	0			0	12
Concannon	1	1	0	0			0	6

INTS

Concannon	1	1	0	0	0	6
Denney	1	0	1	0	0	6
Hull	1	1	0	0	0	6
Youngblood	1	0	0	1	0	6
BEARS	26	14	11	1 26/26 8/21	0	210
OPPONENTS	43	17	23	3 42/42 13/27	0	339

RUSHING	No	Yds	Avg	Lg	TD
Sayers	236	1032	4.4	28	8
Douglass	51	408	8.0	39	2
Bull	44	187	4.3	16	0
Piccolo	45	148	3.3	15	2
Hull	29	81	2.8	14	- 1
Concannon	22	62	2.8	30	- 1
Montgomery	15	52	3.5	6	0
Gordon	2	28	14.0	22	0
Kurek	8	24	3.0	6	0
Carter	4	19	4.8	- 11	0
Green	- 1	17	17.0	17	0
Wallace	4	16	4.0	15	0
Denney	- 1	4	4.0	4	0
BEARS	462	2078	4.5	39	14
OPPONENTS	440	1900	4.3	80	17
RECEIVING	No	Yds	Avg	Lg	TD

OPPONENTS	150	2239	14.9	77	23
BEARS	193	1929	10.0	48	11
Lyle	- 1	11	11.0	- 11	0
Turner	- 1	19	19.0	19	0
Montgomery	2	8	4.0	6	0
Kurek	4	30	7.5	13	0
Ogden	7	100	14.3	21	0
Hull	12	63	5.3	29	0
Simmons	13	178	13.0	48	0
Bull	14	91	6.5	17	0
Sayers	17	116	6.8	25	0
Piccolo	17	143	8.4	25	1

36 414 11.5

22 203 9.2

41

29

47 553 11.8 45 5

Wallace

Gordon

Denney

PUNTING	No	Yds	Avg	Net	TB	In	Lg	В
Green	76	2964	39.0				59	0
BEARS	76	2964	39.0				59	0
OPPONENTS	59	2460	41.7				72	

Yds Avg Lg

J. Taylor	3	37	12.3	23	0
Daniels	3	37	12.3	32	0
Youngblood	3	22	7.3	22t	1
Butkus	2	13	6.5	11	0
Buffone	2	12	6.0	12	0
Lyle	1	10	10.0	10	0
Pride	1	1	1.0	1	0
McRae	1	0	0.0	0	0
BEARS	16	132	8.3	32	1
OPPONENTS	21	NA	NA	44	0

O RETURNS	NO	tus	Avy	Ly	ID	
Sayers	14	339	24.2	52	0	
.yle	11	248	22.5	32	0	
Turner	10	326	32.6	74	0	
Gordon	6	105	17.5	27	0	
Curek	4	66	16.5	20	0	
Butkus	3	28	9.3	28	0	
Seals	2	20	10.0	20	0	
Holman	- 1	0	0.0	0	0	
Cuechenberg	- 1	0	0.0	0	0	
BEARS	52	1132	21.8	74	0	
OPPONENTS	38	921	24.3	86	1	

OPPONENTS	28	NA	106	3.75	24	0	
BEARS	30	9	164	5.47	27	0	
Sayers	0	- 1	0	0.0	0	0	
Gordon	1	0	- 11	11.0	- 11	0	
Turner	8	2	32	4.0	12	0	
Piccolo	9	5	43	4.8	15	0	
Lyle	12	- 1	78	6.5	27	0	

PUNT RET. Ret FC Yds Avg Lg TD

FGs	1-19	20-29	930-39	40-4	9 50+
Percival	1/	3/	4/	0/	0/
BEARS	1/	3/	4/	0/	0/
OPPONENTS	3/	4/	3/	3/	0/
Percival: 34	,10,37	,27,35	21,25,38	3	
ODDONENTS	322	1 20 46	3 28 23	11 /18 1	3N 17

17,43,31

### DEFENSE

(IOPO)			_	• • •			Ju	•••
Buffone	68	NA	NA	NA	NA	NA	3.0	2
Taylor	41	30	11	NA	NA	NA	0.0	3
Holman	40	14	26	NA	NA	NA	0.0	(
Evey	39	3	36	NA	NA	NA	6.0	(
O'Bradovich	35	14	21	NA	NA	NA	0.0	(
McRae	25	20	5	NA	NA	NA	0.0	1

SACKS: Evey 6.0, Buffone, 3.0 TEAM 33.0, OPPONENTS 55.0

USUAL	STARTERS
Offense	Defense
WR Bob Wallace	RE Ed O'Bradovich
LT Randy Jackson	RT Willie Holman
LG George Seals	LT Frank Cornish
C Mike Pyle	LE Dick Evey
RG James Cadile	WLB Rudy Kuechenberg
RTRufus Mayes	MLB Dick Butkus
TE Austin Denney	SLB Doug Buffone
WR Dick Gordon	RCB Joe Taylor
QB Bobby Douglass	LCB Bennie McRae

eam Stats	Bears	Avg
otal Yards	3568	254.9
Rushing Yards	2078	148.4
Passing Yards	1490	106.4
Points Scored	210	15.0

Opp	Avg
3881	277.2
1900	135.7
1981	141.5
339	19.7
	3881 1900

RB ..... Gale Sayers

FB.....Ronnie Bull



Record:	6-8, .429
3rd Place,	<b>NFC Central</b>
Hood Coock	. Iim Doolou

	, coac	ii. Jiiii Booley	
09/19 V	V 24-16	at N.Y. Giants	62,936
09/27 V	V 20-16	PHILADELPHIA	53,643
10/05 L	14-28	at Detroit	58,210
10/11 L	0-24	MINNESOTA	45,405
10/18 L	7-20	SAN DIEGO	45,278
10/25 L	10-16	DETROIT	45,632
11/01 V	V 23-14	at Atlanta	58,850
11/08 L	. 16-37	SAN FRANCISCO	45,607
11/15 L	19-20	at Green Bay	56,263
11/22 V	V 31-13	BUFFALO	41,015
11/29 L	20-21	at Baltimore	60,240
12/05 L	. 13-16	at Minnesota	47,900
12/13 V	V 35-17	GREEN BAY	44,957
12/20 V	V 24-3	at New Orleans	63,518

	_	_
TOTAL FIRST DOWNS	Bears 179	0pp 234
Rushing	83	83
Passing	76	133
Penalty	20	18
3rd Down: Made/Att	NA	NA
3rd Down Pct.	NΔ	NA.
4th Down: Made/Att	NA NA	NA NA
4th Down Pct.	NA.	NA.
TOTAL NET YARDS	3265	4067
Avg. Per Game	233.2	290.5
Total Plays	808	895
Avg. Per Play	4.0	4.5
NET YARDS RUSHING	1092	1471
Avg. Per Game	78.0	105.1
Total Rushes	353	459
NET YARDS PASSING	2173	2596
Avg. Per Game	135.9	171.7
Sacked/Yards Lost	33/258	42/329
Gross Yards	2431	2925
Att./Comp.	422/210	394/233
Completion Pct.	49.8	59.1
Had Intercepted	23	17
PUNTS/AVERAGE	84/40.8	87/37.6
NET PUNTING AVG.	NA	NA
PENALTIES/YARDS	NA	NA
FUMBLES/BALL LOST	29/14	27/13
TOUCHDOWNS	28	31
Rushing	3	11
Passing	21	18
Returns	4	2

PASSING	Att	Cmp	Yds	Cmp%	Yd/Att	TD	TD%	Int	Int%	Lg	Sack/Lost	Rating
Concannon	385	194	2130	50.4	5.55	16	4.2	18	4.7	69	24/206	61.5
Douglass	30	12	218	40.0	7.27	4	13.3	3	10.0	53	7/46	65.7
Green	2	2	37	100.0	18.50	0	0.0	0	0.0	34	0/0	118.8
Bull	4	2	46	50.0	11.50	1	25.0	1	25.0	34	0/0	91.7
Nix	1	0	0	0.0	0.00	0	0.0	1	100.0	0	1/2	39.6
Lyle	0	0	0	0.0	0.00	0	0.0	0	0.0	0	1/4	-
BEARS	422	210	2431	49.8	5.76	21	5.0	23	5.5	69	33/258	61.4
OPPONENTS	394	233	2925	59.1	7.42	18	4.6	17	4.3	79	42/329	79.5

Wallace

Score by Period	1	2	3	4	Tot
BEARS	82	57	37	73	256
OPPONENTS	48	60	82	78	261

SCORING	TDs:	Ru	-Pa	-R	K-PAT	FG	s	Pts
Percival	0	0	0	0	28/28	20/34	0	88
Gordon	13	0	13	0			0	78
Seymour	4	0	4	0			0	24
Turner	4	0	0	4			0	24
Concannon	2	2	0	0			0	12
Farmer	2	0	2	0			0	12
Coady	1	0	1	0			0	6
Ogden	1	0	1	0			0	6
Shy	1	1	0	0			0	6
BEARS	28	3	21	4	28/28	20/34	0	256
OPPONENTS	31	11	18	2	27/27	16/29	0	261

No	Yds	Avg	Lg	TD
62	229	3.7	38	0
79	227	2.9	45	1
68	214	3.2	28	0
42	136	3.2	16	2
32	99	3.1	13	0
23	52	2.3	15	0
26	68	2.6	9	0
6	24	4.0	- 11	0
7	22	3.1	7	0
4	17	4.3	7	0
- 1	7	7.0	7	0
3	-3	-1.0	0	0
353	1092	3.1	45	3
459	1471	3.2	23	11
No	Yds	Avg	Lg	TD
71	1026	14.5	69	13
31	496	16.0	60	2
	62 79 68 42 32 23 26 6 7 4 1 3 353 459 No	62 229 79 227 68 214 42 136 32 99 23 52 26 66 24 7 22 4 17 1 7 3 -3 3 53 1092 459 1471  No Yds 71 026	62 229 3.7 79 227 2.9 68 214 3.2 42 136 3.2 32 99 3.1 26 68 2.6 6 24 4.0 7 22 3.1 4 17 4.3 1 17 7.3 3 -3 -1.0 353 1092 3.1 459 1471 3.2	62 229 3.7 38 79 227 2.9 45 68 214 3.2 28 42 136 3.2 16 32 99 3.1 13 23 52 2.3 15 26 68 2.6 9 6 24 4.0 11 7 22 3.1 7 4 17 4.3 7 1 7 7.0 7 3 -3 -3 -1.0 0 353 1092 3.1 45 459 1471 3.2 23  No Yds Avg Lg

Montgomery	14	75	5.4	17	0
Bull	13	60	4.6	17	0
Hull	13	44	3.4	17	0
Baynham	12	43	3.6	13	0
Shy	10	147	14.7	64	0
Hester	7	54	7.7	16	0
Seymour	6	145	24.2	53	4
Coady	6	44	7.3	14	1
Cole	3	47	15.7	34	0
Kurek	3	- 11	3.7	5	0
Turner	2	43	21.5	34	0
Ogden	- 1	6	6.0	6	- 1
Percival	- 1	19	19.0	19	0
Lyle	- 1	5	5.0	5	0
Sayers	- 1	-6	-6.0	-6	0
BEARS	210	2431	10.3	69	21
OPPONENTS	233	2925	11.1	79	18

15 160 10.7 33

ı	PUNTING	No	Yds	Avg	Net	TB	In	Lg	В
	Green	83	3395	40.9				56	0
	Lyle	- 1	29	29.0				29	0
	BEARS	84	3424	40.8				56	0
	OPPONENTS	87	3271	37.6				62	

No	Yds	Avg	Lg	TD
4	33	8.3	16	0
3	0	0.0	0	0
2	18	9.0	18	0
2	17	8.5	7	0
1	32	32.0	32	0
1	0	0.0	0	0
1	0	0.0	0	0
1	0	0.0	0	0
17	100	5.9	32	0
23	NA	NA	43	1
	4 3 2 2 1 1 1 1	4 33 3 0 2 18 2 17 1 32 1 0 1 0 1 0	4 33 8.3 3 0 0.0 2 18 9.0 2 17 8.5 1 32 32.0 1 0 0.0 1 0 0.0 1 0 0.0	4 33 8.3 16 3 0 0.0 0 2 18 9.0 18 2 17 8.5 7 1 32 32.0 32 1 0 0.0 0 1 0 0.0 0 1 0 0.0 0

KO RETURNS	No	Yds	Avg	Lg	TD
Smith	28	651	23.2	46	C
Turner	23	752	32.7	96t	4
Montgomery	4	69	17.3	21	C
Butkus	- 1	0	0.0	0	C
BEARS	56	1472	26.3	96	4
OPPONENTS	47	935	19.9	32	0

PUNT RET.	Ret	FC	Yds	Avg	Lg	TD	
Smith	33	- 1	128	3.9	15	0	
Cole	14	- 1	83	5.9	15	0	
Lyle	9	3	37	4.1	10	0	
Turner	1	0	0	0.0	0	0	
BEARS	57	5	246	4.3	15	0	
OPPONENTS	40	NA	268	6.7	76	0	

rus	1-10	20-2	330-33	40-4	3 30+
Percival	4/	5/	9/	1/	1/
BEARS	4/	5/	9/	1/	1/
OPPONENTS	2/	5/	2/	7/	0/
Percival:28,	17,36,	11,30,4	7,31,36,	37,19,	23,38,13
31,37,28,27,3	33,24,	50			
	0-00				

1-10 20-20-20 40-40-60+

OPPONENTS: 25, 20, 45, 42, 22, 43, 49, 31, 40, 17, 49, 21,23,10,32,47

### DEFENSE

0

(Top 10)	Т	S	Α	FF	FR	PD	Sa	Int
Butkus	132	48	84	NA	2	NA	0.0	3
Buffone	90	40	50	NA	0	NA	0.0	4
Caffey	82	41	41	NA	0	NA	0.0	0
Holman	79	31	48	NA	0	NA	12.0	0
Seals	54	22	32	NA	1	NA	5.0	1
Clark	44	18	26	NA	0	NA	0.0	1
Staley	42	6	36	NA	0	NA	7.0	0
McRae	37	10	27	NA	0	NA	0.0	1
Daniels	33	14	19	NA	0	NA	0.0	0
0'Bradovich	27	19	8	NA	0	NA	8.0	0
SACKS: Holman 12.0. O'Bradovich 8.0. Stalev								

7.0, Seals 5.0 TEAM 42.0, OPPONENTS 33.0

		USUAL START
	Offense	
MD	D: 1 0 1	l n

WR	Dick Gordon
LT	Randy Jackson
LG	Glen Holloway
C	Bob Hyland
RG	James Cadile
RT	Wayne Mass
TE	Rich Coady
WR	George Farmer
QB	Jack Concannon
DR	Ross Montgomer

FB...... Ronnie Bull

CIERS	
	Defense
RE	Ed O'Bradovich
RT	Bill Staley
LT	George Seals
LE	Willie Holman
WLB	Lee Roy Caffey
MLB	Dick Butkus
SLB	Doug Buffone
RCB	Joe Taylor
LCB	Bennie McRae
SS	Phil Clark
FS	Dick Daniels

Team Stats	Bears	Avg
Total Yards	3265	233.2
Rushing Yards	1092	78.0
Passing Yards	2173	155.2
Points Scored	256	18.3

	Орр	Avg
Total Yards	4067	290.5
Rushing Yards	1471	105.1
Passing Yards	2596	185.4
Points Scored	261	18.6

Score by Period 1

RUSHING

Rushing

Passing

Returns



## 1971 CHICAGO BEARS STATISTICS

Re	cord:	6-8,	.429
2rd	Place	NEC C	antral

09/19 W	17-15	PITTSBURGH	55,049
09/26 W	20-17	at Minnesota	47,900
10/03 L	3-17	at L.A. Rams	66,957
10/10 W	35-14	NEW ORLEANS	55,049
10/17 L	0-13	at San Francisco	44,133
10/24 W	28-23	at Detroit	54,418
10/31 W	23-19	DALLAS	55,049
11/07 L	14-17	GREEN BAY	55,049
11/14 W	16-15	WASHINGTON	55,049
11/21 L	3-28	DETROIT	55,049
11/29 L	3-34	at Miami	75,312
12/05 L	3-6	at Denver	51,200
12/12 L	10-31	at Green Bay	56,263
12/19 L	10-27	MINNESOTA	55,049

Bears	Орр
189	234
75	99
99	117
15	18
NA	NA
3336	4520
238.3	322.9
857	899
3.9	5.0
1434	2116
102.4	151.4
365	509
1902	2404
135.9	171.7
49/392	28/203
2294	2607
443/186	362/192
41.9	53.0
28	22
77/40.1	66/40.8
NA	NA
78/746	78/819
28/18	36/23
20	29
	189 75 99 15 NA NA NA 3336 238.3 857 3.9 1434 102.4 365 1902 135.9 49/392 2294 443/186 41.9 28 77/40.1 NA 746 28/18

PASSING	Att	Cmp	Yds	Cmp%	Yd/Att	TD	TD%	Int	Int%	Lg	Sack/Lost	Rating
Douglass	225	91	1164	40.4	5.17	5	2.2	15	6.7	64	30/235	37.0
Nix	137	51	760	37.2	5.55	6	4.4	10	7.3	41	10/91	40.4
Concannon	77	42	334	54.5	4.34	0	0.0	3	3.9	28	8/61	49.4
Shy	- 1	- 1	23	100.0	23.00	-1	100.0	0	0.0	23t	1/5	158.3
Green	2	- 1	13	50.0	6.50	0	0.0	0	0.0	13	0/0	70.8
Wallace	- 1	0	0	0.0	0.00	0	0.0	0	0.0	0	0/0	39.6
BEARS OPPONENTS	443 362		2294 2607	41.9 53.0	5.18 7.20	12 12	2.7 3.3	28 22	6.3 6.1	64 77	49/392 28/203	41.3 62.0

14

12

6

12

Jo. Moore

Harrison

Turner

BEARS

00010 05 10				_		-		
BEARS		3	4	57	25	69		185
OPPONENTS		6	3	96	60	57		276
SCORING	TDs:	Ru-	Pa	-R	K-PAT	FG	S	Pts
Percival	0	0	0	0	18/18	15/33	0	63
Farmer	5	0	5	0			0	30
Gordon	5	0	5	0			0	30
Douglass*	3	3	0	0	1/1		0	19
Shy	2	2	0	0			0	12
Wallace	2	0	2	0			0	12
Pinder	1	1	0	0			0	6
Brupbacher	1	0	0	1			0	6
Seals	1	0	0	1			0	6
Butkus**	0	0	0	0	1/1		0	1
BEARS	20	6	12	2	20/20	15/33	0	185
OPPONENTS	29	14	12	3	28/29	24/39	1	276

<sup>\*</sup>Douglass conversion on a run \*\*Butkus conversion on pass from Douglass

No Yds Avg Lg TD

Shy	116	420	3.6	21	2
Pinder	63	311	4.9	40	1
Douglass	39	284	7.0	30	3
Grabowski	51	149	2.9	9	0
Jo. Moore	29	90	3.1	12	0
Tucker	32	82	2.6	21	0
Sayers	13	38	2.9	9	0
Buffone	1	19	19.0	19	0
Harrison	5	13	2.6	12	0
Nix	9	12	1.3	14	0
Farmer	1	- 11	11.0	11	0
Concannon	5	5	1.0	2	0
Wallace	1	0	0.0	0	0
BEARS	365	1434	3.9	40	6
BEARS OPPONENTS		1434 2116	3.9 4.1	40 52	6 14
					-
					14 TD
OPPONENTS	509	2116	4.1	52	14
OPPONENTS RECEIVING	509 No	2116 Yds	4.1 Avg	52 Lg	14 TD
OPPONENTS  RECEIVING Farmer	<b>509 No</b> 46	2116 Yds 737	<b>4.1 Avg</b> 16.0	<b>52 Lg</b> 64	14 TD 5
OPPONENTS  RECEIVING Farmer Gordon	509 No 46 43	2116 Yds 737 610	<b>Avg</b> 16.0 14.2	<b>52 Lg</b> 64 45	14 TD 5 5
OPPONENTS  RECEIVING Farmer Gordon Wallace	509 No 46 43 27	2116 Yds 737 610 400	<b>Avg</b> 16.0 14.2 14.8	<b>52 Lg</b> 64 45 58	14 TD 5 5
RECEIVING Farmer Gordon Wallace Shy	509 No 46 43 27 19	2116 Yds 737 610 400 163	4.1 Avg 16.0 14.2 14.8 8.6	<b>Lg</b> 64 45 58 25	14 TD 5 5 2 0
RECEIVING Farmer Gordon Wallace Shy Grabowski	509 No 46 43 27 19 17	737 610 400 163 100	4.1 Avg 16.0 14.2 14.8 8.6 5.9	52 Lg 64 45 58 25 25	14 TD 5 5 2 0 0 0
OPPONENTS  RECEIVING Farmer Gordon Wallace Shy Grabowski Tucker	509 No 46 43 27 19 17	737 610 400 163 100 65	4.1 Avg 16.0 14.2 14.8 8.6 5.9 5.9	52 Lg 64 45 58 25 25 25	14 TD 5 5 2 0 0
OPPONENTS  RECEIVING Farmer Gordon Wallace Shy Grabowski Tucker Pinder	509 No 46 43 27 19 17 11 10	Yds 737 610 400 163 100 65 51	4.1 Avg 16.0 14.2 14.8 8.6 5.9 5.9 5.1	52 Lg 64 45 58 25 25 21 14	14 TD 5 5 2 0 0 0

22 11.0

13 13.0

13 Ω

64 12

77 12

18 9.0 12 0

186 2294 12.3

OPPONENTS 192 2607 13.6

PUNTING	No	Yds	Avg	Net	тв	In	Lg	В
Green	77:	3088	40.1				60	0
BEARS	77	3088	40.1				60	0
OPPONENTS	66	2693	40.8				60	

INTS	No	Yds	Avg	Lg	TD
Ford	5	46	9.2	24	0
Butkus	4	9	2.3	9	0
Taylor	3	69	23.0	39	0
Smith	3	48	16.0	27	0
Buffone	2	27	13.5	18	0
Brupbacher	2	34	17.0	34	0
Lyle	1	29	29.0	29	0
Gunn	1	5	5.0	5	0
Jeter	1	0	0.0	0	0
BEARS	22	267	12.1	39	0
OPPONENTS	28	465	16.6	89	- 1

KO RETURNS	No	Yds	Avg	Lg	TD
Turner	31	639	20.6	40	0
Smith	26	671	25.8	41	0
Butkus	2	15	7.5	12	0
BEARS	59	1325	22.5	41	0
ODDONENTS	32	212	25.6	1021	1

PUNI REI.	ĸet	FU	Yas	Avg	Lg	Iυ
Smith	26	4	194	7.5	43	0
Turner	9	5	63	7.0	21	0
Lyle	1	0	5	5.0	5	0
BEARS	36	9	262	7.4	43	0
OPPONENTS	31	22	172	5.5	38	0

FGs	1-19	20-29	930-39	40-4	9 50+
Percival	4/	1/	5/	5/	0/
BEARS	4/	1/	5/	5/	0/
OPPONENTS	6/	9/	6/	3/	0/
Percival: 33	,45,45	,36,44	1,38,35,1	15,42,	9,41,15
,34,12,22					

OPPONENTS: 32.29.42.14.23.9.15.28.49.29.10.22. 30,12,37,9,27,43,35,37,33,27,25,27

### DEFENSE

	(10h 10)		٥_	А	гг	гĸ	PU	ъa	1111
	Butkus	117	68	49	3	3	NA	1.0	4
	Holman	79	38	41	5	2	NA	9.0	0
	Buffone	76	67	9	2	1	NA	1.0	2
	Seals	74	59	15	0	1	NA	8.0	0
	Brupbacher	61	50	11	3	3	NA	0.0	2
	Smith	51	26	25	2	1	NA	0.0	3
	O'Bradovich	49	30	19	2	1	NA	7.0	0
	Ford	47	26	21	2	1	NA	0.0	5
	Taylor	47	13	34	0	1	NA	0.0	3
	Staley	37	20	17	0	1	NA	0.0	0
SACKS: Holman 9.0, Seals 8.0, O'Bradovici									7.
	McGee 2.0, E								

TEAM 28.0, OPPONENTS 49.0

USUA	AL STARTERS		RANKINGS					
Offense	Defense	Team Stats	Bears	Avg	Rank			
WR Dick Gordon	RE Ed O'Bradovich	Total Yards	3336	238.3				
LT Randy Jackson	RT Bill Staley	Rushing Yards	1434	102.4	23			
LG Glen Holloway	LT George Seals	Passing Yards	1902	135.9	18			
C Rich Coady	LE Willie Holman	Points Scored	185	13.2	25			
RG James Cadile	WLB Ross Brupbacher							
RT Steve Wright	MLB Dick Butkus		Орр	Avg	Rank			
TE Bob Wallace	SLB Doug Buffone	Total Yards	4520	322.9				
WR George Farmer	RCB Joe Taylor	Rushing Yards	2116	151.6	19			
QB Bobby Douglass	LCB Charlie Ford	Passing Yards	2404	171.7	20			
RB Don Shy	SSRon Smith	Points Scored	276	19.7	12			
FB Jim Grabowski	FS Jerry Moore							

Tot



# 1972 CHICAGO BEARS STATISTICS

Record:	4-9	-1,	.321
4th Place.	NFC	Cen	itral

ı					
	09/17	L	21-37	ATLANTA	55,701
ı	09/24	Т	13-13	L.A. RAMS	55,701
ı	10/01	L	24-38	DETROIT	55,701
	10/08	L	17-20	at Green Bay	56,263
	10/15	W	17-0	at Cleveland	72,339
	10/23	W	13-10	MINNESOTA	55,701
	10/29	W	27-10	at St. Louis	50,464
	11/05	L	0-14	at Detroit	54,418
	11/12	L	17-23	GREEN BAY	55,701
	11/19	L	21-34	SAN FRANCISCO	55,701
	11/26	L	3-13	CINCINNATI	55,701
	12/03	L	10-23	at Minnesota	49,784
	12/10	W	21-12	at Philadelphia	65,720
	12/17	L	21-28	at Oakland	54,711

	Bears	Opp
TOTAL FIRST DOWNS	190	224
Rushing	124	96
Passing	54	108
Penalty	12	20
3rd Down: Made/Att	62/181	76/192
3rd Down Pct.	34.3	39.6
4th Down: Made/Att	NA	NA
4th Down Pct.	NA	NA
TOTAL NET YARDS	3468	3923
Avg. Per Game	247.7	280.2
Total Plays	773	841
Avg. Per Play	4.5	4.7
NET YARDS RUSHING	2360	1751
Avg. Per Game	168.6	125.1
Total Rushes	536	476
NET YARDS PASSING	1108	2172
Avg. Per Game	79.1	155.1
Sacked/Yards Lost	32/175	23/173
Gross Yards	1283	2345
Att./Comp.	205/78	342/180
Completion Pct.	38.0	52.6
Had Intercepted	13	21
PUNTS/AVERAGE	67/41.2	62/41.2
NET PUNTING AVG.	NA	NA
PENALTIES/YARDS	74/574	69/644
FUMBLES/BALL LOST	40/22	37/14
TOUCHDOWNS	27	31
Rushing	15	- 11
Passing	9	16
Returns	3	4

						- 1						
PASSING	Att	Cmp	Yds	Cmp%	Yd/Att	TD	TD%	Int	Int%	Lg	Sack/Lost	Rating
Douglass	198	75	1246	37.9	6.29	9	4.5	12	6.1	85t	32/175	49.8
Green	2	- 1	23	50.0	11.50	0	0.0	1	50.0	23	0/0	52.1
Huarte	5	2	14	40.0	2.80	0	0.0	0	0.0	8	0/0	47.9
BEARS	205	78	1283	38.0	6.26	9	4.4	13	6.3	85t	32/175	48.1
OPPONENT	S 342	180	2345	52.6	6.86	16	4.7	21	6.1	64t	23/173	64.5

BEARS		3	5	43	54	93		225
OPPONENTS		7	6	100	53	46		275
SCORING	TDs:	Ru-	Pa	-RI	(-PAT	FG	s	Pts
Percival	0	0	0	0 2	26/26	12/24	0	62
Douglass	8	8	0	0			0	48
Thomas	4	0	3	1			0	24
Harrison	3	2	1	0			0	18
Pinder	3	3	0	0			0	18
Farmer	2	0	2	0			0	12
Parsons	1	0	1	0			0	6
Seymour	1	0	1	0			0	6
Lawson	1	1	0	0			0	6
Kosins	1	0	1	0			0	6
Smith	1	0	0	1			0	6
Shy	1	1	0	0			0	6
Brupbacher	1	0	0	1			0	6
Butkus*	0	0	0	0	1/1		0	- 1
BEARS	27	15	9	3 2	27/27	12/24	0	225
OPPONENTS	31	11	16	4 :	30/31	19/26	1	275

\*Butkus conversion on pass from Douglass

Score by Period 1 2 3 4

RUSHING	No	Yds	Avg	Lg	TD
Douglass	141	968	6.9	75t	8
Harrison	167	622	3.7	19	2
Shy	91	342	3.8	22	1
Pinder	87	300	3.4	19	3
Lawson	33	106	3.2	14	1
Butkus	- 1	28	28.0	28	0
Thomas	5	13	2.6	8	0
Kosins	3	5	1.7	3	0
Turner	3	0	0.0	- 11	0
Parsons	- 1	0	0.0	0	0
Huarte	- 1	-2	-2.0	-2	0
Seymour	- 1	-9	-9.0	-9	0
Farmer	2	-13	-6.5	-2	0
BEARS	536	2360	4.4	75t	15
OPPONENTS	476	1751	3.7	45t	11
RECEIVING	No	Yds	Avg	Lg	TD
Thomas	20	365	18.3	44	3
Farmer	14	380	27.1	85t	2
Seymour	10	165	16.5	35t	- 1

Seymour	10	165	16.5	351	- 1
Shy	10	109	10.9	28	0
Lawson	8	120	15.0	40	0
Harrison	8	30	3.8	20	1
Turner	3	71	23.7	36	0
Kosins	2	15	7.5	8	1
Pinder	- 1	13	13.0	13	0
Wallace	1	9	9.0	9	0
Parsons	1	6	6.0	6t	1
BEARS	78	1283	16.5	85t	9
OPPONENTS	180	2345	13.0	64t	16

PUNTING	No	Yds	Avg	Net	тв	In	Lg	В
Green	67	2758	41.2				58	0
BEARS	67	2758	41.2				58	0
OPPONENTS	62	2668	43.0				64	1

INTS	No	Yds	Avg	Lg	TD
Ford	7	104	14.9	43	0
Taylor	4	0	0.0	0	0
Butkus	2	19	9.5	14	0
Jeter	2	0	0.0	0	0
Lyle	2	52	26.0	35	0
Buffone	1	0	0.0	0	0
Brupbacher	- 1	11	11.0	11	0
Je. Moore	1	5	5.0	5	0
Smith	1	2	2.0	2	0
BEARS	21	193	9.2	43	0
OPPONENTS	13	104	8.0	NA	1
KO RETURNS	No	Yds	Avg	Lg	TD
Smith	30	924	30.8	94t	1
Turner	16	409	25.6	57	0
Clemons	2	53	26.5	27	0
Holloway	1	28	28.0	28	0
Butkus	1	15	15.0	15	0

Thomas*	0	82	0.0	82t	1	
BEARS	52	1528	29.4	94t	2	
OPPONENTS	42	1025	24.4	89	0	
*Thomas took	har	doff fr	om Sm	ith at S1	ri (10	129

14 14.0

3.0

14 0

PUNT RET.	Ret	FC	Yds	Avg	Lg	TD
Smith	26	3	163	6.3	29	0
Clemons	2	3	15	7.5	10	0
BEARS	28	6	178	6.4	29	0
OPPONENTS	24	26	126	5.3	32	0

ıus	1 10	LU LU	00 00	70 70	,	
Percival	6/6	3/4	2/4	1/9	0/1	
BEARS	6/6	3/4	2/4	1/9	0/1	
OPPONENTS	4/4	7/8	6/8	1/3	1/3	
Percival:()	45N,	19G,45	G)(15G	,41N)(	12G,	48
51N)(8G)(2	1G,20	G)(30	N,12G,	32G)(3	35N,4	49
		10011		01/1/6		

8N, 9N)  $(45 \, \mathrm{N}, 38 \, \mathrm{G}) (48 \, \mathrm{N}) (9 \, \mathrm{G}) (45 \, \mathrm{N}, 27 \, \mathrm{G}) () (23 \, \mathrm{N}, 46 \, \mathrm{N})$ OPPONENTS:(22G,39G,36G)(20G,45G,47N)(35G) (26G,34N,37G)()(21G,27N)(15G)()(51G,21G,21G)() (14G,39N,39G)(9G,14G,14G,30N)(33G,43N,54N)()

### DEFENSE

Pinder

Horton

(Top 10)	T	S	Α	FF	FR	PD	Sa	Int
Butkus	190	106	84	NA	4	NA	1.0	2
Buffone	158	96	62	NA	0	NA	1.0	1
Brupbacher	122	66	56	NA	1	NA	3.0	1
Osborne	82	54	28	NA	2	NA	5.0	0
Ford	64	50	14	NA	1	NA	1.0	7
Smith	58	44	14	NA	0	NA	0.0	1
McGee	72	39	33	NA	0	NA	2.0	0
Taylor	45	38	7	NA	0	NA	0.0	4
Rice	53	34	19	NA	1	NA	3.0	0
DeLong	50	28	22	NA	0	NA	3.0	0
SACKS: Osb	orne	5.0, E	Brup	bach	ier 3	3.0, [	DeLo	ng
3.0, Rice 3.0	), Gur	n 2.0	, Ho	rton	2.0,	Mc	Gee 2	2.0,

Buffone 1.0, Butkus 1.0, Line 1.0 TEAM 23.0, OPPONENTS 32.0

USUAI	. STARTERS	RANKINGS						
Offense	Defense	Team Stats	Bears	Avg	Rank			
WR Jim Seymour	RE Steve DeLong	Total Yards	3468	247.7				
LT Randy Jackson	RT Bill Line	Rushing Yards	2360	168.6	4			
LG Glen Holloway	LT Jim Osborne	Passing Yards	1108	79.1	26			
CRich Coady	LETony McGee	Points Scored	225	16.1	21			
RG Bob Newton	WLB Ross Brupbacher							
RT Bob Asher	MLB Dick Butkus		Орр	Avg	Rank			
TE Earl Thomas	SLB Doug Buffone	Total Yards	3923	280.2				
WR George Farmer	RCB Joe Taylor	Rushing Yards	1751	125.1	8			
QB Bobby Douglass	LCB Charlie Ford	Passing Yards	2172	155.1	11			
RB Cyril Pinder/Don Shy	SS Ron Smith	Points Scored	275	19.6	15			
FB Jim Harrison	FS Jerry Moore							



### Record: 3-11, .214

09/16	L	17-20	DALLAS	50,955
09/23	L	13-22	MINNESOTA	52,035
09/30	W	33-14	at Denver	51,159
10/07	L	16-21	at New Orleans	56,561
10/14	L	6-46	at Atlanta	47,342
10/21	L	10-13	NEW ENGLAND	47,643
10/28	W	35-14	HOUSTON	43,755
11/04	W	31-17	at Green Bay	53,231
11/12	L	7-19	at Kansas City	70,664
11/18	L	7-30	DETROIT	48,625
11/25	L	13-31	at Minnesota	46,430
12/02	L	0-26	L.A. RAMS	47,620
12/09	L	7-40	at Detroit	41,729
12/16	L	0-21	GREEN BAY	29,157

	Bears	Opp
TOTAL FIRST DOWNS	193	247
Rushing	97	138
Passing	77	90
Penalty	19	19
3rd Down: Made/Att	68/209	64/196
3rd Down Pct.	32.5	32.7
4th Down: Made/Att	NA	NA
4th Down Pct.	NA	NA
TOTAL NET YARDS	3129	4183
Avg. Per Game	223.5	298.8
Total Plays	848	898
Avg. Per Play	3.7	4.7
NET YARDS RUSHING	1907	2509
Avg. Per Game	136.2	179.2
Total Rushes	496	563
NET YARDS PASSING	1222	1674
Avg. Per Game	87.3	119.6
Sacked/Yards Lost	49/395	32/304
Gross Yards	1617	1978
Att./Comp.	303/136	303/156
Completion Pct.	44.9	51.5
Had Intercepted	16	14
PUNTS/AVERAGE	86/39.8	66/40.5
NET PUNTING AVG.	NA	NA
PENALTIES/YARDS	86/817	77/672
FUMBLES/BALL LOST	40/27	35/19
TOUCHDOWNS	22	37
Rushing	11	19
Passing	8	17
Returns	3	1

Score by Period	1	2	3	4	Tot
BEARS	40	50	58	47	201
OPPONENTS	50	120	75	89	334

SCORING	TDs:	Ru-	Pa	-R	K-PAT	FG	s	Pts
Roder	0	0	0	0	11/11	8/16	0	35
Douglass	5	5	0	0			0	30
Garrett	5	5	0	0			0	30
Percival	0	0	0	0	10/11	6/8	0	28
Thomas	4	0	4	0			0	24
Harrison	3	1	2	0			0	18
Hill	2	0	0	2			0	12
Butkus	1	0	0	1			0	6
Farmer	1	0	1	0			0	6
Parsons	1	0	1	0			0	6
BEARS	22	11	8	3	21/22	14/24	0	195
OPPONENTS	37	19	17	1	35/37	25/38	1	334
DIISHING	N		٧d		Ava	La		rn

RUSHING	No	Yds	Avg	Lg	TD
Garrett	175	655	3.8	35	5
Douglass	94	525	5.6	42	5
Harrison	100	370	3.7	17	- 1
Moore	58	191	3.3	25	0
Lawson	24	70	2.9	12	0
Kosins	24	65	2.7	7	0
Huff	11	22	2.0	8	0
Farmer	1	8	8.0	8	0
Sanderson	3	8	2.7	6	0
Thomas	1	5	5.0	5	0
Parsons	2	2	1.0	5	0
Hill	3	-14	-4.7	5	0
BEARS	496	1907	3.8	42	11
OPPONENTS	563	2509	4.5	53	19
RECEIVING	No	Yds	Avg	Lg	TD

OPPONENTS	156	1978	12.7	54t	17
BEARS	136	1617	11.9	63	8
Parsons	2	23	11.5	17	- 1
Moore	3	17	5.7	6	0
Kosins	4	8	2.0	10	0
Sanderson	5	23	4.6	9	0
Reynolds	7	127	18.1	30	0
Lawson	9	60	6.7	21	0
Hill	10	119	11.9	18	0
Cotton	13	186	14.3	63	0
Farmer	15	219	14.6	25	- 1
Harrison	21	200	9.5	44t	2

Thomas

Garrett

**Yds Avg** 343 14.3 24

23 292 12.7

PASSING	Att	Cmp	Yds	Cmp%	Yd/Att	TD	TD%	Int	Int%	Lg	Sack/Lost	Rating
Douglass	174	81	1057	46.6	6.07	5	2.9	7	4.0	63	27/215	59.0
Hill	1	- 1	35	100.0	35.00	0	0.0	0	0.0	35	0/0	118.8
Huff	126	54	525	42.9	4.17	3	2.4	8	6.3	29t	22/180	36.6
Garrett	1	0	0	0.0	0.00	0	0.0	0	0.0	0	0/0	39.6
Thomas	1	0	0	0.0	0.00	0	0.0	- 1	100.0	0	0/0	0.0
BEARS	303	136	1617	44.9	5.34	8	2.6	16	5.3	63	49/395	48.5
OPPONENT	S 303	156	1978	51.5	6.53	17	5.6	14	4.6	54t	32/304	71.6

PUNTING	No	Yds	Avg	Net	TB	In	Lg	В
Green	82	3321	40.5				62	C
Parsons	4	106	26.5				33	C
BEARS	86	3427	39.8				62	0
OPPONENTS	66	2671	40.5				63	0

INTS

INIO	NO	ius	Avy	Ly	ID	
Lyle	5	62	12.4	24	0	
Buffone	3	22	7.3	22	0	
Ford	2	50	25.0	41	0	
Clemons	2	30	15.0	30	0	
Butkus	1	0	0.0	0	0	
Ellis	1	12	12.0	12	0	
BEARS	14	176	12.6	41	0	
OPPONENTS	16	NA	20.9	NA	1	
KO RETURNS	No	Yds	Avg	Lg	TD	

KO RETURNS	No	Yds	Avg	Lg	TD					
Hill	27	637	23.6	95t	1					
Garrett	16	486	30.4	67	0					
Turner	8	127	15.9	84	0					
Sanderson	2	44	22.0	25	0					
Cotton	2	15	7.5	13	0					
Parsons	2	15	7.5	15	0					
Thomas*	0	12	0.0	12	0					
Holloway	1	8	8.0	8	0					
Osborne	- 1	0	0.0	0	0					
BEARS	59	1344	22.8	95t	1					
OPPONENTS	33	813	24.7	84	0					
* Thomas too	* Thomas took handoff from Hill at NO (10/7)									

PUNT RET.	Ret	FC	Yds	Avg	Lg	TD
Hill	36	6	204	5.7	72	1
Moore	- 1	0	0	0.0	0	0
BEARS	37	6	204	5.5	72	- 1
						_

FGs	1-19	20-29	30-39	40-49	50+	
Percival	4/4	0/0	2/3	0/1	0/0	
Roder	1/1	2/2	1/3	4/7	0/3	
BEARS	5/5	2/2	3/6	4/8	0/3	
OPPONENTS	6/6	6/6	8/12	5/12	0/2	

Percival:(33G)(36N,31G,12G)(12G,10G)(10G,45N) Roder:(47N)(47G,42G)(56N,17G,40G,28G)(51N) (30G)(42N,37N)(43G,24G,49B)(39N)(54N) OPPONENTS:(25G,36B,11G)(41G,48N,25G,

14G,11G,35G)(41N,34N,33N,39N)(23G,32G,33G) (32G,11G,43N)(25G)(47G,17G,43G,42G,51N)(26G, 41N)(41G,45N)(52N,30G,16G,39G,26G)(36G,37G, 48N)(32N)

### DEFENSE

(Top 10)	T	S	Α	FF	FR	PD	Sa	Int
Chambe	rs 132	101	31	NA	2	NA	9.0	0
Clemons	115	91	24	NA	1	NA	0.0	2
Buffone	102	83	19	NA	1	NA	1.0	3
Lyle	88	72	16	NA	1	NA	0.0	5
Butkus	90	64	26	NA	1	NA	0.0	1
Osborne	70	52	18	NA	1	NA	10.0	0
Rives	68	60	8	NA	1	NA	1.0	0
Taylor	67	54	13	NA	0	NA	0.0	0
McGee	61	48	13	NA	4	NA	1.0	0
Clark	54	43	11	NA	1	NA	0.0	0
CAOVO	0-1	100	O.L.			0.0	T	-

SACKS: Osborne 10.0, Chambers 9.0, Tom 5.0, Hrivnak 2.0, Buffone 1.0, Gunn 1.0, Holman 1.0, McGee 1.0, Rice 1.0, Rives 1.0 **TEAM** 32.0, **OPPONENTS** 49.0

USUA	AL STARTERS		RANKINGS					
Offense	Defense	Team Stats	Bears	Avg	Rank			
WR Earl Thomas	RE Mel Tom	Total Yards	3129	223.5				
LT Randy Jackson	RT Wally Chambers	Rushing Yards	1907	136.2	15			
LG Glen Holloway	LT Jim Osborne	Passing Yards	1222	87.3	24			
CRich Coady	LE Tony McGee	Points Scored	195	13.9	24			
RG Bob Newton	WLB Bob Pifferini							
RT Bob Asher	MLB Dick Butkus		Орр	Avg	Rank			
TE Craig Cotton	SLB Doug Buffone	Total Yards	4183	298.8				
WR George Farmer	RCB Joe Taylor	Rushing Yards	2509	179.2	25			
QB Bobby Douglass	LCB Charlie Ford	Passing Yards	1674	119.6	6			
RB Carl Garrett	SS Craig Clemons	Points Scored	334	23.9	20			
FB Jim Harrison	FS Garry Lyle							



# 1974 CHICAGO BEARS STATISTICS

Re	cord:	4-1	0, .286
	Place,	NFC	Central

ı					
	09/15	W	17-9	DETROIT	55,202
	09/22	L	21-23	N.Y. JETS	55,753
ı	09/29	L	7-11	at Minnesota	46,619
ı	10/06	W	24-10	NEW ORLEANS	55,753
ı	10/13	L	10-13	at Atlanta	58,850
ı	10/21	W	10-9	GREEN BAY	55,753
ı	10/27	L	6-16	at Buffalo	80,024
ı	11/03	L	0-17	MINNESOTA	55,753
ı	11/10	L	3-20	at Green Bay	48,273
ı	11/17		0-34	SAN FRANCISCO	55,753
ı	11/24	L	17-34	at Detroit	47,376
ı	12/01	W	16-13	N.Y. GIANTS	55,753
ı	12/08	L	21-28	at San Diego	36,997
ı	12/15	L	0-42	at Washington	54,395

	Bears	Opp
TOTAL FIRST DOWNS	203	231
Rushing	92	104
Passing	96	102
Penalty	15	25
3rd Down: Made/Att	66/218	68/203
3rd Down Pct.	30.3	33.5
4th Down: Made/Att	NA	NA
4th Down Pct.	NA	NA
TOTAL NET YARDS	3200	3818
Avg. Per Game	228.6	272.7
Total Plays	866	873
Avg. Per Play	3.7	4.4
NET YARDS RUSHING	1480	1739
Avg. Per Game	105.7	123.6
Total Rushes	434	519
NET YARDS PASSING	1720	2079
Avg. Per Game	122.9	149.1
Sacked/Yards Lost	36/359	25/171
Gross Yards	2079	2250
Att./Comp.	396/185	329/174
Completion Pct.	46.7	52.9
Had Intercepted	22	18
PUNTS/AVERAGE	91/37.7	77/38.5
NET PUNTING AVG.	88/37.0	77/32.2
PENALTIES/YARDS	88/679	74/601
FUMBLES/BALL LOST	35/15	28/14
TOUCHDOWNS	18	33
Rushing	10	17
Passing	8	12
Returns	0	4

PASSING	Att	Cmp	Yds	Cmp%	Yd/Att	TD	TD%	Int	Int%	Lg	Sack/Lost	Rating
Huff	283	142	1663	50.2	5.88	6	2.1	17	6.0	73t	24/260	40.9
Douglass	100	41	387	41.0	3.87	2	2.0	4	4.0	40	9/69	42.4
Barnes	9	2	29	22.2	3.22	0	0.0	- 1	11.1	24	3/30	0.9
Parsons	1	0	0	0.0	0.0	0	0.0	0	0.0	0	0/0	39.6
Hill	- 1	0	0	0.0	0.0	0	0.0	0	0.0	0	0/0	39.6
Hodgins	- 1	0	0	0.0	0.0	0	0.0	0	0.0	0	0/0	39.6
Rather	1	0	0	0.0	0.0	0	0.0	0	0.0	0	0/0	39.6
BEARS	396	185	2079	46.7	5.25	8	2.0	22	5.6	73	36/359	46.5
OPPONENTS	329	174	2250	52.9	6.84	12	3.6	18	5.5	69	25/171	64.0

Defense .... G. Hrivnak / M. Tom

RT..... Wally Chambers

...... Jim Osborne

WLB...... Jimmy Gunn MLB...... D. Rives / W. Bryant SLB...... Doug Buffone

RCB...... Joe Taylor LCB...... Allan Ellis

SS...... Craig Clemons

... Dave Gallagher

**USUAL STARTERS** 

LT ...

I.F.

Offense

WR..... Charles Wade LT ..... Lionel Antoine

.... Rich Coady

LG..... Ernie Janet

RG ..... Bob Newton

RT..... Bob Asher TE..... Fred Pagac WR..... Bo Rather

QB ..... Gary Huff RB ...... Ken Grandberry

Score by Period	1	2	3	4	OT	Tot
BEARS	40	27	34	51	0	152
OPPONENTS	44	102	49	84	0	279
SCORING TOOL	D D	a - D I	/_DA	T E0		Dtc

SCORING	TDs:	Ru-	Pa	-R	K-PAT	FG	S	Pts
Roder	0	0	0	0	17/18	9/13	0	44
Rather	3	0	3	0			0	18
Grandberry	2	2	0	0			0	12
Huff	2	2	0	0			0	12
Garrett	2	1	1	0			0	12
Harrison	1	1	0	0			0	6
Douglass	1	1	0	0			0	6
Kosins	1	1	0	0			0	6
Williams	1	1	0	0			0	6
C. Taylor	1	1	0	0			0	6
Hill	1	0	1	0			0	6
Parsons	1	0	1	0			0	6
Wade	1	0	1	0			0	6
Wheeler	1	0	1	0			0	6
BEARS	18	10	8	0	17/18	9/13	0	152
OPPONENTS	33	17	12	4	29/33	16/23	2	279

RUSHING	No	Yds	Avg	Lg	TD
Grandberry	144	475	3.3	31	2
Garrett	96	346	3.6	19	1
Douglass	36	229	6.4	17	1
Williams	74	218	2.9	12	1
Harrison	36	94	2.6	16	1
Huff	23	37	1.6	- 11	2
Kosins	8	30	3.8	12	1
Barnes	1	19	19.0	19	0
C. Taylor	9	18	2.0	9	1
Gagnon	1	15	15.0	15	0
Rather	2	10	5.0	14	0
Hodgins	1	3	3.0	3	0
Rives	1	2	2.0	2	0
Pagac	1	-1	-1.0	-1	0
Wade	1	-15	-15.0	-15	0
BEARS	434	1480	3.4	31	10
OPPONENTS	519	1739	3.4	66	17
RECEIVING	No	Yds	Avg	Lg	TD
Wade	39	683	17.5	73t	1

BEARS OPPONENTS	185 174	2079 2250	11.2 12.9	73t 69	8
Kosins	1	3	3.0	3	0
Parsons	2	9	4.5	5	- 1
C. Taylor	3	23	7.6	8	0
Gagnon	4	20	5.0	16	0
Harrison	5	38	7.6	14	0
Farmer	5	45	9.0	17	0
Wheeler	5	59	11.8	19	- 1
Pagac	6	79	13.2	24	0
Hill	7	109	15.6	28	- 1
Kelly	8	100	12.5	24	0
Garrett	16	132	8.3	20	- 1
Williams	25	167	6.7	13	0
Rather	29	400	13.8	59	3
Grandberry	30	212	7.1	40	0
wauc	00	000	17.0	701	

	RANKINGS		
Team Stats	Bears	Avg	Rank
Total Yards	3200	228.6	
Rushing Yards	1480	105.7	23
Passing Yards	1720	122.9	23
Points Scored	152	10.9	25

	Орр	Avg	Rank
Total Yards	3818	272.7	
Rushing Yards	1739	123.6	18
Passing Yards	2079	149.1	19
Points Scored	279	19.9	17

PUNTING	No	Yds	Avg	Net	ТВ	In	Lg	ı
Parsons	903	3408	37.8				59	
Barnes	- 1	27	27.0				27	(
BEARS	913	3435	37.7				59	
OPPONENTS	77	2961	38.5				61	(
INTS	No	o Y	ds	Avg	Lq		TD	
	Parsons Barnes BEARS OPPONENTS	Parsons 90 3 Barnes 1 BEARS 91 3 OPPONENTS 77	Parsons 90 3408 Barnes 1 27 BEARS 91 3435 OPPONENTS 77 2961	Parsons 90 3408 37.8 Barnes 1 27 27.0 BEARS 91 3435 37.7 OPPONENTS 77 2961 38.5	Parsons 90 3408 37.8 Barnes 1 27 27.0 BEARS 91 3435 37.7 OPPONENTS 77 2961 38.5	Parsons 90 3408 37.8 Barnes 1 27 27.0 BEARS 91 3435 37.7 OPPONENTS 77 2961 38.5	Parsons 90 3408 37.8 Barnes 1 27 27.0 BEARS 91 3435 37.7 OPPONENTS 77 2961 38.5	Parsons         90 3408 37.8         59           Barnes         1 27 27.0         27           BEARS         91 3435 37.7         59           OPPONENTS         77 2961 38.5         61

INIS	NO	tus	Avy	Ly	ID
Clemons	4	84	21.0	37	0
Lyle	3	57	19.0	36	0
Ellis	3	32	10.7	19	0
Montgomery	2	56	28.0	33	0
Knox	2	26	13.0	21	0
Bryant	2	11	5.5	11	0
J. Taylor	- 1	27	27.0	27	0
Buffone	- 1	0	0.0	0	0
BEARS	18	293	16.3	37	0
OPPONENTS	22	225	10.2	44	1

OPPONENTS	35	700	20.0	33	0
BEARS	57	1256	22.0	69	0
Kinney	1	0	0.0	0	0
Gallagher	1	16	16.0	16	0
Van Valkenbu	urg 1	20	20.0	20	0
Gagnon	2	32	16.0	16	0
Pagac	3	53	17.6	21	0
Grandberry	22	568	25.8	60	0
C. Taylor	27	567	21.0	38	0

KO RETURNS No Yds Avg Lg TD

PUNT RET.	Ret	FC	Yds	Avg	Lg	TD
Hill	33	NA	183	5.5	15	0
Knox	5	NA	35	7.0	12	0
Van Valkenb	urg4	NA	22	5.5	14	0
Hodgins	2	NA	8	4.0	8	0
BEARS	44	NA	248	5.6	15	0
OPPONENTS	58	NA	633	10.9	95t	1

rus	1-19	20-29	30-39	40-43	9 50+
Roder	0/0	4/5	3/5	2/3	0/0
BEARS	0/0	4/5	3/5	2/3	0/0
OPPONENTS	0/1	5/6	9/11	2/3	0/2
Roder:(29G)(	46N)(	)(30G)(	37G)(23	G)(420	3,28G)(
(446 20N 36	N)(331	N)(386)	(246)()(	n	

OPPONENTS:(53N)(19B,39G)(32G,31N)(23N, 21G) (35G,31G)(34G,33G,36G)(47G,55N,36N,25G, 36G) (23G)(45G,24G)(42B)(22G,32G)()()()

### DEFENSE

(Top 10)	T	S	Α	FF	FR	PD	Sa	Int
Buffone	132	98	34	NA	NA	NA	0.0	1
Clemons	120	88	32	NA	NA	NA	0.0	4
Gunn	117	80	37	NA	NA	NA	1.0	0
Chambers	113	79	34	NA	NA	NA	6.0	0
Bryant	110	69	41	NA	NA	NA	3.0	2
Lyle	107	79	28	NA	NA	NA	0.0	3
Ellis	96	80	16	NA	NA	NA	0.0	3
Osborne	91	67	24	NA	NA	NA	3.0	0
J. Taylor	68	51	17	NA	NA	NA	0.0	1
Rives	65	37	28	NA	NA	NA	1.0	0
SACKS: Chambers 6.0, Tom 4.0, Osborne 3.0,								
Bryant 3.0, Harris 2.0, Hrivnak 2.0, Gunn 1.0,								
Hultz 1.0, Knox 1.0, Rives 1.0, Gallagher 1.0								
TEAM 25.0,	OPPO	NENT	<b>S</b> 36	.0				

Returns



# 1975 CHICAGO BEARS STATISTICS

Record: 4-10, .286 T-3rd Place, NFC Central Head Coach: Jack Pardee

09/21 L 09/28 W 10/05 L 10/12 L 10/19 L 10/27 L 11/02 L	27-14	BALTIMORE PHILADELPHIA at Minnesota at Detroit at Pittsburgh MINNESOTA MIAMI GREEN BAY	54,152 54,392 48,446 74,032 47,579 57,455 57,455
	3-34	at Pittsburgh	,
10/27 L	9-13	MINNESOTA	57,455
11/02 L	13-46	MIAMI	57,455
11/09 W	27-14	GREEN BAY	57,455
11/16 L	3-31	at San Francisco	47,484
11/23 L	10-38	at L.A. Rams	64,979
11/30 L	7-28	at Green Bay	56,267
12/07 W	25-21	DETROIT	53,234
12/14 L	20-34	ST. LOUIS	53,169
12/21 W	42-17	at New Orleans	51,142

	Bears	Орр
TOTAL FIRST DOWNS	190	282
Rushing	74	118
Passing	99	143
Penalty	17	21
3rd Down: Made/Att	53/198	87/222
3rd Down Pct.	26.8	39.2
4th Down: Made/Att	NA	NA
4th Down Pct.	NA	NA
TOTAL NET YARDS	3492	4576
Avg. Per Game	249.4	326.9
Total Plays	829	981
Avg. Per Play	4.2	4.7
NET YARDS RUSHING	1653	2070
Avg. Per Game	118.1	147.9
Total Rushes	441	547
NET YARDS PASSING	1839	2506
Avg. Per Game	131.4	179.0
Sacked/Yards Lost	32/330	35/319
Gross Yards	2169	2825
Att./Comp.	356/191	399/208
Completion Pct.	53.7	52.1
Had Intercepted	23	13
PUNTS/AVERAGE	94/39.0	86/41.4
NET PUNTING AVG.	NA	NA
PENALTIES/YARDS	100/881	78/723
FUMBLES/BALL LOST	35/17	29/14
TOUCHDOWNS	22	48
Rushing	11	25
Passing	9	22

Score by Period	1	2	3	4	OT	Tot
BEARS	37	45	49	60	0	191
OPPONENTS	65	137	72	105	0	379

SCORING	TDs:	Ru-	Pa	-R	K-PAT	FG	S	Pts
B. Thomas	0	0	0	0	18/22	13/22	0	57
Payton	7	7	0	0			0	42
Latta	3	0	3	0			0	18
Grim	2	0	2	0			0	12
Rather	2	0	2	0			0	12
Edwards	1	0	1	0			0	6
Parsons	1	0	1	0			0	6
Douglass	1	-1	0	0			0	6
Adamle	1	1	0	0			0	6
Harper	1	1	0	0			0	6
Avellini	1	-1	0	0			0	6
Clemons	1	0	0	1			0	6
Livers	1	0	0	1			0	6
Hartenstine	0	0	0	0			1	2
BEARS	22	11	9	2	18/22	13/22	1	191

OPPONENTS 48 25 22 1 47/48 14/18 1 379

RUSHING	No	Yds	Avg	Lg	TD
Payton	196	679	3.5	54	7
Harper	100	453	4.5	32	- 1
Adamle	94	353	3.8	21	- 1
Edwards	27	73	2.7	16	0
Douglass	5	34	6.8	18	- 1
Musso	6	33	5.5	16	0
Rather	4	24	6.0	18	0
Huff	5	7	1.4	10	0
Avellini	4	-3	-0.8	1	- 1
BEARS	441	1653	3.7	54	11
OPPONENTS	547	2070	3.8	43	25
RECEIVING	No	Yds	Avg	Lg	TD
RECEIVING Rather	<b>No</b>	<b>Yds</b> 685	<b>Avg</b> 17.6	<b>Lg</b> 54	<b>TD</b>
	_				
Rather	39	685	17.6	54	2
Rather Payton	39 33	685 213	17.6 6.5	54 40	2
Rather Payton Grim	39 33 28	685 213 374	17.6 6.5 13.4	54 40 57	2 0 2
Rather Payton Grim Harper	39 33 28 27	685 213 374 191	17.6 6.5 13.4 7.1	54 40 57 27	2 0 2 0
Rather Payton Grim Harper Latta	39 33 28 27 16	685 213 374 191 202	17.6 6.5 13.4 7.1 12.6	54 40 57 27 34	2 0 2 0 3
Rather Payton Grim Harper Latta Adamle	39 33 28 27 16 15	685 213 374 191 202 111	17.6 6.5 13.4 7.1 12.6 7.4	54 40 57 27 34 25	2 0 2 0 3
Rather Payton Grim Harper Latta Adamle Parsons	39 33 28 27 16 15	685 213 374 191 202 111 184	17.6 6.5 13.4 7.1 12.6 7.4 14.2	54 40 57 27 34 25 28	2 0 2 0 3 0
Rather Payton Grim Harper Latta Adamle Parsons Edwards	39 33 28 27 16 15 13	685 213 374 191 202 111 184 86	17.6 6.5 13.4 7.1 12.6 7.4 14.2 7.8	54 40 57 27 34 25 28	2 0 2 0 3 0 1
Rather Payton Grim Harper Latta Adamle Parsons Edwards Schubert	39 33 28 27 16 15 13 11	685 213 374 191 202 111 184 86 68	17.6 6.5 13.4 7.1 12.6 7.4 14.2 7.8 13.6	54 40 57 27 34 25 28 14	2 0 2 0 3 0 1

191 2169 11.4

OPPONENTS 208 2825 13.6

57 9

79 22

PUNTING	No	Yds	Avg	Net	TB	In	Lg	В
Parsons	93	3625	39.0				60	0
Payton	- 1	39.0	39.0				39	0
BEARS	94	3664	39.0				60	0
OPPONENTS	86	3560	41.4				62	0

INTS	No	Yds	Avg	Lg	TD
Clemons	2	109	54.5	76t	1
Plank	2	50	25.0	29	0
Livers	2	40	20.0	20t	1
Ellis	2	4	2.0	4	0
Babinecz	1	15	15.0	15	0
Buffone	1	12	12.0	12	0
Gunn	1	5	5.0	5	0
Gersbach	1	4	4.0	4	0
Ely	1	2	2.0	2	0
BEARS	13	241	18.5	76t	2
OPPONENTS	23	235	10.2	38	0
KO RETURNS	No	Yds	Avg	Lg	TD

OPPONENTS	43	893	20.8	88	0	
BEARS	75	1644	21.9	70	0	
Rather	1	6	6.0	6	0	
Vactor	1	25	25.0	25	0	
Adamle	1	27	27.0	27	0	
Harper	4	67	16.8	18	0	
Knox	5	67	13.4	21	0	
Schubert	9	146	16.2	25	0	
Douthitt	13	333	25.6	64	0	
Payton	14	444	31.7	70	0	
LIVEIS	~/	323	10.0	34	U	

PUNT RET.	Ret	FC	Yds	Avg	Lg	TD
Livers	42	0	456	10.9	39	0
Schubert	6	- 1	33	5.5	16	0
Plank	3	- 1	23	7.7	12	0
Knox	1	0	0	0.0	0	0
Vactor	0	- 1	0	0.0	-	0
BEARS	52	3	512	9.8	39	0
OPPONENTS	49	20	303	6.2	34	0

FGs	1-19	20-29	30-39	40-49	50+
B. Thomas	0/0	3/7	5/6	4/7	1/2
BEARS	0/0	3/7	5/6	4/7	1/2
OPPONENTS	2/2	3/3	4/6	4/4	1/3
B. Thomas: ()	(44G,	24G,260	i)(46G)(	)(32G,4	43N)
(43B)(20B,27	G,31G	(34G,25	5N,48G)	(27B,33	3G)
(EEC)/\/200	4QN 41	G 27P\/	E1M1//2E	M)	

(55G)()(36G,49N,41G,27B)(51N)(35N) **OPPONENTS:**()(44G,43G)()(35N)(37G,18G)(52G,46G) (39G,32G,35G)()23G,51N)(27G)()(33N)(40G,29G) (50N,19G)

### DEFENSE

(Top 10)	T	S	Α	FF	FR	PD	Sa	Int
Plank	123	74	49	1	0	8	1.0	2
Bryant	112	74	38	0	3	5	0.0	0
Chambers	108	80	28	1	0	4	14.0	0
Buffone	99	65	34	5	1	7	0.0	1
Clemons	98	72	26	1	3	16	0.0	2
Ely	91	54	37	0	1	4	0.0	1
Stillwell	67	42	25	0	0	0	6.0	0
Hartenstine	61	36	25	1	2	3	5.0	0
Ellis	51	36	15	0	0	15	0.0	2
Osborne	48	34	14	3	0	0	7.0	0
SACKS: Char	mbers	14.0,	Osb	orne	7.0,	Still	well	6.0,

Hartenstine 5.0, Harris 1.0, Plank 1.0, Team 1.0 TEAM 35.0, OPPONENTS 32.0

PASSING	Att	Cmp	Yds	Cmp%	Yd/Att	TD	TD%	Int	Int%	Lg	Sack/Lost	Rating
Avellini	126	67	942	53.2	7.48	6	4.8	11	8.7	57	13/144	57.4
Huff	205	114	1083	55.6	5.28	3	1.5	9	4.4	49	16/168	57.1
Douglass	20	8	87	40.0	4.35	0	0.0	2	10.0	34	2/13	14.0
Adamle	2	2	57	100.0	28.50	0	0.0	0	0.0	44	1/5	119.0
Grim	1	0	0	0.0	0.00	0	0.0	0	0.0	0	0/0	39.6
Parsons	1	0	0	0.0	0.00	0	0.0	0	0.0	0	0/0	39.6
Payton	1	0	0	0.0	0.00	0	0.0	- 1	100.0	0	0/0	0.0
BEARS	356	191	2169	53.7	4.74	9	2.5	23	6.5	57	32/330	47.9
OPPONENT	S 399	208	2825	52.1	5.92	22	5.5	13	3.3	79	35/319	74.8

RCB...... V. Livers/N. Wilson

LCB..... Allan Ellis

SS..... Doug Plank

FS..... Craig Clemons

BEARS

USUAL STARTERS							
Offense	Defense						
WRBob Grim	RE Richard Harris						
LTLionel Antoine	RT Wally Chambers						
LGNoah Jackson	LTRoger Stillwell						
CDan Peiffer	LE Mike Hartenstine						
RGMark Nordquist	WLB Waymond Bryant						
RTJeff Sevy	MLB Larry Ely						
TEBob Parsons	SLB Doug Buffone						

	KANKINUS		
Team Stats	Bears	Avg	Rank
Total Yards	3492	249.4	
Rushing Yards	1653	118.1	22
Passing Yards	1839	131.4	23
Points Scored	191	13.6	24

DANKINGS

Total Yards	<b>Opp</b> 4576		Rank
Rushing Yards	2070	147.9	17
Passing Yards	2506	179.0	22
Points Scored	379	27.1	25

WR.....Bo Rather

QB ......Gary Huff

FB.....Roland Harper

RB ......W. Payton/M. Adamle



Payton

# Record: 7-7, .500

2nd Place, NFC Central

09/12	W	10-3	DETROIT	57,359
09/19	W	19-12	at San Francisco	46,699
09/26	L	0-10	ATLANTA	56,969
10/03	W	33-7	WASHINGTON	57,359
10/10	L	19-20	at Minnesota	48,446
10/17	L	12-20	at L.A. Rams	76,651
10/24	L	21-31	at Dallas	64,902
10/31	W	14-13	MINNESOTA	57,359
11/07	L	27-28	OAKLAND	57,359
11/14	W	24-13	GREEN BAY	57,359
11/21	L	10-14	at Detroit	80,638
11/28	W	16-10	at Green Bay	56,267
12/05	W	34-7	at Seattle	64,735
12/12	L	14-28	DENVER	57,359

	Bears	Орр
TOTAL FIRST DOWNS	201	249
Rushing	115	103
Passing	67	128
Penalty	19	18
3rd Down: Made/Att	70/212	80/222
3rd Down Pct.	33.0	36.0
4th Down: Made/Att	L NA	NA
4th Down Pct.	NA	NA
TOTAL NET YARDS	3843	4201
Avg. Per Game	274.5	300.1
Total Plays	880	971
Avg. Per Play	4.4	4.3
NET YARDS RUSHING	2363	1984
Avg. Per Game	168.8	141.7
Total Rushes	578	522
NET YARDS PASSING	1480	2217
Avg. Per Game	105.7	158.4
Sacked/Yards Lost	24/225	49/395
Gross Yards	1705	2612
Att./Comp.	278/123	401/200
Completion Pct.	44.2	49.9
Had Intercepted	15	24
PUNTS/AVERAGE	100/37.3	85/36.3
NET PUNTING AVG.	100/31.7	85/31.0
PENALTIES/YARDS	114/984	87/699
FUMBLES/BALL LOST	24/13	37/23
TOUCHDOWNS	31	25
Rushing	20	10
Passing	9	15
Returns	2	0

PASSING	Att	Cmp	Yds	Cmp%	Yd/Att	TD	TD%	Int	Int%	Lg	Sack/Lost	Rating
Avellini	271	118	1580	43.5	5.83	8	3.0	15	5.5	63	24/225	49.7
Carter	5	3	77	60.0	15.40	1	20.0	0	0.0	55t	0/0	145.0
Parsons	2	2	48	100.0	24.00	0	0.0	0	0.0	25	0/0	119.0
BEARS	278	123	1705	44.2	6.13	9	3.2	15	5.4	63	24/225	52.6
OPPONENTS	401	200	2612	49.9	6.51	15	3.7	24	6.0	75	49/395	58.1

Score by Period	1	2	3	4	OT	Tot
BEARS	69	47	99	38	0	253
OPPONENTS	23	80	34	79	0	216

SCORING	TDs:	Ru-	Pa	-R	K-PAT	FG	S	Pts
Payton	13	13	0	0			0	78
B. Thomas	0	0	0	0	27/31	12/25	0	63
Scott	6	0	6	0			0	36
Musso	4	4	0	0			1	26
Harper	3	2	1	0			0	18
Adamle	1	0	1	0			1	8
Avellini	1	1	0	0			0	6
Hartenstine	1	0	0	1			0	6
Burks	1	0	1	0			0	6
Ellis	1	0	0	1			0	6
BEARS	31	20	9	2	27/31	12/25	2	253
OPPONENTS	25	10	15	0	13/25	25/25	0	216
RUSHING	N	0	Υd	s	Avg	Lg	1	TD

BEARS	578	2363	4.1	60	20
Baschnagel	- 1	-12	-12.0	-12	0
Latta	2	-8	-4.0	-3	0
Scott	2	-4	-2.0	3	0
Carter	1	0	0.0	0	0
Parsons	1	2	2.0	2	0
Rather	1	4	4.0	4	0
Schreiber	4	15	3.8	- 11	0
Avellini	18	58	3.2	15	- 1
Adamle	33	93	2.8	12	0
Musso	57	200	3.5	- 11	4
Harper	147	625	4.3	28	2

3.8 31 10

Avg Lg

311 1390 4.5 60 13

**OPPONENTS 522 1984** 

OPPONENTS	200	2612	13.1	75	15
BEARS	123	1705	13.9	63	9
Parsons	1	9	9.0	9	0
Schreiber	1	16	16.0	16	0
Burks	1	55	55.0	55t	1
Shanklin	2	32	16.0	35	0
Musso	4	26	6.5	9	0
Adamle	4	28	7.0	12	1
Schubert	4	74	18.5	25	0
Rather	5	33	6.6	7	0
Baschnagel	13	226	17.4	58	0
Payton	15	149	9.9	34	0
Latta	18	254	14.1	58	0
Scott	26	512	19.7	63	6
Harper	29	291	10.0	39	- 1

PUNTING	No	Yds	Avg	Net	ТВ	In	Lg	В
Parsons	99	3726	37.6	32.2	8	20	62	ī
BEARS	100	3726	37.3	32.2	8	20	62	1
ODDONENTO	0.5	0005		01.0		17		_

INTS	No	Yds	Ava	Lg	TD
Brupbacher	7	49	7.0	25	0
Ellis	6	47	7.8	22	1
Plank	4	31	7.8	15	0
Livers	3	34	11.3	18	0
Bryant	2	6	3.0	3	0
Clemons	1	28	28.0	28	0
Chambers	1	8	8.0	8	0
Hartenstine	0	12	12.0	12	1
BEARS	24	215	9.0	28	2
OPPONENTS	15	213	14.2	67	0

KU KETUKNS	NO	tus	Avy	Ly	עו
Baschnagel	29	754	26.0	48	0
Adamle	- 11	179	16.3	30	0
Harper	6	119	19.8	30	0
Livers	1	14	14.0	14	0
Musso	2	18	9.0	17	0
Schubert	1	3	3.0	3	0
Payton	1	0	0.0	0	0
BEARS	51	1087	21.3	48	0
OPPONENTS	54	969	17.9	38	0

PUNT RET.	Ret	FC	Yds	Avg	Lg	TD
Livers	28	0	205	7.3	51	0
Schubert	- 11	5	60	5.5	14	0
Baschnagel	2	- 1	2	1.0	3	0
Adamle	- 1	0	2	2.0	2	0
Knox	- 1	0	0	0.0	0	0
BEARS	43	6	269	6.3	51	0

OPPONENTS 44 20 346 7.9 45

FGs	1-19	20-29	30-39	40-49	50+
B. Thomas	0/0	3/3	4/6	5/11	0/5
BEARS	0/0	3/3	4/6	5/11	0/5
OPPONENTS	1/1	7/8	2/8	3/7	0/1

B. Thomas:(51N,27G)(45N,35G)(45N)(47G,34G, 39G,35G)(52N)(50N,42G,48N,42N)()(40N)(33N, 31N)(46G)(52N,46G)(42G,25G,22G)(45N,51N)() OPPONENTS:(27G.31N)(21G)(38N.38N.49N. 38N.45G) ()(29G,39G)(44G,52N,37G)(22G)(24G, 24G)(43N) (37N,19G,27G)(48N)(45G,40N,31N)() (27N)

### DEFENSE

(Top 10)	T	S	Α	FF	FR	PD	Sa	Int
Rives	165	112	53	3	2	5	3.0	0
Clemons	130	94	36	2	1	6	0.0	1
Plank	130	90	40	4	4	12	0.0	4
Bryant	115	80	35	2	2	7	3.0	2
Chambers	102	80	22	3	0	1	8.0	1
Hartenstine	86	56	30	1	3	5	3.0	0
Osborne	79	59	20	2	0	2	15.0	0
Rydalch	70	53	17	1	1	0	7.0	0
Brupbacher	65	45	20	1	3	10	1.5	7
Ellis	64	58	6	1	0	11	0.0	6
SACKS: Osb	orne 1	5.0, 0	ham	bers	8.0,	Ryc	lalch	7.0

Stillwell 5.5, Bryant 3.0, Hartenstine 3.0, Rives 3.0, Meyers 2.5, Brupbacher 1.5, Berry 0.5 TEAM 49.0, OPPONENTS 24.0

USUAL	STARTERS		RANKINGS		
Offense	Defense	Team Stats	Bears	Avg	Rank
WR Brian Baschnagel	RERoger Stillwell	Total Yards	3843	274.5	
LT Lionel Antoine	RT Wally Chambers	Rushing Yards	2362	168.8	6
LG Noah Jackson	LT Jim Osborne	Passing Yards	1480	105.7	28
C Dan Neal	LE Mike Hartenstine	Points Scored	253	18.1	17
RG Revie Sorey/Jeff Sevy	WLB Waymond Bryant				
RT Jeff Sevy/Dennis Lick	MLB Don Rives		Орр	Avg	Rank
TE Greg Latta	SLB Ross Brupbacher	Total Yards	4201	300.1	
WR James Scott	RCB Virgil Livers	Rushing Yards	1984	141.7	13
QB Bob Avellini	LCB Allan Ellis	Passing Yards	2217	158.4	22
RB Walter Payton	SS Doug Plank	Points Scored	216	15.4	8
FB Roland Harper	FS Craig Clemons				



Record: 9-5, .643	3
2nd Place, NFC Centra	
Head Coach, Jack Bards	

09/18 W	30-20	DETROIT	57,359
09/25 L	13-16	at St. Louis	51,392
10/02 L	24-42	NEW ORLEANS	57,359
10/10 W	24-23	L.A. RAMS	57,359
10/16 L	16-22 o	t at Minnesota	48,446
10/23 L	10-16	ATLANTA	57,359
10/30 W	26-0	at Green Bay	56,267
11/06 L	0-47	at Houston	51,177
11/13 W	28-27	KANSAS CITY	57,359
11/20 W	10-7	MINNESOTA	57,359
11/24 W	31-14	at Detroit	75,185
12/04 W	10-0	at Tampa Bay	50,284
12/11 W	21-10	GREEN BAY	57,539
12/18 W	12-9 0	t at N.Y. Giants	76,626
PLAYOF	s		
12/26 L	7-37	at Dallas	64.758

	Bears	Opp
TOTAL FIRST DOWNS	247	241
Rushing	141	124
Passing	94	106
Penalty	12	11
3rd Down: Made/Att	NA	NA
3rd Down Pct.	NA	NA
4th Down: Made/Att	NA	NA
4th Down Pct.	NA	NA
TOTAL NET YARDS	4655	4285
Avg. Per Game	332.5	306.1
Total Plays	930	947
Avg. Per Play	5.0	4.5
NET YARDS RUSHING	2811	2158
Avg. Per Game	200.8	154.1
Total Rushes	599	544
NET YARDS PASSING	1844	2127
Avg. Per Game	131.7	151.9
Sacked/Yards Lost	26/226	27/207
Gross Yards	2070	2334
Att./Comp.	305/161	377/182
Completion Pct.	52.8	48.3
Had Intercepted	18	18
PUNTS/AVERAGE	82/39.4	93/39.1
NET PUNTING AVG.	82/35.1	93/31.7
PENALTIES/YARDS	97/852	83/671
FUMBLES/BALL LOST	36/17	27/13
TOUCHDOWNS	31	27
Rushing	18	14
Passing	11	7
Returns	2	6

Score by Period	1	2	3	4	OT	Tot
BEARS	50	56	37	109	3	255
OPPONENTS	60	73	37	77	6	253

SCORING	TDs:	Ru-	Pa	-R	K-PAT	FG	s	Pts
Payton	16	14	2	0	0/0	0/0	0	96
B. Thomas	0	0	0	0	27/30	14/27	0	69
Latta	4	0	4	0			0	24
Scott	3	0	3	0			0	18
Musso	2	2	0	0			0	12
Rather	2	0	2	0			0	12
Schubert	1	0	0	1			0	6
Baschnagel	-1	0	0	1			0	6
Avellini	1	1	0	0			0	6
Earl	1	1	0	0			0	6
BEARS	31	18	11	2	27/30	14/27	0	255
OPPONENTS	27	14	7	6	26/26	21/29	0	253

Koomina	110	ius	~*9	Ly	
Payton	339	1852	5.5	73	14
Harper	120	457	3.8	19	0
Earl	56	233	4.2	34	1
Musso	37	132	3.6	13	2
Avellini	37	109	2.9	21	1
Best	6	20	3.3	6	0
Scott	1	10	10.0	10	0
Baschnagel	1	0	0.0	0	0
Evans	1	0	0.0	0	0
Rather	1	-2	-2.0	-2	0
BEARS	599	2811	4.7	73	18
OPPONENTS	544	2158	4.0	61	14

OPPONENTS	182	2334	12.8	85	7
BEARS	161	2070	12.9	75t	11
Rivera	- 1	7	7.0	7	0
Musso	3	13	4.3	21	0
Baschnagel	4	50	12.5	25	0
Earl	6	32	5.3	10	0
Schubert	8	119	14.9	32	0
Rather	17	294	17.3	42	2
Harper	19	142	7.5	34	0
Latta	26	335	12.9	37t	4
Payton	27	269	10.0	75t	2

Yds Avg

50 809 16.2

TD

72t

RECEIVING

Scott

PUNTING	No	Yds	Avg	Net	TB	In	Lg	Į
Parsons	80	3232	40.4	35.1	7	17	58	
BEARS	82	3232	39.4	35.1	7	17	58	į
OPPONENTS	93	3636	39.1	31.7	11	22	69	(

INTS	No	Yds	Avg	Lg	TD
Ellis	6	23	3.8	11	0
Fencik	4	33	8.3	23	0
Plank	4	32	8.0	20	0
Livers	2	29	14.5	29	0
Buffone	1	12	12.0	12	0
Hicks	1	9	9.0	9	0
BEARS	18	138	7.7	29	0
OPPONENTS	18	171	9.5	57	1

KO RETURNS	No	Yds	Avg	Lg	TD
Baschnagel	23	557	24.2	84t	1
Evans	13	253	19.5	30	0
Best	6	127	21.2	29	0
Musso	5	100	20.0	33	0
Walterscheid	3	59	19.7	22	0
Harper	3	44	14.7	22	0
Payton	2	95	47.5	68	0
Earl	2	38	19.0	25	0
BEARS	57	1275	22.3	84t	1
OPPONENTS	52	1010	19.4	85t	- 1

PUNT RET.	Ret	FC	Yds	Avg	Lg	TD
Schubert	31	10	291	9.4	70t	1
Walterscheid	6	1	59	9.8	14	0
Livers	6	1	46	7.7	21	0
Baschnagel	3	2	54	18.0	42	0
Plank	- 1	0	21	21.0	21	0
BEARS	47	14	471	10.0	70t	1
ODDONENTS	42	15	216	5.1	37	n

B. Thomas	0/0	6/9	6/10	2/6	0/2
BEARS	0/0	6/9	6/10	2/6	0/2
OPPONENTS	2/2	8/9	8/10	3/7	0/1
B. Thomas: 3	9N,35	G,23G,2	9G,21G,	33G,47	N,38G,
41N,40G,47G,	20G,4	4N,39N,	29N,370	3,56N,3	31N,
39G,29N,53N	,32G,4	4N,32G	,23N,36	N,28G	

1-19 20-29 30-39 40-49 50+

DE: 2:102								
(Top 10)	T	S	Α	FF	FR	PD	Sa	Int
Fencik	133	93	40	1	0	7	0.0	4
Rives	89	61	28	0	0	1	0.0	0
Bryant	85	63	22	1	2	2	1.5	0
Rydalch	77	54	23	1	1	1	9.5	0
Plank	71	43	28	0	0	4	1.0	4
Buffone	67	48	19	0	0	5	1.0	1
Livers	56	45	11	0	1	16	0.0	2
Hartenstine	55	34	21	1	3	4	1.0	0
Ellis	51	47	4	0	0	13	0.0	6
Osborne	49	32	17	0	0	0	4.0	0
SACKS: Ryd	alch 9	.5, Ne	wso	me s	5.0, 0	sbo	rne 4	1.0,

Sevy 2.0, Bryant 1.5, Buffone 1.0, Hartenstine 1.0, Meyers 1.0, Muckensturm 1.0, Plank 1.0

**TEAM 27.0, OPPONENTS 26.0** 

PASSING	Att	Cmp	Yds	Cmp%	Yd/Att	TD	TD%	Int	Int%	Lg	Sack/Lost	Rating
Avellini	293	154	2004	52.6	6.84	11	3.8	18	6.1	75t	23/200	61.7
Parsons	4	4	61	100.0	15.25	0	0.0	0	0.0	32	0/0	119.0
Phipps	5	3	5	60.0	1.00	0	0.0	0	0.0	10	3/26	64.6
Harper	2	0	0	0.0	0.00	0	0.0	0	0.0	0	0/0	39.0
Baschnagel	- 1	0	0	0.0	0.00	0	0.0	0	0.0	0	0/0	39.0
BEARS	305	161	2070	52.8	6.79	11	3.6	18	5.9	75	26/226	61.8
OPPONENTS	377	182	2334	48.3	6.19	7	1.9	18	4.8	85	27/207	54.5

USI	JAL STARTERS			
Offense	Defense	Team Stats	Bears	Avg
WR Bo Rather	RE Billy Newsome	Total Yards	4655	332.5
LT Ted Albrecht	RTRon Rydalch	Rushing Yards	2811	200.8
LG Noah Jackson	LT Jim Osborne	Passing Yards	1844	131.7
C Dan Peiffer	LE Mike Hartenstine	Points Scored	255	18.2
RG Revie Sorey	WLB Waymond Bryant			
RT Dennis Lick	MLB Tom Hicks		Орр	Avg
TE Greg Latta	SLB Doug Buffone	Total Yards	4285	306.1
WR James Scott	RCB Virgil Livers	Rushing Yards	2158	154.1
QB Bob Avellini	LCB Allan Ellis	Passing Yards	2127	151.9
RB Walter Payton	SS Gary Fencik	Points Scored	253	18.1
FBRoland Harper	FS Doug Plank			



Record: 7-9, .438
T-3rd Place, NFC Central
Head Coach: Neill Armstrong

09/03 W	17-10	ST. LOUIS	52,791
09/10 W	16-13	at San Francisco	49,502
09/17 W	19-0	at Detroit	65,982
09/25 L	20-24	MINNESOTA	53,561
10/01 L	19-25 ot	OAKLAND	52,848
10/08 L	14-24	at Green Bay	55,352
10/16 L	7-16	at Denver	75,008
10/22 L	19-33	at Tampa Bay	68,146
10/29 L	17-21	DETROIT	53,378
11/05 L	29-31	SEATTLE	50,697
11/12 L	14-17	at Minnesota	43,286
11/19 W	13-7	ATLANTA	46,022
11/26 W	14-3	TAMPA BAY	42,373
12/04 L	7-40	at San Diego	48,492
12/10 W	14-0	GREEN BAY	34,306
12/16 W	14-10	at Washington	49,774

12/10 W 14 10 at W	asimigton	40,77-
	Bears	Орр
TOTAL FIRST DOWNS	262	282
Rushing	136	128
Passing	99	134
Penalty	27	20
3rd Down: Made/Att	89/248	75/240
3rd Down Pct.	35.9	31.3
4th Down: Made/Att	NA	NA
4th Down Pct.	NA	NA
TOTAL NET YARDS	4459	4680
Avg. Per Game	278.7	292.5
Total Plays	1020	1044
Avg. Per Play	4.4	4.5
NET YARDS RUSHING	2526	2174
Avg. Per Game	157.9	135.9
Total Rushes	634	568
NET YARDS PASSING	1933	2506
Avg. Per Game	120.8	156.6
Sacked/Yards Lost	34/288	40/351
Gross Yards	2221	2857
Att./Comp.	352/186	436/239
Completion Pct.	52.8	54.8
Had Intercepted	28	17
PUNTS/AVERAGE	96/37.0	97/35.4
NET PUNTING AVG.	96/32.2	97/30.4
PENALTIES/YARDS	101/958	101/800
FUMBLES/BALL LOST	22/8	32/16
TOUCHDOWNS	29	33
Rushing	19	15
Passing	7	16
Returns	3	2

Score by Period	1	2	3	4	OT	Tot
BEARS	30	55	93	75	0	253
OPPONENTS	71	69	47	81	6	274

SCORING	TDs:	Ru-	Pa	-R	K-PAT	FG	s	Pts
B. Thomas	0	0	0	0	26/29	17/22	0	77
Payton	11	-11	0	0			0	66
Harper	8	6	2	0			0	48
Scott	5	0	5	0			0	30
Avellini	2	2	0	0			0	12
Spivey	1	0	0	1			0	6
Livers	1	0	0	1			0	6
Schubert	1	0	0	1			0	6
Hart	0	0	0	0			1	2
BEARS	29	19	7	3	26/29	17/22	1	253
OPPONENTS	33	15	16	2	28/NA	16/NA	0	274

RUSHING	No	Yds	Avg	Lg	TD
Payton	333	1395	4.2	76	11
Harper	240	992	4.1	31	6
Avellini	34	54	1.6	10	2
Phipps	13	34	2.6	10	0
Evans	6	23	3.8	13	0
Earl	3	17	5.7	9	0
Best	2	- 11	5.5	6	0
Morris	- 1	0	0.0	0	0
Parsons	- 1	0	0.0	0	0
Baschnagel	- 1	0	0.0	0	0
BEARS	634	2526	4.0	76	19
OPPONENTS	564	2174	3.9	67	15
RECEIVING	No	Yds	Avg	Lg	TD
RECEIVING Payton	<b>No</b>	<b>Yds</b> 480	<b>Avg</b> 9.6	<b>Lg</b>	<b>TD</b>
Payton	50	480	9.6	61	0
Payton Harper	50 43	480 340	9.6 7.9	61 33	0
Payton Harper Scott	50 43 42	480 340 759	9.6 7.9 18.1	61 33 59	0 2 5
Payton Harper Scott Richards	50 43 42 27	480 340 759 379	9.6 7.9 18.1 14.0	61 33 59 52	0 2 5 0
Payton Harper Scott Richards Latta	50 43 42 27 15	480 340 759 379 159	9.6 7.9 18.1 14.0 10.6	61 33 59 52 21	0 2 5 0
Payton Harper Scott Richards Latta Schubert	50 43 42 27 15 4	480 340 759 379 159 51	9.6 7.9 18.1 14.0 10.6 12.8	61 33 59 52 21 19	0 2 5 0 0
Payton Harper Scott Richards Latta Schubert Baschnagel	50 43 42 27 15 4 2	480 340 759 379 159 51 29	9.6 7.9 18.1 14.0 10.6 12.8 14.5	61 33 59 52 21 19	0 2 5 0 0
Payton Harper Scott Richards Latta Schubert Baschnagel Rather	50 43 42 27 15 4 2	480 340 759 379 159 51 29	9.6 7.9 18.1 14.0 10.6 12.8 14.5 15.0	61 33 59 52 21 19 22	0 2 5 0 0 0
Payton Harper Scott Richards Latta Schubert Baschnagel Rather Cobb	50 43 42 27 15 4 2 1	480 340 759 379 159 51 29 15	9.6 7.9 18.1 14.0 10.6 12.8 14.5 15.0 7.0	61 33 59 52 21 19 22 15	0 2 5 0 0 0 0

OPPONENTS 239 2857 12.0

55 16

PUNTING	No	Yds	Avg	Net	тв	In	Lg	В
Parsons	96	3549	37.0	32.2	8	18	54	0
BEARS	96	3549	37.0	32.2	8	18	54	0
ODDONENTO	07	0407	05.4	00.4	10	0.	01	_

INTS	No	Yds	Avg	Lg	TD
Fencik	4	77	19.3	59	0
Livers	3	86	28.7	60	1
Buffone	3	22	7.3	16	0
Schmidt	2	23	11.5	23	0
Rives	2	8	4.0	8	0
Plank	1	0	0.0	0	0
Gaines	1	0	0.0	0	0
Walterscheid	1	0	0.0	0	0
BEARS	17	216	12.7	60	- 1
OPPONENTS	28	312	11.1	63	- 1

No	Yds	Avg	Lg	TD
20	455	22.8	36	0
11	335	30.5	81	0
10	240	24.0	37	0
5	110	22.0	24	0
4	80	20.0	27	0
3	48	16.0	20	0
3	36	12.0	20	0
2	34	17.0	23	0
2	14	7.0	8	0
-1	6	6.0	6	0
61	1358	22.3	81	0
52	1146	22.0	43	0
	20 11 10 5 4 3 2 2 1	20 455 11 335 10 240 5 110 4 80 3 48 3 36 2 34 2 14 1 6 61 1358	20 455 22.8 11 335 30.5 10 240 24.0 5 110 22.0 4 80 20.0 3 48 16.0 3 36 12.0 2 34 17.0 2 14 7.0 1 6 6.0 61 1358 22.3	20 455 22.8 36 11 335 30.5 81 10 240 24.0 37 5 110 22.0 24 4 80 20.0 27 3 48 16.0 20 2 34 17.0 23 2 14 7.0 8 1 6.0 6 61 1358 22.3 81

E	PUNT RET.	Ret	FC	Yds	Avg	Lg	TD
9	Schubert	27	21	229	8.5	73t	1
L	ivers	10	0	31	3.1	13	0
١	Walterscheid	3	0	24	8.0	11	0
E	Baschnagel	1	- 1	2	2.0	2	0
E	BEARS	41	22	286	7.0	73t	1
(	OPPONENTS	45	23	295	6.6	21	0

FGs	1-19	20-29	30-39	40-49	9 50+
B. Thomas	0/0	7/7	9/11	1/4	0/0
BEARS	0/0	7/7	9/11	1/4	0/0
OPPONENTS	0/0	4/4	6/8	6/7	0/0
P Thomas.	200.2	20 440	206 20	G 27G	226

25G, 24G,44N,21G,27G,23G,33G,36G,39G,39B, 45N,32G,37G,41N,39B

DEFENSE

PASSING	Att	Cmp	Yds	Cmp%	Yd/Att	TD	TD%	Int	Int%	Lg	Sack/Lost	Rating
Avellini	264	141	1718	53.4	6.51	5	1.9	16	6.1	61	26/208	54.6
Phipps	83	44	465	53.0	5.60	2	2.4	10	12.0	35	6/55	38.0
Evans	3	1	38	33.3	12.67	0	0.0	1	33.3	38	2/25	42.1
Parsons	1	0	0	0.0	0.00	0	0.0	0	0.0	0	0/0	39.6
Harper	1	0	0	0.0	0.00	0	0.0	0	0.0	0	0/0	39.6
BEARS	352	186	2221	52.8	6.31	7	2.0	28	8.0	61	34/288	45.7
OPPONEN	rs 436	239	2857	54.8	6.55	16	3.7	17	3.9	58	40/351	71.1

(IOP IU)	- 1	S	Α	FF	FR	PU	Sa	Int
Fencik	130	95	35	2	2	10	0.0	4
Campbell	110	82	28	3	2	6	3.0	0
Plank	70	52	18	5	3	4	0.0	1
Hartenstine	70	44	26	2	3	2	6.0	0
Hicks	67	51	16	0	1	3	0.0	0
Rives	67	44	23	1	1	2	0.0	2
Buffone	65	45	20	0	0	2	2.0	3
Livers	61	55	6	1	1	9	0.0	3
Schmidt	51	44	7	1	1	9	0.0	2

Osborne 50 37 13 1 0 2 4.0 0 Page 50 35 15 2 0 3 11.5 0 SACKS: Page 11.5, Hart 7.5, Hartenstine 6.0, Osborne 4.0, Campbell 3.0, Buffone 2.0, Meyers 2.0, Rydalch 2.0, Herron 1.0, Shearer 1.0

**TEAM** 40.0, **OPPONENTS** 34.0

USUA	L STARTERS			
Offense	Defense	Team Stats	Bears	Avg
WR James Scott	RE Mike Hartenstine	Total Yards	4459	278.7
LTTed Albrecht	RT Alan Page	Rushing Yards	2526	157.9
LG Noah Jackson	LT Jim Osborne	Passing Yards	1933	120.8
C Dan Neal	LE Tommy Hart	Points Scored	253	15.8
RG Revie Sorey	WLB Gary Campbell			
RT Dennis Lick	MLB T. Hicks/D. Rives		Орр	Avg
TE Greg Latta	SLB Doug Buffone	Total Yards	4680	292.5
WR Golden Richards	RCB Virgil Livers	Rushing Yards	2174	135.9
QB Bob Avellini	LCB Terry Schmidt	Passing Yards	2506	156.6
RB Walter Payton	SS Gary Fencik	Points Scored	274	17.1
FBRoland Harper	FS Doug Plank			

PASSING

Phipps

Evans

Avellini

Payton

BEARS

Parsons

Baschnagel

Att Cmp

63 32 508 50.8

255 134 1535

51 27 310

Ω 0 0.0 0.00

373 195 2429

OPPONENTS 458 222 2908

54 100.0 54.00



### 1979 CHICAGO BEARS STATISTICS

Decemb	10.0	005
Record:	IU-6,	.625

09/02 W	6-3	GREEN BAY	56,515
09/09 W	26-7	MINNESOTA	53,231
09/16 L	20-24	at Dallas	64,056
09/23 L	16-31	at Miami	66,011
09/30 L	13-17	TAMPA BAY	55,258
10/07 W	7-0	at Buffalo	73,383
10/14 L	7-27	NEW ENGLAND	54,128
10/21 L	27-30	at Minnesota	41,164
10/28 W	28-27	at San Francisco	42,773
11/04 W	35-7	DETROIT	50,108
11/11 W	27-23	L.A. RAMS	51,483
11/18 W	23-13	N.Y. JETS	52,635
11/22 L	0-20	at Detroit	66,219
12/02 W	14-0	at Tampa Bay	69,508
12/09 W	15-14	at Green Bay	54,207
12/16 W	42-6	ST. LOUIS	42,810
PLAYOFF	S		
12/23 L	17-27	at Philadelphia	69,397

	Bears	000
TOTAL FIRST DOWNS	262	272
Rushing	140	100
Passing	98	148
Penalty	24	24
3rd Down: Made/Att	93/253	87/242
3rd Down Pct.	36.8	36.0
4th Down: Made/Att	NA	NA
4th Down Pct.	NA	NA
TOTAL NET YARDS	4637	4506
Avg. Per Game	289.8	281.6
Total Plays	1028	1024
Avg. Per Play	4.5	4.4
NET YARDS RUSHING	2486	1978
Avg. Per Game	155.4	123.6
Total Rushes	627	519
NET YARDS PASSING	2151	2528
Avg. Per Game	134.4	158.0
Sacked/Yards Lost	31/278	47/380
Gross Yards	2429	2908
Att./Comp.	373/195	458/222
Completion Pct.	52.3	48.5
Had Intercepted	16	29
PUNTS/AVERAGE	93/37.5	90/37.8
NET PUNTING AVG.	93/31.8	90/31.6
PENALTIES/YARDS	100/816	104/864
FUMBLES/BALL LOST	21/13	25/14
TOUCHDOWNS	37	31
Rushing	17	9
Passing	16	21
Returns	4	1

Score by Period 1 BEARS 59 84 65 98 0 306 OPPONENTS 48 72 50 79 0 249

SCORING	TDs:	Ru-	·Pa·	- R	K-PAT	FG	S	Pts
Payton	16	14	2	0			0	96
B. Thomas	0	0	0	0	34/37	16/27	0	82
Williams	6	1	5	0			0	36
Watts	4	0	3	1			0	24
Scott	3	0	3	0			0	18
Baschnagel	2	0	2	0			0	12
Richards	-1	0	1	0			0	6
Evans	-1	1	0	0			0	6
McClendon	1	1	0	0			0	6
Schubert	-1	0	0	1			0	6
Schmidt	-1	0	0	1			0	6
Hicks	1	0	0	1			0	6
Team	0	0	0	0			1	2
BEARS	37	17	16	4	34/37	16/27	1	306
OPPONENTS	31	9	21	1	28/31	12/20	0	249

RUSHING	No	Yds	Avg	Lg	TD
Payton	369	1610	4.4	43	14
Williams	127	401	3.2	16	1
McClendon	37	160	4.3	33	1
Earl	35	132	3.8	12	0
Evans	12	72	6.0	17	1
Phipps	27	51	1.9	12	0
Deloplaine	7	18	2.6	6	0
Buffone	- 1	14	14.0	14	0
Perrin	5	14	2.8	5	0
Skibinski	3	10	3.3	4	0
Avellini	3	10	3.3	5	0
Watts	- 1	-6	-6.0	-6	0
BEARS	627	2486	4.0	43	17
OPPONENTS	519	1978	3.8	61	9

Williams	42	354	8.4	54	- 5
					_
Payton	31	313	10.1	65t	2
Baschnagel	30	452	15.1	54	2
Watts	24	421	17.5	68t	3
Scott	21	382	18.2	64	3
Latta	15	131	8.7	25	0
Earl	8	56	7.0	19	0
Cobb	6	91	15.1	33	0
McClendon	6	27	4.5	13	0
Richards	5	107	21.4	52	- 1
Schubert	2	29	14.5	15	0
Deloplaine	2	13	6.5	15	0

27 27.0

4 4.0

22 22.0

195 2429 12.5

27

22 Ω

68t 16

47/380

1 0

0

RECEIVING No Yds Avg Lg TD

	01101		,	2000	10.1		
TD	TD%	Int	Int%	Lg	Sack/Lost	Rating	
9	3.5	8	3.1	68	17/154	69.7	
4	6.3	5	7.9	65	8/75	66.1	
2	3.9	3	5.9	54	6/49	59.9	
1	100.0	0	0.0	54	0/0	158.3	
0	0.0	0	0.0	22	0/0	89.6	
0	0.0	0	0.0	0	0/0	39.6	
16	43	16	43	68	31/278	69.2	

UDDUNENTS 555 5608 13.1

Perrin

Buffone

BEARS

Skibinski

PUNTING No Yds Avg Net TB In Lg B 92 3486 37.9 31.8 6 26 Parsons 54 1 BEARS 93 3 4 8 6 3 7 . 5 3 1 . 8 6 2 6 5 4 1 OPPONENTS 90 3406 37.8 31.6 12 9 64 1

No Vdc Ava

La

6 6 3	44 31	7.3 5.2	20t 17	1
-		5.2	17	Ω
3	0.5			
	85	28.3	66t	1
3	67	22.3	22	0
3	33	11.0	22	0
2	41	20.5	30	0
2	11	5.5	11	0
1	38	38.0	38	0
1	32	32.0	32	0
1	15	15.0	15	0
1	5	5.0	5	0
29	402	13.9	66t	2
16	240	15.0	78	0
	3 2 2 1 1 1 29	3 67 3 33 2 41 2 11 1 38 1 32 1 15 1 5 29 402	3 67 22.3 3 33 11.0 2 41 20.5 2 11 5.5 1 38 38.0 1 32 32.0 1 15 15.0 1 5 5.0 29 402 13.9	3 67 22.3 22 3 33 11.0 22 2 41 20.5 30 2 11 5.5 11 1 38 38.0 38 1 32 32.0 32 1 15 15.0 15 1 5 5.0 5 28 402 13.9 66t

KO RETURNS	No	Yds	Avg	Lg	TD
Walterscheid	19	427	22.5	44	0
Watts	14	289	20.6	83t	1
Baschnagel	12	260	21.7	32	0
Schubert	2	45	22.5	27	0
Perrin	- 1	13	13.0	13	0
McClendon	- 1	12	12.0	12	0
Latta	- 1	8	8.0	8	0
Herron	- 1	0	0.0	0	0
BEARS	51	1054	20.7	83t	1
OPPONENTS	59	1252	21.2	56	0

PUNT RET. Ret FC Yds Avg Lg Schubert 25 10 238 9.5 77t Walterscheid 14 5 96 6.9 14 Ω Baschnagel 0 3 0 00 Λ BEARS 39 18 334 8.6 77t 1 OPPONENTS 54 12 404 7.5 77

1-19 20-2930-39 40-4950+ FGs B. Thomas 1/1 4/7 9/11 2/7 0/1 4/7 9/11 REARS 1/1 2/7 0/1 OPPONENTS 1/1 7/7 2/5 2/6 0/1 B. Thomas: (44N,25G,19G)(47N,34G)()(30G,32G, 36G)(34G,42G)(29N,44N)()(23G,23G)()(51N,27N) (38G,35G)(24G)(31N)()(34G,33G,33N,28N,44G)

### (47N,46N) DEFENSE

(Top 10)	Т	S	Α	FF	FR	PD	Sa	Int
Muckenstur	m111	69	42	1	2	1	3.0	1
Plank	108	72	36	4	1	7	0.0	3
Fencik	103	73	30	0	1	9	0.0	6
Campbell	92	63	29	1	1	2	4.0	1
Page	74	49	25	0	1	1	10.0	0
Hicks	74	48	26	1	2	2	0.0	3
Hampton	70	48	22	1	2	3	4.5	0
Osborne	66	54	12	0	2	1	10.5	0
Hartenstine	60	40	20	1	1	1	8.0	0
Walterschei	d57	44	13	2	1	3	4.0	1
SACKS: Ost	orne	10.5,	Page	e 10.	0, H	arte	nstir	ıe

8.0. Hampton 4.5. Campbell 4.0. Walterscheid 4.0. Muckensturm 3.0. Gaines 1.0. Herron 1.0 TEAM 47.0. OPPONENTS 31.0

USUAL	STARTERS
-------	----------

Yds Cmp% Yd/Att

52.5

52.9

50.0 11.00

52.3 6.51

48.5 6.35 21 4.6 29 6.3 55

Offense	Defense					
WR J. Scott/R. Watts	RE Mike Hartenstine					
LT Ted Albrecht	RT Alan Page					
LG Noah Jackson	LT Jim Osborne					
C Dan Neal	LE Dan Hampton					
RG Revie Sorey	WLB Gary Campbell					
RT Dennis Lick	MLB Tom Hicks					
TE Mike Cobb	SLB Jerry Muckensturm					
WR Brian Baschnagel	RCB Virgil Livers					
QB Mike Phipps	LCB Terry Schmidt					
RB Walter Payton	SS Gary Fencik					
FB Dave Williams	FS Doug Plank					

Team Stats	Bears	Avg
Total Yards	4637	289.8
Rushing Yards	2486	155.4
Passing Yards	2151	134.4
Points Scored	306	19.1

58.1

	Орр	Avg
Total Yards	4506	281.6
Rushing Yards	1978	123.6
Passing Yards	2528	158.0
Points Scored	249	15.6

#### **ALL-TIME RESULTS**



# 1980 CHICAGO BEARS STATISTICS

Record: 7-9, .438
3rd Place, NFC Central
Hond Conch. Natll Associations

09/07	L	6-12	ot	at Green Bay	54,381
09/14	W	22-3		NEW ORLEANS	63,523
09/21	L	14-34		MINNESOTA	59,983
09/28	L	3-38		at Pittsburgh	53,987
10/06	W	23-0		TAMPA BAY	61,350
10/12	L	7-13		at Minnesota	46,751
10/19	W	24-7		DETROIT	58,508
10/26	L	14-17		at Philadelphia	68,752
11/03	L	21-27		at Cleveland	83,224
11/09	W	35-21		WASHINGTON	57,159
11/16	L	6-10		HOUSTON	59,390
11/23	L	17-28		at Atlanta	49,164
11/27	W	23-17	ot	at Detroit	75,397
12/07	W	61-7		GREEN BAY	57,176
12/14	L	14-17	ot	CINCINNATI	48,808
12/20	W	14-13		at Tampa Bay	55,298

	Bears	Opp
TOTAL FIRST DOWNS	286	285
Rushing	139	111
Passing	121	149
Penalty	26	25
3rd Down: Made/Att	105/248	98/236
3rd Down Pct.	42.3	41.5
4th Down: Made/Att	. NA	NA
4th Down Pct.	NA	NA
TOTAL NET YARDS	4835	4907
Avg. Per Game	302.2	306.7
Total Plays	1016	1003
Avg. Per Play	4.8	4.9
NET YARDS RUSHING	2440	2015
Avg. Per Game	152.5	125.9
Total Rushes	579	506
NET YARDS PASSING	2395	2892
Avg. Per Game	149.7	180.8
Sacked/Yards Lost	33/274	46/379
Gross Yards	2669	3271
Att./Comp.	404/209	451/238
Completion Pct.	51.7	52.8
Had Intercepted	25	17
PUNTS/AVERAGE	79/40.6	82/39.0
NET PUNTING AVG.	79/32.8	82/34.6
PENALTIES/YARDS	100/842	129/1109
FUMBLES/BALL LOST	23/14	32/14
TOUCHDOWNS	38	32
Rushing	22	10
Passing	13	20
Returns	3	2

PASSING	Att	Стр	Yds	Cmp%	Yd/Att	TD	TD%	Int	Int%	Lg	Sack/Lost	Rating
Evans	278	148	2039	53.2	7.33	11	4.0	16	5.8	89	26/205	66.1
Phipps	122	61	630	50.0	5.16	2	1.6	9	7.4	56	7/69	39.8
Payton	3	0	0	0.0	0.00	0	0.0	0	0.0	0	0/0	39.6
Parsons	1	0	0	0.0	0.00	0	0.0	0	0.0	0	0/0	39.6
BEARS	404	209	2669	51.7	6.61	13	3.2	25	6.2	89	33/274	57.6
OPPONENT	S 451	238	3271	52.8	7.25	20	4.4	17	3.8	76	46/379	75.1

Score by Period	1	2	3	4	OT	Tot
BEARS	51	77	77	93	6	304
OPPONENTS	57	79	51	68	9	264

SCORING	TDs:	Ru-	Pa	-R	K-PAT	FG	S	Pts
B. Thomas	0	0	0	0	35/37	13/18	0	74
Evans	8	8	0	0			0	48
Payton	7	6	1	0			0	42
Harper	5	5	0	0			0	30
Scott	3	0	3	0			0	18
Earl	3	0	3	0			0	18
Phipps	2	2	0	0			0	12
Fisher	2	0	2	0			0	12
Watts	2	0	2	0			0	12
Baschnagel	2	0	2	0			0	12
Page	1	0	0	1			1	8
Williams	1	0	0	1			0	6
Walterschei	d 1	0	0	1			0	6
McClendon	1	1	0	0			0	6
BEARS	38	22	13	3	35/37	13/18	1	304
OPPONENTS	32	10	20	2	30/30	14/27	0	264

RUSHING	No	Yds	Avg	Lg	TD
Payton	317	1460	4.6	69	6
Harper	113	404	3.6	13	5
Evans	60	306	5.1	58	8
McClendon	10	88	8.8	48	- 1
Williams	26	57	2.2	14	0
Skibinski	13	54	4.2	8	0
Suhey	22	45	2.0	10	0
Phipps	15	38	2.5	9	2
Parsons	2	4	2.0	4	0
Watts	- 1	-16	-16.0	-16	0
BEARS	579	2440	4.2	69	22
OPPONENTS	506	2015	4.0	56	10
RECEIVING	No	Yds	Avg	Lg	TD
Payton	<b>No</b> 46	<b>Yds</b> 367	8.0	<b>Lg</b> 54	1
Payton	46	367	8.0	54	1
Payton Scott	46 36	367 696	8.0 19.3	54 64	1
Payton Scott Baschnagel	46 36 28	367 696 396	8.0 19.3 14.1	54 64 37	1 3 2
Payton Scott Baschnagel Watts	46 36 28 22	367 696 396 444	8.0 19.3 14.1 20.2	54 64 37 89	1 3 2 2
Payton Scott Baschnagel Watts Williams	46 36 28 22 22	367 696 396 444 132	8.0 19.3 14.1 20.2 6.0	54 64 37 89 18	1 3 2 2 0
Payton Scott Baschnagel Watts Williams Earl	46 36 28 22 22 18 12 7	367 696 396 444 132 223	8.0 19.3 14.1 20.2 6.0 12.4	54 64 37 89 18 28	1 3 2 2 0 3
Payton Scott Baschnagel Watts Williams Earl Fisher	46 36 28 22 22 18 12	367 696 396 444 132 223 203	8.0 19.3 14.1 20.2 6.0 12.4 16.9	54 64 37 89 18 28 56	1 3 2 2 0 3 2
Payton Scott Baschnagel Watts Williams Earl Fisher Suhey	46 36 28 22 22 18 12 7	367 696 396 444 132 223 203 60	8.0 19.3 14.1 20.2 6.0 12.4 16.9 8.6	54 64 37 89 18 28 56 21	1 3 2 2 0 3 2
Payton Scott Baschnagel Watts Williams Earl Fisher Suhey Harper	46 36 28 22 22 18 12 7	367 696 396 444 132 223 203 60 31	8.0 19.3 14.1 20.2 6.0 12.4 16.9 8.6 4.4	54 64 37 89 18 28 56 21	1 3 2 2 0 3 2 0
Payton Scott Baschnagel Watts Williams Earl Fisher Suhey Harper Skibinski	46 36 28 22 22 18 12 7 7	367 696 396 444 132 223 203 60 31 18	8.0 19.3 14.1 20.2 6.0 12.4 16.9 8.6 4.4 3.6	54 64 37 89 18 28 56 21 16 8	1 3 2 2 0 3 2 0 0

OPPONENTS 238 3271 13.7

PUNTING	No	Yds	Avg	Net	TB	In	Lg	В
Parsons	79	3207	40.6	32.8	10	16	61	0
BEARS	79	3207	40.6	32.8	10	16	61	0
OPPONENTS	82	3197	39.0	34.6	4	16	65	0

Walterscheid	4		84	2	1.0	36	- 1	
Campbell	3		36	13	2.0	15	0	
Wilson	2		4		2.0	4	0	
Muckensturm	2		2		1.0	2	0	
Plank	- 1		20	2	0.0	20	0	
Hicks	- 1		8		8.0	8	0	
Fencik	- 1		8		B.0	8	0	
Schmidt	- 1		0	-	0.0	0	0	
Page	- 1		0	-	0.0	0	0	
Ellis	- 1		0	-	0.0	0	0	
BEARS	17	1	62		9.5	36	1	
OPPONENTS	25	- 1	61	- (	6.4	41	1	
KO RETURNS	No	Υ	ds	A	vg	Lg	TD	
Williams	27	6	66	2	4.7	95t	1	
Suhey	19	4	09	2	1.4	31	0	
Fisher	3		32	1	0.7	15	0	
Watts	- 1		12	13	2.0	12	0	
Walterscheid	- 1		12	13	2.0	12	0	
McClendon	- 1		11	1	1.0	11	0	
Earl	- 1		11	1	1.0	- 11	0	
Herron	- 1		5		5.0	5	0	
Haines	- 1		0	-	0.0	0	0	
Ulmer	- 1		-2	-7	2.0	-2	0	
BEARS	56	11	53	2	0.6	95t	1	
OPPONENTS	58	12	51	2	1.6	54	0	
PUNT RET.	Ret	FC	Yd		Avg	Lg	TD	
Walterscheid		11	23	_	7.2	25	0	
Lusby	4	1		9 4	3.5	14	0	
		n			10.0		n	

Lusby	-		1-7	0.0	1-7	0
Watts	2	0	20	10.0	11	0
Suhey	- 1	0	4	4.0	4	0
Plank	1	0	0	0.0	0	0
BEARS	41	12	277	6.8	25	0
OPPONENTS	46	7	415	9.0	56	0
FGs	1-19	20	-29 30	0-39	40-49	50+
B. Thomas	1/1	5,	/5 4	1/8	3/4	0/0

OPPONENTS 1/2 7/8 3/8 3/8 0/1 B. Thomas:(42G,34G)(37G,34G,38N)()(28G)(30G, 32N,44G,29G)()(18G)(30N,47N)(35N)()(27G,22G) (41G)(24G)()()()

5/5 4/8

3/4 0/0

1/1

#### DEFENSE

76

BEARS

(Top 10)	т	s	Α	FF	FR	PD	Sa	Int
Fencik	125	94	31	0	3	8	1.0	1
Campbell	121	88	33	1	2	3	3.0	3
Muckensturr	n120	101	19	0	1	1	3.0	2
Hicks	107	83	24	0	0	1	1.0	1
Plank	81	53	28	2	3	0	0.0	1
Hampton	73	56	17	2	0	1	11.5	0
Walterscheid	1 71	53	18	2	1	1	1.0	4
Page	68	50	18	0	2	4	9.5	1
Hartenstine	66	54	12	-1	0	4	6.0	0
Osborne	65	54	11	1	2	5	8.0	0
SACKS: Hampton 11.5, Page 9.5, Osborne 8.0,								
Hartenstine (	6.0, Ca	ampb	ell 3.	0, M	ucke	nst	urm (	3.0,

Wilson 2.0, Fencik 1.0, Hicks 1.0, Walterscheid 1.0 TEAM 46.0, OPPONENTS 33.0

	USUAL	STARTERS
Offense		
WR James Scott		RE
LT Ted Albrecht		RT

LT	Ted Albrecht
LG	Noah Jackson
C	Dan Neal
RG	Revie Sorey
RT	Dennis Lick
TE	Robin Earl
WR	Brian Baschnagel
QB	Vince Evans
RB	Walter Payton
ED	Poland Harner

Defense
RE Mike Hartenstine
RT Alan Page
LT Jim Osborne
LE Dan Hampton
WLB Gary Campbell
MLB Tom Hicks
SLB Jerry Muckensturn
RCB Allan Ellis
LCB Terry Schmidt
SS Gary Fencik

FS..... Doug Plank

Team Stats		
Total Yards	4835	302.2
Rushing Yards	2440	152.5
Passing Yards		
Points Scored	304	17.6

	Орр	Avg
Total Yards	4907	306.7
Rushing Yards	2015	125.9
Passing Yards	2892	180.8
Points Scored	264	16.5



# 1981 CHICAGO BEARS STATISTICS

Recor	d.	R-1	n	27	5
KECUI	u:	0- I	U,	. 37	v

09/06 L	9-16	GREEN BAY	62.411
09/13 L	17-28	at San Francisco	49,520
09/20 W	28-17	TAMPA BAY	60,130
09/28 L	7-24	L.A. RAMS	62,461
10/04 L	21-24	at Minnesota	43,827
10/11 L	7-24	WASHINGTON	57,683
10/19 L	17-48	at Detroit	71,273
10/25 W	20-17 of	SAN DIEGO	52,905
11/01 L	10-20	at Tampa Bay	63,688
11/08 W	16-13 of	at Kansas City	60,605
11/15 L	17-21	at Green Bay	55,338
11/22 L	7-23	DETROIT	50,082
11/26 L	9-10	at Dallas	63,499
12/06 W	10-9	MINNESOTA	50,766
12/13 W	23-6	at Oakland	40,384
12/20 W	35-24	DENVER	40,125

	Bears	Opp
TOTAL FIRST DOWNS	278	290
Rushing	126	120
Passing	126	144
Penalty	26	26
3rd Down: Made/Att	95/268	73/233
3rd Down Pct.	35.4	31.3
4th Down: Made/Att	: NA	NA
4th Down Pct.	NA	NA
TOTAL NET YARDS	4633	5394
Avg. Per Game	289.6	337.1
Total Plays	1134	1076
Avg. Per Play	4.1	5.0
NET YARDS RUSHING	2171	2146
Avg. Per Game	135.7	134.1
Total Rushes	608	521
NET YARDS PASSING	2462	3248
Avg. Per Game	153.9	203.0
Sacked/Yards Lost	35/266	31/279
Gross Yards	2728	3527
Att./Comp.	489/222	525/233
Completion Pct.	45.4	44.4
Had Intercepted	23	18
PUNTS/AVERAGE	114/39.7	98/40.7
NET PUNTING AVG.	33.3	33.3
PENALTIES/YARDS	121/996	119/947
FUMBLES/BALL LOST	37/17	33/22
TOUCHDOWNS	31	39
Rushing	13	13
Passing	14	23
Returns	4	3

Score by Period	1	2	3	4	OT	Tot
BEARS	41	71	55	80	6	253
OPPONENTS	83	83	63	95	0	324

SCORING	TDs:	Ru-	-Pa	-R	K-PAT	FG	S	Pts
Roveto	0	0	0	0	19/20	10/18	0	49
Payton	8	6	2	0			0	48
Suhey	3	3	0	0			0	18
Evans	3	3	0	0			0	18
Baschnagel	3	0	3	0			0	18
Watts	3	0	3	0			0	18
Anderson	2	0	2	0			0	12
D. Williams	2	0	2	0			0	12
Thomas	0	0	0	0	2/3	2/3	0	8
Nielsen	0	0	0	0	8/8	0/2	0	8
Earl	1	0	1	0			0	6
Bell	1	0	0	1			0	6
J. Fisher	1	0	0	1			0	6
Margerum	1	0	1	0			0	6
Harper	1	1	0	0			0	6
Fencik	1	0	0	1			0	6
Harris	1	0	0	1			0	6
Plank	0	0	0	0			1	2
BEARS	31	13	14	4	29/31	12/23	1	253
OPPONENTS	39	13	23	3	36/38	17/29	1	324

RUSHING	No	Yds	Avg	Lg	TD
Payton	339	1222	3.6	39	6
Suhey	150	521	3.5	26	3
Evans	43	218	5.1	25	3
Harper	34	106	3.1	- 11	- 1
McClendon	30	74	2.5	17	0
D. Williams	2	19	9.5	14	0
Margerum	- 1	- 11	11.0	- 11	0
Baschnagel	- 1	10	10.0	10	0
Phipps	- 1	0	0.0	0	0
Avellini	3	-1	-0.3	0	0
Neal		1	-6	-6.0	-6
Parsons	- 1	-6	-6.0	-6	0
BEARS	608	2171	3.6	39	13
OPPONENTS	521	2146	4.1	59	13
RECEIVING	No	Yds	Avg	Lg	TD
Payton	41	379	9.2	30	2
Margerum	39	584	15.0	41	1
Baschnagel	34	554	16.3	72	3
Suhey	33	168	5.1	15	0

0

23

PASSING	Att	Cmp	Yds	Cmp%	Yd/Att	TD	TD%	Int	Int%	Lg	Sack/Lost	Rating
Evans	436	195	2354	44.7	5.40	11	2.5	20	4.6	85	23/173	51.0
Phipps	17	- 11	171	64.7	10.06	2	11.8	0	0.0	43	5/41	138.7
Avellini	32	15	185	46.9	5.78	- 1	3.1	3	9.4	72	7/52	36.4
Baschnage	1 1	1	18	100.0	18.00	0	0.0	0	0.0	0	0/0	118.8
Payton	2	0	0	0.0	0.00	0	0.0	0	0.0	0	0/0	39.6
Parsons	- 1	0	0	0.0	0.00	0	0.0	0	0.0	0	0/0	39.6
BEARS	469	222	2728	45.4	5.82	14	3.0	23	4.9	85	35/266	53.6
OPPONENTS	525	233	3527	44.4	6.72	23	4.4	18	3.4	91	31/279	67.6

PUNTING	No	Yds	Avg	Net	TB	In	Lg	E
Parsons	114	4531	39.7	33.3	7	31	55	(
BEARS	114	4531	39.7	33.3	7	31	55	(
OPPONENTS	98	3985	40.7	33.3	10	15	67	C

INTS	No	Yds	Avg	Lg	TD
Fencik	6	121	20.2	69	1
Henderson	4	84	21.0	39	0
Schmidt	2	4	2.0	4	0
J. Fisher	2	3	1.5	3	0
Bell	- 1	92	92.0	92	1
Harris	- 1	44	44.0	44	1
Walterscheid	- 1	0	0.0	0	0
Singletary	- 1	-3	-3.0	-3	0
BEARS	18	345	19.2	92	3
OPPONENTS	23	385	16.7	50	2

KO KLIOKIO	110	Ius	Avg	<u>y</u>	-10
D. Williams	23	486	21.1	42	0
Moorehead	23	476	20.7	56	0
Baschnagel	2	34	17.0	23	0
J. Fisher	6	96	16.0	23	0
Frazier	6	77	12.8	15	0
B. Williams	1	35	35.0	35	0
B. Fisher	2	15	7.5	9	0
Anderson	1	-5	-5.0	-5	0
BEARS	64	1214	19.0	56	0
ODDONENTO	44	027	21.2	47	

PUNT RET.	Ret	FC	Yds	Avg	Lg	TD
J. Fisher	43	20	509	11.8	88	- 1
Walterscheid	- 1	0	6	6.0	6	0
Plank	- 1	- 1	3	3.0	3	0
Baschnagel	0	3	0	0.0	0	0
BEARS	45	24	518	11.5	88	1
OPPONENTS	66	12	594	9.0	55	1

rus	1-19	20-29	30-38	40-48	1 20+
Roveto	0/1	6/7	2/3	2/7	0/0
Thomas	0/0	1/2	1/1	0/0	0/0
Nielsen	0/0	0/1	0/1	0/0	0/0
BEARS	0/1	7/10	3/5	2/7	0/0
OPPONENTS	1/1	3/5	6/8	6/11	1/4

DEFENSE								
(Top 10)	T	S	Α	FF	FR	PD	Sa	In
Fencik	135	112	23	2	1	17	1.0	6
Wilson	81	65	16	2	3	3	0.0	0
Campbell	77	47	30	0	1	2	0.0	0
Singletary	72	60	12	1	0	4	0.0	1
Hampton	68	56	12	1	0	4	9.0	0

Plank 67 51 16 0 4 11 3.0 0 Harris 61 47 14 1 3 5 2.0 1 Page 49 12 0 1 Henderson 58 52 6 0 1 19 0.0 4 Kunz 57 42 15 0 0 2 0.0 0 SACKS: Page 9.0, Hampton 9.0, Osborne 4.0, Plank 3.0, Harris 2.0, Hartenstine 2.0, Fencik 1.0,

Walterscheid 1.0

TEAM 31.0, OPPONENTS 35.0

OPPONENTS 233 3527 15.1

USUAL	STARTERS	RANKINGS						
Offense	Defense	Team Stats	Bears	Avg	Rank			
WR Baschnagel/Watts	RE Al Harris	Total Yards	4633	289.6	26			
LT Ted Albrecht	RT Alan Page	Rushing Yards	2171	135.7	11			
LG Noah Jackson	LT Jim Osborne	Passing Yards	2462	153.9	27			
C Dan Neal	LE Dan Hampton	Points Scored	253	15.8				
RG Emanuel Zanders	WLB Gary Campbell							
RT Keith Van Horne	MLB Mike Singletary		Орр	Avg	Rank			
TE Robin Earl	SLB Otis Wilson	Total Yards	5394	337.1	19			
WR Margerum/Baschnagel	RCB Reuben Henderson	Rushing Yards	2146	134.1	20			
QB Vince Evans	LCB Terry Schmidt	Passing Yards	3248	203.0	14			
RB Walter Payton	SS Gary Fencik	Points Scored	324	20.3				
FB Matt Suhey	FS Doug Plank							

# **ALL-TIME RESULTS**

# 1982 CHICAGO BEARS STATISTICS

Record: 3-6, .333	
5th Place, NFC Central	
Hood Cooch, Mike Ditke	

ı							
	09/12	L	10-17		at Detroit	71,337	
ı	09/19	L	0-10		NEW ORLEANS	56,600	
ı	11/21	W	20-17		DETROIT	46,783	
	11/28	L	7-35		at Minnesota	54,724	
	12/05	W	26-13		NEW ENGLAND	36,973	
	12/12	L	14-20		at Seattle	52,826	
	12/19	L	7-10		ST. LOUIS	43,270	
	12/26	W	34-26		at L.A. Rams	46,502	
	01/02	L	23-26	ot	at Tampa Bay	68,112	

	Bears	Opp
TOTAL FIRST DOWNS	153	166
Rushing	56	53
Passing	83	102
Penalty	14	11
3rd Down: Made/Att	47/128	36/119
3rd Down Pct.	36.7	30.3
4th Down: Made/Att	1/4	3/9
4th Down Pct.	25.0	33.3
TOTAL NET YARDS	2493	2851
Avg. Per Game	277.0	316.8
Total Plays	571	585
Avg. Per Play	4.4	4.9
NET YARDS RUSHING	988	902
Avg. Per Game	109.8	100.2
Total Rushes	276	261
NET YARDS PASSING	1505	1949
Avg. Per Game	167.2	216.6
Sacked/Yards Lost	33/244	30/240
Gross Yards	1749	2189
Att./Comp.	262/141	294/164
Completion Pct.	53.8	55.8
Had Intercepted	11	13
PUNTS/AVERAGE	59/41.6	49/41.6
NET PUNTING AVG.	35.2	37.1
PENALTIES/YARDS	58/422	52/451
FUMBLES/BALL LOST	16/8	20/7
TOUCHDOWNS	16	20
Rushing	5	4
Passing	10	14
Returns	1	2

FB..... Matt Suhey

PASSING	Att	Cmp	Yds	Cmp%	Yd/Att	TD	TD%	Int	Int%	Lg	Sack/Lost	Rating
McMahon	210	120	1501	57.1	7.15	9	4.3	7	3.3	50	27/196	80.1
Avellini	20	8	84	40.0	4.20	0	0.0	0	0.0	21	4/31	52.9
Evans	28	12	125	42.9	4.46	0	0.0	4	14.3	19	2/17	16.8
Payton	3	1	39	33.3	13.00	1	33.3	0	0.0	39	0/0	122.0
Baschnage	1 1	0	0	0.0	0.00	0	0.0	0	0.0	0	0/0	39.6
BEARS	262	141	1749	53.8	6.68	10	3.8	11	4.2	50	33/244	69.9
OPPONENTS	294	164	2189	55.8	7.45	14	4.8	13	4.4	65	30/240	77.3

BEARS		4	4	50	17	30	0	141
OPPONENTS		3	7	60	30	44	3	174
SCORING	TDs:	Ru	-Pa	-R	K-PA	r FG	S	Pts
Moorehead	5	0	5	0			0	30
Roveto	0	0	0	0	10/10	4/13	0	22
B. Thomas	0	0	0	0	6/6	5/7	0	21
Margerum	3	0	3	0			0	18
Suhey	3	3	0	0			0	18
Baschnagel	2	0	2	0			0	12
McMahon	1	1	0	0			0	6
Payton	1	1	0	0			0	6
Wilson	1	0	0	1			0	6
Osborne	0	0	0	0			1	2
BEARS	16	5	10	1	16/16	9/20	1	141
				-				

Score by Period 1 2 3 4 OT Tot

USDUITE	U	U	U	U				
BEARS	16	5	10	1	16/16	9/20	1	14
OPPONENTS	20	4	14	2	18/20	12/17	0	17
RUSHING	No		Υd	s	Avg	Lg	1	ΓD
Payton	148		59	6	4.0	26		1
Suhey	70		20	6	2.9	13		3
McMahon	24		10	5	4.4	11		1
McClendon	17		4	7	2.8	13		0
Gentry	4		2	21	5.3	9		0
Harper	3			7	2.3	8		0
C. Thomas	5			4	0.8	3		0
Moorehead	2			3	1.5	6		0
Evans	2			0	0.0	6		0
Watts	1			-1	-1.0	-1		0
BEARS	276		98	8	3.6	26		5
ODDONENTO	261		an	2	2.5	47		4

OPPONENTS	164	2189	13.3	65	14
BEARS	141	1749	12.4	50	10
McClendon	1	7	7.0	7	0
Harper	1	8	8.0	8	0
Gentry	1	9	9.0	9	0
Scott	2	44	22.0	27	0
Earl	4	56	14.0	18	0
Watts	8	217	27.1	40	0
Baschnagel	12	194	16.2	39	2
Margerum	14	207	14.8	28	3
Moorehead	30	363	12.1	50	5
Payton	32	311	9.7	40	0
Juliey	30	333	0.0	40	U

Yds No

Avg Lg TD

RECEIVING

PUNTING	NO	Yas	Avg	Net	IR	In	Lg	В
Parsons	58	2394	41.3		3	9	81	0
McMahon	- 1	59	59.0		0	0	59	0
BEARS	59	2453	41.6	35.2	3	9	81	0
OPPONENTS	49	2038	41.6	37.1	4	7	60	0
INTS	N	o Y	ds	Avg	Lg		TD	
Schmidt	-	4	39	9.8	29		0	
Fisher		3	19	6.3	19		Λ	

39 19.5 39t

2 0

0

2 1.0

Frazier	2	0	0.0	0	0
BEARS	13	99	7.6	39t	1
OPPONENTS	11	195	17.7	99t	2
KO RETURNS	No	Yds	Avg	Lg	TD
Watts	14	330	23.6	36	0
Gentry	9	161	17.9	23	0
Fisher	7	102	14.6	20	0
Bell	- 1	14	14.0	14	0
Harper	2	10	5.0	10	0
Muckensturm	- 1	5	5.0	5	0

2

Wilson Fencik

BEARS

Schmidt

PUNT RET.	Ret	FC	Yds	Avg	Lg	TD
Gentry	15	5	77	5.1	16	0
Fisher	9	6	65	7.2	17	0
BEARS	24	11	142	5.9	17	0
OPPONENTS	34	7	314	9.2	37	0

OPPONENTS 30 537 17.9 32 0

34 622 18.3 36

FGs	1-19	20-29	30-39	40-4	9 50+
Roveto	1/1	0/0	0/4	2/4	1/4
B. Thomas	1/1	0/0	1/2	3/3	0/1
BEARS	2/2	0/0	1/6	5/7	1/5
ODDONENTS	0/0	2/2	7/10	2/4	0/0

DEFENSE								
(Top 10)	T	S	Α	FF	FR	PD	Sa	Int
Fencik	82	52	30	0	0	5	0.0	2
Hampton	71	62	9	1	0	0	7.0	0
Singletary	71	61	10	1	1	2	1.0	0
Waltersche	id62	45	17	0	0	5	0.0	0
Wilson	40	31	9	0	0	1	2.0	2
Campbell	36	24	12	1	2	5	1.0	2
Frazier	31	28	3	1	1	12	1.0	2
Ochorno	21	27	4	1	0	2	E 0	Ω

30 24 6 0 0 10 0.0 4 29 23 6 0 0 2 0.0 3

SACKS: Hampton 7.0, Osborne 5.0, Hartenstine 4.5, McMichael 4.0, Harris 2.5, Wilson 2.0, Singletary 1.0, Campbell 1.0, Frazier 1.0, Bell 1.0, Herron 1.0 TEAM 30.0, OPPONENTS 33.0

USUA	STARTERS		RANKINGS					
Offense	Defense	Team Stats	Bears	Avg	Rank			
WR Ken Margerum	RE Al Harris	Total Yards	2493	277.0	26			
LT Phil McKinnely	RT Dan Hampton	Rushing Yards	988	109.8	18			
LG Noah Jackson	LT Jim Osborne	Passing Yards	1505	167.2	23			
C Dan Neal	LE Mike Hartenstine	Points Scored	141	15.7				
RG Jeff Williams	WLB Gary Campbell							
RT Keith Van Horne	MLB Mike Singletary		Орр	Avg	Rank			
TE Emery Moorehead	SLB Otis Wilson	Total Yards	2851	316.8	16			
WR Brian Baschnagel	RCB Leslie Frazier	Rushing Yards	902	100.2	5			
QB Jim McMahon	LCB Terry Schmidt	Passing Yards	1949	216.6	21			
RB Walter Payton	SS Gary Fencik	Points Scored	174	19.3				

FS.....Len Walterscheid

Returns



# 1983 CHICAGO BEARS STATISTICS

Recoi	rd. S	R-8	- 5	nn

09/04 L	17-20	ATLANTA	60,165
09/11 W	17-10	TAMPA BAY	58,186
09/18 L	31-34 ot	at New Orleans	64,692
09/25 L	19-22 ot	at Baltimore	34,350
10/02 W	31-14	DENVER	58,210
10/09 L	14-23	MINNESOTA	59,632
10/16 L	17-31	at Detroit	66,709
10/23 W	7-6	at Philadelphia	45,263
10/30 L	17-38	DETROIT	58,764
11/06 L	14-21	at L.A. Rams	53,010
11/13 W	17-14	PHILADELPHIA	47,524
11/20 W	27-0	at Tampa Bay	36,816
11/27 W	13-3	SAN FRANCISCO	40,483
12/04 L	28-31	at Green Bay	51,147
12/11 W	19-13	at Minnesota	57,880
12/18 W	23-21	GREEN BAY	35,807

	Bears	Opp
TOTAL FIRST DOWNS	308	286
Rushing	154	113
Passing	136	154
Penalty	18	19
3rd Down: Made/Att	79/231	72/216
3rd Down Pct.	34.2	33.3
4th Down: Made/Att	14/22	8/14
4th Down Pct.	63.6	57.1
TOTAL NET YARDS	5830	5132
Avg. Per Game	364.4	320.8
Total Plays	1083	1023
Avg. Per Play	5.4	5.0
NET YARDS RUSHING	2727	2000
Avg. Per Game	170.4	125.0
Total Rushes	583	482
NET YARDS PASSING	3103	3132
Avg. Per Game	193.9	195.8
Sacked/Yards Lost	53/358	51/384
Gross Yards	3461	3526
Att./Comp.	447/255	490/249
Completion Pct.	57.0	50.8
Had Intercepted	21	22
PUNTS/AVERAGE	92/36.9	99/38.6
NET PUNTING AVG.	92/31.7	99/32.1
PENALTIES/YARDS	107/869	86/687
FUMBLES/BALL LOST	26/14	37/17
TOUCHDOWNS	39	36
Rushing	14	20
Passing	21	15

Score by Period	1	2	3	4	OT	Tot
BEARS	55	104	40	112	0	311
OPPONENTS	78	63	83	71	6	301

SCORING	TDs:	Ru-	Pa	-R	K-PAT	FG	s	Pts
B.Thomas	0	0	0	0	35/38	14/25	0	77
Payton	8	6	2	0			0	48
Gault	8	0	8	0			0	48
Suhey	5	4	1	0			0	30
McKinnon	5	0	4	1			0	30
McMahon	3	2	1	0			0	18
Moorehead	3	0	3	0			0	18
Margerum	2	0	2	0			0	12
Evans	1	1	0	0			0	6
Frazier	1	0	0	1			0	6
Hutchinson	1	1	0	0			0	6
Schmidt	1	0	0	1			0	6
Hartenstine	1	0	0	1			0	6
BEARS	39	14	21	4	35/38	14/25	0	311
OPPONENTS	36	20	15	1	34/36	17/23	0	301

RUSHING	No	Yds	Avg	Lg	TD
Payton	314	1421	4.5	49	6
Suhey	149	681	4.6	39	4
McMahon	55	307	5.6	32	2
Evans	22	142	6.5	27	- 1
Gentry	16	65	4.1	17	0
Gault	4	31	7.8	22	0
Parsons	- 1	27	27.0	27	0
C. Thomas	8	25	3.1	9	0
Hutchinson	6	13	2.2	5	- 1
Margerum	- 1	7	7.0	7	0
Moorehead	5	6	1.2	5	0
Baschnagel	2	2	1.0	2	0
BEARS	583	2727	4.7	49	14
OPPONENTS	482	2000	4.1	71	20

BEARS	255	3461	13.6	87t	21
McMahon	1	18	18.0	18t	- 1
Gentry	2	8	4.0	6	0
C. Thomas	2	13	6.5	7	0
Baschnagel	5	70	14.0	24	0
Dunsmore	8	102	12.8	24	0
Saldi	12	119	9.9	16	0
McKinnon	20	326	16.3	49	4
Margerum	21	336	16.0	60	2
Gault	40	836	20.9	87t	8
Moorehead	42	597	14.2	36	3

OPPONENTS 249 3526 14.2 74

49 429 8.8

53 607

RECEIVING Payton

Suhey

PASSING	Att	Cmp	Yds	Cmp%	Yd/Att	TD	TD%	Int	Int%	Lg	Sack/Lost	Rating
McMahon	295	175	2184	59.3	7.40	12	4.1	13	4.4	87t	42/266	77.7
Evans	145	76	1108	52.4	7.64	5	3.4	7	4.8	72	11/92	68.9
Payton	6	3	95	50.0	15.83	3	50.0	2	33.3	56	0/0	95.8
Suhey	1	1	74	100.0	74.00	1	100.0	0	0.0	74t	0/0	158.3
BEARS	447	255	3461	57.0	7.74	21	4.7	22	4.9	87t	53/358	77.1
OPPONENTS	490	249	3526	50.8	7.20	15	3.1	21	4.3	74	51/384	66.8

PUNTING	No	Yds	Avg	Net	тв	In	Lg	E
Parsons	79	2916	36.9		5	22	54	(
Stachowicz	12	447	37.3		0	0	48	2
McMahon	- 1	36	36.0		0	0	36	(
BEARS	92	3399	36.9	36.2	5	22	54	2
OPPONENTS	99	3821	38.6	38.6	10	25	60	1

INTS	No	Yds	Avg	Lg	TD
Frazier	7	135	19.3	56	1
Schmidt	5	31	6.2	32	1
Richardson	5	9	1.8	6	0
Fencik	2	34	17.0	20	0
Wilson	1	6	6.0	6	0
Singletary	1	0	0.0	0	0
BEARS	21	215	10.2	56	2
OPPONENTS	22	291	13.2	35	1

KU KETUKNA	IVU	ius	Avy	Ly	ID
Hutchinson	17	259	15.2	28	0
Gault	13	276	21.2	38	0
Gentry	7	130	18.6	28	0
Watts	5	79	15.8	21	0
Duerson	3	66	22.0	24	0
Baschnagel	3	42	14.0	19	0
McKinnon	2	42	21.0	25	0
BEARS	58	953	16.4	38	0
OPPONENTS	66	1229	18.6	61	0

PUNT RET.	Ret	FC	Yds	Avg	Lg	TD
McKinnon	34	3	316	9.3	59	1
Fisher	13	3	71	5.5	- 11	0
Gault	9	- 1	61	6.8	12	0
BEARS	56	7	448	8.0	59	1
OPPONENTS	44	13	322	7.3	34	0

FGs	1-19	20-29	30-39	40-49	3 50+	
B. Thomas	1/1	9/9	0/4	3/6	1/5	
BEARS	1/1	9/9	0/4	3/6	1/5	
ODDONENTS	1/1	7/7	7/8	2/6	0/1	

DEFENSE								
(Top 10)	T	S	Α	FF	FR	PD	Sa	Int
Singletary	147	120	27	-1	4	7	3.5	-1
Bell	115	92	23	1	1	6	3.0	0
Wilson	103	87	16	2	0	7	1.0	1
Hartenstine	71	56	15	3	1	4	12.0	0
Richardson	69	58	11	0	1	20	0.0	5
Osborne	61	48	13	5	1	2	5.0	0
Frazier	60	52	8	0	1	21	0.0	7
Harris	57	48	9	0	2	0	7.0	0

51 41 10 1 0 4 0.0 0 47 40 7 0 0 4 5.0 0 Hampton SACKS: Hartenstine 12.0, McMichael 8.5, Harris 7.0, Hampton 5.0, Osborne 5.0, Singletary 3.5, Bell 3.0, Dent 3.0, Cabral 1.0, Campbell 1.0, Keys 1.0

TEAM 51.0, OPPONENTS 53.0

15

Duerson

USUA	L STARTERS	RANKINGS				
Offense	Defense	Team Stats	Bears	Avg	Rank	
WR Willie Gault	RE Dan Hampton	Total Yards	5830	364.4	4	
LT Jim Covert	RT Steve McMichael	Rushing Yards	2727	170.4		
LG Noah Jackson	LT Jim Osborne	Passing Yards	3103	193.9	1	
C Jay Hilgenberg	LE Mike Hartenstine	Points Scored	311	19.4		
RG Kurt Becker	WLB AI Harris					
RT Keith Van Horne	MLB Mike Singletary		Орр	Avg	Rani	
TE Emery Moorehead	SLB Otis Wilson	Total Yards	5132	320.8	8	
WR Ken Margerum	RCB Leslie Frazier	Rushing Yards	2000	125.0	t1	
QB Jim McMahon	LCB Mike Richardson	Passing Yards	3132	195.8	12	
RB Walter Payton	SSTodd Bell	Points Scored	301	18.8		
FB Matt Suhey	FS Gary Fencik					



Record:	10-	6, .625
1st Place,	NFC	Central

09/02 W	34-14	TAMPA BAY	58,789
09/09 W	27-0	DENVER	54,335
09/16 W	9-7	at Green Bay	55,795
09/23 L	9-38	at Seattle	61,520
09/30 L	14-23	DALLAS	63,623
10/07 W	20-7	NEW ORLEANS	53,752
10/14 L	21-38	at St. Louis	49,554
10/21 W	44-9	at Tampa Bay	60,003
10/28 W	16-7	MINNESOTA	57,517
11/04 W	17-6	L.A. RAIDERS	59,858
11/11 L	13-29	at L.A. Rams	62,021
11/18 W	16-14	DETROIT	54,911
11/25 W	34-3	at Minnesota	56,881
12/03 L	7-20	at San Diego	45,470
12/09 L	14-20	GREEN BAY	59,374
12/16 W	30-13	at Detroit	53,252
PLAYOFF	S		
12/30 W	23-19	at Washington	55,431
01/06 L	0-23	at San Francisco	61,040

	Bears	Орр
TOTAL FIRST DOWNS	297	216
Rushing	164	72
Passing	115	122
Penalty	18	22
3rd Down: Made/Att	105/256	55/209
3rd Down Pct.	41.0	26.3
4th Down: Made/Att	9/23	2/11
4th Down Pct.	39.1	18.2
TOTAL NET YARDS	5437	3860
Avg. Per Game	339.8	241.3
Total Plays	1100	885
Avg. Per Play	4.9	4.4
NET YARDS RUSHING	2974	1377
Avg. Per Game	185.9	86.1
Total Rushes	674	378
NET YARDS PASSING	2463	2486
Avg. Per Game	153.9	155.4
Sacked/Yards Lost	36/232	72/583
Gross Yards	2695	3069
Att./Comp.	390/226	435/197
Completion Pct.	57.9	45.3
Had Intercepted	15	21
PUNTS/AVERAGE	85/39.2	100/41.3
NET PUNTING AVG.	85/35.3	100/34.3
PENALTIES/YARDS	114/851	86/698
FUMBLES/BALL LOST	31/16	33/13
TOUCHDOWNS	37	29
Rushing	22	10
Passing	14	14
Returns	1	5

PASSING	Att	Стр	Yds	Cmp%	Yd/Att	TD	TD%	Int	Int%	Lg	Sack/Lost	Rating
McMahon	143	85	1146	59.4	8.01	8	5.6	2	1.4	61t	10/48	97.8
Fuller	78	53	595	67.9	7.63	3	3.8	0	0.0	30	7/41	103.1
Lisch	85	43	413	50.6	4.86	0	0.0	6	7.1	23	13/91	34.9
Avellini	53	30	288	56.6	5.43	0	0.0	3	5.7	50	5/43	48.1
Landry	21	- 11	199	52.4	9.48	1	4.8	3	14.3	55	0/0	62.8
Payton	8	3	47	37.5	5.88	2	40.0	0	0.0	17	0/0	66.9
Baschnagel	2	- 1	7	50.0	3.5	0	0.0	- 1	15.0	7	0/0	43.9
BEARS	390	226	2695	57.9	6.91	14	3.6	15	3.8	61	36/232	75.3
OPPONENTS	435	197	3069	45.4	7.07	14	3.2	21	4.8	88	72/583	60.0

Score by Period	1	2	3	4	OT	Tot
BEARS	91	107	62	65	0	325
OPPONENTS	33	73	53	89	0	248
SCORING TDs:	Ru-P	a-R I	(-PA	T FG	S	Pts

B. Thomas	0	0	0	0	35/37	22/28	0	101
Payton	11	11	0	0			0	66
Suhey	6	4	2	0			0	36
Gault	6	0	6	0			0	36
McKinnon	3	0	3	0			0	18
McMahon	2	2	0	0			0	12
Fuller	1	1	0	0			0	6
Landry	1	1	0	0			0	6
Bell	1	0	0	1			0	6
Gentry	1	1	0	0			0	6
Hutchinson	1	1	0	0			0	6
C. Thomas	1	1	0	0			0	6
Anderson	1	0	1	0			0	6
Dunsmore	1	0	1	0			0	6
Moorehead	1	0	1	0			0	6
BEARS	37		14			22/28		
OPPONENTS	29	10	14	5	26/29	16/21	0	248
RUSHING	No		Υd		Avg	Lg		TD
Payton	38		168		4.4	72		11
Suhey	124		42		3.4	21		4
McMahon	39		27	_	7.1	30		2
C. Thomas	40		18		4.7	37		1
Lisch	18		12	21	6.7	31		0
Fuller	15	5	8	9	5.9	26		1

C. Thomas	40	186	4.7	37	- 1
Lisch	18	121	6.7	31	0
Fuller	15	89	5.9	26	- 1
Gentry	21	79	3.8	22	- 1
lordan	- 11	70	6.4	29	0
Hutchinson	14	39	2.8	6	- 1
McKinnon	2	12	6.0	21	0
Landry	2	1	0.5	1t	- 1
Avellini	3	-5	-1.7	0	0
Moorehead	1	-2	-2.0	-2	0
BEARS	674	2974	4.4	72	22
OPPONENTS	378	1377	3.6	44	10

RECEIVING	No	Yds	Avg	Lg	TD
Payton	45	368	8.2	31	0
Suhey	41	309	7.5	23	2
Gault	34	587	17.3	61t	6
McKinnon	30	434	14.5	32	3
Moorehead	29	497	17.1	50	1
Dunsmore	9	106	11.8	25	1
Saldi	9	90	10.0	20	0
C. Thomas	9	39	4.3	9	0
Baschnagel	6	53	8.8	17	0
Gentry	4	29	7.3	13	0
Anderson	3	77	25.7	49	1
Krenk	2	31	15.5	24	0
McMahon	- 1	42	42.0	42	0
Cameron	- 1	13	13.0	13	0
Cabral	- 1	7	7.0	7	0
BEARS	226	2695	11.9	61	14
OPPONENTS	197	3069	15.6	88	14

l	PUNTING	No	Yds	Avg	Net	ТВ	In	Lg	В
	Finzer	83	3328	40.1	35.3	4	26	87	2
	BEARS	85	3328	39.2	35.3	4	26	87	2
	<b>OPPONENTS</b>	100	4130	413	343	7	12	62	n

INIS	NO	Yas	Avg	Lg	Iυ
Fencik	5	102	20.4	61	0
Frazier	5	89	17.8	33	0
Bell	4	46	11.5	36	1
Richardson	2	7	3.5	7	0
Harris	- 1	34	34.0	34	0
Gayle	1	1	1.0	1	0
Duerson	1	9	9.0	9	0
Singletary	- 1	4	4.0	4	0
Schmidt	1	0	0.0	0	0
BEARS	21	290	13.8	61	1
OPPONENTS	15	241	16.1	66	3
KO RETURNS	No	Yds	Avg	Lg	TD
Cameron	26	485	18.7	40	0
Gentry	- 11	209	19.0	33	0
Duerson	5	95	19.0	26	0
Dell	1	25	25.0	25	0

PUNT RET.	Ret	FC Yd	ls Avg	Lg	TD
OPPONENTS	68	1443	21.2	97	1
BEARS	49	898	18.3	40	0
Gault	- 1	12	12.0	12	0
Jordan	5	62	12.4	22	0
Bell	- 1	35	35.0	35	0
Duerson	5	95	19.0	26	0

PUNI REI.	ĸet	FU	Yas	Avg	Lg	IL
Fisher	58	- 11	492	8.5	28	0
Duerson	1	0	4	4.0	4	0
McKinnon	5	0	62	12.4	18	0
BEARS	64	11	558	8.7	28	0
OPPONENTS	41	12	249	6.1	21	0

FGs	1-19	20-29	30-39	40-49	9 50+
B. Thomas	3/3	6/7	5/6	6/9	2/3
BEARS	3/3	6/7	5/6	6/9	2/3
ODDONENTS	n/n	6/6	1/2	8/11	1/2

T	S	Α	FF	FR	PD	Sa	Int
116	81	35	3	-1	4	3.5	-1
103	82	21	0	1	9	1.0	5
77	58	19	1	2	5	4.5	4
68	52	16	0	0	6	2.0	1
61	47	14	1	0	3	7.5	0
54	40	14	1	3	2	11.5	0
42	30	12	0	0	2	10.0	0
39	31	8	4	1	1	17.5	0
36	31	5	0	1	13	0.0	2
36	24	12	2	2	0	6.0	0
	116 103 77 68 61 54 42 39 36	116 81 103 82 77 58 68 52 61 47 54 40 42 30 39 31 36 31	116 81 35 103 82 21 77 58 19 68 52 16 61 47 14 54 40 14 42 30 12 39 31 8 36 31 5	116         81         35         3           103         82         21         0           77         58         19         1           68         52         16         0           61         47         14         1           54         40         14         1           42         30         12         0           39         31         8         4           36         31         5         0	116 81 35 3 1 1 103 82 21 0 1 77 58 19 1 2 68 58 52 16 0 0 61 47 14 1 3 42 30 12 0 0 39 31 5 0 1	116 81 35 3 1 4 4 103 82 21 0 1 2 5 68 52 16 0 0 3 5 4 40 14 1 3 2 2 42 30 31 8 4 4 1 1 36 31 5 6 31 5 5 0 1 1 36 31 5 5 0 1 1 36	116         81         35         3         1         4         3.5           103         82         21         0         1         9         1.0           77         58         19         1         2         5         4.5           68         52         16         0         0         6         2.0           61         47         14         1         1         3         2         11.5           42         30         12         0         0         2         10.0           39         31         8         4         1         1         1         11         30.0           36         31         5         0         1         1         10.0         1         1         10.0         1         1         10.0         1         1         10.0         1         1         10.0         1

SACKS: Dent 17.5, Hampton 11.5, McMichael 10.0, Wilson 7.5, Hartenstine 6.0, Bell 4.5, Singletary 3.5, Duerson 3.0, Keys 2.5, Harris 2.0, Waechter 2.0, Fencik 1.0, Osborne 1.0 TEAM 72.0, OPPONENTS 36.0

USUAL	STARTERS		RANKINGS		
Offense	Defense	Team Stats	Bears	Avg	Rank
WR Willie Gault	RE Richard Dent	Total Yards	5437	339.8	7
LT Jim Covert	RT Dan Hampton	Rushing Yards	2974	185.9	1
LG Mark Bortz	LT Steve McMichael	Passing Yards	2463	153.9	26
C Jay Hilgenberg	LE Mike Hartenstine	Points Scored	325	20.3	
RG Kurt Becker	WLB AI Harris				
RT Keith Van Horne	MLB Mike Singletary		Орр	Avg	Rank
TE Emery Moorehead	SLB Otis Wilson	Total Yards	3860	241.3	1
WR Dennis McKinnon	RCB Leslie Frazier	Rushing Yards	1377	86.1	1
QB S. Fuller/J. McMahon	LCB Mike Richardson	Passing Yards	2486	155.4	2
RB Walter Payton	SSTodd Bell	Points Scored	248	15.5	
FB Matt Suhey	FS Gary Fencik				

Rushing

Passing

Returns



# 1985 CHICAGO BEARS STATISTICS

			Score by Pe	riod	1	2	3 4	ОТ	Tot	PUNTING	No	Yds	Av
Record: 15-	1, .938		BEARS		67 1	44 1	23 12	2 0	456	Buford	68 2	870	42.
1st Place, NFC	Central		OPPONENTS		50	77 3	34 3	7 0	198	BEARS	69 2	870	41.0
Head Coach: Mil										OPPONENTS	903	639	40.4
Head Coach: Mil	ке пітка				lu-Pa-				S Pts				
09/08 W 38-28 TAM	IPA BAY	57,828	Butler				1/513			INTS	No	Y	ds
09/15 W 20-7 NEW	V ENGLAND	60,533	Payton			0			0 66	Frazier	6		19
09/19 W 33-24 at M	linnesota	61,242	McKinnon			0			0 42	Duerson	5		58
09/29 W 45-10 WAS	SHINGTON	63,708	Fuller			0			0 30	Fencik	5		38
10/06 W 27-19 at T	ampa Bay	51.795	McMahon			0			0 24	Marshall	4		27
	an Francisco	60,523	Thomas			1			0 24 0 18	Richardson	4		74
	EN BAY	65,095	Gentry Perry			0			D 18	Wilson	3		35
	NESOTA	63.815	Suhey			0			0 12	Taylor	3		28
	reen Bay	55.343	Margerum			0			0 12	Dent	2		10
11/10 W 24-3 DET		53,467	Gault		0 1	1			0 12		1		
	allas	63.855	Wilson			i			1 8	Singletary	1		23
	ANTA	61,769	Dent			i			06	Rivera		_	4
	liami	75,594	Frazier			i			06	BEARS	34		12
	ANAPOLIS	75,594 59.997	Wrightman	1	0 1	0			06	OPPONENTS	46		99
	ANAPOLIS Iew York Jets		Rivera	1	0 0	1			0 6				
,			Moorehead	1	0 1	0			0 6	KO RETURNS	_		ds
	etroit	74,042	Sanders	1	1 0	0			0 6	Gault	22		77
PLAYOFFS			Richardson	1	0 0	1			0 6	Gentry	18		66
	GIANTS	62,076	McMichael	0	0 0	0			1 2	Taylor	1		18
	RAMS	63,522	Waechter	0	0 0	0			1 2	McKinnon	- 1		16
01/26*W 46-10 New	<i>i</i> England	73,818	BEARS				1/513			Sanders	- 1		10
*0 DI VV -1 0		0-1	OPPONENTS	23	6 16	1 22	2/23 1	2/19	1 198	Marshall	0		2
*Super Bowl XX at Sup	jeraome in Ni	ew urleans										10	89
										BEARS	43	10	63
	Deere		RUSHING	No	Yds		Avg	Lg	TD	DEARS OPPONENTS	43 78	18	
TOTAL FIRST DOWNS	Bears	Орр	Payton	324	155	1 -	4.8	40	9				
TOTAL FIRST DOWNS	343	<u>Opp</u> 236	Payton Suhey	324 115	155 47	1 4	4.8 4.1	40 17	9			18	27
Rushing	<b>343</b> 176	<u>Opp</u> 236 74	Payton Suhey McMahon	324 115 47	155 47 252	1	4.8 4.1 5.4	40 17 19	9 1 3	OPPONENTS	78	18	27 Yd:
Rushing Passing	<b>343</b> 176 145	0pp 236 74 141	Payton Suhey McMahon Gentry	324 115 47 30	155 47 252 160	1 -	4.8 4.1 5.4 5.3	40 17 19 21	9 1 3 2	OPPONENTS PUNT RET.	78 Ret	18 FC	27 Yds
Rushing Passing Penalty	343 176 145 22	0pp 236 74 141 21	Payton Suhey McMahon Gentry Thomas	324 115 47 30 31	155 47 252 160 125	1 2 1	4.8 4.1 5.4 5.3 4.0	40 17 19 21 17	9 1 3 2 4	PUNT RET. Taylor	78 Ret	18 FC 8	27 Yds 198 158
Rushing Passing Penalty 3rd Down: Made/At	343 176 145 22 t 85/219	0pp 236 74 141 21 61/205	Payton Suhey McMahon Gentry	324 115 47 30	155 47 252 160	1 2 1	4.8 4.1 5.4 5.3	40 17 19 21	9 1 3 2	OPPONENTS  PUNT RET.  Taylor Ortego	78 Ret 25	18 FC 8 2	Yds 198 158 41
Rushing Passing Penalty 3rd Down: Made/At 3rd Down Pct.	343 176 145 22 t 85/219 38.8	236 74 141 21 61/205 27.8	Payton Suhey McMahon Gentry Thomas Sanders	324 115 47 30 31 25	155 47 252 160 125	1 2 1 2 1 2 1 2 1 2 1 2 1 2 1 2 1 2 1 2	4.8 4.1 5.4 5.3 4.0 4.2	40 17 19 21 17 28	9 1 3 2 4	OPPONENTS  PUNT RET.  Taylor Ortego Duerson	78 Ret 25 17 6	18 FC 8 2 0	Yds 198 158 41
Rushing Passing Penalty 3rd Down: Made/At 3rd Down Pct. 4th Down: Made/At	343 176 145 22 t 85/219 38.8 t 5/13	0pp 236 74 141 21 61/205 27.8 6/16	Payton Suhey McMahon Gentry Thomas Sanders Fuller	324 115 47 30 31 25 24	155 47 252 160 125 104	1 2 1 2 1 2 1 2 1 2 1 2 1 2 1 2 1 2 1 2	4.8 4.1 5.4 5.3 4.0 4.2 3.2	40 17 19 21 17 28 19	9 1 3 2 4 1 5	PUNT RET. Taylor Ortego Duerson Gentry	78 Ret 25 17 6 0	18 FC 8 2 0 0	Yds 198 158 41 41
Rushing Passing Penalty 3rd Down: Made/At 3rd Down Pct. 4th Down Pct. 4th Down Pct.	343 176 145 22 t 85/219 38.8 t 5/13 38.5	0pp 236 74 141 21 61/205 27.8 6/16 37.5	Payton Suhey McMahon Gentry Thomas Sanders Fuller Gault	324 115 47 30 31 25 24 5	155 47 252 160 125 104 71	1	4.8 4.1 5.4 5.3 4.0 4.2 3.2 3.6	40 17 19 21 17 28 19	9 1 3 2 4 1 5	PUNT RET. Taylor Ortego Duerson Gentry McKinnon	78 Ret 25 17 6 0 4	8 2 0 0 0	Yds 198 158 41 41 42
Rushing Passing Penalty 3rd Down: Made/At 3rd Down Pct. 4th Down Pct. TOTAL NET YARDS	343 176 145 22 t 85/219 38.8 t 5/13 38.5 5837	9nn 236 74 141 21 61/205 27.8 6/16 37.5 4135	Payton Suhey McMahon Gentry Thomas Sanders Fuller Gault Perry	324 115 47 30 31 25 24 5	155 47 252 160 125 104 71	1	4.8 4.1 5.4 5.3 4.0 4.2 3.2 3.6 1.4	40 17 19 21 17 28 19 11 2	9 1 3 2 4 1 5 0	PUNT RET. Taylor Ortego Duerson Gentry McKinnon Maness	78 Ret 25 17 6 0 4 2	18 8 2 0 0 0	Yds 198 158 41 42 503
Rushing Passing Penalty 3rd Down: Made/At 3rd Down Pct. 4th Down Pct. TOTAL NET YARDS Avg. Per Game	343 176 145 22 t 85/219 38.8 t 5/13 38.5 5837 364.8	9nn 236 74 141 21 61/205 27.8 6/16 37.5 4135 258.4	Payton Suhey McMahon Gentry Thomas Sanders Fuller Gault Perry Tomczak	324 115 47 30 31 25 24 5 2	155 47 252 160 125 104 77	1	4.8 4.1 5.4 5.3 4.0 4.2 3.2 3.6 1.4 1.5	40 17 19 21 17 28 19 11 2	9 1 3 2 4 1 5 0 2	PUNT RET. Taylor Ortego Duerson Gentry McKinnon Maness BEARS	78 Ret 25 17 6 0 4 2 54	FC 8 2 0 0 0 0	Yds 198 158 41 42 503
Rushing Passing Penalty 3rd Down: Made/At 3rd Down: Made/At 4th Down: Made/At 4th Down Pct. TOTAL NET YARDS Avg. Per Game Total Plays	343 176 145 22 t 85/219 38.8 t 5/13 38.5 5837 364.8 1085	0pp 236 74 141 21 61/205 27.8 6/16 37.5 4135 258.4 945	Payton Suhey McMahon Gentry Thomas Sanders Fuller Gault Perry Tomczak McKinnon Margerum BEARS	324 115 47 30 31 25 24 5 2 1 1	155 47 252 160 125 104 71 18	1	4.8 4.1 5.4 5.3 4.0 4.2 3.2 3.6 1.4 1.5 0.0 7.0 4.5	40 17 19 21 17 28 19 11 2 3 0 -7 40	9 1 3 2 4 1 5 0 2 0 0 0	PUNT RET. Taylor Ortego Duerson Gentry McKinnon Maness BEARS	78 Ret 25 17 6 0 4 2 54	18 2 0 0 0 10 9	Yds 198 158 41 42 503 203
Rushing Passing Penalty 3rd Down: Made/At 3rd Down Pct. 4th Down: Made/At 4th Down Pct. TOTAL NET YARDS Avg. Per Game Total Plays Avg. Per Play	343 176 145 22 t 85/219 38.8 t 5/13 38.5 5837 364.8 1085 5.4	0pp 236 74 141 21 61/205 27.8 6/16 37.5 4135 258.4 945 4.4	Payton Suhey McMahon Gentry Thomas Sanders Fuller Gault Perry Tomczak McKinnon Margerum	324 115 47 30 31 25 24 5 2 1 1	155 47 252 160 125 104 77 18	1	4.8 4.1 5.4 5.3 4.0 4.2 3.2 3.6 1.4 1.5 0.0 7.0	40 17 19 21 17 28 19 11 2 3 0	9 1 3 2 4 1 5 0 2 0	PUNT RET. Taylor Ortego Duerson Gentry McKinnon Maness BEARS OPPONENTS	78 Ret 25 17 6 0 4 2 54 24	18 FC 8 2 0 0 0 0 10 9	Yds 198 158 41 42 503 203
Rushing Passing Penalty 3rd Down: Made/At 3rd Down: Made/At 4th Down: Made/At 4th Down Pct. TOTAL NET YARDS Avg. Per Game Total Plays Avg. Per Play NET YARDS RUSHING	343 176 145 22 t 85/219 38.8 t 5/13 38.5 5837 364.8 1085 5.4 2761	0pp 236 74 141 21 61/205 27.8 6/16 37.5 4135 258.4 945 4.4	Payton Suhey McMahon Gentry Thomas Sanders Fuller Gault Perry Tomczak McKinnon Margerum BEARS OPPONENTS	324 115 47 30 31 25 24 5 5 2 1 610 359	155 47 252 160 128 104 77 18	11	4.8 4.1 5.4 5.3 4.0 4.2 3.2 3.6 1.4 1.5 0.0 7.0 4.5 3.7	40 17 19 21 17 28 19 11 2 3 0 -7 40 37	9 1 3 2 4 1 5 0 2 0 0 0 0 <b>27</b> <b>6</b>	PUNT RET. Taylor Ortego Duerson Gentry McKinnon Maness BEARS OPPONENTS  FGS Butler	78  Ret 25 17 6 0 4 2 54 24  1-19	18 8 2 0 0 0 0 10 9 20 13	Yds 198 158 4: 4: 4: 4: 503 203 -29:
Rushing Passing Penalty 3rd Down: Made/At 3rd Down Pct. 4th Down Pct. 4th Down Pct. TOTAL NET YARDS Avg. Per Game Total Plays Avg. Per Play NET YARDS RUSHING Avg. Per Game	343 176 145 22 t 85/219 38.8 t 5/13 38.5 5837 364.8 1085 5.4	236 74 141 21 61/205 27.8 6/16 37.5 4135 258.4 945 4.4 1319 82.4	Payton Suhey McMahon Gentry Thomas Sanders Fuller Gault Perry Tomczak McKinnon Margerum BEARS OPPONENTS RECEIVING	324 115 47 30 31 25 24 5 2 1 1 610 359	155 47 252 160 125 104 77 18 () 276 1315	11	4.8 4.1 5.4 5.3 4.0 4.2 3.2 3.6 1.4 1.5 0.0 7.0 4.5 3.7	40 17 19 21 17 28 19 11 2 3 0 -7 40 37	9 1 3 2 4 1 5 0 2 0 0 0 <b>27</b> <b>6</b>	PUNT RET. Taylor Ortego Duerson Gentry McKinnon Maness BEARS OPPONENTS FGS Butter BEARS	78  Ret 25 17 6 0 4 2 54 24  1-19 2/2 2/2 2/2	18 2 0 0 0 0 10 9 20 13 13 13 13 13 13 13 13 13 13 13 13 13	Yds 198 158 4: 4: 4: 503 203 /13 /13
Rushing Passing Penalty 3rd Down: Made/At 3rd Down: Made/At 4th Down: Made/At 4th Down Pct. TOTAL NET YARDS Avg. Per Game Total Plays Avg. Per Play NET YARDS RUSHING	343 176 145 22 t 85/219 38.8 5/13 38.5 5837 364.8 1085 5.4 2761 172.6	0pp 236 74 141 21 61/205 27.8 6/16 37.5 4135 258.4 945 4.4	Payton Suhey McMahon Gentry Thomas Sanders Fuller Gault Perry Tomczak McKinnon Margerum BEARS OPPONENTS  RECEIVING Payton	324 115 47 30 31 25 24 5 2 1 1 610 359 No	155 47 252 160 125 104 77 18 3 483 <b>Yds</b>	11	4.8 4.1 5.4 5.3 4.0 4.2 3.2 3.6 1.4 1.5 0.0 7.0 4.5 3.7	40 17 19 21 17 28 19 11 2 3 0 -7 40 37 <b>Lg</b>	9 1 3 2 4 1 5 0 2 0 0 0 <b>2</b> <b>7</b> <b>6</b>	PUNT RET. Taylor Ortego Duerson Gentry McKinnon Maness BEARS OPPONENTS  FGS Butler	78  Ret 25 17 6 0 4 2 54 24  1-19 2/2 2/2 2/2	18 2 0 0 0 0 10 9 20 13 13 13 13 13 13 13 13 13 13 13 13 13	Yds 198 158 4: 4: 4: 4: 503 203 -29:
Rushing Passing Penalty 3rd Down: Made/At 3rd Down: Made/At 4th Down: Made/At 4th Down: Made/At 4th Down Pct. TOTAL NET YARDS AVg. Per Game Total Plays AVg. Per Play NET YARDS RUSHING AVg. Per Game Total Rushes NET YARDS PASSING	343 176 145 22 t 85/219 38.8 t 5/13 38.5 5837 364.8 1085 5.4 2761 172.6 610	0pp 236 74 141 21 61/205 27.8 6/16 37.5 4135 258.4 945 4.4 1319 82.4 359	Payton Suhey McMahon Gentry Thomas Sanders Fuller Gault Perry Tomczak McKinnon Margerum BEARS OPPONENTS  RECEIVING Payton Moorehead	324 115 47 30 31 25 24 5 2 1 1 610 359 No	155 47 252 160 125 104 7 18 (  276 1319 Yds 483 483	11	4.8 4.1 5.4 5.3 4.0 4.2 3.2 3.6 1.4 1.5 0.0 7.0 4.5 3.7 Avg 9.9 3.7	40 17 19 21 17 28 19 11 2 3 0 -7 40 37 Lg	9 1 3 2 4 1 5 0 2 0 0 0 <b>27</b> <b>6</b> <b>TD</b>	PUNT RET. Taylor Ortego Duerson Gentry McKinnon Maness BEARS OPPONENTS  Butler BEARS OPPONENTS	78  Ret 25 17 6 0 4 2 54 24  1-19 2/2 2/2 2/2	18 2 0 0 0 0 10 9 20 13 13 13 13 13 13 13 13 13 13 13 13 13	Yds 198 158 4: 4: 4: 503 203 /13 /13
Rushing Passing Penalty 3rd Down: Made/At 3rd Down Pct. 4th Down: Made/At 4th Down: Made/At 4th Down: Made/At 4th Down: Pct. 4th Down: Made/At 4th Down:	343 176 145 22 t 85/219 38.8 t 5/13 38.5 5837 364.8 1085 5.4 2761 172.6 610 3076 192.3	236 74 141 21 61/205 27.8 6//6 37.5 4135 258.4 945 4.4 1319 82.4 359 2816 176.0	Payton Suhey McMahon Gentry Thomas Sanders Fuller Gault Perry Tomozak McKinnon Margerum BEARS OPPONENTS  RECEIVING Payton Moorehead Gault	324 115 47 30 31 25 24 5 2 1 1 610 359 No 49 35	1555 477 2552 1666 1255 1044 777 188 151 151 151 151 151 151 151 151 151	11	4.8 4.1 5.4 5.3 4.0 4.2 3.2 3.6 1.4 1.5 0.0 7.0 4.5 3.7 4.9 9.9 3.7 21.3	40 17 19 21 17 28 19 11 2 3 0 -7 40 37 Lg 65 25 70t	9 1 3 2 4 1 5 0 2 0 0 2 7 6 TD 2	PUNT RET. Taylor Ortego Duerson Gentry McKinnon Maness BEARS OPPONENTS FGS Butler BEARS OPPONENTS DEFENSE	78  Ret 25 17 6 0 4 2 54 24  1-19 2/2 2/2 1/1	18 2 0 0 0 0 10 9 20 13 13 2	Yds 198 158 41 42 42 503 203 -29: //13 //3
Rushing Passing Penalty 3rd Down: Made/At 3rd Down: Made/At 4th Down: Made/At 4th Down: Made/At 4th Down Pct. TOTAL NET YARDS AVg. Per Game Total Plays AVg. Per Play NET YARDS RUSHING AVg. Per Game Total Rushes NET YARDS PASSING	343 176 145 22 t 85/219 38.8 t 5/13 38.5 5837 364.8 1085 5.4 2761 172.6 610 3076	236 74 141 27.8 6/16 37.5 4135 258.4 945 4.4 1319 82.4 359 2816	Payton Suhey McMahon Gentry Thomas Sanders Fuller Gault Perry Tomczak McKinnon Margerum BEARS OPPONENTS  RECEIVING Payton Moorehead Gault Suhey	324 115 47 30 31 25 5 5 2 1 1 610 359 No 49 35 33	1555 477 2525 1606 1255 16	11	4.8 4.1 5.4 5.3 4.0 4.2 3.2 3.6 1.4 1.5 0.0 0.0 4.5 3.7 21.3 8.9	40 17 19 21 17 28 19 11 2 3 0 -7 40 37 Lg 65 25 70t 35	9 1 3 2 4 1 5 0 2 0 0 0 <b>27</b> <b>6</b> <b>TD</b>	DPPONENTS  PUNT RET. Taylor Ortego Duerson Gentry McKinnon Maness BEARS OPPONENTS  FGS BUTIER BEARS OPPONENTS  DEFENSE (Top 10)	78  Ret 25 17 6 0 4 2 54 24  1-19 2/2 2/2 1/1	18 2 0 0 0 0 10 9 20 13, 2, s	Yds 198 158 41 42 42 503 203 -29: //13 //3
Rushing Passing Penalty 3rd Down: Made/At 3rd Down Pct. 4th Down: Made/At 4th Down Pct. TOTAL NET YARDS Avg. Per Game Total Plays Avg. Per Game Total Pushes For Yards Rushes NET YARDS PASSING Avg. Per Game Sacked/Yards Lost	343 176 176 22 22 4 85/219 38.5 584.8 1085 5.4 2761 172.6 610 3076 192.3 43/227	236 74 141 21 61/205 27.8 6/16 37.5 4135 258.4 945 4.4 1319 82.4 359 2816 176.0 64/483	Payton Suhey McMahon Gentry Thomas Sanders Fuller Gault Perry Tomczak McKinnon Margerum BEARS OPPONENTS  RECEIVING Payton Moorehead Gault Suhey McKinnon	324 115 47 30 31 25 5 5 2 1 1 610 359 No 49 35 33 33 31	1555 477 252 477 252 160 1252 104 1777 187 187 187 187 187 187 187 187 18	11	4.8 4.1 5.4 5.3 4.0 4.2 3.6 1.4 1.5 0.0 7.0 4.5 3.7 2.3 3.7 2.3 3.7 2.3 3.7 2.3 3.7 2.3 3.7 2.3 3.7 3.7 3.7 3.7 3.7 3.7 3.7 3	40 17 19 21 17 28 19 11 2 3 0 -7 40 37 Lg 65 25 70t 35 48	9 1 3 2 4 1 5 0 0 0 0 <b>27</b> <b>6</b> <b>TD</b> 2 1 1	PUNT RET. Taylor Ortego Duerson Gentry McKinnon Maness BEARS OPPONENTS FGs BUtler BEARS OPPONENTS DEFENSE (Top 10) Fencik	78  Ret 25 17 6 0 4 2 54 24  1-19 2/2 2/2 1/1  T 118	18 2 0 0 0 0 10 9 20 13, 2, 5 98	Yds 198 158 41 44 503 203 /13 /13 /3
Rushing Passing Penalty 3rd Down Pct. 4th Down Pct. 4th Down Pct. 4th Down Pct. 7to Passing Avg. Per Game Total Plays Avg. Per Play NET YARDS RUSHING Avg. Per Game Total Rushes NET YARDS ASSING Avg. Per Game Sacked/Yards Lost Gross Yards Gross Yards	343 176 145 22 t 85/219 38.8 t 5/13 38.5 5837 364.8 1085 5.4 2761 172.6 610 3076 192.3 43/227 3303	0pp 236 74 141 21 61/205 27.8 6/16 37.5 4135 258.4 945 4.4 359 2816 176.0 64/483 3/299	Payton Suhey McMahon Gentry Thomas Sanders Fuller Gault Perry Tomczak McKinnon Margerum BEARS OPPONENTO Payton Moorehead Gault Suhey McKinnon Wightman	324 115 47 30 31 25 5 5 5 2 1 1 610 359 No 49 35 33 33 31 24	155 47 252 160 122 100 100 100 100 100 100 100 100 10	11	4.8 4.1 5.3 4.0 4.2 3.6 1.4 1.5 0.0 7.0 4.5 3.7 2.3 3.7 2.3 3.7 2.3 3.7 2.3 3.7 2.3 3.7 2.3 3.7 3.7 3.7 3.7 3.7 3.7 3.7 3	40 17 19 21 17 28 19 11 2 3 0 -7 40 37 Lg 65 25 70t 35 48 49	9 1 3 2 4 1 5 0 0 0 0 2 7 6 TD 1 1	PUNT RET. Taylor Ortego Duerson Gentry McKinnon Maness BEARS OPPONENTS  FGS Butler BEARS OPPONENTS  DEFENSE (Top 10) Fencik Singletary	78  Ret 25 17 6 0 4 2 54 24  1-19 2/2 2/2 1/1  T 118 113	18 2 0 0 0 0 10 9 20 13 13 2 2 5 8 89	Yds 198 158 4: 4: 4: 503 203 /13 /13 /3
Rushing Passing Penalty 3rd Down: Made/At 3rd Down Pct. 4th Down: Made/At 4th Down Pct. TOTAL NET YARDS Avg. Per Game Total Plays Avg. Per Play NET YARDS RUSHING Avg. Per Game Total Rushes NET YARDS PASSING Avg. Per Game Sacked/Yards Lost Gross Yards Att./Comp.	343 176 145 22 t 85/219 85/13 38.5 583,7 364.8 1085 5.4 172.6 610 3076 192.3 43/227	0pp 236 74 141 21 61/205 27.8 6/16 37.5 258.4 945 4.4 1319 82.4 82.4 359 2816 176.0 64/483 3299 522/249	Payton Suhey McMahon Gentry Thomas Sanders Fuller Gault Perry Tomczak McKinnon Margerum BEARS OPPONENTS  RECEIVING Payton Moorehead Gault Suhey McKinnon Wrightman Margerum	324 115 47 30 31 25 5 5 5 2 1 1 610 359 No 49 35 33 33 31 24 17	155 47 252 166 128 162 162 162 162 162 162 162 162 162 162	1	4.8 4.1 5.4 5.3 4.0 4.2 3.2 3.6 1.4 1.5 0.0 4.5 3.7 21.3 3.7 21.3 3.7 21.3 3.7 21.3 3.7 21.3 3.7 21.3 3.7 21.3 3.7 21.3 3.7 3.7 3.7 3.7 3.7 3.7 3.7 3	40 17 19 21 17 28 19 11 2 3 0 -7 40 37 Lg 65 25 70t 35 48 49 20	9 1 3 2 4 1 5 0 0 0 0 2 7 6 TD 1 1 1 1 2	PUNT RET. Taylor Ortego Duerson Gentry McKinnon Maness BEARS OPPONENTS  DEFENSE (Top 10) Fencik Singletania	78  Ret 25 17 6 0 4 2 54 24  1-19 2/2 2/2 1/1  118 113 78	18. FC 8 2 0 0 0 0 10 9 20 13, 13, 2, 98 89 60	Yds 198 158 4: 4: 4: 503 203 /13 /13 /3
Rushing Passing Penalty 3rd Down: Made/At 3rd Down Pct. 4th Down: Made/At 4th Down Pct. TOTAL NET YARDS Avg. Per Game Total Plays Avg. Per Game Total Rushes NET YARDS RUSHING Avg. Per Game Total Rushes NET YARDS PASSING Avg. Per Game Sacked/Yards Lost Gross Yards Att./Comp. Completion Pct.	343 176 145 22 t 85/219 38.8 t 5/13 38.5 5837 364.8 1085 5.4 2761 172.6 610 3076 192.3 43/227 3303 43/227 3303 43/227 54.9	0pp 236 74 141 21 61/205 27.8 6/16 37.5 4135 258.4 945 4.4 359 2816 176.0 64/483 3299 522/249 47.7	Payton Suhey McMahon Gentry Thomas Sanders Fuller Gault Perry Tomczak McKinnon Margerum BEARS OPPONEN RECEIVING Payton Moorehead Gault Suhey McKinnon McKinnon Mightman Margerum Gentry	324 115 47 30 31 25 5 5 5 2 1 1 610 359 No 49 35 33 33 31 24	155 47 252 160 122 100 100 100 100 100 100 100 100 10	11	4.8 4.1 5.3 4.0 4.2 3.6 1.4 1.5 0.0 7.0 4.5 3.7 2.3 3.7 2.3 3.7 2.3 3.7 2.3 3.7 2.3 3.7 2.3 3.7 3.7 3.7 3.7 3.7 3.7 3.7 3	40 17 19 21 17 28 19 11 2 3 0 -7 40 37 Lg 65 25 70t 35 48 49	9 1 3 2 4 1 5 0 0 0 0 2 7 6 TD 1 1	PUNT RET. Taylor Ortego Duerson Gentry McKinnon Maness BEARS OPPONENTS FGs BUtler BEARS OPPONENTS  DEFENSE (Top 10) Fencik Singletary Marshall Wilson	78  Ret 25 17 6 0 4 2 54 24  1-19 2/2 2/2 1/1  T 118 113 78 69	18. FC 8 2 0 0 0 0 10 9 20 13, 13, 2, 98 89 60 54	Yds 198 158 41 42 503 203 //13 //3 A 20 24 18 15
Rushing Passing Penalty 3rd Down: Made/At 3rd Down Pct. 4th Down: Made/At 4th Down: Made/At 4th Down: Made/At 4th Down: Pct. 4th Down: Made/At 4	343 176 145 22 t 85/219 38.8 t 5/13 38.5 5837 364.8 1085 5.4 2761 172.6 610 3076 192.3 43/227 3303 43/227 54.9 16	0pp 236 74 141 21 61/205 27.8 6/16 37.5 258.4 945 4.4 1319 82.4 359 2816 176.0 64/483 3299 522/249 47.7 34	Payton Suhey McMahon Gentry Thomas Sanders Fuller Gault Perry Tomczak McKinnon Margerum BEARS OPPONENTS  RECEIVING Payton Moorehead Gault Suhey McKinnon Wrightman Margerum	324 115 47 30 31 25 5 24 5 5 2 1 1 610 359 8 9 35 33 33 31 24 49 35 32 49 35 35 31 31 35 35 36 36 37 37 37 37 37 37 37 37 37 37 37 37 37	155 47 252 166 125 160 160 160 160 160 160 160 160 160 160	11	4.8 4.1 5.4 4.0 4.2 3.2 3.6 1.4 1.5 0.0 7.0 4.5 3.7 21.3 8.9 9.9 9.7 10.2	40 17 19 21 17 28 19 11 2 3 0 -7 40 37 45 25 70t 48 49 20 30	9 1 3 2 4 1 5 0 0 0 0 2 7 6 TD 2 1 1 1 7	PUNT RET. Taylor Ortego Duerson Gentry McKinnon Maness BEARS OPPONENTS  BULLET BEARS OPPONENTS  DEFENSE (Top 10) Fencik Fencik Singletary Marshall Wilson	78  Ret 25 17 6 0 4 2 54 24  1-19 2/2 2/2 1/1  T 118 113 78 69 64	18 8 2 0 0 0 0 10 9 20 13, 2, 5 8 89 60 54 55	Yds 198 158 41 42 503 203 //13 //3 A 20 24 18 15 9
Rushing Passing Penalty 3rd Down: Made/At 3rd Down Pct. 4th Down: Made/At 4th Down Pct. TOTAL NET YARDS Avg. Per Game Total Plays Avg. Per Play NET YARDS RUSHING Avg. Per Game Total Rushes NET YARDS PASSING Avg. Per Game Sacked/Yards Lost Gross Yards Att./Comp. Completion Pct. Had Intercepted PUNTS/AVERAGE	343 176 145 221 185/219 38.8 15/13 38.5 5837 364.8 276 172.6 610 3076 192.6 43/2/27 3303 43/2/27 3303 43/2/27 54.9 16 68/42.4	0pp 236 74 141 21 61/205 27.8 6/16 37.5 258.4 945 4.4 1319 82.4 359 2816 176.0 64/483 329 22/249 47.7 34 90/40.4	Payton Suhey McMahon Gentry McMahon Gentry Thomas Sanders Fuller Gault Perry Tomczak McKinnon Margerum BEARS OPPONENTS  RECEIVING Payton Moorehead Gault Suhey McKinon Margerum Gentry Mrightman Margerum Gentry Thomas	324 115 47 30 31 25 5 2 4 5 5 2 1 1 610 359 8 8 9 35 33 33 31 25 49 35 35 35 35 35 35 36 36 37 37 37 37 37 37 37 37 37 37 37 37 37	155 47 255 47 255 160 125 160	11	4.8 4.1 5.4 4.0 4.2 3.2 3.6 1.4 1.5 7.0 7.0 4.5 3.7 21.3 8.9 7.9 9.9 11.2 5.4 9.0	40 17 19 21 17 28 19 11 2 3 3 0 -7 40 37 Lg 65 25 70t 35 48 49 20 30 15	9 1 3 2 4 1 5 0 2 0 0 0 2 7 6 1 1 1 7 1 1 2 0 0	PUNT RET. Taylor Ortego Duerson Gentry McKinnon Maness BEARS OPPONENTS  FGs Butler BEARS OPPONENTS  DEFENSE (Top 10) Fencik Singletail Wilson Duerson Frazier	78  Ret 25 17 6 0 4 2 54 24  1-19 2/2 2/2 1/1  T 118 113 78 69 64 52	18 8 2 0 0 0 0 10 9 20 13 13 2 13 8 8 9 6 0 5 4 4 5 5 5 4 5	Yds 198 41 42 42 503 203 7 13 7 8 8 9 7
Rushing Passing Penalty 3rd Down Pct. 4th Down Pct. 4th Down Pct. 4th Down Pct. TOTAL NET YARDS Avg. Per Game Total Plays Avg. Per Play NET YARDS RUSHING Avg. Per Game Total Rushes NET YARDS PASSING Avg. Per Game Sacked/Vards Lost Gross Yards Att./Comp. Completion Pct. Had Intercepted PUNTS/AVERAGE NET PUNTING AVG.	343 176 145 22 t 85/219 38.8 t 5/13 38.5 5837 364.8 1085 5.4 172.6 610 3076 192.3 43/227 3303 43/227 54.9 16 68/42.4 68/35.1	0pp 236 74 141 21 61/205 6/16 37.5 4135 258.4 945 4.4 1319 82.4 359 2816 176.0 64/483 3299 522/249 47.7 34 90/40.4	Payton Suhey McMahon Gentry Thomas Sanders Fuller Gault Perry Tomczak McKinnon Margerum BEARS Ogorowa Moriehead Gault Suhey McKinnon Wrightman Margerum Gentry Thomas Maness	324 115 47 30 31 25 24 5 5 2 1 1 610 359 No 49 353 33 31 24 17 5 5	155 47 47 255 166 125 166 167 17 18 18 17 18 18 18 18 18 18 18 18 18 18 18 18 18	11	4.8 4.1 5.4 4.0 4.2 3.2 3.6 1.1 1.5 0.0 7.0 4.5 3.7 1.5 1.7 1.7 1.7 1.7 1.7 1.7 1.7 1.7	40 17 19 21 17 28 19 11 2 3 0 -7 40 37 Lg 65 25 70t 35 48 49 20 30 15 34	9 1 3 2 4 4 1 5 5 0 2 2 0 0 0 27 6 6 TD 2 1 1 1 2 0 0 0 0 0 0	PUNT RET. Taylor Ortego Duerson Gentry McKinnon Maness BEARS OPPONENTS  BULLET BEARS OPPONENTS  DEFENSE (Top 10) Fencik Fencik Singletary Marshall Wilson	78  Ret 25 17 6 0 4 2 54 24  1-19 2/2 2/2 1/1  T 118 113 78 69 64 52 44	18 8 2 0 0 0 0 10 9 20 13, 2, 5 8 89 60 54 55	Yds 198 158 41 42 503 203 //13 //3 A 20 24 18 15 9

PASSING	Att	Cmp	Yds	Cmp%	Yd/Att	TD	TD%	Int	Int%	Lg	Sack/Lost	Rating
McMahon	313	178	2392	56.9	7.64	15	4.8	- 11	3.5	70t	26/125	82.8
Fuller	107	53	777	49.5	7.26	1	0.9	5	4.7	69	17/102	57.0
Payton	5	3	96	60.0	19.2	1	20.0	0	0.0	50	0/0	143.8
Tomczak	6	2	33	33.3	5.5	0	0.0	0	0.0	24	0/0	52.8
Buford	- 1	1	5	100.0	5.0	0	0.0	0	0.0	5	0/0	96.1
BEARS	432	237	3303	54.9	7.65	17	3.9	16	3.7	70	43/227	75.6
OPPONENTS	5522	249	3299	47.7	6.3	16	3.1	34	6.5	90t	64/483	52.4

6

16

Perry

BEARS

4 4.0

237 3303 13.9

OPPONENTS 249 3299 13.2 90t

70 17

PUNTING	No '	Yds	Αv	g	Ne	t 1	гв	In	Lg	В
Buford	68 2	870	42.	2	35.	1 '	14	18	69	- 1
BEARS	69 2	B70	41.	6	35.	1	14	18	69	1
OPPONENTS	90 36	339	40.	4 3	33.	5	6	11	75	1
INTS	No		ds		vg		Lg		TD	
Frazier	6		19		9.8		33		1	
Duerson	5		58		1.6		25		0	
Fencik	5		38		7.6		22		0	
Marshall	4		27		5.4		14		0	
Richardson	4		74		3.5		90		1	
Wilson	3		35		1.7		23		1	
Taylor	3		28	9	9.3		18		0	
Dent	2		10		5		9		1	
Singletary	1		23		3.0		23		0	
Rivera	1		4		4.0		4		0	
BEARS	34		12		5.1		90		4	
OPPONENTS	46		99	-	2.2		43		1	
KO RETURNS	No	Υ	ds	А	vg		Lg		TD	
Gault	22	5	77	21	3.2	9	99t		1	
Gentry	18	4	66	2	5.9		94		1	
Taylor	- 1		18	18	3.0		18		0	
McKinnon	1		16	16	6.6		16		0	
Sanders	- 1		10	10	0.0		10		0	
Marshall	0		2	(	0.0		2		0	
BEARS	43	10	89	2	5.3	٤	9t		2	
OPPONENTS	78	18	27	23	3.4		58		0	
PUNT RET.	Ret	FC	Υd	s	Αv	a	Lq	1	D	
Taylor	25	8	19	8	7.		21		0	
Ortego	17	2	15	8	9.	3	23		0	
Duerson	6	0	4	7	7.	8	11		0	
Gentry	0	0	4	7	0.	0	47		0	
McKinnon	4	0	4	4	11.	0	11		0	
Maness	2	0		9	4.	5	5		0	
BEARS	54	10	50	3	9.	3	47		0	
OPPONENTS	24	9	20	3	8.	5	29		0	
							_			
FGs Butler	1-19 2/2		<b>-29</b> /13		/14		3/6		<b>50+</b> 0/3	
BEARS	2/2		/13				3/6		0/3	
OPPONENTS	1/1		/3		/14 /6		3/5		1/4	
01.101121110	.,.	_		Ŭ	, .		0,0		.,-	
DEFENSE										
(Top 10)	T	S	Α		FF	FR	PI	0 :	Sa	Int
Fencik	118	98	20	)	0	1	15	5 (	0.0	5
Singletary	113	89	24		0	3	5		3.0	1
Marshall	78	60	18		2	1	4		6.0	4
Wilson	69	54	15		0	2	5		1.5	3
Duerson	64	55	9		1	1	10		2.0	5
Frazier	52	45	7		0	0	2		0.0	6
McMichael	44	39	5		0	1	2		3.0	0
Richardson	41	37	4		2	1	2		0.0	4
Dent	38	33	5		7	2	7		7.0	2
Hampton	32	26	6		2	3	4		5.5	0

Black box indicates World Championship.

SACKS: Dent 17.0, Wilson 11.5, McMichael 8.0,

Marshall 6.0, Hampton 5.5, Perry 5.0, Singletary 3.0, Waechter 2.5, Duerson 2.0, Keys 2.0, Hartenstine 1.0, Rivera 0.5
TEAM 64.0, OPPONENTS 43.0

USUA	LSTARTERS	RANKINGS							
Offense	Defense	Team Stats	Bears	Avg	Rank				
WR Willie Gault	RE Richard Dent	Total Yards	5837	364.8	7				
T Jim Covert	RT William Perry	Rushing Yards	2761	172.6					
LG Mark Bortz	LT Steve McMichael	Passing Yards	3076	192.3	20				
C Jay Hilgenberg	LE Dan Hampton	Points Scored	456	28.5					
RG Tom Thayer	WLB Wilbur Marshall								
RT Keith Van Horne	MLB Mike Singletary		Орр	Avg	Rank				
E Emery Moorehead	SLB Otis Wilson	Total Yards	4135	258.4					
WR Dennis McKinnon	RCB Leslie Frazier	Rushing Yards	1319	82.4					
QB Jim McMahon	LCB Mike Richardson	Passing Yards	2816	176.0	3				
RB Walter Payton	SS Dave Duerson	Points Scored	198	12.4					
FR Matt Subov	FS Gary Fencile								

27

17

Tot 352

187

0 66

Ω 30

Ω 30

0 18

0 18

0 12

0 12

0 12

0 6

0 6

0 6

0 6

0 6

2

0

n 10

TD

0

18

6



# 1986 CHICAGO BEARS STATISTICS

Score by Period

BEARS

OPPONENTS

SCORING

Butler

Payton

Sanders

Tomczak

Marshall

Anderson

McMahon

Hampton

BEARS

RUSHING

Payton

Suhey

Sanders

Thomas

McMahon

Anderson

Tomczak

Gentry

Gault

Flutie

Fuller

Perry

Buford

BEARS

Gault

Payton

Suhey

Ortego

OPPONENTS 427 1463 3.4 33 4

RECEIVING

Moorehead

McMichael

Moorehead

Barnes

Flutie

Ortego

Suhey

Gentry

Gault

88 84 82 92

8 3 N

0 0 2

0

0 0 0

0

0

38 21 12 5 36/38 28/41 2 352 OPPONENTS 20 4 12 4 19/20 16/22 0 187 Yds

Avg Lq TD

42 41 8

4.0 19

-13.0 -13 0

> 4.5 75t 21

> 11.0 29 0

12.5 41 0

20.0 58t

13.5 14 0

4.5 18

9.0

2

0

0 0

0 0 0 0

11

5 0.5.0

5 5 0 0

3 1 0 2

3 3 0 0

2 0 2 0

Ω 0 0 0

No

321

84 270 3.2 17 2

27 224 8.3 75t 5

56 224 4.0 23 0

22 152 6.9 23

35 146 4.2

23 117 5.1 16 3

11 103 9.4 29

8 79 9.9 33 0

8 30 3.8

Nο PhY Avg

42 818 19.5 53t

37 382 10.3 57 3

26 390 15.0 85

24 235 9.8 58 0

23 430 18.7 58t

606 2700

36

-1 -1.0 -1 0

-13

35 36 65 51

TDs:Ru-Pa-R K-PAT FG S Pts
0 0 0 036/3828/41 0 120

Record: 14-2, .875
1st Place, NFC Central
Head Coach: Mike Ditka

09/28 10/05	W W			CLEVELAND PHILADELPHIA at Green Bay	66,0 65,1 55.5	30
09/22 09/28 10/05	W	25-12			,	-
09/28 10/05	W			at Green Bay	55.5	27
10/05		44-7				<u>_</u> /
	W			at Cincinnati	55,1	46
10/12		23-0		MINNESOTA	63,9	121
10/12	W	20-7		at Houston	46,0	26
10/19	L	7-23		at Minnesota	62,8	51
10/26	W	13-7		DETROIT	62,0	64
11/03	L	17-20		L.A. RAMS	64,8	77
11/09	W	23-3		at Tampa Bay	70,0	97
11/16	W	13-10		at Atlanta	55,5	20
11/23	W	12-10		GREEN BAY	59,2	91
11/30	W	13-10	ot	PITTSBURGH	61,4	25
12/07	W	48-14		TAMPA BAY	52,7	46
12/15	W	16-13		at Detroit	75,6	02
12/21	W	24-10		at Dallas	57,2	56
PLAYO	FF	S				
	L	13-27		WASHINGTON	65,1	141
	10/19 10/26 11/03 11/09 11/16 11/23 11/30 12/07 12/15 12/21 PLAYO	10/19 L 10/26 W 11/03 L 11/09 W 11/16 W 11/23 W 11/30 W 12/07 W 12/15 W 12/21 W PLAYOFF	10/19 L 7-23 10/26 W 13-7 11/03 L 17-20 11/09 W 23-3 11/16 W 13-10 11/23 W 13-10 12/07 W 48-14 12/15 W 16-13 12/12 W 24-10 PLAYOFFS	10/19 L 7-23 10/26 W 13-7 11/03 L 17-20 11/109 W 23-3 11/16 W 13-10 11/23 W 12-10 11/20 W 13-10 ot 12/07 W 48-14 12/15 W 16-13 12/21 W 24-10 PLAYOFES	10/19         L         7-23         at Minnesota           10/26         W         13-7         DETROIT           11/03         L         17-20         L.A. RAMS           11/109         W         23-3         at Tampa Bay           11/16         W         12-10         GREEN BAY           11/20         W         12-10         OF PITTSBURGH           12/07         W         48-14         TAMPA BAY           12/15         W         16-13         at Detroit           12/21         W         24-10         at Dallas           PLAYOFFS*	10/19 L         7-23         at Minnesota         62,8           10/26 W         13-7         DETROIT         62,0           11/03 L         17-20         L.A. RAMS         64,8           11/09 W         23-3         at Tampa Bay         70,0           11/16 W         13-10         at Atlanta         55,5           11/23 W         12-10         GREEN BAY         59,2           11/30 W         13-10 of PITTSBURGH         61,4           12/15 W         16-13         at Detroit         75,6           12/15 W         16-13         at Delroit         75,2           PLAYOFFS

	Bears	Opp
TOTAL FIRST DOWNS	305	241
Rushing	166	67
Passing	118	151
Penalty	21	23
3rd Down: Made/Att	77/207	74/228
3rd Down Pct.	37.0	32.0
4th Down: Made/Att	5/12	11/21
4th Down Pct.	42.0	52.0
TOTAL NET YARDS	5459	4130
Avg. Per Game	341.2	258.1
Total Plays	1045	1002
Avg. Per Play	5.2	4.1
NET YARDS RUSHING	2700	1463
Avg. Per Game	168.8	91.4
Total Rushes	606	427
NET YARDS PASSING	2759	2667
Avg. Per Game	172.4	166.7
Sacked/Yards Lost	24/153	62/503
Gross Yards	2912	3170
Att./Comp.	415/208	513/243
Completion Pct.	50.1	47.4
Had Intercepted	25	31
PUNTS/AVERAGE	70/40.7	100/40.9
NET PUNTING AVG.	70/36.9	100/33.5
PENALTIES/YARDS	98/765	110/861
FUMBLES/BALL LOST	36/22	27/16
TOUCHDOWNS	38	20
Rushing	21	4
Passing	12	12
Returns	5	4

Had Intercepted				50.1	47.4	+	Wrigh	tman	22	241	
				25	3		Gentr	/	19	238	
PUNTS/AVI	ERAGE			40.7	100/40.9		Ander	son	4	80	
NET PUNTI				36.9	100/33.5		Barne	s	4	54	
PENALTIES			98	/765	110/86		Thoma	as	4	18	
FUMBLES/I		OST	3	6/22	27/16	6	Sande	rs	2	18	
TOUCHDOV	VNS			38	20	ם כ	Bortz		1	8	
Rushing				21		4	BEARS	6	208	2912	
Passing				12	12	2	OPPOI	VENTS	S 243	3170	
Returns				5	4	4					
PASSING	Att	Cmp	Yds	Cmp%	Yd/Att	TD	TD%	Int	Int%	Lg	;
Tomczak	151	74	1105	49.0	7.32	2	1.3	10	6.6	85	
McMahon	150	77	995	51.3	6.63	5	3.3	8	5.3	58t	
Fuller	64	34	451	53.1	7.05	2	3.1	4	6.3	50t	
Flutie	46	23	361	50.0	7.85	3	6.5	2	4.3	58t	

Rushing Passing Returns	Rushing 21 4 BEARS Passing 12 12 OPPONENTS		208 5 243	8 <b>2912</b> <b>3170</b>	14.0	8 <b>85</b> <b>65t</b>							
PASSING	Att	Стр	Yds	Cmp%	Yd/Att	TD	TD%	Int	Int%	Lg	Sack/Lo	st	Rating
Tomczak	151	74	1105	49.0	7.32	2	1.3	10	6.6	85	4/30	)	50.2
McMahon	150	77	995	51.3	6.63	5	3.3	8	5.3	58t	6/40	)	61.4
Fuller	64	34	451	53.1	7.05	2	3.1	4	6.3	50t	8/53	3	60.1
Flutie	46	23	361	50.0	7.85	3	6.5	2	4.3	58t	6/30	)	80.1
Payton	4	0	0	0.0	0.00	0	0.0	1	25.0	0	0/0		0.0
BEARS	415	208	2912	50.1	7.02	12	2.9	25	6.0	85	24/15	3	57.6
OPPONENTS	513	243	3170	47.7	6.18	12	2.3	31	6.0	65t	62/50	03	49.9

ı	PUNTING	No	Yds	Avg	Net	TB	In	Lg	В
	Buford	692	2850	41.3	36.9	8	19	59	1
	BEARS	70	2850	40.7	36.9	8	19	59	1
	OPPONENTS	1004	1090	40.9	33.5	13	17	59	1

INTS	No	Yds	Avg	Lg	TD
Richardson	7	69	9.9	32	0
Duerson	6	139	23.2	38	0
Marshall	5	68	13.6	58t	1
Fencik	3	37	12.3	24	0
Jackson	3	0	0.0	0	0
Wilson	2	31	15.5	21	0
McMichael	- 1	5	5.0	5	0
Gayle	1	13	13.0	13	0
Singletary	1	3	3.0	3	0
Phillips	1	6	6.0	6	0
Bell	1	-1	-1.0	-1	0
BEARS	31	370	11.9	58t	1
OPPONENTS	25	115	4.6	22	1
KO RETURNS	No	Yds	Avg	Lg	TD

KU RETURNS	NO	Yas	Avg	Lg	IL
Sanders	22	399	18.1	44	(
Gentry	20	576	28.8	91t	1
Anderson	4	26	6.5	13	(
Barnes	3	94	31.3	85t	
Gault	1	20	20.0	20	(
BEARS	50	1115	22.3	91t	2
OPPONENTS	64	1376	21.5	55	0

PUNT RET.	Ret	FC	Yds	Avg	Lg	TD
Barnes	57	9	482	8.5	35	0
BEARS	57	9	482	8.5	35	0
OPPONENTS	23	14	110	4.8	15	

FGs	1-19	20-29	30-39	40-4	9 50+
Butler	1/1	11/14	9/12	6/8	1/6
BEARS	1/1	11/14	9/12	6/8	1/6
OPPONENTS	0/0	5/6	3/4	4/6	4/6

#### DEFENSE (Top 10) s Α FF FR PD Sa Int Fencik 130 67 63 10 129 68 61

1.0 3 Singletary 9 2.0 109 61 48 0 2 12 7.0 6 Duerson 60 45 3 Marshall 105 4 6 5.5 5 Wilson 104 52 52 1 3 4 8.0 2 McMichael 87 50 37 2 3 8.5 Perry 84 51 33 2 0 5.0 0 Dent 75 30 45 4 0 5 11.5 0 30 42 Hampton 72 1 2 9.5 0 Richardson 68 46 22 1 0 17 0.0 7 SACKS: Dent 11.5, Hampton 9.5, McMichael

8.5, Wilson 8.0, Duerson 7.0, Marshall 5.5, Perry 5.0, Singletary 2.0, Harris 2.0, Fencik 1.0, Hartenstine 1.0, Rivera 1.0 TEAM 62.0. OPPONENTS 24.0

USUAI	STARTERS	RANKINGS						
Offense	Defense	Team Stats	Bears	Avg	Rank			
WR Willie Gault	RE Richard Dent	Total Yards	5459	341.2	7			
LT Jim Covert	RT William Perry	Rushing Yards	2700	168.8	1			
LG Mark Bortz	LT Steve McMichael	Passing Yards	2759	172.4	20			
C Jay Hilgenberg	LE Dan Hampton	Points Scored	352	22.0				
RG Tom Thayer	WLB Wilbur Marshall							
RT Keith Van Horne	MLB Mike Singletary		Орр	Avg	Rank			
TE Emery Moorehead	SLB Otis Wilson	Total Yards	4130	258.1	1			
WR Keith Ortego	RCB Jackson/Phillips	Rushing Yards	1463	91.4	2			
QB Mike Tomczak	LCB Mike Richardson	Passing Yards	2667	166.7	2			
RB Walter Payton	SS Dave Duerson	Points Scored	187	11.7				
FB Matt Suhev	FS Garv Fencik							



#### 1987 CHICAGO BEARS STATISTICS

#### Record: 11-4, .733

09/14	W	34-19	N.Y. GIANTS	65,704
09/20	W	20-3	TAMPA BAY	63,551
09/27	С	ancelled		at Detroit
10/04	W	35-3	at Philadelphia	4,074
10/11	W	27-7	MINNESOTA	32,113
10/18	L	17-19	NEW ORLEANS	46,813
10/25	W	27-26	at Tampa Bay	70,747
11/01	W	31-28	KANSAS CITY	63,498
11/08	W	26-24	at Green Bay	53,320
11/16	L	29-31	at Denver	75,783
11/22	W	30-10	DETROIT	63,357
11/29	W	23-10	GREEN BAY	61,638
12/06	W	30-24	at Minnesota	62,331
12/14	L	0-41	at San Francisco	63,509
12/20	L	21-34	SEATTLE	62,518
12/27	W	6-3	at L.A. Raiders	78,019
PLAY0	FF	S		
01/10	L	17-21	WASHINGTON	58,153

	Bears	Opp
TOTAL FIRST DOWNS	319	261
Rushing	121	77
Passing	156	158
Penalty	42	26
3rd Down: Made/Att	73/204	80/226
3rd Down Pct.	35.7	35.3
4th Down: Made/Att	12/23	2/13
4th Down Pct.	52.1	15.3
TOTAL NET YARDS	5044	4215
Avg. Per Game	336.3	281.0
Total Plays	1026	989
Avg. Per Play	4.9	4.3
NET YARDS RUSHING	1954	1413
Avg. Per Game	130.3	94.2
Total Rushes	485	412
NET YARDS PASSING	3090	2802
Avg. Per Game	206.0	186.8
Sacked/Yards Lost	48/330	70/484
Gross Yards	3420	3286
Att./Comp.	493/272	507/255
Completion Pct.	55.2	50.3
Had Intercepted	24	13
PUNTS/AVERAGE	62/39.9	86/39.6
NET PUNTING AVG.	62/31.3	86/32.4
PENALTIES/YARDS	103/821	120/1103
FUMBLES/BALL LOST	33/20	37/11
TOUCHDOWNS	42	33
Rushing	13	5
Passing	23	24
Returns	6	4

Score by Period	1	2	3	4	OT	Tot
BEARS	72	126	59	99	0	356
OPPONENTS	75	91	67	49	0	282

SCORING	TDs:	Ru	-Pa	-R	K-PAT	FG	s	Pts
Butler	0	0	0	0	28/30	19/28	0	85
Gault	7	0	7	0			0	42
Anderson	6	3	3	0			0	36
W. Payton	5	4	1	0			0	30
McKinnon	3	0	1	2			0	18
Boso	2	0	2	0			0	12
Gentry	2	0	1	1			0	12
McMahon	2	2	0	0			0	12
Gayle	1	0	0	1			0	6
Moorehead	1	0	1	0			0	6
Morris	1	0	1	0			0	6
Sanders	1	-1	0	0			0	6
Tomczak	1	-1	0	0			0	6
Others	10	2	6	2	10/10	3/4	0	79
BEARS	42	13	23	6	38/40	22/32	0	356
OPPONENTS	33	5	24	4	30/33	18/31	0	282

RUSHING	NO	Yas	Avg	Lg	Iυ
Anderson	129	586	4.5	38t	3
W. Payton	146	533	3.7	17	4
Sanders	23	122	5.3	17	1
McMahon	22	88	4.0	13	2
Thomas	25	88	3.5	18	0
Tomczak	18	54	3.0	10	- 1
Gentry	6	41	6.8	12	0
Suhey	7	24	3.4	6	0
Gault	2	16	8.0	9	0
Harbaugh	4	15	3.8	9	0
Marshall	1	1	1.0	1	0
Perry	1	0	0.0	0	0
Others	101	386	3.8	28	2
BEARS	485	1954	4.0	38t	13
OPPONENTS	412	1413	3.4	25	5

McKinnon	27	406	15.0	33	- 1
Moorehead	24	269	11.2	27	- 1
Morris	20	379	19.0	42t	- 1
Boso	17	188	11.1	31	2
Gentry	17	183	10.8	38t	- 1
Suhey	7	54	7.7	12	0
Sanders	3	53	17.7	25	0
Others	42	499	11.9	28	6

No Yds Avg

467 9.9

35 705 20.1 56t

272 3420 12.6 59t

33 217 6.6

59t 3

75t 24

7

23

47

OPPONENTS 255 3286 12.9

RECEIVING

Anderson

W. Payton

Gault

BEARS

PASSING	Att	Cmp	Yds	Cmp%	Yd/Att	TD	TD%	Int	Int%	Lg	Sack/Lost	Rating
McMahon	210	125	1639	59.5	7.80	12	5.7	8	3.8	59t	22/136	87.4
Tomczak	178	97	1220	54.4	6.85	5	2.8	10	5.6	56t	9/59	62.0
Harbaugh	- 11	8	62	72.7	5.64	0	0.0	0	0.0	21	4/45	86.2
W. Payton	- 1	0	0	0.0	0.00	0	0.0	- 1	100.0	0	0/0	0.0
Others	93	42	799	45.1	5.37	6	6.5	5	5.4	28	13/90	62.4
BEARS	493	272	3420	55.2	6.94	23	4.7	24	4.9	59t	48/330	72.2
OPPONENTS	S 507	255	3286	50.3	6.48	24	4.7	13	2.6	75t	70/484	76.1

FS Dave Duerson

Defense

PUNTING	No	Yds	Avg	Net	TB	In	Lg	В
Barnhardt	6	236	39.3		0	2	50	0
Brown	18	742	41.2	29.2	4	4	58	1
Wagner	36	1461	40.6	32.1	4	9	71	1
BEARS	62	2439	39.3	31.3	8	15	71	2
OPPONENTS	86	3408	39.6	32.4	7	16	60	1

INTS	No	Yds	Avg	Lg	TD
Duerson	3	0	0.0	0	0
Rivera	2	19	9.5	15	0
Phillips	2	1	0.5	- 1	0
Douglass	2	0	0.0	0	0
Gayle	- 1	20	20.0	20t	1
V. Jackson	1	0	0.0	0	0
Others	2	29	14.5	23t	1
BEARS	13	69	5.3	23t	2
OPPONENTS	24	334	13.9	70t	1

KU RETURNS	NO	Yas	avg	Lg	Iυ
Gentry	25	621	24.8	88t	1
Sanders	20	349	17.5	42	0
T. Bell	- 1	18	18.0	18	0
Suhey	- 1	9	9.0	9	0
Others	10	196	19.6	37	0
BEARS	57	1193	20.9	88t	1
ODDONENTO	EO	10E4	10.2	42	

PUNT RET.	Ret	FC	Yds	Avg	Lg	TD
McKinnon	40	4	405	10.1	94t	2
Duerson	1	- 1	10	10.0	10	0
Others	9	- 1	69	7.7	16	0
BEARS	50	6	484	9.7	94t	2
OPPONENTS	26	7	339	13.0	83t	1

FGs	1-19	20-29	30-39	40-49	50÷
Butler	0/0	11/11	5/5	1/6	2/6
Lashar	0/0	3/3	0/0	0/1	0/0
BEARS	0/0	14/14	5/5	1/7	2/6
OPPONENTS	0/0	6/8	4/9	8/13	0/1
Rutler-(24G	25G)(	50N 551	naaa	47N)(2	7G 52

(47N,48N,27G,29G,24G,52G)(42G)(31G,37G,29G) (21G,27G,52G)(23G,26G,30G)(40N)(53N,48N) (38G.30G) Lashar:()()()(42N.26G.27G)(22G)

OPPONENTS:()(43G,46N)(42N,27G)(31N) (33N,48G,31G,42G,21G)(46G,37G)(35N) (39N,26N,47G)(27G)(36G)(42N,32G,50N,37N) (26N,27G)(20G,45G)(45G,29G)(48G,44N,46N)

(Top 10)	T	S	Α	FF	FR	PD	Sa	lı
Duerson	116	63	53	-1	-1	5	2.0	3
Singletary	108	55	53	3	1	4	2.0	(
Marshall	93	53	40	2	1	6	5.0	(
Bell	72	40	32	1	1	2	1.0	(
McMichael	57	29	38	1	0	2	7.5	(
Perry	55	25	30	0	0	2	3.0	(
Wilson	44	17	27	0	0	2	6.5	(
V. Jackson	39	19	20	2	0	12	0.0	
Rivera	38	18	20	0	0	2	1.0	2
Dent	34	18	16	4	1	3	13.5	(

SACKS: Dent 13.5, McMichael 7.5, Wilson 6.5, Marshall 5.0, Hampton 3.5, Perry 3.0, Duerson 2.0, Singletary 2.0, Bell 1.0, Rivera 1.0, Harris 1.0 TEAM 70.0, OPPONENTS 48.0

	USUAL STARTERS
Offense	1
WR Willie Gault	RE

..... Richard Dent LT ..... Jim Covert RT..... William Perry LT ..... Steve McMichael C...... Jay Hilgenberg LE ..... Dan Hampton RG ..... Tom Thayer WLB ...... Wilbur Marshall RT..... Keith Van Horne MLB..... Mike Singletary TF ...... Emery Moorehead SLB...... Otis Wilson WR.....Ron Morris RCB...... Vestee Jackson QB .......... J. McMahon/M. Tomczak LCB...... Mike Richardson RB ...... Walter Payton SS Todd Rell

	RANKINGS		
Team Stats	Bears	Avg	Rank
Total Yards	5044	336.3	12
Rushing Yards	1954	130.3	13
Passing Yards	3090	206.0	12
Points Scored	356	23.7	

	Орр	Avg	Rank
Total Yards	4215	281.0	2
Rushing Yards	1413	94.2	1
Passing Yards	2802	186.8	7
Points Scored	282	18.8	

FB..... Neal Anderson

TD

0

PUNTING

Wagner

BEARS

INTS

Tate

Jackson



No Yds Avg Net TB In Lg B

79 3282 41.5 33.4 10 18 70 0

79 3282 41.5 33.4 10 18 70 0 OPPONENTS 90 3622 40.2 34.8 10 29 62 0

#### 1988 CHICAGO BEARS STATISTICS

Record: 12-4, .750
1st Place, NFC Central
Hoad Coach, Mike Ditka

ı				
	09/04W	34-7	MIAMI	63,330
ı	09/11 W	17-13	at Indianapolis	60,503
ı	09/18 L	7-31	MINNESOTA	63,990
	09/25 W	24-6	at Green Bay	56,492
	10/02 W	24-3	BUFFALO	62,793
	10/09 W	24-7	at Detroit	64,526
	10/16 W	17-7	DALLAS	64,759
	10/24 W	10-9	SAN FRANCISCO	65,293
	10/30 L	7-30	at New England	60,821
	11/06 W	28-10	TAMPA BAY	56,892
	11/13 W	34-14	at Washington	52,418
	11/20 W	27-15	at Tampa Bay	67,070
	11/27 W	16-0	GREEN BAY	62,026
	12/05 L	3-23	at L.A. RAMS	65,579
	12/11 W	13-12	DETROIT	55,010
	12/19 L	27-28	at Minnesota	62,067
	PLAYOFF	S		
	12/31 W	20-12	PHILADELPHIA	65,534
	01/08 L	3-28	SAN FRANCISCO	64,830

	Bears	Opp
TOTAL FIRST DOWNS	303	264
Rushing	137	76
Passing	134	158
Penalty	32	30
3rd Down: Made/Att	91/217	68/216
3rd Down Pct.	41.9	31.4
4th Down: Made/Att	7/17	8/18
4th Down Pct.	41.1	44.4
TOTAL NET YARDS	5317	4360
Avg. Per Game	332.3	272.5
Total Plays	1040	977
Avg. Per Play	5.1	4.5
NET YARDS RUSHING	2319	1326
Avg. Per Game	144.9	82.9
Total Rushes	555	389
NET YARDS PASSING	2998	3034
Avg. Per Game	187.4	189.6
Sacked/Yards Lost	24/175	43/365
Gross Yards	3173	3399
Att./Comp.	461/248	545/245
Completion Pct.	53.8	45.0
Had Intercepted	15	26
PUNTS/AVERAGE	79/41.5	90/40.2
NET PUNTING AVG.	79/33.4	90/34.8
PENALTIES/YARDS	88/644	102/804
FUMBLES/BALL LOST	37/19	17/9
TOUCHDOWNS	38	25
Rushing	25	5
Passing	13	18
Returns	0	2

PASSING	Att	Cmp	Yds	Cmp%	Yd/Att	TD	TD%	Int	Int%	Lg	Sack/Lost	Rating
McMahon	192	114	1346	59.4	7.01	6	3.1	7	3.6	63t	13/79	76.0
Tomczak	170	86	1310	50.6	7.71	7	4.1	6	3.5	76t	5/47	75.4
Harbaugh	97	47	514	48.5	5.30	0	0.0	2	2.1	56	6/49	55.9
Anderson	1	0	0	0.0	0.00	0	0.0	0	0.0	0	0/0	39.6
Wagner	1	1	3	100.0	3.00	0	0.0	0	0.0	3	0/0	79.2
BEARS	461	248	3173	53.8	6.88	13	2.8	15	3.3	76t	24/175	71.4
OPPONENTS	545	245	3399	45.0	6.24	18	3.3	26	4.8	80t	43/365	56.7

Score by Period	1	2	3	4	OT	Tot
BEARS	77	131	42	62	0	312
OPPONENTS	49	56	50	60	0	215

SCORING	TDs:	Ru-	Pa	-R	K-PAT	FG	S	Pts
Butler	0	0	0	0	37/38	15/19	0	82
Anderson	12	12	0	0			0	72
Gentry	4	1	3	0			0	24
McKinnon	4	1	3	0			0	24
McMahon	4	4	0	0			0	24
Morris	4	0	4	0			0	24
Sanders	3	3	0	0			0	18
Moorehead	2	0	2	0			0	12
Suhey	2	2	0	0			0	12
Harbaugh	1	1	0	0			0	6
Muster	1	0	1	0			0	6
Tomczak	1	1	0	0			0	6
McMichael	0	0	0	0			1	2
BEARS	38	25	13	0	37/38	15/19	1	312
OPPONENTS	25	5	18	2	22/25	13/22	2	215
RUSHING	N	0	Υd	s	Avg	Lg		ΓD
Anderson	24	q	110	6	44	80t		12

OPPONENTS	389	1326	3.4	32	5
BEARS	555	2319	4.3	80t	25
Wagner	2	0	0.0	0	0
Kozlowski	1	3	3.0	3	C
Davis	1	3	3.0	3	C
Thomas	5	20	4.0	8	0
McKinnon	3	25	8.3	12	1
Tomczak	13	40	3.1	17	1
Morris	3	40	13.3	21	0
Gentry	7	86	12.3	58t	1
McMahon	26	104	4.0	16	4
Harbaugh	19	110	5.8	19	1
Muster	44	197	4.5	15	C
Suhey	87	253	2.9	19	2
Sanders	95	332	3.5	20t	3

RECEIVING

McKinnon

No

45

OPPONENTS	245	3399	13.9	80t	18
BEARS	248	3173	12.8	76t	13
Kozlowski	3	92	30.7	50	0
Boso	6	50	8.3	15	0
Sanders	9	94	10.4	39	0
Moorehead	14	133	9.5	28	2
Thornton	15	135	9.0	19	0
Davis	15	220	14.7	36	0
Suhey	20	154	7.7	29	0
Muster	21	236	11.2	40t	- 1
Morris	28	498	17.8	63t	4
Gentry	33	486	14.7	45	3
Anderson	39	3/1	9.5	36	U

Yds Avg

704 15.6

236	11.2	4Ut	- 1			
154	7.7	29	0	DEFENSE		
220	14.7	36	0	(Top 10)	т	
135	9.0	19	0	Singletary	170	_
133	9.5	28	2	Duerson	105	
94	10.4	39	0	McMichael	88	
50	8.3	15	0	Hampton	88	
92	30.7	50	0	Rivera	88	
173	12.8	76t	13	Douglass	76	
399	13.9	80t	18	Morrissey	68	
				Jackson	62	
				Dent	61	
	Sack/I	oot D	ating	Richardson	60	

TD

76t 3

0	24	Duerson	2	18	9.0	18	0	
0	24	Richardson	2	15	7.5	15	0	
0	18	Krumm	2	14	7.0	14	0	

No Yds Avg

8 94 11.8

Morrissey	3	13	4.3	13	0
Duerson	2	18	9.0	18	0
Richardson	2	15	7.5	15	0
Krumm	2	14	7.0	14	0
Rivera	2	0	0.0	0	0
Douglass	1	35	35.0	35	0
Singletary	1	13	13.0	13	0
Gayle	1	0	0.0	0	0
BEARS	26	237	9.1	46	0
OPPONENTS	15	175	11.7	94t	1

KO RETURNS	No	Yds	Avg	Lg	TD
Gentry	27	578	21.4	51	0
Sanders	13	248	19.1	38	0
Muster	3	33	11.0	15	0
Kozlowski	2	37	18.5	24	0
BEARS	45	896	19.9	51	0
OPPONENTS	56	1130	20.2	51	0

PUNT RET.	Ret	FC	Yds	Avg	Lg	TD
McKinnon	34	8	277	8.1	23	C
Davis	3	- 1	17	5.7	13	0
Kozlowski	- 1	0	0	0.0	0	0
BEARS	38	9	294	7.7	23	C
OPPONENTS	40	9	447	11.2	64	C

FGs	1-19	20-29	30-39	40-49	9 50+
Butler	1/1	4/4	7/8	3/6	0/0
BEARS	1/1	4/4	7/8	3/6	0/0
OPPONENTS	0/0	7/7	3/5	2/8	1/2
Butler:(40N,	44N)(	40G,37	N)()(350	G)(22G	)(37G)

(21G,42N)(18G)()()(32G,24G)(36G,43G)()(39G) (35G,32G)(20G,45G) OPPONENTS:()(38G,53G)(37G)()(28G,46N)

()()(42N,35N)(51N)(35G)(44N,45G,40N)() (27G,37N,23G)(48N,43N)(25G,27G,22G)(25G,44G)

(IOP IU)	- 1	S	Α	FF	FR	PD	Sa	Int
Singletary	170	89	81	0	1	3	1.0	1
Duerson	105	57	48	2	0	6	1.0	2
McMichael	88	54	34	1	2	1	11.5	0
Hampton	88	50	38	0	0	3	9.5	0
Rivera	88	45	43	1	0	3	2.0	2
Douglass	76	43	33	0	2	11	0.0	1
Morrissey	68	26	42	0	1	5	0.0	3
Jackson	62	40	22	0	0	22	0.0	8
Dent	61	31	30	3	1	2	10.5	0
Richardson	60	40	20	0	0	30	0.0	2

SACKS: McMichael 11.5, Dent 10.5, Hampton 9.5, Harris 3.5, Chapura 2.0, Rivera 2.0, Duerson 1.0, Johnson 1.0, Singletary 1.0, Smith 1.0 **TEAM** 43.0, **OPPONENTS** 24.0

USUAL S	TARTERS	RANKINGS					
Offense	Defense	Team Stats	Bears	Avg	Rank		
WRDennis Gentry	RE Richard Dent	Total Yards	5317	332.3	11		
LTJ. Covert/J. Wojciechowski	RT Dan Hampton	Rushing Yards	2319	144.9	3		
LGMark Bortz	LT Steve McMichael	Passing Yards	2998	187.4	20		
CJay Hilgenberg	LE Al Harris	Points Scored	312	19.5			
RGTom Thayer	WLB Jim Morrissey						
RTKeith Van Horne	MLB Mike Singletary		Орр	Avg	Rank		
TEJim Thornton	SLB Ron Rivera	Total Yards	4360	272.5	2		
WRDennis McKinnon	RCB Vestee Jackson	Rushing Yards	1326	82.9	1		
QBJim McMahon	LCB Mike Richardson	Passing Yards	3034	189.6	9		
RBNeal Anderson	SS Dave Duerson	Points Scored					
FBMatt Suhey	FS Shaun Gayle						

Returns



# 1989 CHICAGO BEARS STATISTICS

#### Record: 6-10, .375

09/10 W	17-10	CINCINNATI	64,730
09/17 W	38-7	MINNESOTA	66,475
09/24 W	47-27	at Detroit	71,418
10/02 W	27-13	PHILADELPHIA	66,625
10/08 L	35-42	at Tampa Bay	72,077
10/15 L	28-33	HOUSTON	64,383
10/23 L	7-27	at Cleveland	78,722
10/29 W	20-10	L.A. RAMS	65,506
11/05 L	13-14	at Green Bay	56,556
11/12 W	20-0	at Pittsburgh	56,505
11/19 L	31-32	TAMPA BAY	63,826
11/26 L	14-38	at Washington	50,044
12/03 L	16-27	at Minnesota	60,664
12/10 L	17-27	DETROIT	52,650
12/17 L	28-40	GREEN BAY	44,781
12/24 L	0-26	at San Francisco	60,207

	Bears	000
TOTAL FIRST DOWNS	302	332
Rushing	136	118
Passing	147	191
Penalty	19	23
3rd Down: Made/Att	92/214	84/206
3rd Down Pct.	43.9	40.8
4th Down: Made/Att	10/18	7/15
4th Down Pct.	55.6	46.7
POSSESSION AVG.	31:10	28:50
TOTAL NET YARDS	5375	5729
Avg. Per Game	335.9	358.1
Total Plays	1028	1039
Avg. Per Play	5.2	5.5
NET YARDS RUSHING	2287	1897
Avg. Per Game	142.9	118.6
Total Rushes	516	446
NET YARDS PASSING	3088	3832
Avg. Per Game	193.0	239.5
Sacked/Yards Lost	28/174	39/247
Gross Yards	3262	4079
Att./Comp.	484/267	554/307
Completion Pct.	55.2	55.4
Had Intercepted	25	26
PUNTS/AVERAGE	72/39.5	67/39.6
NET PUNTING AVG.	72/33.4	67/34.6
PENALTIES/YARDS	95/846	95/802
FUMBLES/BALL LOST	23/17	24/12
TOUCHDOWNS	45	43
Rushing	22	21
Passing	21	21

PASSING	Att	Cmp	Yds	Cmp%	Yd/Att	TD	TD%	Int	Int%	Lg	Sack/Lost	Rating
Tomczak	306	156	2058	51.0	6.73	16	5.2	16	5.2	79t	10/68	68.2
Harbaugh	178	111	1204	62.4	6.76	5	2.8	9	5.1	49t	18/106	70.5
BEARS	484	267	3262	55.2	6.74	21	4.3	25	5.2	79t	28/174	69.1
OPPONENTS	5554	307	4079	55.4	7.36	21	3.8	26	4.7	97t	39/247	72.0

RECEIVING

Anderson

Gentry

Muster

Morris

McKinnon

Score by Period	1	2	3	4	OT	Tot
BEARS	40	108	82	128	0	358
OPPONENTS	69	111	72	125	0	377

SCORING	TDs:	Ru-	Pa	-R K-PAT	FG	s	Pts
Anderson	15	11	4	0		0	90
Butler	0	0	0	0 43/45	15/19	0	88
Muster	8	5	3	0		0	48
Davis	3	0	3	0		0	18
Harbaugh	3	3	0	0		0	18
McKinnon	3	0	3	0		0	18
Thornton	3	0	3	0		0	18
Sanders	2	0	1	1		0	12
Suhey	2	1	1	0		0	12
Boso	1	0	1	0		0	6
Gentry	1	0	1	0		0	6
Green	1	1	0	0		0	6
Morris	1	0	1	0		0	6
Stinson	1	0	0	1		0	6
Tomczak	1	1	0	0		0	6
BEARS	45	22	21	2 43/45	15/19	0	358
<b>OPPONENTS</b>	43	21	21	1 41/43	26/36	n	377

RUSHING	No	Yds	Avg	Lg	TD
Anderson	274	1275	4.7	73	- 11
Muster	82	327	4.0	20	5
Harbaugh	45	276	6.1	26t	3
Sanders	41	127	3.1	19	0
Gentry	17	106	6.2	29	0
Tomczak	24	71	3.0	18	1
Suhey	20	51	2.6	8	1
Green	5	46	9.2	37t	- 1
Morris	1	14	14.0	14	0
Taylor	2	7	3.5	7	0
Buford	1	6	6.0	6	0
McKinnon	3	5	1.7	3	0
Thornton	1	4	4.0	4	0
BEARS	516	2287	4.4	73	22
OPPONENTS	446	1897	4.3	68t	21

Yds No

32 259

39 463 11.9

30 486 16.2

28 418 14.9

50 434 8.7 49t 4

Avg

8.1 25 3

79t

58t

41

OPPONENTS	307	4079	13.3	97t	2
BEARS	267	3262	12.2	79t	21
Waddle	1	8	8.0	8	0
Sanders	3	28	9.3	16t	
Kozlowski	3	74	24.7	55	0
Green	5	48	9.6	21	0
Suhey	9	73	8.1	22	
Boso	17	182	10.7	43	
Thornton	24	392	16.3	36t	3
Davis	26	397	15.3	52t	3

PUNTING	No	Yds	Avg	Net	TB	In	Lg	В
Buford	72	2884	39.5	33.4	9	21	60	0
BEARS	72	2884	39.5	33.4	9	21	60	0
OPPONENTS	67	2655	39.6	34.6	6	15	63	0

INTS	No	Yds	Avg	Lg	TD
Stinson	4	59	14.8	29t	1
Lynch	3	55	18.3	41	0
Gayle	3	39	13.0	20	0
Woolford	3	0	0.0	0	0
Roper	2	46	23.0	43	0
Jackson	2	16	8.0	16	0
Rivera	2	1	0.5	1	0
Morrissey	2	0	0.0	0	0
Dent	1	30	30.0	30	0
Paul	1	20	20.0	20	0
Duerson	1	2	2.0	2	0
Douglass	1	0	0.0	0	0
Tate	1	0	0.0	0	0
BEARS	26	268	10.3	43	1
OPPONENTS	25	182	7.3	53	1

KO RETURNS	No	Yds	Avg	Lg	TD
Gentry	28	667	23.8	63	0
Sanders	23	491	21.3	96t	1
Green	- 11	239	21.7	37	0
Suhey	6	93	15.5	21	0
Pruitt	2	17	8.5	11	0
Chapura	1	8	8.0	8	0
Kozlowski	1	12	12.0	12	0
Tate	1	12	12.0	12	0
BEARS	73	1539	21.1	96t	1
OPPONENTS	68	1375	20.2	62	0

PUNT RET.	Ret	FC	Yds	Avg	Lg	TD
Green	16	5	141	8.8	24	0
McKinnon	10	3	67	6.7	17	0
Kozlowski	4	0	2	0.5	4	0
Waddle	- 1	0	2	2.0	2	0
Woolford	- 1	0	12	12.0	12	0
BEARS	32	8	220	6.9	24	0
OPPONENTS	30	5	262	8.7	34	0

ı	FGs	1-19	20-29	30-39	40-49	50+
ı	Butler	0/0	6/6	6/7	3/5	0/1
ı	BEARS	0/0	6/6	6/7	3/5	0/1
ı	OPPONENTS	3/3	11/11	3/6	8/13	1/3
ı	Butler:(29G)	(40G)	(21G,22	G,25G,3	32G)()()	()()
ı	(35G,46G)(2	5G,37	G)(39G,	35G)(4	0G)()(3	3G,44N)
ı	(22G,43N,37	N)()(5	ON)			

DEFENSE								
(Top 10)	T	S	Α	FF	FR	PD	Sa	Int
Singletary	151	79	72	2	0	5	1.0	0
Gayle	108	60	48	1	2	8	0.0	3
McMichael	108	59	49	1	1	2	7.5	0
Rivera	96	38	58	1	1	4	2.0	2
Duerson	91	52	39	1	0	7	0.0	1
Armstrong	80	37	43	1	1	1	5.0	0
Jackson	74	44	30	0	1	12	0.0	2
Dent	70	37	33	2	2	5	9.0	1
Roper	68	41	27	2	0	6	4.5	2
Perry	61	30	31	0	2	2	4.0	0

SACKS: Dent 9.0, McMichael 7.5, Armstrong 5.0, Roper 4.5, Perry 4.0, Chapura 3.0, Hampton 2.0, Rivera 2.0, Singletary 1.0, Woods 1.0 **TEAM 39.0, OPPONENTS 28.0** 

USUA	L STARTERS	RANKINGS							
Offense	Defense	Team Stats	Bears	Avg	Rank				
WR Ron Morris	RE Richard Dent	Total Yards	5375	335.9	10				
LT Jim Covert	RT William Perry	Rushing Yards	2287	142.0	2				
LG Mark Bortz	LT Steve McMichael	Passing Yards	3088	193.0	19				
C Jay Hilgenberg	LE Trace Armstrong	Points Scored	358	22.4					
RG Tom Thayer	WLB John Roper								
RT Keith Van Horne	MLB Mike Singletary		Орр	Avg	Rank				
TE Jim Thornton	SLB Ron Rivera	Total Yards	5729	358.1	25				
WR Dennis McKinnon	RCB Vestee Jackson	Rushing Yards	1897	118.6	15				
QB Mike Tomczak	LCB Donnell Woolford	Passing Yards	3832	239.5	24				
RB Neal Anderson	SS Dave Duerson	Points Scored	377	23.6					
FB Brad Muster	FS Shaun Gavle								



Record:	11-5, .688
1st Place,	NFC Central

09/09	W	17-0		SEATTLE	64,400
09/16	W	31-13		at Green Bay	58,938
09/231	W	19-16		MINNESOTA	65,420
09/30	L	10-24		at L.A. Raiders	80,156
10/07	W	27-13		GREEN BAY	59,929
10/14	W	38-9		L.A. RAMS	59,383
10/28	W	31-21		at Phoenix	71,233
11/04	W	26-6		at Tampa Bay	68,555
11/11	W	30-24		ATLANTA	62,855
11/18	W	16-13	ot	at Denver	75,013
11/25	L	13-41		at Minnesota	58,866
12/02	W	23-17	ot	DETROIT	62,313
12/09	L	9-10		at Washington	53,920
12/16	L	21-38		at Detroit	67,759
12/23	W	27-14		TAMPA BAY	46,456
12/29	L	10-21		KANSAS CITY	60,262
PLAYOR	FF	S			
01/06	W	16-6		NEW ORLEANS	60,767
01/13	L	3-31		at N.Y. Giants	77,025

01/13 L 3-31 at N	.Y. Giants	77,025
	Bears	Opp
TOTAL FIRST DOWNS	295	256
Rushing	142	102
Passing	134	136
Penalty	19	18
3rd Down: Made/Att	81/221	65/188
3rd Down Pct.	36.7	34.6
4th Down: Made/Att	5/13	6/11
4th Down Pct.	38.5	54.5
POSSESSION AVG.	33:06	26:54
TOTAL NET YARDS	4980	4492
Avg. Per Game	311.3	280.8
Total Plays	1024	927
Avg. Per Play	4.9	4.8
NET YARDS RUSHING	2436	1572
Avg. Per Game	152.3	98.3
Total Rushes	551	391
NET YARDS PASSING	2544	2920
Avg. Per Game	159.0	182.5
Sacked/Yards Lost	43/283	41/300
Gross Yards	2827	3220
Att./Comp.	430/229	495/258
Completion Pct.	53.3	52.1
Had Intercepted	12	31
PUNTS/AVERAGE	78/39.4	74/37.9
NET PUNTING AVG.	78/33.5	74/31.7
PENALTIES/YARDS	75/615	84/676
FUMBLES/BALL LOST	29/14	38/14
TOUCHDOWNS	39	31
Rushing	22	10
Passing	14	19
Returns	3	2

PASSING	Att	Cmp	Yds	Cmp%	Yd/Att	TD	TD%	Int	Int%	Lg	Sack/Lost	Rating
Harbaugh	312	180	2178	57.7	6.96	10	3.2	6	1.9	80t	31/206	81.9
Tomczak	104	39	521	37.5	5.01	3	2.9	5	4.6	48	11/70	43.8
Willis	13	9	106	69.2	8.15	1	7.7	1	7.7	18	1/7	87.3
Bailey	1	1	22	100.0	22.00	0	0.0	0	0.0	22	0/0	118.8
BEARS	430	229	2827	53.3	6.57	14	3.3	12	2.8	80t	43/283	73.1
OPPONENTS	S 495	258	3220	52.1	6.51	19	3.8	31	6.3	76t	41/300	59.3

Score by Period	1	2	3	4	OT	Tot
BEARS	54	156	70	59	9	348
OPPONENTS	59	80	53	88	0	280
SCUDING TOO!		Dte				

SCURING	IDS:	Ru-	·۲a	- K	K-PAI	FG	S	Pts
Butler	0	0	0	0	36/37	26/37	0	114
Anderson	13	10	3	0			0	78
Muster	6	6	0	0			0	36
Harbaugh	4	4	0	0			0	24
Davis	3	0	3	0			0	18
Morris	3	0	3	0			0	18
Tomczak	2	2	0	0			0	12
Gentry	2	0	2	0			0	12
Boso	1	0	1	0			0	6
Green	1	0	1	0			0	6
Thornton	1	0	1	0			0	6
Jackson	1	0	0	1			0	6
Dent	1	0	0	1			0	6
Bailey	1	0	0	1			0	6
BEARS	39	22	14	3	36/37	26/37	0	348
OPPONENTS	31	10	19	2	28/31	22/28	0	280
RUSHING	N	0	Υd	s	Avg	Lg		TD

52

Anderson

Allucison	200	1070	7.1	UL	10
Muster	141	664	4.7	28	6
Harbaugh	51	321	6.3	17	4
Green	27	126	4.7	14	0
Bailey	26	86	3.3	9	0
Rouse	16	56	3.5	10	0
Gentry	- 11	43	3.9	11	0
Tomczak	12	41	3.4	14	2
Morris	2	26	13.0	16	0
L. Tate	3	5	1.7	4	0
Perry	- 1	-1	-1.0	-1	0
Buford	- 1	-9	-9.0	-9	0
BEARS	551	2436	4.4	52	22
OPPONENTS	391	1572	4.0	25	10
RECEIVING	No	Yds	Avg	Lg	TD
Muster	47	452	9.6	48	0
Andorcon	40	101	11.5	EO+	2

260 1078 41

Anderson	42	484	11.5	50t	3
Davis	39	572	14.7	51	3
Morris	31	437	14.1	67t	3
Gentry	23	320	13.9	80t	2
Thornton	19	254	13.4	32	1
Boso	- 11	135	12.3	25	1
Kozlowski	7	83	11.9	32	0
Green	4	26	6.5	10t	1
Waddle	2	32	16.0	23	0
Smith	2	20	10.0	12	0
Coley	- 1	7	7.0	7	0
Tomczak	- 1	5	5.0	5	0
BEARS	229	2827	12.3	80t	14
OPPONENTS	258	3220	12.5	76t	19

PUNTING	No	Yds	Avg	Net	TB	In	Lg	В
Buford	76	3073	40.4	33.5	7	22	59	2
BEARS	78	3073	39.4	33.5	7	22	59	2
OPPONENTS	74	2804	37.9	31.7	3	13	56	C

INTS	No	Yds	Avg	Lg	TD
Carrier	10	39	3.9	14	0
Stinson	6	66	11.0	30	0
Dent	3	21	7.0	15	0
Woolford	3	18	6.0	9	0
Paul	2	49	24.5	26	0
Rivera	2	13	6.5	13	0
Morrissey	2	12	6.0	12	0
Gayle	2	5	2.5	5	0
Jackson	1	45	45.0	45t	1
BEARS	31	268	8.6	45t	1
OPPONENTS	12	164	13.7	46	0
KU DETIIDNG	No	Vde	Λva	lα	TD

KO RETURNS	No	Yds	Avg	Lg	TE
Bailey	23	363	15.8	30	(
Gentry	18	388	21.6	59	(
Green	7	112	16.0	20	(
Rouse	3	17	5.7	10	(
Ryan	- 1	-1	-1.0	-1	(
L. Tate	- 1	0	0.0	0	(
BEARS	54	879	16.3	59	(
OPPONENTS	73	1494	20.5	64	(

PUNT RET.	Ret	FC	Yds	Avg	Lg	TD
Bailey	36	13	399	11.1	95t	1
BEARS	36	13	399	11.1	95t	1
OPPONENTS	39	6	322	83	30	n

FGs	1-19	20-29	30-39	40-49	50÷
Butler	1/1	8/8	5/8	8/13	4/7
BEARS	1/1	8/8	5/8	8/13	4/7
OPPONENTS	1/1	8/8	10/14	3/4	0/1
Butler:(47G,	57N)(4	11G)(23	3G,51G,3	2G,36N	1,52G

(22G)(50G,32N,51G)(27G)(33G) (51N,30G,22G,40N)(21G)(37G,32G,41N,44G) (40G,43G,41N)(35N,19G)(29G,23G,46G,46N)(50N) (42N,46G,43G)(24G)

OPPONENTS:()(37G,37G)(26G,24G,22G)(27G,36N) (38G,27G)(35G)(36N)()(42N,36G)(27G,24G) (41G,45G)(34G,35N)(54N,35G)(26G)(39N) (19G,30G,43G,32G,38G)

#### DEFENSE

(Top 10)	T	S	Α	FF	FR	PD	Sa	Int
Singletary	151	67	84	0	2	4	1.0	0
Gayle	125	73	52	4	1	13	1.0	2
Carrier	122	55	67	5	2	20	0.0	10
Morrissey	109	54	55	1	2	9	0.0	2
Armstrong	82	33	49	2	2	4	10.0	0
Dent	81	43	38	2	3	13	12.0	3
McMichael	71	39	32	0	0	4	4.0	0
Perry	70	40	30	2	0	0	4.0	0
Woolford	70	38	32	0	0	13	2.0	3
Rivera	64	24	40	2	1	4	0.0	2
SACKS: Der	nt 12.0	, Arn	nstro	ng 1	0.0,	McN	/licha	ael
4.0, Perry 4	.O, Co	x 3.0	, Jon	es 2	2.0, \	Noo	lford	2.0

Pruitt 1.0, Singletary 1.0, Gayle 1.0, Roper 1.0 TEAM 41.0, OPPONENTS 43.0

USU	AL STARTERS	RANKINGS						
Offense	Defense	Team Stats	Bears	Avg	Rank			
WR Wendell Davis	RE Richard Dent	Total Yards	4980	311.3	13			
LT Jim Covert	RT Dan Hampton	Rushing Yards	2436	152.3	2			
LG Mark Bortz	LT William Perry	Passing Yards	2544	159.0	28			
C Jay Hilgenberg	LE Trace Armstrong	Points Scored	348	21.8				
RG Tom Thayer	WLB Ron Rivera							
RT Keith Van Horne	MLB Mike Singletary		Орр	Avg	Rank			
TE Jim Thornton	SLB Jim Morrissey	Total Yards	4492	280.8	E			
WR Ron Morris	RCB Lemuel Stinson	Rushing Yards	1572	98.3				
QB Jim Harbaugh	LCB Donnell Woolford	Passing Yards	2920	182.5	10			
RB Neal Anderson	SS Shaun Gayle	Points Scored	280	17.5				
FR Rrad Muster	FS Mark Carrier							



Red	cord:	11-5	, .688
	Place,	NFC	Central

09/01	W	10-6		MINNESOTA	64,112
09/08	W	21-20		at Tampa Bay	65,625
09/15	W	20-17		N.Y. GIANTS	64,829
09/23	W	19-13	ot	N.Y. JETS	65,255
09/29	L	20-35		at Buffalo	80,366
10/06	L	7-35		WASHINGTON	64,941
10/17	W	10-0		at Green Bay	58,435
10/27	W	20-17		at New Orleans	68,591
11/03	W	20-10		DETROIT	57,281
11/11	W	34-17		at Minnesota	59,001
11/17	W	31-17		at Indianapolis	60,519
11/24	L	13-16	ot	MIAMI	58,288
11/28	L	6-16		at Detroit	78,879
12/08	W	27-13		GREEN BAY	62,353
12/14	W	27-0		TAMPA BAY	54,719
12/23	L	14-52		at San Francisco	60,419
PLAYO	FF	S			
12/29	L	13-17		DALLAS	62,594

	,
Bears	Орр
317	254
120	77
168	164
29	13
95/221	69/208
43.0	33.2
7/18	10/21
38.9	47.6
33:01	26:59
5069	4507
316.8	281.7
1025	942
4.9	4.8
1949	1580
121.8	98.8
502	389
3120	2927
195.0	182.9
26/172	40/257
3292	3184
497/286	513/286
57.5	55.8
17	17
70/40.2	81/41.3
70/35.0	81/35.8
	94/891
	25/13
	29
	9
	19
1	1
	317 120 168 29 95/221 43.0 7/18 33.01 5069 316.8 1025 4.9 1949 121.8 502 3120 195.0 195.0 26/172 3292 497/286 57.5 77/0/40.2

Score by Period	1	2	3	4	OT	Tot
BEARS	40	96	71	86	6	299
OPPONENTS	57	72	51	86	3	269

SCORING	TDs:	Ru-	Pa	-R	K-PAT	FG	S	Pts
Butler	0	0	0	0	32/34	19/29	0	89
Anderson	9	6	3	0			0	54
Muster	7	6	1	0			0	42
Davis	6	0	6	0			0	36
Green	3	3	0	0			0	18
Waddle	3	0	3	0			0	18
Harbaugh	2	2	0	0			0	12
Morgan	2	0	2	0			0	12
Bailey	1	1	0	0			0	6
Stinson	1	0	0	1			0	6
Thornton	1	0	1	0			0	6
BEARS	35	18	16	1	32/34	19/29	0	299
OPPONENTS	29	9	19	1	29/29	22/30	0	269

RUSHING	NO	Yas	Avg	Lg	עו
Anderson	210	747	3.6	42t	6
Muster	90	412	4.6	24	6
Harbaugh	70	338	4.8	20	2
Green	61	217	3.6	18	3
Rouse	27	74	2.7	10	0
Gentry	9	58	6.4	17	0
Bailey	15	43	2.9	- 11	- 1
Lewis	15	36	2.4	9	0
Morgan	3	18	6.0	13	0
Willis	2	5	3.0	8	0
BEARS	502	1949	3.9	42t	18
OPPONENTS	389	1580	4.1	64t	9

RECEIVING	No	Yds	Avg	Lg	TD
Davis	61	945	15.5	75t	6
Waddle	55	599	10.9	37t	3
Anderson	47	368	7.8	26t	3
Muster	35	287	8.2	21	- 1
Thornton	17	278	16.4	33	- 1
Gentry	16	149	9.3	18	0
Rouse	15	93	6.2	14	0
Morgan	13	211	16.2	84t	2
Morris	8	147	18.4	33	0
Jennings	8	109	13.6	19	0
Green	6	54	9.0	15	0
Boso	3	36	12.0	22	0
Kozlowski	2	16	8.0	- 11	0
BEARS	286	3292	11.5	84t	16
OPPONENTS	286	3184	11.1	77t	19

PUNTING	No	Yds	Avg	Net	TB	In	Lg	В
Buford	69	2814	40.8	35.0	8	13	64	1
BEARS	70	2814	40.2	35.0	8	13	64	1
OPPONENTS	81	3343	41.3	35.8	5	26	61	0

Stinson	4	69	17.3	34t	1	
Paul	3	21	7.0	10	0	
Carrier	2	54	27.0	39	0	
Tate	2	35	17.5	28	0	
Woolford	2	21	10.5	16	0	
Gayle	1	11	11.0	11	0	
Mangum	1	5	5.0	5	0	
Morrissey	1	5	5.0	5	0	
Dent	1	4	4.0	4	0	
BEARS	17	225	13.2	39	1	
OPPONENTS	17	145	8.5	23	0	

Bailey	16	311	19.4	31	0
Gentry	13	227	17.5	27	0
Morgan	4	69	17.3	29	0
Green	4	69	17.3	29	0
Lewis	2	13	6.5	13	0
Rouse	2	10	5.0	10	0
BEARS	45	763	17.0	31	0
OPPONENTS	58	1134	19.6	47	0

PUNT RET.	Ret	FC	Yds	Avg	Lg	TD
Bailey	36	- 11	281	7.8	37	0
Waddle	5	3	31	6.2	11	0
Green	3	- 1	9	3.0	8	0
Morgan	3	0	19	6.3	11	0
BEARS	47	15	340	7.2	37	0
OPPONENTS	28	12	205	7.3	18	0

FGs	1-19	20-29	30-39	40-49	9 50+
Butler	1/1	9/11	3/5	5/9	1/3
BEARS	1/1	9/11	3/5	5/9	1/3
OPPONENTS	1/1	9/10	7/9	3/7	2/3
Butler:(27N,	22G)()	(46G,20	G)(330	3,45N,4	44G)
(28G,42G)()(	22G,4	6N)(340	G,48G,5	51N)	
(21G, 25G, 43I	N)(500	G,41G,35	5N)(21G	i)	
(32G,19G,241	N,50N	)(27G,22	2G,37N	)()(41N	)()

OPPONENTS:(26G,24G)(31G,49N,36G) (43N,35G,35N)(19G,37N,34G,28N)(49N) (47G,54N,23G)()(60G)(31G)(20G)(47G) (35G,22G,27G)(21G,50G,37G)(25G,25G,49N) ()(41G)

#### DEFENSE

(Top 10)	T	s	Α	FF	FR	PD	Sa	In
Singletary	124	53	71	0	0	0	0.0	0
Morrissey	96	45	51	0	0	4	0.0	-1
McMichael	94	48	46	2	2	4	9.0	0
Carrier	93	41	52	1	1	12	0.0	2
Roper	90	47	43	0	0	8	8.0	0
Dent	84	50	34	0	1	7	10.5	1
Perry	80	49	31	3	0	1	5.5	0
Woolford	77	52	25	0	1	19	1.0	2
Paul	75	32	43	0	0	6	0.0	3
Mangum	68	49	19	1	1	7	1.0	-1
SACKS: Dent 10.5, McMichael 9.0, Roper								
8.0, Perry 5.5, Armstrong 1.5, Ryan 1.5, Cox								

1.0, Woolford 1.0, Mangum 1.0, Williams 1.0 TEAM 40.0, OPPONENTS 26.0

PASSING	Att	Cmp	Yds	Cmp%	Yd/Att	TD	TD%	Int	Int%	Lg	Sack/Lost	Rating
Harbaugh	478	275	3121	57.5	6.53	15	3.1	16	3.3	84t	24/163	73.7
Willis	18	- 11	171	61.1	9.50	1	5.6	- 1	5.6	42	2/9	88.0
Anderson	1	0	0	0.0	0.00	0	0.0	0	0.0	0	0/0	39.6
BEARS	497	286	3292	57.5	6.62	16	3.2	17	3.4	84t	26/172	74.1
OPPONENTS	513	286	3184	55.8	6.21	19	3.7	17	3.3	77t	40/257	72.9

USUAL	STARTERS		RANKINGS				
Offense	Defense	Team Stats	Bears	Avg	Rank		
WR Wendell Davis	RE Richard Dent	Total Yards	5069	316.8	11		
LT John Wojciechowski	RT William Perry	Rushing Yards	1949	121.8	9		
LG Mark Bortz	LT Steve McMichael	Passing Yards	3120	195.0	13		
C Jay Hilgenberg	LE Trace Armstrong	Points Scored	299	18.7			
RG Tom Thayer	WLB John Roper						
RT Keith Van Horne	MLB Mike Singletary		Орр	Avg	Rank		
TE Jim Thornton	SLB Jim Morrissey	Total Yards	4507	281.7	4		
WR Tom Waddle	RCB Lemuel Stinson	Rushing Yards	1580	98.8	10		
QB Jim Harbaugh	LCB Donnell Woolford	Passing Yards	2927	182.9	81		
RB Neal Anderson	SS Shaun Gayle	Points Scored	269	16.8			
FB Brad Muster	FS Mark Carrier						

# **ALL-TIME RESULTS**

# 1992 CHICAGO BEARS STATISTICS

Record: 5-11,	.313
T-3rd Place, NFC	Central
Head Coach: Mike	Ditka

09/0	6 W	27-24	DETROIT	63,672
09/13	3 L	6-28	at New Orleans	68,591
09/2	ΙL	14-27	N.Y. GIANTS	63,444
09/2	7 W	41-31	ATLANTA	63,528
10/04	Ł	20-21	at Minnesota	60,992
10/18	W	31-14	TAMPA BAY	61,412
10/25	W	30-10	at Green Bay	59,435
11/02	L	10-38	MINNESOTA	61,257
11/08	L	28-31	ot CINCINNATI	56,120
11/15	L	17-20	at Tampa Bay	69,102
11/22	L	3-17	GREEN BAY	56,170
11/29	L	14-27	at Cleveland	73,578
12/07	L	7-24	at Houston	62,193
12/13	W	30-6	PITTSBURGH	52,904
12/20	L	3-16	at Detroit	72,777
12/27	' L	14-27	at Dallas	63,101

	Bears	Opp
TOTAL FIRST DOWNS	282	274
Rushing	101	109
Passing	157	144
Penalty	24	21
3rd Down: Made/Att	72/198	69/194
3rd Down Pct.	36.4	35.6
4th Down: Made/Att	5/16	9/20
4th Down Pct.	31.3	45.0
POSSESSION AVG.	29:15	30:45
TOTAL NET YARDS	4941	4952
Avg. Per Game	308.8	309.5
Total Plays	951	953
Avg. Per Play	5.2	5.2
NET YARDS RUSHING	1871	1948
Avg. Per Game	116.9	121.8
Total Rushes	427	468
NET YARDS PASSING	3070	3004
Avg. Per Game	191.9	187.8
Sacked/Yards Lost	45/264	43/286
Gross Yards	3334	3290
Att./Comp.	479/266	442/261
Completion Pct.	55.5	59.0
Had Intercepted	24	14
PUNTS/AVERAGE	79/42.9	70/40.4
NET PUNTING AVG.	79/36.2	70/35.2
PENALTIES/YARDS	93/776	90/780
FUMBLES/BALL LOST	23/10	34/16
TOUCHDOWNS	34	43
Rushing	15	14
Passing	17	20
Returns	2	9

PASSING	Att	Cmp	Yds	Cmp%	Yd/Att	TD	TD%	Int	Int%	Lg	Sack/Lost	Rating
Harbaugh	358	202	2468	56.4	6.94	13	3.6	12	3.4	83t	31/167	76.2
Willis	92	54	716	58.7	7.78	4	4.3	8	8.7	68t	10/58	61.7
Furrer	25	9	89	36.0	3.56	0	0.0	3	12.0	16	4/39	7.3
Gardocki	3	- 1	43	33.3	14.33	0	0.0	0	0.0	43	0/0	81.9
Muster	1	0	0	0.0	0.00	0	0.0	1	100.0	0	0/0	0.0
BEARS	479	266	3334	55.5	6.96	17	3.5	24	5.0	83t	45/264	68.3
OPPONENTS	S 442	261	3290	59.0	7.44	20	4.5	14	3.2	72t	43/286	84.2

Score by Period	1	2	3	4	OT	Tot
BEARS	57	98	51	89	0	295
OPPONENTS	58	83	93	124	3	361

SCORING	TDs:	Ru-	·Pa	-R	K-PAT	FG	S	Pts
Butler	0	0	0	0	34/34	19/26	0	91
Anderson	11	5	6	0			0	66
Lewis	5	4	0	1			0	30
Muster	5	3	2	0			0	30
Waddle	4	0	4	0			0	24
Davis	2	0	2	0			0	12
Green	2	2	0	0			0	12
Morgan	2	0	2	0			0	12
Harbaugh	-1	1	0	0			0	6
Jennings	-1	0	1	0			0	6
Zorich	-1	0	0	1			0	6
BEARS	34	15	17	2	34/34	19/26	0	295
OPPONENTS	43	14	20	9	43/43	20/25	0	361

RUSHING	No	Yds	Avg	Lg	TD
Anderson	156	582	3.7	49t	5
Muster	98	414	4.2	35	3
Lewis	90	382	4.2	33	4
Harbaugh	47	272	5.8	17	- 1
Green	23	107	4.7	18	2
Morgan	3	68	22.7	35	0
Davis	4	42	10.5	21	0
Gentry	5	2	0.4	3	0
Willis	- 1	2	2.0	2	0
BEARS	427	1871	4.4	49t	15
OPPONENTS	468	1948	4.2	44	14
RECEIVING	No	Yds	Avg	Lg	TD
Davis	54	734	13.6	40	2
Waddle	46	674	14.7	68t	4

OPPONENTS	261	3290	12.6	72t	20
BEARS	266	3334	12.5	83t	17
Kozlowski	1	7	7.0	7	0
Wagner	- 1	16	16.0	16	0
Morris	4	44	11.0	26	0
Blackwell	5	54	10.8	18	0
Wright	5	56	11.2	24	0
Green	7	85	12.1	43	0
Gentry	12	114	9.5	18	0
Morgan	14	323	23.1	83t	2
Lewis	18	175	9.7	30	0
Jennings	23	264	11.5	23	- 1
Muster	34	389	11.4	44t	2
Anderson	42	399	9.5	30t	6
Waddle	46	674	14.7	68t	4

PUNTING	No	Yds	Avg	Net	TB	In	Lg	В
Gardocki	79	3393	42.9	36.2	9	19	61	0
BEARS	79	3393	42.9	36.2	9	19	61	0

INTS	No	Yds	Avg	Lg	TD
Woolford	7	67	9.6	32	0
Stinson	2	43	23.0	46	0
Gayle	2	39	19.5	30	0
Morrissey	1	22	22.0	22	0
Paul	1	10	10.0	10	0
Singletary	1	4	4.0	4	0
BEARS	14	188	13.4	46	0
OPPONENTS	24	612	25.5	92t	6
KO RETURNS	No	PhV	Δνα	Ιn	TD

KU RETURNS	NO	Yas	Avg	Lg	ID
Lewis	23	511	22.2	97t	1
Gentry	16	330	20.6	66	0
Green	-11	224	20.4	29	0
Morgan	4	71	17.8	30	0
Leeuwenburg	- 1	7	7.0	7	0
Rivera	- 1	0	0.0	0	0
BEARS	56	1143	20.4	97t	1
OPPONENTS	50	1027	20.5	55	0

PUNT RET.	Ret	FC	Yds	Avg	Lg	TD
Woolford	12	3	127	10.6	36	0
Waddle	8	10	28	3.5	13	0
Morgan	3	- 1	21	7.0	13	0
BEARS	23	14	176	7.7	36	0
ODDONENTS	38	15	351	92	175	- 1

Butler	1/1	8/8	9/10	0/4	1/3	
BEARS	1/1	8/8	9/10	0/4	1/3	
OPPONENTS	1/1	4/6	11/11	3/5	1/2	
Butler:(34G,	41N,38	3G)(390	3,30G,3	7N)()(2	OG,210	ì)
(50G,37G)(5	5N,26	G)(18G,	30G,210	a)(28G)	)	
(47N,52N)(4	5N,27	G,44N)(	36G)()(	)(37G,2	26G,38	G)
(24G)()						

1-19 20-2930-39 40-4950+

OPPONENTS:(38G)(42N)(50N,31G,32G)(46G) ()()(51G,28N)(28G)(36G)(31G,40G)(39G) (27G,43G,42N)(19G)(38G,38G)(22G,38G,30G) (28N,21G,34G)

#### DEFENSE

(Top 10)	T	S	Α	FF	FR	PD	Sa	Int
Singletary	135	65	70	2	0	4	1.0	1
Morrissey	115	56	59	0	0	4	1.0	1
Gayle	100	48	52	0	3	6	0.0	2
Woolford	94	69	25	2	0	27	0.0	7
Roper	94	54	40	0	0	2	2.5	0
McMichael	89	49	40	4	2	2	10.5	0
Carrier	89	43	46	1	2	10	0.0	0
Dent	82	46	36	6	1	3	8.5	0
Armstrong	75	40	35	1	1	0	6.5	0
Cox	56	23	33	1	1	0	1.0	0
SACKS: Mc	Micha	el 10.	5, De	ent 8	3.5,			

Armstrong 6.5, Spellman 4.0, Ryan 3.0, Roper 2.5, Perry 2.0, Zorich 2.0, Cox 1.0, Morrissey 1.0, Rivera 1.0, Singletary 1.0 **TEAM** 43.0, **OPPONENTS** 45.0

USUAL	STARTERS		RANKINGS		
Offense	Defense	Team Stats	Bears	Avg	Rank
WR Wendell Davis	RE Richard Dent	Total Yards	4941	308.8	8
LT Troy Auzenne	RT William Perry	Rushing Yards	1871	116.9	10
LG Mark Bortz	LT Steve McMichael	Passing Yards	3070	191.9	14
C Jerry Fontenot	LE Trace Armstrong	Points Scored	295	18.4	
RG Tom Thayer	WLB John Roper				
RT Keith Van Horne	MLB Mike Singletary		Орр	Avg	Rank
TE Keith Jennings	SLB Jim Morrissey	Total Yards	4952	309.5	17
WR Tom Waddle	RCB Lemuel Stinson	Rushing Yards	1948	121.8	21
QB Jim Harbaugh	LCB Donnell Woolford	Passing Yards	3004	187.8	15
RB Neal Anderson	SS Shaun Gayle	Points Scored	361	22.6	
FB Brad Muster	FS Mark Carrier				



Record:	7-9,	.438
---------	------	------

09/05 L	20-26	N.Y. GIANTS	66,900
09/12 L	7-10	at Minnesota	56,285
09/26 W	47-17	TAMPA BAY	58,329
10/03 W	6-0	ATLANTA	57,441
10/10 W	17-6	at Philadelphia	63,601
10/25 L	12-19	MINNESOTA	64,677
10/31 L	3-17	at Green Bay	58,945
11/07 L	14-16	L.A. RAIDERS	59,750
11/14 W	16-13	at San Diego	58,459
11/21 W	19-17	at Kansas City	76,872
11/25 W	10-6	at Detroit	76,699
12/05 W	30-17	GREEN BAY	62,236
12/12 L	10-13	at Tampa Bay	56,667
12/18 L	3-13	DENVER	53,056
12/26 L	14-20	DETROIT	43,443
01/02 L	6-20	at L.A. Rams	39,147

	Bears	Opp
TOTAL FIRST DOWNS	226	290
Rushing	98	112
Passing	113	163
Penalty	15	15
3rd Down: Made/Att	73/211	80/214
3rd Down Pct.	34.6	37.4
4th Down: Made/Att	4/14	6/15
4th Down Pct.	28.6	40.0
POSSESSION AVG.	28:36	31:24
TOTAL NET YARDS	3717	4653
Avg. Per Game	232.3	290.8
Total Plays	913	1026
Avg. Per Play	4.1	4.5
NET YARDS RUSHING	1677	1835
Avg. Per Game	104.8	114.7
Total Rushes	477	476
NET YARDS PASSING	2040	2818
Avg. Per Game	127.5	176.1
Sacked/Yards Lost	48/230	46/287
Gross Yards	2270	3105
Att./Comp.	388/230	504/306
Completion Pct.	59.3	60.7
Had Intercepted	16	18
PUNTS/AVERAGE	80/38.5	78/41.4
NET PUNTING AVG.	80/36.6	78/36.2
PENALTIES/YARDS	68/587	91/783
FUMBLES/BALL LOST	29/14	24/12
TOUCHDOWNS	22	22
Rushing	10	9
Passing	7	12
Returns	5	1

Score by Period	1	2	3	4	OT	Tot
BEARS	37	85	56	56	0	234
OPPONENTS	45	83	38	64	0	230

SCORING	TDs:	Ru-	-Pa	-R	K-PAT	FG	s	Pts
Butler	0	0	0	0	21/22	27/36	0	102
Anderson	4	4	0	0			0	66
Harbaugh	4	4	0	0			0	24
Obee	3	0	3	0			0	18
Baker	2	0	0	2			0	12
Conway	2	0	2	0			0	12
Worley LG	2	2	0	0			0	12
Worley TM	2	2	0	0			0	12
Carrier	1	0	0	1			0	6
Jones	1	0	0	1			0	6
Lincoln	1	0	0	1			0	6
Waddle	1	0	1	0			0	6
Wetnight	1	0	1	0			0	6
BEARS	22	10	7	5	21/22	27/36	0	234
OPPONENTS	22	9	12	1	20/22	26/34	0	230

RUSHING	No	Yas	Avg	Lg	Iυ
Anderson	202	646	3.2	45	4
Worley LG	120	470	3.9	28	2
Worley TM	110	437	4.0	28	2
Harbaugh	60	277	4.6	25	4
Heyward	68	206	3.0	11	0
Conway	5	44	8.8	18	0
Green	15	29	1.9	10	0
Christian	8	19	2.4	12	0
Lewis	7	13	1.9	3	0
Willis	2	6	3.0	6	0
BEARS	477	1677	3.5	45	10
OPPONENTS	476	1835	3.9	26t	9

RECEIVING

Waddle

Anderson

Harbaugh

OPPONENTS 306 3105

BEARS

No Yds Avg

44 552

31 160

12.5 38

5.2 35

1.0 - 1 0

٠.	.00	0.2	-	-
26	351	13.5	48	3
19	231	12.2	38t	2
16	160	10.0	36	0
16	132	8.3	20	0
14	150	10.7	29	0
13	63	4.8	9	0
12	132	11.0	17	0
11	62	5.6	15	0
8	49	6.1	15	0
10	98	9.8	24	0
9	93	10.3	25t	- 1
6	53	8.8	18	0
4	26	6.5	18	0
2	45	22.5	26	0
1	19	19.0	19	0
	19 16 16 14 13 12 11 8 10 9 6 4	19 231 16 160 16 132 14 150 13 63 12 132 11 62 8 49 10 98 9 93 6 53 4 26 2 45	19 231 12.2 16 160 10.0 16 132 8.3 14 150 10.7 13 63 4.8 12 132 11.0 11 62 5.6 8 49 6.1 10 98 9.8 9 93 10.3 6 53 8.8 4 26 6.5 2 45 22.5	19   231   12.2   38t     16   160   10.0   36     16   132   3.3   20     14   150   10.7   29     13   63   4.8   9     12   132   11.0   17     11   62   5.6   15     8   49   6.1   15     10   98   98   24     6   9   93   10.3   25t     6   53   8.8   18     4   26   6.5   18     2   45   22.5   26

230 2270 9.9

PASSING	Att	Cmp	Yds	Cmp%	Yd/Att	TD	TD%	Int	Int%	Lg	Sack/Lost	Rating
Harbaugh	325	200	2002	61.5	6.16	7	2.2	11	3.4	48	43/210	72.1
Willis	60	30	268	50.0	4.47	0	0.0	5	8.3	29	5/20	27.6
Gardocki	2	0	0	0.0	0.00	0	0.0	0	0.0	0	0/0	39.6
Anderson	1	0	0	0.0	0.00	0	0.0	0	0.0	0	0/0	39.6
BEARS	388	230	2270	59.3	5.85	7	1.8	16	4.1	48	48/230	64.7
OPPONENTS	504	306	3105	60.7	6.16	12	2.4	18	3.6	67	46/287	71.4

PUNTING	No	Yds	Avg	Net	TB	In	Lg	В
Gardocki	80	3080	38.5	36.6	2	28	58	0
BEARS	80	3080	38.5	36.6	2	28	58	0
OPPONENTS	78	3231	41.4	36.2	6	22	75	1

INTS	No	Yds	Avg	Lg	TD			
Carrier	4	94	23.5	34t	1			
Jones	4	52	13.0	22	0			
Lincoln	3	109	36.3	80t*	1			
Woolford	2	18	9.0	18	0			
Blaylock	2	3	1.5	3	0			
Dent	1	24	24.0	24	0			
Mangum	1	0	0.0	0	0			
McMichael	1	0	0.0	0	0			
BEARS	18	300	16.7	86t	2			
OPPONENTS	16	105	6.6	25	1			
*lateral from Jones								

O RETURNS	No	Yds	Avg	Lg	TD	
Conway	21	450	21.4	55	0	
Green	9	141	15.7	30	0	
)bee	9	159	17.7	34	0	
Vorley LG	6	121	20.2	26	0	
Vorley TM	2	36	18.0	24	0	
A. Fontenot	1	8	8.0	8	0	
leyward	1	12	12.0	12	0	
Mangum	1	0	0.0	0	0	
Ryan	1	5	5.0	5	0	
BEARS	45	811	18.0	55	0	
PPONENTS	53	918	17.3	35	0	

PUNT RET.	Ret	FC	Yds	Avg	Lg	TD
Obee	35	20	289	8.3	28	0
BEARS	35	20	289	8.3	28	0
OPPONENTS	22	38	115	5.2	34	0

1-19 20-2930-39 40-4950+

Butler	0/0	7/8	12/13	3/7	5/8					
BEARS	0/0	7/8	12/13	3/7	5/8					
OPPONENTS	5 1/1	15/15	7/9	3/8	0/1					
Butler:(20G,34G)(53N)(33G,40G,32G,31G)										
(48G,44N,5	2G)(37	G)(37G	39G,55	G,35G	)(33G)					
(21N,30N)(3	33G,54	G,20G)(	55G)(3	IG)(45	N)					
(27G.50N.5	3G)									

OPPONENTS:(19G,35G,23G,26G)(47N,22G) (20G)()()(39G,25G,50N)(40G)(31G,21G,20G) (28G,30B,26G,40N)(20G)(39G,27G)(36N,26G) (38G,42G,29N)(29G,24G,41N)(40G,47N,37G) (29G,29G)

#### DEFENSE

TD

0

7

48

(Top 10)	T	S	Α	FF	FR	PD	Sa	Int	
Jones	189	117	72	1	2	11	1.0	4	
Gayle	124	79	45	2	0	2	1.0	0	
Zorich	121	63	58	1	2	1	7.0	0	
Cain	108	63	45	1	0	5	0.0	0	
Woolford	101	86	15	0	0	22	0.0	2	
Carrier	91	47	44	1	0	7	0.0	4	
V. Smith	83	49	34	0	0	3	0.0	0	
McMichael	78	50	28	0	2	5	6.0	1	
Dent	64	43	21	1	0	3	12.5	-1	
Douglass	52	39	23	0	0	4	0.0	0	
SACKS: Dent 12.5, Armstrong 11.5, Zorich									
7.0, McMichael 6.0, Spellman 2.5, Cox									
2.0. A. Fonte	enot 1	.O. Ga	avle	1.0.	lone	s 1.0	)		

TEAM 46.0, OPPONENTS 48.0

USUAL	STARTERS	RANKINGS						
Offense	Defense	Team Stats	Bears	Avg	Rank			
WR Tom Waddle	RE Richard Dent	Total Yards	3717	232.3	28			
LT Troy Auzenne	RT Chris Zorich	Rushing Yards	1677	104.8	19			
LG Mark Bortz	LT Steve McMichael	Passing Yards	2040	127.5	28			
C Jerry Fontenot	LE Trace Armstrong	Points Scored	234	14.6				
RG John Wojciechowski	WLB Vinson Smith							
RT Jay Leeuwenburg	MLB Dante Jones		Орр	Avg	Rank			
TE Keith Jennings	SLB Joe Cain	Total Yards	4653	290.8	4			
WR Curtis Conway	RCB Anthony Blaylock	Rushing Yards	1835	114.7	17			
QB Jim Harbaugh	LCB Donnell Woolford	Passing Yards	2818	176.1	3			
RB Neal Anderson	SSShaun Gayle	Points Scored	230	14.4				
FB Craig Heyward	FS Mark Carrier							



# Record: 9-7, .563

09/04	W	21-9		TAMPA BAY	61,844
09/12	L	22-30		at Philadelphia	64,890
09/18	L	14-42		MINNESOTA	61,073
09/25	W	19-7		at N.Y. Jets	70,806
10/02	W	20-13		BUFFALO	62,406
10/09	W	17-7		NEW ORLEANS	63,822
10/23	L	16-21		at Detroit	73,574
10/31	L	6-33		GREEN BAY	47,381
11/06	W	20-6		at Tampa Bay	60,821
11/13	W	17-14		at Miami	64,871
11/20	W	20-10		DETROIT	55,035
11/27	W	19-16	ot	at Arizona	65,922
12/01	L	27-33	ot	at Minnesota	61,483
12/11	L	3-40		at Green Bay	57,927
12/18	W	27-13		L.A. RAMS	56,276
12/24	L	3-13		NEW ENGLAND	60,178
PLAYO	FF	S			
01/01	W	35-18		at Minnesota	60,347

01/07 L 15-44 at San Francisco 64,644

	Bears	Орр
TOTAL FIRST DOWNS	274	275
Rushing	88	100
Passing	165	163
Penalty	21	12
3rd Down: Made/Att	97/232	81/218
3rd Down Pct.	41.8	37.2
4th Down: Made/Att	9/16	8/17
4th Down Pct.	56.3	47.1
POSSESSION AVG.	31:37	28:23
TOTAL NET YARDS	4679	5009
Avg. Per Game	292.4	313.1
Total Plays	1014	982
Avg. Per Play	4.6	5.1
NET YARDS RUSHING	1588	1922
Avg. Per Game	99.3	120.1
Total Rushes	487	432
NET YARDS PASSING	3091	3087
Avg. Per Game	193.2	192.9
Sacked/Yards Lost	25/139	28/175
Gross Yards	3230	3262
Att./Comp.	502/308	522/295
Completion Pct.	61.4	56.5
Had Intercepted	16	12
PUNTS/AVERAGE	76/37.8	72/39.0
NET PUNTING AVG.	76/32.4	72/34.9
PENALTIES/YARDS	66/503	80/645
FUMBLES/BALL LOST	21/10	29/10
TOUCHDOWNS	30	31
Rushing	10	10
Passing	19	16
Returns	1	5

PASSING	Att	Стр	Yds	Cmp%	Yd/Att	TD	TD%	Int	Int%	Lg	Sack/Lost	Rating
Walsh	343	208	2078	60.6	6.06	10	2.9	8	2.3	50	11/52	77.9
Kramer	158	99	1129	62.7	7.15	8	5.1	8	5.1	85t	14/87	79.9
Conway	- 1	- 1	23	100.0	23.00	-1	100.0	0	0.0	23t	0/0	158.3
BEARS	502	308	3230	61.4	6.43	19	3.8	16	3.2	85t	25/139	79.4
OPPONENT	S 522	295	3262	56.5	6.25	16	3.1	12	2.3	65t	28/175	75.9

LCB...... Donnell Woolford

SS..... Shaun Gayle

FS..... Mark Carrier

Lewis

Carter

Worley

BEARS

OPPONENTS 295 3262

Score by Period	1	2	3	4	OT	Tot
BEARS	40	61	61	106	3	271
OPPONENTS	44	116	67	74	6	307

SCORING	TDs:	Ru-	Pa	-R	K-PAT	FG	s	Pts	
Butler	0	0	0	0	24/24	21/29	0	87	
Tillman	7	7	0	0			0	42	
Graham	5	0	4	1			0	32	
Gedney	3	0	3	0			0	18	
Jennings	3	0	3	0			0	18	
Conway	2	0	2	0			0	14	
Green	2	0	2	0			0	12	
Cook	-1	0	1	0			0	6	
Harris	1	1	0	0			0	6	
Lewis	1	0	1	0			0	6	
McMurtry	-1	0	1	0			0	6	
Waddle	1	0	1	0			0	6	
Walsh	1	1	0	0			0	6	
Wetnight	-1	0	1	0			0	6	
Worley	1	1	0	0			0	6	
BEARS	30	10	19	1	24/24	21/29	0	271	
OPPONENTS	31	10	16	5	25/26	30/41	0	307	
2-Pt. Conversions: Conway, Graham, TEAM									
2-6, OPPONENTS 3-4.									

RUSHING	No	Yds	Avg	Lg	TD
Tillman	275	899	3.3	25t	7
Harris	123	464	3.8	13	- 1
Green	25	122	4.9	14	0
Conway	6	31	5.2	12	0
Christian	7	29	4.1	8	0
Hoge	6	24	4.0	8	0
Worley	9	17	1.9	4	- 1
Walsh	30	4	0.1	12	- 1
Kramer	6	-2	-0.3	2	0
BEARS	487	1588	3.3	25t	10
OPPONENTS	432	1922	4.4	90	10
RECEIVING	No	Yds	Avg	Lg	TD
Graham	68	944	13.9	76t	4
Conway	39	546	14.0	85t	2
Harris	39	236	6.1	18	0
Tillman	27	222	8.2	39	0
Waddle	25	244	9.8	22	- 1
Green	24	199	8.3	39t	2
Cook	21	212	10.1	34	- 1
Gedney	13	157	12.1	37t	3
Hoge	13	79	6.1	- 11	0
Wetnight	- 11	104	9.5	19	- 1
Jennings	- 11	75	6.8	23t	3
McMurtry	8	112	14.0	30	- 1
Primus	3	25	8.3	12	0
Christian	2	30	15.0	21	0

13 6.5

8 8.0 8

308 3230 10.5

24 24.0

11.1 65t 16

0

85t 19

PUNTING	No	Yds	Avg	Net	TB	In	Lg	В
Gardocki	76	2871	37.8	32.4	9	23	57	0
BEARS	76	2871	37.8	32.4	9	23	57	0
OPPONENTS	72	2808	39.0	34.9	4	27	61	0

INTS	No	Yds	Avg	Lg	TD
Woolford	5	30	6.0	25	0
Gayle	2	33	16.5	33	0
Carrier	2	10	5.0	7	0
Spellman	- 1	31	31.0	31	0
Douglass	- 1	18	18.0	18	0
Lincoln	- 1	5	5.0	5	0
BEARS	12	127	10.6	33	0
OPPONENTS	16	335	20.9	81t	3
KO RETURNS	No	Yds	Avg	Lg	TD
Lewis	35	874	25.0	55	0
Conway	10	228	22.8	34	0
Carter	6	99	16.5	26	0
Green	6	77	12.8	16	0
Worley	4	52	13.0	25	0
Flanigan	2	26	13.0	14	0
Harris	- 1	18	18.0	18	0
Thierry	- 1	0	0.0	0	0
Woolford	- 1	28	28.0	28	0
BEARS	66	1402	21.2	55	0

PUNT RET.	Ret	FC	Yds	Avg	Lg	TD
Graham	15	5	140	9.3	61t	1
Conway	8	9	63	7.9	24	0
Waddle	3	3	8	2.7	6	0
Lewis	1	3	7	7.0	7	0
BEARS	27	20	218	8.1	61t	- 1
						_

OPPONENTS 65 1271 19.6 102t

rus	1-19	20-29	30-39	40-49	50+
Butler	1/1	7//7	6/9	5/8	2/4
BEARS	1/1	7/7	6/9	5/8	2/4
OPPONENTS	1/1	13/13	9/11	7/14	0/2
Butler:()()(54	4N)(44	4G,42N,	30G)(5	0G,20G	)
(46G,36N)(4	6N,22	G)()(186	3,37G)(	51N,400	3)
(28G,23G)(3	5G,52	G,31G,27	7G)(290	3,33G,4	ON)(25G)
(41G,30G)(44	1G,28E	3,36N)			
OPPONENTS:	(31G,4	9G,30G	,54N)(4	41G,290	3,33G)

(43G,24G)(47G,41N)(28G,30G)(50B,36N) ()(30B)(33G,47N,38G)(29G,33G,45N) (29G,43N)(49G,22G,47G)(45G,41G,29G,38G) (39G,24G,20G,29G)(18G,42B,21G)(29G,22G,46N)

DEFENSE								
(Top 10)	T	S	Α	FF	FR	PD	Sa	Int
Cain	129	83	46	1	-1	2	0.0	0
Jones	108	69	39	0	2	5	0.0	0
Carrier	107	59	48	1	0	7	0.0	2
Zorich	104	49	55	1	0	0	5.5	0
Gayle	97	67	30	3	1	8	0.0	2
Douglass	77	46	31	0	0	3	1.5	1
Woolford	65	54	11	1	0	21	0.0	5
A. Fontenot	62	37	25	1	0	2	4.0	0
Spellman	60	35	25	1	0	8	7.0	1
Armstrong	60	34	26	1	0	1	7.5	0

SACKS: Armstrong 7.5, Spellman 7.0, Zorich 5.5, A. Fontenot 4.0, Douglass 1.5, Epps 1.0, Smith 1.0, Mangum 0.5 TEAM 28.0, OPPONENTS 25.0

USUAL	STARTERS
Offense	Defense
WR Jeff Graham	RE Alonzo Spellman
LT Andy Heck	RT Chris Zorich
LG Mark Bortz	LT A. Fontenot/C. Simpson
C Jerry Fontenot	LE Trace Armstrong
RG Jay Leeuwenburg	WLB Vinson Smith
RT James Williams	MLB Dante Jones
TE Marv Cook	SLB Joe Cain
WR Curtis Conway	RCB Jeremy Lincoln

QB ..... Steve Walsh

RB .....Lewis Tillman

FB.....Raymont Harris

	RANKINGS		
Team Stats	Bears	Avg	Rank
Total Yards	4679	292.4	23
Rushing Yards	1588	99.3	15
Passing Yards	3091	193.2	21
Points Scored	271	16.9	
			DI-

	Орр	Avg	Rank
Total Yards	5009	313.1	13
Rushing Yards	1922	120.1	13
Passing Yards	3087	192.9	5
Points Scored	307	19.2	

Score by Period

OPPONENTS

TOUCHDOWNS

Rushing

Passing

Returns



# 1995 CHICAGO BEARS STATISTICS

Record:	9-7,	.563

09/03	W	31-14		MINNESOTA	63,036
09/11	L	24-27		GREEN BAY	64,855
09/17	W	25-6		at Tampa Bay	71,507
09/24	L	28-34		at St. Louis	59,679
10/08	W	31-27		CAROLINA	59,668
10/15	W	30-27		at Jacksonville	72,020
10/22	W	35-32		HOUSTON	63,545
10/30	W	14-6		at Minnesota	61,238
11/05	L	34-37	ot	PITTSBURGH	61,838
11/12	L	28-35		at Green Bay	59,996
11/19	L	17-24		DETROIT	61,779
11/26	W	27-24		at N.Y. Giants	70,015
12/04	L	7-27		at Detroit	77,230
12/10	L	10-16		at Cincinnati	38,642
12/17	W	31-10		TAMPA BAY	49,475
12/24	W	20-14		PHILADELPHIA	52,391

Bears

Opp

SCORING	TDs:	Ru-	Pa	-R	K-PAT	FG	s	Pts
Butler	0	0	0	0	45/45	23/31	0	114
Conway	12	0	12	0			0	72
Salaam	10	10	0	0			0	60
Jennings	6	0	6	0			0	36
Graham	4	0	4	0			0	24
Green	3	3	0	0			0	18
Timpson	3	1	2	0			0	18
Flanigan	2	0	2	0			0	12
Wetnight	2	0	2	0			0	12
T. Carter	1	0	1	0			0	6
Kramer	1	-1	0	0			0	6
Marshall	1	0	0	1			0	6
Minter	1	0	0	1			0	6
A. Fontenot	0	0	0	0			1	2
BEARS	46	15	29	2	45/45	23/31	1	392
OPPONENTS	41	9	27	5	40/40	24/29	0	360
2-Pt. Conve	rsio	ns:	TEA	М	0-1, OF	PONE	VTS	3 1-1.

73 130 91 98

93 112 66 86 3 360

0

TOTAL FIRST DOWNS	340	316
Rushing	116	81
Passing	201	212
Penalty	23	23
3rd Down: Made/Att	88/207	101/217
3rd Down Pct.	42.5	46.5
4th Down: Made/Att	13/19	10/17
4th Down Pct.	68.4	58.8
POSSESSION AVG.	29:55	30:05
TOTAL NET YARDS	5673	5442
Avg. Per Game	354.6	340.1
Total Plays	1030	1035
Avg. Per Play	5.5	5.3
NET YARDS RUSHING	1930	1441
Avg. Per Game	120.6	90.1
Total Rushes	492	405
NET YARDS PASSING	3743	4001
Avg. Per Game	233.9	250.1
Sacked/Yards Lost	15/95	35/239
Gross Yards	3838	4240
Att./Comp.	523/315	595/374
Completion Pct.	60.2	62.9
Had Intercepted	10	16
PUNTS/AVERAGE	58/37.4	62/37.3
NET PUNTING AVG.	58/30.9	62/31.8
PENALTIES/YARDS	71/601	104/821
FUMBLES/BALL LOST	26/16	25/13

46

15

29

RUSHING	No	Yds	Avg	Lg	TD
Salaam	296	1074	3.6	42	10
Green	107	570	5.3	38	3
Tillman	29	78	2.7	9	0
Conway	5	77	15.4	20	0
A. Johnson	6	30	5.0	- 11	0
Kramer	35	39	1.1	- 11	- 1
T. Carter	10	34	3.4	7	0
Timpson	3	28	9.3	16	- 1
Flanigan	1	0	0.0	0	0
BEARS	492	1930	3.9	42	15
OPPONENTS	405	1441	3.6	29	9

RECEIVING	No	Yds	Avg	Lg	TD
Graham	82	1301	15.9	51	4
Conway	62	1037	16.7	76	12
T. Carter	40	329	8.2	27	- 1
Green	28	246	8.8	28	0
Jennings	25	217	8.7	20	6
Timpson	24	289	12.0	36	2
Wetnight	24	193	8.0	22	2
A. Johnson	13	86	6.6	18	0
Salaam	7	56	8.0	18	0
Gedney	5	52	10.4	15	0
Faulkerson	2	22	11.0	12	0
Flanigan	2	6	3.0	4	2
R. Harris	1	4	4.0	4	0
BEARS	315	3838	12.2	76	29
ODDONENTS	374	4240	11 2	99	27

PASSING	Att	Cmp	Yds	Cmp%	Yd/Att	TD	TD%	Int	Int%	Lg	Sack/Lost	Rating
Kramer	522	315	3838	60.3	7.35	29	5.6	10	1.9	76	15/95	93.5
Conway	1	0	0	0.0	0.00	0	0.0	0	0.0	0	0/0	39.6
BEARS	523	315	3838	60.2	7.34	29	5.5	10	1.9	76	15/95	93.4
OPPONENTS	5 595	374	4240	62.9	7.13	27	4.5	16	2.7	99t	35/239	88.1

41

9

27

5

PUNTING	No	Yds	Avg	Net	TB	In	Lg	В
Sauerbrun	55	2080	37.8	31.1	6	16	61	0
0'Neill	3	89	29.7	26.7	0	0	39	0
BEARS	58	2169	37.4	30.9	6	16	61	0
OPPONENTS	62	2311	37.3	31.8	8	21	57	2

INTS	No	Yds	Avg	Lg	TD
Woolford	4	21	5.3	16	0
Miniefield	3	37	12.3	37	0
Joseph	2	31	15.5	31	0
Lincoln	1	32	32.0	32	0
M. Carter	2	20	10.0	15	0
Mangum	1	2	2.0	2	0
Minter	1	2	2.0	2	- 1
Cox	1	1	1.0	1	0
Marshall	1	0	0.0	0	0
BEARS	16	146	9.1	37	- 1
OPPONENTS	10	203	20.3	98t	1
VO DETUDNO	No	Vda	Aum	l m	TD

KO RETURNS	No	Yds	Avg	Lg	TD	
N. Lewis	42	904	21.5	52	0	
Timpson	18	420	23.3	51	0	
T. Carter	3	24	8.0	9	0	
Green	3	29	9.7	19	0	
Lundy LG	3	39	13.0	17	0	
Lundy TM	- 1	- 11	11.0	- 11	0	
Primus	2	39	19.5	22	0	
Tillman	- 1	20	20.0	20	0	
Graham	- 1	12	12.0	12	0	
BEARS	71	1459	20.5	52	0	
OPPONENTS	72	1570	21.8	54	0	

PUNT RET.	Ret	FC	Yds	Avg	Lg	TD
Graham	23	14	183	8.0	39	0
Lundy	- 1	0	-4	-4.0	-4	0
BEARS	24	14	179	7.5	39	0
ODDONENTS	28	13	257	92	62	- 1

FGS	1-19	20-29	30-39	40-49	50+
Butler	0/0	16/19	5/6	2/4	0/2
BEARS	0/0	16/19	5/6	2/4	0/2
OPPONENTS	0/0	7/7	6/6	10/14	1/2
Butler:(21G)(	20G)(	24G,370	3,22G,2	27G)()(2	(3G)
(25G,21G,200	3)(280	3,22G,47	7G,35G	)()(40G	,
27G,44N)()(3	39G,25	B,52N)	(27N,34	4G,37G)	(53N)
(27G)(26N,23	3G)(40	N,27G,2	28G,37	N)	
OPPONENTS:	()(320	3,38G)(4	13G,40	G)(45G,	25G)
(21G,49G)(47	N,490	3,40G,5	4N)(46	N,39G)(	22G,43G)
(40G.46G.24	G)()(4	3B.25G	)(22G)(	42G.36	(G)

#### DEFENSE

(28G,37G,39G,42N)(50G)()

(Top 10)	T	S	Α	FF	FR	PD	Sa	Int
M. Carter	158	97	61	2	1	10	0.0	2
Cain	119	73	46	0	0	5	0.0	0
Smith	111	72	39	1	1	3	4.0	0
Carrier	103	63	40	0	1	15	0.0	0
Minter	99	55	44	1	0	4	0.0	1
Cox	84	46	38	0	0	5	0.0	1
Zorich	79	38	41	1	1	0	1.0	0
Flanigan	77	46	31	0	0	1	11.0	0
Lincoln	73	61	12	0	0	12	1.0	1
Miniefield	72	49	23	0	0	10	0.0	0
SACKS: Flanigan 11.0, Spellman 8.5, Smith								

4.0, Thierry 4.0, A. Fontenot 2.5, Lincoln 1.0, Mangum 1.0, Simpson 1.0, Zorich 1.0 **TEAM** 35.0, **OPPONENTS** 15.0

USUA	L STARTERS	RANKINGS						
Offense	Defense	Team Stats	Bears	Avg	Rank			
WR Jeff Graham	RE John Thierry	Total Yards	5673	354.6	9			
LT Andy Heck	RT Chris Zorich	Rushing Yards	1930	120.6	9			
LG Todd Perry	LT Jim Flanigan	Passing Yards	3743	233.9	12			
C Jerry Fontenot	LE Alonzo Spellman	Points Scored	392	24.5				
RG Jay Leeuwenburg	WLB Ron Cox							
RT James Williams	MLB Joe Cain		Орр	Avg	Rank			
TE Keith Jennings	SLB Vinson Smith	Total Yards	5442	340.1	19			
WR Curtis Conway	RCB Jeremy Lincoln	Rushing Yards	1441	90.1	5			
QB Erik Kramer	LCB Donnell Woolford	Passing Yards	4001	250.1	21			
RB Rashaan Salaam	SS Marty Carter	Points Scored	360	22.5				
FB Tony Carter	FS Mark Carrier							



Record: 7-9, .438
3rd Place, NFC Central
Head Cooch, Dave Mannetadt

09/02 W 09/08 L 09/15 L 09/22 L 09/29 W 10/06 L 10/13 L 10/28 W 11/03 W	22-6 3-10 14-20 16-35 19-17 6-37 24-27 15-13 13-10	DALLAS at Washington MINNESOTA at Detroit OAKLAND GREEN BAY at New Orleans at Minnesota TAMPA BAY	63,076 52,711 61,301 70,022 57,062 65,480 43,512 58,143 58,727
10/28 W	15-13	at Minnesota	58,143
11/03 W	13-10	TAMPA BAY	58,727
11/10 L	12-17	at Denver	75,555
11/17 L	10-14	at Kansas City	76,762
11/24 W	31-14	DETROIT	55,864
12/01 L	17-28	at Green Bay	59,682
12/08 W	35-9	ST. LOUIS	45,075
12/14 W	27-14	SAN DIEGO	49,763
12/22 L	19-34	at Tampa Bay	51,572

	Bears	Opp
TOTAL FIRST DOWNS	300	295
Rushing	104	87
Passing	176	183
Penalty	20	25
3rd Down: Made/Att	78/231	79/206
3rd Down Pct.	33.8	38.3
4th Down: Made/Att	20/28	8/14
4th Down Pct.	71.4	57.1
POSSESSION AVG.	30:51	29:09
TOTAL NET YARDS	4905	4884
Avg. Per Game	306.6	305.3
Total Plays	1046	981
Avg. Per Play	4.7	5.0
NET YARDS RUSHING	1720	1617
Avg. Per Game	107.5	101.1
Total Rushes	472	427
NET YARDS PASSING	3185	3267
Avg. Per Game	199.1	204.2
Sacked/Yards Lost	23/165	30/209
Gross Yards	3350	3476
Att./Comp.	551/318	524/314
Completion Pct.	57.7	59.9
Had Intercepted	18	17
PUNTS/AVERAGE	78/44.8	76/40.1
NET PUNTING AVG.	78/34.9	76/34.0
PENALTIES/YARDS	103/808	113/849
FUMBLES/BALL LOST	25/9	29/11
TOUCHDOWNS	31	37
Rushing	9	13
Passing	19	21
Returns	3	3

TOUCHDON Rushing Passing Returns		.OST		25/9 31 9 19 3	29/11 37 13 21	<b>7</b> 3	Spe Hic BE/
PASSING	Att	Cmp	Yds	Cmp%	Yd/Att	TD	TE
Krieg	377	226	2278	59.9	6.04	14	3
Kramer	150	73	781	48.7	5.21	3	2

PASSING	Att	Cmp	Yds	Cmp%	Yd/Att	TD	TD%	Int	Int%	Lg	Sack/Lost	Rating
Krieg	377	226	2278	59.9	6.04	14	3.7	12	3.2	53t	14/104	76.3
Kramer	150	73	781	48.7	5.21	3	2.0	6	4.0	58t	7/53	54.3
Matthews	17	13	158	76.5	9.29	- 1	5.9	0	0.0	26	1/3	124.
Stenstrom	4	3	37	75.0	9.25	0	0.0	0	0.0	28	1/5	103.
Sauerbrun	2	2	63	100.0	31.50	0	0.0	0	0.0	47	0/0	118.8
Conway	- 1	- 1	33	100.0	33.00	- 1	100.0	0	0.0	33t	0/0	158.3
BEARS	551	318	3350	57.7	6.08	19	3.4	18	3.3	58t	23/165	73.4
OPPONENTS	524	314	3476	59.9	6.63	21	4.0	17	3.2	62t	30/209	79.

Score by Period	1	2	3	4	OT	Tot
BEARS	70	89	57	67	0	283
OPPONENTS	48	140	62	55	0	305

		_	_	_			_	
SCORING	TDs:	Ru-	·Pa		K-PAT	FG	S	Pts
Jaeger	0	0	0	0	23/23	19/23	0	80
Conway	7	0	7	0			0	42
Engram	6	0	6	0			0	36
R. Harris	5	4	1	0			0	30
Salaam	4	3	1	0			0	24
Huerta TM	0	0	0	0	3/3	4/7	0	15
Cox	1	0	0	1			0	6
Faulkerson	1	0	1	0			0	6
Flanigan	1	0	1	0			0	6
Krieg	1	1	0	0			0	6
Lowery	1	0	0	1			0	6
Matthews	1	1	0	0			0	6
Spears	1	0	1	0			0	6
Wetnight	1	0	1	0			0	6
Woolford	1	0	0	1			0	6
BEARS	31	9	19	3	26/26	23/30	1	283
OPPONENTS	37	13	21	3	35/36	16/23	0	305
2-Pt. Conve	rsini	15.	TFΔ	М	n-5 nr	PONE	NT	S N-1
001170	. 5101				5 5, 61	. SINE		

RUSHING	No	Yds	Avg	Lg	TD
R. Harris	194	748	3.9	23	4
Salaam	143	496	3.5	32	3
Green	60	249	4.2	19	0
Hicks	27	92	3.4	23	0
Conway	8	50	6.3	19	0
T. Carter	- 11	43	3.9	23	0
Timpson	3	21	7.0	13	0
Krieg	16	12	8.0	2	- 1
Kramer	8	4	0.5	3	0
Sauerbrun	1	3	3.0	3	0
Matthews	1	2	2.0	2t	- 1
BEARS	472	1720	3.6	32	9
OPPONENTS	427	1617	3.8	63	13
RECEIVING	No	Yds	Avg	Lg	TD
Conway	81	1049	13.0	58t	7

No Yds Avg 81 1049 13.0

Conway

OPPONENTS	314	3476	11.1	62t	21
BEARS	318	3350	10.5	58t	19
Hicks	1	-1	-1.0	-1	0
Spears	- 1	- 1	1.0	1t	- 1
lanigan	- 1	1	1.0	1t	- 1
aulkerson	1	1	1.0	1t	- 1
(rieg	1	5	5.0	5	0
la. Jackson	4	39	9.8	14	0
Cash	4	42	10.5	14	0
lennings	6	56	9.3	20	0
Salaam	7	44	6.3	11t	- 1
Neely	9	92	10.2	21	0
Green	13	78	6.0	18	0
Wetnight	21	223	10.6	38	- 1
R. Harris	32	296	9.3	47	- 1
Engram	33	389	11.8	24	6
Γ. Carter	41	233	5.7	29	0
Timpson	62	802	12.9	49	0

-			
	62t	30/209	79.5
	58t	23/165	73.4
1	33t	0/0	158.3
	47	0/0	118.8
	28	1/5	103.1
	26	1/3	124.1

Carrier

PUNTING	No	Yds	Avg	Net	ТВ	In	Lg	В
Sauerbrun	78	3491	44.8	34.9	12	15	72	0
BEARS	78	3491	44.8	34.9	12	15	72	0
OPPONENTS	73	3047	40.1	34.0	9	25	60	1

INTS	No	Yds	Avg	Lg	TD
Woolford	6	37	6.2	28t	1
M. Carter	3	34	11.3	29	0
Marshall	2	20	10.0	20	0
Carrier	2	0	0.0	0	0
W. Harris	2	0	0.0	0	0
Burton	1	11	11.0	11	0
Minter	- 1	5	5.0	5	0
BEARS	17	107	6.3	29	1
OPPONENTS	18	94	5.2	27	0
KO RETURNS	No	Yds	Avg	Lg	TD

KO RETURNS	No	Yds	Avg	Lg	TD
Ja. Jackson	27	619	22.9	60	0
Engram	25	580	23.2	45	0
Faulkerson	4	63	15.8	20	0
Marshall	0	75		75	0
BEARS	56	1337	23.9	88	0
OPPONENTS	52	1115	21.4	90t	1

PUNT RET.	Ret	FC	Yds	Avg	Lg	TD
Engram	31	19	282	9.1	34	0
BEARS	31	19	282	9.1	34	0
OPPONENTS	42	12	527	12.5	88t	2

FGs	1-19	20-29	30-39	40-49	3 50+
Jaeger	0/0	4/4	3/4	12/15	0/0
Huerta	0/0	0/0	3/5	1/2	0/0
BEARS	0/0	4/4	6/9	13/17	0/0
OPPONENTS	0/0	6/7	4/4	3/9	3/3
Huerta:(31G,	35N,4	2G,34G	i)(37G,3	9N)(44	1N)

Jaeger:()()()(46G)(44G,24G,40G,30G)(40G,41G) (28G,32N)(44N,46N,41G,44G)(27G,47N,23G) (35G,48G)(49G)(42G)(34G)()(45G,40G)()

OPPONENTS:(28G,43N,28G)(50G,44N)(33G, 34G) ()(28G)(32G)(34G,54G)(41G,43G,48B) (45G)(24G) ()()(46N)(45N,25G)(48N,26N) (50G,22G)

DEFENSE								
(Top 10)	T	S	Α	FF	FR	PD	Sa	In
M. Carter	180	102	78	-1	0	14	0.0	3
Cain	124	68	56	3	0	1	1.0	C
W. Harris	113	93	20	2	2	18	0.0	2
Minter	106	56	50	1	0	4	1.5	1
Cox	99	56	43	1	3	2	3.0	C
Smith	89	48	41	0	2	1	1.0	C
Woolford	78	63	15	0	0	20	0.0	е
Spellman	78	46	32	3	0	2	8.0	C
Flanigan	78	43	35	0	0	1	5.0	C

SACKS: Spellman 8.0, Flanigan 5.0, A. Fontenot 4.5, Cox 3.0, Thierry 2.0, Miniefield 1.5, Minter 1.5, Simpson 1.5, Cain 1.0, Mangum 1.0, Smith 1.0 TEAM 30.0, OPPONENTS 23.0

76 40 36 1 1 7 0.0 2

USUA	L STARTERS		RANKINGS						
Offense	Defense	Team Stats	Bears	Avg	Rank				
WR Curtis Conway	RE Alonzo Spellman	Total Yards	4905	306.6	21				
LT Andy Heck	RT Carl Simpson	Rushing Yards	1720	107.5	16				
LG Todd Perry	LT Jim Flanigan	Passing Yards	3185	199.1	19				
C Jerry Fontenot	LE Albert Fontenot	Points Scored	283	17.7					
RG Todd Burger	WLB Vinson Smith								
RT James Williams	MLB Bryan Cox		Орр	Avg	Rank				
TE Keith Jennings	SLB Joe Cain	Total Yards	4884	305.3	12				
WR Michael Timpson	RCB Walt Harris	Rushing Yards	1617	101.1	11				
QB Dave Krieg	LCB Donnell Woolford	Passing Yards	3267	204.2	14				
RB Raymont Harris	SS Marty Carter	Points Scored	305	19.1					
FB Tony Carter	FS Mark Carrier								



п	-	~ " ~	- 4	10	.250

09/01 L 24-38	at Green Bay	60,766
09/07 L 24-27	MINNESOTA	59,263
09/14 L 7-32	DETROIT	59,147
09/21 L 3-31	at New England	59,873
09/28 L 3-27	at Dallas	64,082
10/05 L 17-20	NEW ORLEANS	58,865
10/12 L 23-24	GREEN BAY	62,212
10/27 W 36-33 o	t at Miami	73,156
11/02 L 8-31	WASHINGTON	53,032
11/09 L 22-29	at Minnesota	63,443
11/16 L 15-23	N.Y. JETS	45,642
11/23 W 13-7	TAMPA BAY	43,955
11/27 L 20-55	at Detroit	77,904
12/07 W 20-3	BUFFALO	39,784
12/14 W 13-10	at St. Louis	66,030
12/21 L 15-31	at Tampa Bay	70,930

	Bears	Opp_
TOTAL FIRST DOWNS	305	281
Rushing	94	97
Passing	188	156
Penalty	23	28
3rd Down: Made/Att		60/189
3rd Down Pct.	36.0	31.7
4th Down: Made/Att		3/9
4th Down Pct.	51.9	33.3
POSSESSION AVG.	33:08	26:52
TOTAL NET YARDS	4987	4888
Avg. Per Game	311.7	305.5
Total Plays	1128	935
Avg. Per Play	4.4	5.2
NET YARDS RUSHING	1746	1858
Avg. Per Game	109.1	116.1
Total Rushes	490	421
NET YARDS PASSING	3241	3030
Avg. Per Game	202.6	189.4
Sacked/Yards Lost	43/260	38/259
Gross Yards	3501	3289
Att./Comp.	595/336	476/273
Completion Pct.	56.5	57.4
Had Intercepted	22	13
PUNTS/AVERAGE	96/42.5	81/43.5
NET PUNTING AVG.	96/32.6	81/36.6
PENALTIES/YARDS	107/867	93/763
FUMBLES/BALL LOST	33/19	25/17
TOUCHDOWNS	28	50
Rushing	14	18
Passing	14	25
Returns	0	7

Score by Period	1	2	3	4	OT	Tot
BEARS	61	72	36	91	3	263
OPPONENTS	78	123	107	113	0	421

SCORING	TDs:	Ru-	Pa	-R	K-PAT	FG	s	Pts		
Jaeger	0	0	0	0	20/20	21/26	0	83		
R. Harris	10	10	0	0			0	60		
Proehl	7	0	7	0			0	44		
Penn	3	0	3	0			0	18		
Engram	2	0	2	0			0	14		
Kramer	2	2	0	0			0	12		
Autry	1	1	0	0			0	8		
Mirer	1	1	0	0			0	8		
Conway	1	0	1	0			0	6		
Wetnight	1	0	1	0			0	6		
Flanigan	0	0	0	0			0	2		
BEARS	28	14	14	0	20/20	21/26	1	263		
OPPONENTS	50	18	25	7	45/45	24/32	0	421		
2-Pt. Conve	rsio	15:	Aut	ry,	Engra	m, Flai	nig	an,		
Mirer, Proeh	Mirer, Proehl, TEAM 5-8, OPPONENTS 2-5.									

RUSHING	No	Yds	Avg	Lg	TD
R. Harris	275	1033	3.8	68t	10
Autry	112	319	2.8	17	1
Salaam	31	112	3.6	17	C
Kramer	27	83	3.1	31	2
Mirer	20	78	3.9	20	1
T. Carter	9	56	6.2	16	C
Harmon LG	10	36	3.6	14	C
Harmon TM	2	6	3.0	4	C
Conway	3	17	5.7	10	C
Hicks	4	14	3.5	8	C
Smith	1	12	12.0	12	C
Sauerbrun	2	8	4.0	8	C
Hughes	1	3	3.0	3	C
Le Bel	1	0	0.0	0	C
Penn	1	-1	-1.0	-1	C
BEARS	490	1746	3.6	68t	14
OPPONENTS	421	1858	4.4	76	18
RECEIVING	No	Yds	Avg	Lg	TO
Proehl	58	753	13.0	78t	7
Penn	47	576	12.3	33	3
Wetnight	46	464	10.1	34	1
Engram	45	399	8.9	23	2
Conway	30	476	15.9	55t	1
R. Harris	28	115	4.1	16	C
Ton. Carter	24	152	6.3	19	C
Harmon LG	18	197	10.9	27	C
Harmon TM	2	8	4.0	6	C
Jennings	14	164	11.7	23	C
Bownes	12	146	12.2	21	C
Autry	9	59	6.6	14	C
Allred		70	8.8	18	C
Allrea	8	70			
	8	68	8.5	16	C
Hughes					0
Allred Hughes Smith Salaam	8	68	8.5	16	

336 3501 10.4 78t

OPPONENTS 273 3289 12.0 89t

PASSING	Att	Cmp	Yds	Cmp%	Yd/Att	TD	TD%	Int	Int%	Lg	Sack/Lost	Rating
Kramer	477	275	3011	57.7	6.31	14	2.9	14	2.9	78t	25/149	74.0
Mirer	103	53	420	51.5	4.08	0	0.0	6	5.8	34	16/92	37.7
Stenstrom	14	8	70	57.1	5.00	0	0.0	2	14.3	18	2/19	31.0
Conway	- 1	0	0	0.0	0.00	0	0.0	0	0.0	0	0/0	39.6
BEARS	595	336	3501	56.5	5.88	14	2.4	22	3.7	78t	43/260	66.1
OPPONENTS	476	273	3289	57.4	6.91	25	5.3	13	2.7	89t	38/259	84.8

REARS

PUNTING	No	Yds	Avg	Net	TB	In	Lg	E
Sauerbrun	954	1059	42.7	32.8	11	26	67	(
Jaeger	- 1	18	18.0	18.0	0	0	18	(
BEARS	96	4077	42.5	32.6	11	26	67	C
OPPONENTS	81 :	3526	43.5	36.6	12	28	72	C

INTS	No	Yds	Avg	Lg	TD
W. Harris	5	30	6.0	12	0
Tom Carter	3	12	4.0	12	0
Mangum	2	4	2.0	4	0
Marshall TM	2	0	0	0	0
Marshall	1	14	14.0	14	0
BEARS	13	60	4.6	14	0
OPPONENTS	22	328	14.9	38t	1

KU RETURNS	NO	Yas	AVG	Lg	ΙU
Hughes	43	1008	23.4	58	0
Bownes	19	396	20.8	36	0
Smith	10	196	19.6	28	0
Allred	2	21	10.5	11	0
Ton. Carter	2	34	17.0	19	0
Engram	2	27	13.5	20	0
Wetnight	- 1	9	9.0	9	0
Marshall TM	0	3		3	0
BEARS	79	1694	21.4	58	0
OPPONENTS	52	1237	23.8	69	0

PUNT RET.	Ret	FC	Yds	Avg	Lg	TD
Hughes	36	7	258	7.2	19	0
Proehl	8	- 1	59	7.4	14	0
Dulaney	1	0	0	0.0	0	0
Engram	1	0	4	4.0	4	0
BEARS	46	8	321	7.0	19	0
<b>OPPONENTS</b>	52	16	727	14 N	83t	2

1-19 20-2930-39 40-4950+ Jaeger 0/0 8/9 8/10 4/6 1/1 BEARS 0/ 0 8/9 8/10 4/6 1/1 OPPONENTS 0/0 9/9 12/12 3/9 0/2 Jaeger:(42G) (39G) ( ) (38G) (21G) (23G) (41G) (39G, 23G, 47G, 35G) () (29G, 22G, 36G) (34N, 32N) (32G, 25G, 41N) (52G, 32G, 45N) (41G, 38G) (22B, 27G, 20G) ()

OPPONENTS:(38G, 36G, 29G) (33G, 40N, 28G, 42N) (23G, 33G, 29G, 32G) (27G) (33G, 23G) (38G, 48G) (37G) () (38G) (53N) (48N, 34G, 36G, 34G) (50N, 40N) (40G, 29G) (41N, 43G) (40N, 28G) (20G)

14

25

FGs

(IOP IU)		S	Α	FF	FR	PU	Sa	11
Mangum	149	79	69	0	2	9	1.0	2
M. Carter	142	81	59	1	0	6	1.0	1
Minter	134	69	58	1	3	3	6.0	(
B. Cox	133	77	50	1	1	5	5.0	(
W. Harris	94	75	15	4	1	19	0.0	į
R. Cox	83	44	37	1	0	2	1.0	(
Flanigan	81	45	28	2	3	0	6.0	(
Simpson	61	26	30	0	0	5	4.5	(
T. Carter	56	49	7	0	0	19	0.0	3
Reeves	52	24	27	0	1	0	0.5	(
CACKG. EL	niaan	60	Minte	or C	n p	Cas	5 n	

Simpson 4.5, Thomas 4.5, Marshall TM 3.0, Thierry 3.0, Spellman 2.0, M. Carter 1.0, R. Cox 1.0, Mangum 1.0, Grasmanis 0.5, Reeves 0.5 TEAM 38.0, OPPONENTS 43.0

Rank

..... 17

.....16

.....16

Rank .....12

.....11

.311.7

. 109.1 ..

.202.6

....16.4

305.5 .. 116.1 189.4

...26.3

USU	AL STARTERS		RANKINGS
Offense	Defense	Team Stats	Bears
WR Bobby Engram	RE Carl Reeves	Total Yards	4987
LT Andy Heck	RT Carl Simpson	Rushing Yards	1746
LG Todd Perry	LT Jim Flanigan	Passing Yards	3241
CChris Villarrial	LE John Thierry	Points Scored	263
RG Todd Burger	WLB Barry Minter		
RT James Williams	MLB Bryan Cox		Орр
TE Keith Jennings	SLB Ron Cox	Total Yards	4888
WR Ricky Proehl	RCB Walt Harris	Rushing Yards	1858
QB Erik Kramer	LCB Tom Carter	Passing Yards	3030
RB Raymont Harris	SS Marty Carter	Points Scored	421
FB Tony Carter	FSJohn Mangum		

PUNTING

Horan



# 1998 CHICAGO BEARS STATISTICS

# Record: 4-12, .250

09/06 L 23-24	JACKSONVILLE	55,614
09/13 L 12-17	at Pittsburgh	59,084
09/20 L 15-27	at Tampa Bay	64,328
09/27 L 28-31	MINNESOTA	57,783
10/04 W 31-27	DETROIT	55,562
10/11 L 7-20	at Arizona	47,860
10/18 W 13-12	DALLAS	59,201
10/25 W 23-20	at Tennessee	40,089
11/08 L 12-20	ST. LOUIS	50,263
11/15 L 3-26	at Detroit	63,152
11/22 L 13-20	at Atlanta	60,804
11/29 L 17-31	TAMPA BAY	51,938
12/06 L 22-48	at Minnesota	64,247
12/13 L 20-26	at Green Bay	59,813
12/20 W 24-3	BALTIMORE	40,853
12/27 L 13-16	GREEN BAY	58,393
1		

	Bears	Opp
TOTAL FIRST DOWNS	264	300
Rushing	89	121
Passing	154	155
Penalty	21	24
3rd Down: Made/Att	75/215	80/196
3rd Down Pct.	34.9	40.8
4th Down: Made/Att	11/25	3/6
4th Down Pct.	44.0	50.0
POSSESSION AVG.	29:26	30:34
TOTAL NET YARDS	4766	5103
Avg. Per Game	297.9	318.9
Total Plays	979	963
Avg. Per Play	4.9	5.3
NET YARDS RUSHING	1713	1875
Avg. Per Game	107.1	117.2
Total Rushes	454	479
NET YARDS PASSING	3053	3228
Avg. Per Game	190.8	201.8
Sacked/Yards Lost	31/224	28/173
Gross Yards	3277	3401
Att./Comp.	494/284	456/292
Completion Pct.	57.5	64.0
Had Intercepted	13	14
PUNTS/AVERAGE	80/42.6	72/42.8
NET PUNTING AVG.	80/36.5	72/35.7
PENALTIES/YARDS	86/714	102/852
FUMBLES/BALL LOST	29/21	33/14
TOUCHDOWNS	30	42
Rushing	9	12
Passing	16	27
Returns	5	3

PASSING	Att	Стр	Yds	Cmp%	Yd/Att	TD	TD%	Int	Int%	Lg	Sack/Lost	Rating
Kramer	250	151	1823	60.4	7.29	9	3.6	7	2.8	79t	10/71	83.1
Stenstrom	196	112	1252	57.1	6.39	4	2.0	6	3.1	48	19/137	70.4
Moreno	43	19	166	44.2	3.86	1	2.3	0	0.0	21t	2/16	62.7
Bennett	2	- 1	18	50.0	9.00	1	50.0	0	0.0	18t	0/0	120.8
Horan	2	- 1	18	50.0	9.00	1	50.0	0	0.0	18t	0/0	120.8
Conway	- 1	0	0	0.0	0.00	0	0.0	0	0.0	0	0/0	39.6
BEARS OPPONENTS		284 292	3277 3401	57.5 64.0	6.63 7.46	16 27	3.2 5.9	13 14	2.6 3.1	79t 98t	31/224 28/173	77.5 93.5

Score by Period	1	2	3	4	OT	Tot
BEARS	51	95	53	77	0	276
OPPONENTS	61	104	116	87	0	368

SCORING	TDs:	Ru	-Pa	-R	K-PAT	FG	S	Pts
Jaeger	0	0	0	0	27/28	21/26	0	90
Engram	5	0	5	0			0	30
Penn	3	0	3	0			0	20
Conway	3	0	3	0			0	20
Milburn	3	0	0	3			0	18
J. Allen	2	1	1	0			0	12
Bennett	2	2	0	0			0	12
Chancey	2	2	0	0			0	12
Stenstrom	2	2	0	0			0	12
Wetnight	2	0	2	0			0	12
Bownes	1	0	1	0			0	6
Hallock	1	1	0	0			0	6
W. Harris	1	0	0	1			0	6
Kramer	1	1	0	0			0	6
S. Lee	1	0	0	1			0	6
M. Robinson	-1	0	1	0			0	6
Thierry	0	0	0	0			1	2
BEARS	30	9	16	5	27/28	21/26	2	276

OPPONENTS 42 12 27 3 36/38 26/31 0 368 2-Pt. Conversions: Penn, TEAM 1-2,

Lg TD

OPPONENTS 1-4.

No Yds Avg

RUSHING

Chancey

J. Allen

Bownes M. Robinson

Milburn

OPPONENTS 292

BEARS

Enis

11 102 9.3 15 0

8 77 9.6 33

6

284 3277

20

69 13.8

44

37 9.3

3401 11.6 98t 27

3.3

11.5

20t

Bennett	173	611	3.5	43	2
Enis	133	497	3.7	29	0
J. Allen	58	270	4.7	57	1
Chancey	29	122	4.2	14	2
Stenstrom	18	79	4.4	14	2
Conway	5	48	9.6	29	0
Hallock	13	41	3.2	14	1
Kramer	13	17	1.3	8	1
Moreno	4	9	2.3	9	0
Milburn	4	8	2.0	3	0
Morris	3	8	2.7	6	0
Engram	1	3	3.0	3	0
BEARS	454	1713	3.8	57	9
OPPONENTS	479	1875	3.9	50	12
RECEIVING	No	Yds	Avg	Lg	TD
Engram	64	987	15.4	79t	5
Conway	54	733	13.6	47	3
Penn	31	448	14.5	37	3
Bennett	28	209	7.5	31	0
Hallock	25	166	6.6	16	0
Wetnight	23	168	7.3	30	2
Mayes	21	217	10.3	22	0
	21		.0.0		-

Sauerbrun	15	741	49.4	42.1	3	6	71	(
Jaeger	- 1	27	27.0	27.0	0	0	27	(
BEARS	80	3411	42.6	36.5	7	18	71	C
OPPONENTS	723	084	42.8	35.7	11	20	68	1
INTS	No	. v	ds	Ava	Lo		TD	
	- 140		us	Avy	Ly			
W. Harris				10.3	26	_	1	
	_	1			_	;	1 0	

No Yds Avg Net TB In Lg B

64 2643 41.3 35.4 4 12 57 0

INIS	NO	Yas	Avg	Lg	ΙU
W. Harris	4	41	10.3	26	1
Collins	3	29	9.7	28	0
T. Carter	2	20	10.0	19	0
Minter	1	17	17.0	17	0
Thierry	1	14	14.0	14	0
Parrish	1	8	8.0	8	0
Cousin	1	0	0.0	0	0
S. Harris	1	0	0.0	0	0
BEARS	14	129	9.2	28	1
OPPONENTS	13	146	11.2	33t	1

KO RETURNS	No	Yds	Avg	Lg	TD
Milburn	62	1550	25.0	94t	2
Chancey	2	18	9.0	18	0
Bownes	- 1	19	19.0	19	0
Wiegmann	- 1	8	8.0	8	0
BEARS	66	1595	24.2	94t	2
ODDONENTS	55	1007	10.0	40	0

PUNT RET.	Ret	FC	Yds	Avg	Lg	TD
Milburn	25	15	291	11.6	93t	1
BEARS	25	15	291	11.6	93t	1
OPPONENTS	38	19	349	9.2	53	1

FGs	1-19	20-29	30-39	40-49	<u> 50+</u>
Jaeger	2/2	8/9	9/10	1/4	1/1
BEARS	2/2	8/9	9/10	1/4	1/1
OPPONENTS	2/2	12/12	3/4	7/10	2/3
Jaeger:(45G	,35G,4	12N,19G	)(19G,3	6G)(26	G,29G,
52G)()(23G)(	)(22G	,29G)(3	9G,26G	,34N,3	3G)
(31G) (31G,43	3N)(35	5G,32G)	(33G)()	()()(20	G)(290
48N,21G)					

OPPONENTS:(23G)(49G)()(50G)(28G,53N,43G) (49G,46N,40G)(23G,23G)(29G,19G,49B) (24G,33G) (24G,25G)(50G,44G)(28G)(30G,20G) (35G,43G,40G,24G)(45B,27G)(39N,18G)

#### **DEFENSE**

0

0

16

(Top 10)	T	S	Α	FF	FR	PD	Sa	In
M. Carter	159	101	58	0	2	5	0.0	0
Minter	140	93	44	2	1	2	1.0	-1
Parrish	111	70	35	5	2	7	1.0	-1
S. Harris	107	70	35	1	0	2	1.0	-1
Wells	98	51	44	0	0	3	3.0	0
Flanigan	86	34	42	1	1	0	8.5	0
W. Harris	85	65	19	1	1	21	0.0	4
Cousin	73	55	17	1	2	18	0.0	-1
McDonald	57	36	18	2	0	4	1.0	0
Lee	57	30	24	1	1	Ω	2.0	Ω

SACKS: Flanigan 8.5, Thomas TM 4.5, Thierry 3.5, Wells 3.0, S. Lee 2.0, Grasmanis 1.0. S. Harris 1.0. McDonald 1.0. Minter 1.0. Parrish 1.0, Reeves 1.0, B. Robinson 0.5 TEAM 28.0. OPPONENTS 31.0

USUA	IL STARTERS		RANKINGS					
Offense	Defense	Team Stats	Bears	Avg	Rank			
WR Bobby Engram	RE Shawn Lee	Total Yards	4766	297.9	21			
LT Andy Heck	RT Mike Wells	Rushing Yards	1713	107.1	17			
LGTodd Perry	LT Jim Flanigan	Passing Yards	3053	190.8	23			
C Casey Wiegmann	LE John Thierry	Points Scored	276	17.3				
RG Chris Villarrial	WLB Sean Harris							
RT James Williams	MLB Barry Minter		Орр	Avg	Rank			
TE Alonzo Mayes	SLB Rico McDonald	Total Yards	5103	318.9	14			
WR Curtis Conway	RCB Walt Harris	Rushing Yards	1875	117.2	19			
QB Erik Kramer	LCB Terry Cousin	Passing Yards	3228	201.8	15			
RB Edgar Bennett	SS Marty Carter	Points Scored	368	23				
FBTy Hallock	FS Tony Parrish							

PASSING

Matthews 275 167 1645

McNown 235 127 1465

OPPONENTS 583 354 4079



#### 1999 CHICAGO BEARS STATISTICS

Re	cord:	6-1	0, .375
	Place,	NFC	Central

09/12	W	20-17		KANSAS CITY	66,944
09/19	L	13-14		SEATTLE	66,944
09/26	L	17-24		at Oakland	50,458
10/03	W	14-10		NEW ORLEANS	66,944
10/10	W	24-22		at Minnesota	64,107
10/17	L	16-20		PHILADELPHIA	66,944
10/24	L	3-6		at Tampa Bay	65,283
10/31	L	22-48		at Washington	77,621
11/07	W	14-13		at Green Bay	59,867
11/14	L	24-27	ot	MINNESOTA	66,944
11/21	W	23-20	ot	at San Diego	56,055
11/25	L	17-21		at Detroit	77,905
12/05	L	19-35		GREEN BAY	66,944
12/19	W	28-10		DETROIT	66,944
12/26	L	12-34		at St. Louis	65,941
01/02	L	6-20		TAMPA BAY	66,944

	Bears	Opp
TOTAL FIRST DOWNS	302	310
Rushing	82	89
Passing	203	196
Penalty	17	25
3rd Down: Made/Att	91/247	93/229
3rd Down Pct.	36.8	40.6
4th Down: Made/Att	11/27	2/11
4th Down Pct.	40.7	18.2
POSSESSION AVG.	29:24	30:36
TOTAL NET YARDS	5523	5704
Avg. Per Game	345.2	356.5
Total Plays	1118	1058
Avg. Per Play	4.9	5.4
NET YARDS RUSHING	1387	1882
Avg. Per Game	86.7	117.6
Total Rushes	396	438
NET YARDS PASSING	4136	3822
Avg. Per Game	258.5	238.9
Sacked/Yards Lost	38/216	37/257
Gross Yards	4352	4079
Att./Comp.	684/404	583/354
Completion Pct.	59.1	60.7
Had Intercepted	22	14
PUNTS/AVERAGE	85/40.9	80/38.9
NET PUNTING AVG.	85/35.4	80/32.1
PENALTIES/YARDS	117/915	89/720
FUMBLES/BALL LOST	32/15	29/19
TOUCHDOWNS	31	38
Rushing	4	11
Passing	25	23
Returns	2	4

Score by Period	1	2	3	4	OT	Tot
BEARS	52	69	84	64	3	272
OPPONENTS	64	135	47	92	3	341

TDs:	Ru	-Pa	-R	K-PAT	FG	S	Pts		
9	0	9	0			0	54		
0	0	0	0	17/18	11/18	0	50		
5	3	2	0			0	30		
4	0	4	0			0	24		
4	0	4	0			0	24		
3	0	3	0			0	18		
0	0	0	0	3/3	4/6	0	15		
0	0	0	0	7/7	2/8	0	13		
1	0	1	0			0	6		
1	0	0	1			0	6		
0	0	0	0	0/0	2/2	0	6		
1	0	1	0			0	6		
1	-1	0	0			0	6		
1	0	0	1			0	6		
1	0	1	0			0	6		
0	0	0	0			0	2		
31	4	25	2	27/28	19/34	0	272		
38	11	23	4	38/38	25/36	0	341		
2-Pt. Conversions: McNown, TEAM 1-3,									
	9 0 5 4 4 3 0 0 1 1 1 0 1 1 1 0 3 3 3 3 3 3 3 3 3	9 0 5 3 4 0 3 0 0 0 1 0 1 0 1 0 1 0 1 0 1 0 3 1 4 38 11	9 0 9 0 9 0 0 0 0 0 0 0 0 0 0 0 0 0 0 0	9 0 9 0 0 0 0 0 4 0 4 0 4 0 4 0 0 0 0 0 1 0 0 0 1 0 0 1 0 0 0 1 1 0 1 0 1 0 0 1 1 0 1 0 1 0 1 1 1 1 1 1	0 0 0 0 17/18 5 3 2 0 4 0 4 0 4 0 4 0 0 0 0 0 7/7 1 0 0 0 0 7/7 1 0 0 1 0 1 0 0 0 0 0/0 1 0 1 0 0 0/0 1 0 0 0 0 0/0 1 0 0 0 0 0/0 1 0 0 0 0 0/0 1 0 0 0 0 0 1 0 0 0 0 1 0 0 0 0 1 0 0 0 0	9 0 9 0 17/18 11/18 15 3 2 0 4 0 4 0 0 3 0 0 7/77 2/8 1 0 1 0 0 0 0 0 0 0 0 0 0 0 0 0 0 0 0	9 0 0 0 0 17/18 11/18 0 0 0 0 0 17/18 11/18 0 4 0 4 0 0 0 3 0 3 0 0 0 0 0 0 0 3/3 4/6 0 0 0 0 0 7/7 2/8 0 1 0 0 0 0 0 0 0 0 0 0 0 0 0 0 1 0 0 0 0		

OPPONENTS 0-0.

RUSHING	No	Yds	Avg	Lg	TD
Enis	287	916	3.2	19	3
McNown	32	160	5.0	18	0
Allen	32	119	3.7	13	0
Milburn	16	102	6.4	49t	- 1
Matthews	14	31	2.2	14	0
Bennett	6	28	4.7	15	0
Engram	2	- 11	5.5	9	0
Miller	3	9	3.0	9	0
Booker	1	8	8.0	8	0
Brooks	1	7	7.0	7	0
Conway	1	-2	-2.0	-2	0
Sauerbrun	1	-2	-2.0	-2	0
BEARS	396	1387	3.5	49t	4
OPPONENTS	438	1882	4.3	76t	11
DEGENUNG	No	v			
RECEIVING	88 88	947	10.8	<b>Lg</b> 56	<u>TD</u>
Engram					
M. Robinson Fnis	84 45	1400 340	16.7	80t 28	9
			7.6		4
Conway	44	426	9.7	30t	1
Wetnight Milburn	38 20	277 151	7.3	22	0
Booker	19	219	7.6 11.5	57t	3
Brooker	14	160	11.5	30	0
Bennett	14	116	8.3	34	0
Allred	13	102	7.8	34 26	1
Allen	9	91	10.1	17	0
	8		10.1	24	1
Mayes	6	82		7	0
Hallock		22	3.7	11	-
Bates	2	19	9.5		0
BEARS	404	4352	10.8	80t	25
OPPONENTS	354	4079	11.5	86t	23

Att	Cmp	Yds	Cmp%	Yd/Att	TD	TD%	Int	Int%	Lg	Sack/Lost	Rating
275	167	1645	60.7	5.98	10	3.6	6	2.2	56	13/79	80.6
235	127	1465	54.0	6.23	8	3.4	10	4.3	80t	18/94	66.7
174	110	1242	63.2	7.14	7	4.0	6	3.4	77t	7/43	83.5
684	404	4352	59.1	6.36	25	3.7	22	3.2	80t	38/216	76.6
583	354	4079	60.7	7.00	23	3.9	14	2.4	86t	37/257	85.0

No Yds Avg Net TB In Lg B 85 3478 40.9 35.4 10 20 65 0 PUNTING Sauerbrun BEARS 85 3478 40.9 35.4 10 20 65 0 OPPONENTS 80 3115 38.9 32.1 10 20 66 0

INTS	No	Yds	Avg	Lg	TD
Hudson	3	28	9.3	28	0
Minter	2	66	33.0	34t	1
Cousin	2	1	0.5	1	0
Parrish	- 1	41	41.0	41	0
Burton	- 1	37	37.0	37	0
Carter	- 1	36	36.0	36	0
Burns	- 1	15	15.0	15	0
Flanigan	1	6	6.0	6	0
S. Harris	1	0	0.0	0	0
W. Harris	1	-1	-1.0	-1	0
BEARS	14	229	16.4	41	1
OPPONENTS	22	359	16.3	88t	2
KO RETURNS	No	Yds	Avg	Lg	TD
Milburn	61	1426	23.4	93	0

ODDONENTS	67	0/10	10.0	EC	0
BEARS	68	1491	21.9	93	0
Wiegmann	1	2	2.0	2	0
Tuinei	1	0	0.0	0	0
Hallock	2	10	5.0	7	0
Bennett	3	53	17.7	20	0
Milburn	61	1426	23.4	93	0

PUNT RET.	Ret	FC	Yds	Avg	Lg	TD
Milburn	30	19	346	11.5	54	0
BEARS	30	19	346	11.5	54	0
OPPONENTS	36	15	266	7.4	35	0

FGS	1-19	20-29	30-39	40-49	50+
Boniol	0/0	6/6	2/6	3/5	0/1
Jaeger	0/0	0/0	0/2	1/5	1/1
Gowins	0/0	3/3	0/0	1/2	0/1
Holmes	0/0	0/0	2/2	0/0	0/0
BEARS	0/0	9/9	4/10	5/12	1/3
OPPONENTS	0/0	12/14	8/11	3/6	2/5

Boniol:()()()()()()(46G, 40G, 32N, 41G)(44N, 28G) ( ) (34N) (34G, 41N) (29G, 33N, 26G, 36G) (27G) (24G, 23G, 51N) (30N) () ()

Jaeger:()()(48N, 52G, 46N)(32N)(49N, 48N, 41G, 37N) () () () () () () () () () () () Gowins:(21G, 24G) (50N, 29G, 43G, 48N) ( ) ( ) ( ) 000000000000 Holmes:()()()()()()()()()()()()()()

() (39G, 31G)

# DEFENSE

(Top 10)	T	S	Α	FF	FR	PD	Sa	Int
Minter	149	93	51	2	1	3	2.0	2
Parrish	124	75	49	0	0	3	0.0	1
S. Harris	90	60	30	0	2	2	0.0	1
Wells	84	41	39	3	1	0	1.0	0
Holdman	75	49	22	2	1	0	2.0	0
McDonald	74	40	31	2	0	1	0.5	0
W. Harris	71	48	22	0	1	11	1.0	1
Hudson	65	39	24	1	0	4	1.0	3
Flanigan	63	34	20	3	1	1	6.0	1
B. Robinson	59	36	17	1	0	0	5.0	0

SACKS: Simmons 7.0, Flanigan 6.0, B. Robinson 5.0, Minter 3.0, Burton 3.0, Tuinei 2.5, Holdman 2.0, Davis 2.0, Colvin 2.0, Wells 1.0, W. Harris 1.0, Hudson 1.0, Smith 1.0, McDonald 0.5 TEAM 37.0, OPPONENTS 38.0

USUA	L STARTERS		RANKINGS					
Offense	Defense	Team Stats	Bears	Avg	Rank			
WR Bobby Engram	RE Van Tuinei	Total Yards	5523	345.2	8			
LT Blake Brockmeyer	RT Mike Wells	Rushing Yards	1387	86.7	26			
LG Todd Perry	LT Jim Flanigan	Passing Yards	4136	258.5	3			
C Olin Kreutz	LE Bryan Robinson	Points Scored	272	17.0	25			
RG Chris Villarrial	WLB Barry Minter							
RT James Williams	MLB Sean Harris		Орр	Avg	Rank			
TE Alonzo Mayes	SLB Rico McDonald	Total Yards	5704	356.5	29			
WR Marcus Robinson	RCB Terry Cousin	Rushing Yards	1882	117.6	23			
QB Shane Matthews	LCB Walt Harris	Passing Yards	3822	238.9	29			
RB Curtis Enis	SSTony Parrish	Points Scored	341	21.3	20			
FBTy Hallock	FS Chris Hudson							

#### ALL-TIME RESULTS



# **2000 CHICAGO BEARS STATISTICS**

Record: 5-11, .313
5th Place, NFC Central
Hood Cooch, Blok Jouron

00/00/	07.00		04104
09/03 L		at Minnesota	64,104
09/10 L	0-41	at Tampa Bay	65,569
09/17 L	7-14	N.Y. GIANTS	66,944
09/24 L	14-21	DETROIT	66,944
10/01 W	27-24	at Green Bay	59,869
10/08 L	10-31	NEW ORLEANS	66,944
10/15 L	16-28	MINNESOTA	66,944
10/22 L	9-13	at Philadelphia	65,553
11/05 W	27-24	INDIANAPOLIS	66,944
11/12 L	3-20	at Buffalo	72,420
11/19 W	13-10	TAMPA BAY	66,944
11/26 L	10-17	at N.Y. Jets	77,354
12/03 L	6-28	GREEN BAY	66,944
12/10 W	24-17	NEW ENGLAND	66,944
12/17 L	0-17	at San Francisco	68,306
12/24 W	23-20	at Detroit	71,957

l		
	Bears	Opp
TOTAL FIRST DOWNS	239	297
Rushing	89	106
Passing	143	172
Penalty	7	19
3rd Down: Made/Att	67/222	82/223
3rd Down Pct.	30.2	36.8
4th Down: Made/Att	11/25	12/17
4th Down Pct.	44.0	70.6
POSSESSION AVG.	28:30	31:30
TOTAL NET YARDS	4541	5234
Avg. Per Game	283.8	327.1
Total Plays	993	1035
Avg. Per Play	4.6	5.1
NET YARDS RUSHING	1736	1827
Avg. Per Game	108.5	114.2
Total Rushes	417	469
NET YARDS PASSING	2805	3407
Avg. Per Game	175.3	212.9
Sacked/Yards Lost	34/200	36/230
Gross Yards	3005	3637
Att./Comp.	542/304	530/332
Completion Pct.	56.1	62.6
Had Intercepted	16	11
PUNTS/AVERAGE	96/37.8	91/39.9
NET PUNTING AVG.	96/33.7	91/34.7
PENALTIES/YARDS	90/696	78/727
FUMBLES/BALL LOST	27/13	20/9
TOUCHDOWNS	22	43
Rushing	6	15
Passing	12	25
Returns	4	3

PASSING	Att	Cmp	Yds	Cmp%	Yd/Att	TD	TD%	Int	Int%	Lg	Sack/Lost	Rating
McNown	280	154	1646	55.0	5.88	8	2.9	9	3.2	68t	27/169	68.5
Matthews	178	102	964	57.3	5.42	3	1.7	6	3.4	41	5/24	64.0
Miller	82	47	382	57.3	4.66	1	1.2	1	1.2	34t	2/7	68.2
Aguiar	1	- 1	13	100.0	13.00	0	0.0	0	0.0	13	0/0	118.8
Hartsell	1	0	0	0.0	0.00	0	0.0	0	0.0	0	0/0	39.6
BEARS	542	304	3005	56.1	5.54	12	2.2	16	3.0	68t	34/200	67.0
OPPONENT	S 530	332	3637	62.6	6.86	25	4.7	11	2.1	66	36/230	90.0

Score by Period	1	2	3	4	OT	Tot
BEARS	46	59	52	59	0	216
OPPONENTS	47	117	88	103	0	355

SCORING	TDs:	Ru-	-Pa	-R	K-PA	١T	FG	S	Pts
Edinger	0	0	0	0	21/ 2	21 2	21/27	0	84
M. Robinson	1 5	0	5	0				0	30
Allen	3	2	1	0				0	18
McNown	3	3	0	0				0	18
Booker	2	0	2	0				0	12
Kennison	2	0	2	0				0	12
Allred	1	0	1	0				0	6
Brown	1	0	0	1				0	6
Enis	-1	1	0	0				0	6
W. Harris	1	0	0	1				0	6
McQuarters	1	0	0	1				0	6
Parrish	1	0	0	1				0	6
White	1	0	1	0				0	6
BEARS	22	6	12	4	21/2	21 2	1/27	0	216
OPPONENTS	43	15	25	3	41/4	111	8/26	0	355
2-Pt. Conve	rsior	ıs:	TEA	М	0-1, 0	OPF	ONE	NTS	1-2.

RUSHING	No	Yds	Avg	Lg	TD
Allen	290	1120	3.9	29	2
McNown	50	326	6.5	30	3
Enis	36	84	2.3	11t	- 1
Barnes	15	81	5.4	20	0
Kennison	3	72	24.0	52	0
Matthews	10	35	3.5	14	0
M. Robinson	1	9	9.0	9	0
Milburn	1	6	6.0	6	0
Miller	7	5	0.7	3	0
Engram	1	1	1.0	1	0
Booker	2	-1	-0.5	5	0
Bates	1	-2	-2.0	-2	0
BEARS	417	1736	4.2	52	6
OPPONENTS	469	1827	3.9	72t	15

Yds Avg Lg TD

No

RECEIVING

M. Robinson	55	738	13.4	68t	5
Kennison	55	549	10.0	26	2
Booker	47	490	10.4	41	2
Allen	39	291	7.5	26	1
Brooks	26	216	8.3	27	0
Sinceno	23	206	9.0	28	0
Engram	16	109	6.8	25	0
White	10	87	8.7	25t	1
Allred	9	109	12.1	25	1
Enis	8	68	8.5	18	0
Bates	4	42	10.5	18	0
Mayes	4	40	10.0	19	0
Dragos	4	28	7.0	10	0
Wells	- 1	13	13.0	13	0
Milburn	- 1	8	8.0	8	0
Barnes	- 1	7	7.0	7	0
Lyman	- 1	4	4.0	4	0
BEARS	304	3005	9.9	68t	12
OPPONENTS	332	3637	11.0	66	25

1	66	36/230	90.0	1
		00/000	00.0	
)	68t	34/200	67.0	
)	0	0/0	39.6	-
)	13	0/0	118.8	ŀ
2	34t	2/7	68.2	
7	41	5/24	64.0	

PUNTING	No	Yds	Avg	Net	тв	In	Lg	В
Aguiar	52	2017	38.8	34.9	4	8	56	0
Bartholomew	44	1607	36.5	32.2	3	12	52	0
BEARS	96	3624	37.8	33.7	7	20	56	0
OPPONENTS	91	3629	39.9	34.7	8	29	59	0

INTS	No	Yds	Avg	Lg	TD
Parrish	3	81	27.0	38t	1
W. Harris	2	35	17.5	35t	1
Urlacher	2	19	9.5	19	0
McQuarters	- 1	61	61.0	61t	1
Brown	- 1	35	35.0	35t	1
Wells	1	21	21.0	21	0
Azumah	- 1	2	2.0	2	0
BEARS	11	254	23.1	61t	4
OPPONENTS	16	150	9.4	38t	1

KO RETURNS	No	Yds	Avg	Lg	TD
Milburn	63	1468	23.3	38	С
Enis	2	30	15.0	19	C
Sinceno	- 1	12	12.0	12	C
Tucker	- 1	0	0.0	0	C
Tuinei	- 1	2	2.0	2	C
BEARS	68	1512	22.2	38	0
OPPONENTS	51	1105	217	48	

PUNT RET.	Ret	FC	Yds	Avg	Lg	TD
Milburn	35	26	300	8.6	25	0
W. Harris	- 1	- 1	14	14.0	14	0
BEARS	36	27	314	8.7	25	0
ODDONENTO	20	22	251	7.0	25	

FGs	1-19	20-29	30-39	40-49	50+
Edinger	1/1	5/5	7/9	6/10	2/2
BEARS	1/1	5/5	7/9	6/10	2/2
OPPONENTS	1/1	6/6	3/8	7/9	1/2

Edinger:(29G, 49G) (42N) (49N) () (19G, 42N, 47G) (30N, 38G) (22G) (25G, 33G, 40G) (41G, 37G) (24G) (34G, 38N, 48G) (39G) (32G, 46G) (24G, 47N) () (37G, 50G, 54G)

OPPONENTS:(35G, 38G, 45G) (50N, 23G, 47G) (34N, 41B, 31B) (32B) (42G) (44G) ( ) (51G, 29G) (19G) (27G, 42G, 39N) (33G) (20G, 46N) ( ) (40G) (33N, 28G) (41G, 26G)

#### DEFENSE

(Top 10)	T	S	Α	FF	FR	PD	Sa	Int
Urlacher	165	103	54	0	1	3	8.0	2
Brown	118	77	41	0	1	6	0.0	-1
S. Harris	102	71	29	1	0	0	1.0	0
Parrish	101	64	33	2	0	8	2.0	3
Holdman	87	63	23	1	0	0	0.0	0
T. Smith	82	56	25	1	1	8	0.0	0
B. Robinson	77	52	20	0	0	9	4.5	0
Flanigan	64	30	30	0	1	0	4.0	0
Wells	64	29	34	0	0	1	1.0	1
Daniels	55	29	20	0	1	3	6.0	0
04000 11-1-		n n.		- 0 0	ь.	n - I- i-		

SACKS: Urlacher 8.0, Daniels 6.0, B. Robinson 4.5, Flanigan 4.0, Colvin 3.0, Parrish 2.0, F. Smith 2.0, S. Harris 1.0, Wells 1.0, McQuarters 1.0, Tuinei 1.0, Culpepper 1.0, Wilson 1.0, Simmons 0.5

TEAM 36.0, OPPONENTS 34.0

USUA	L STARTERS	RANKINGS						
Offense	Defense	Team Stats	Bears	Avg	Rank			
WREddie Kennison	REPhillip Daniels	Total Yards	4541	283.8	23			
LTBlake Brockmeyer	RTMike Wells	Rushing Yards	1736	108.5	21			
LGTodd Perry	LTJim Flanigan	Passing Yards	2805	175.3	23			
COlin Kreutz	LEBryan Robinson	Points Scored	216	13.5	28			
RGChris Villarrial	WLBWarrick Holdman							
RTJames Williams	MLBBrian Urlacher		Орр	Avg	Rank			
TEKaseem Sinceno	SLBR. Colvin/S. Harris	Total Yards	5234	327.1	16			
WRMarcus Robinson	RCBThomas Smith	Rushing Yards	1827	114.2	19			
QBCade McNown	LCBWalt Harris	Passing Yards	3407	212.9	17			
RBJames Allen	SSTony Parrish	Points Scored	355	22.2	20			
FBCurtis Enis	FSMike Brown							

Returns



# 2001 CHICAGO BEARS STATISTICS

Record:	13-3,	.813
---------	-------	------

09/09 L	6-17	at Baltimore	69,365
09/23 W	17-10	MINNESOTA	66,944
10/07 W	31-3	at Atlanta	47,640
10/14 W	20-13	ARIZONA	66,944
10/21 W	24- 0	at Cincinnati	63,408
10/28 W	37-31 ot	SAN FRANCISCO	66,944
11/04 W	27-21 ot	CLEVELAND	66,944
11/11 L	12-20	GREEN BAY	66,944
11/18 W	27-24	at Tampa Bay	65,612
11/25 W	13- 6	at Minnesota	64,214
12/02 W	13-10	DETROIT	66,944
12/09 L	7-17	at Green Bay	59,869
12/16 W	27- 3	TAMPA BAY	66,944
12/23 W	20-15	at Washington	78,884
12/30 W	24- 0	at Detroit	76,067
01/06 W	33-13	JACKSONVILLE	66,944
PLAYOFF	S		
01/19 L	19-33	PHILADELPHIA	66,944

	Bears	0pp
TOTAL FIRST DOWNS	277	277
Rushing	100	71
Passing	153	191
Penalty	24	15
3rd Down: Made/Att	74/225	80/223
3rd Down Pct.	32.9	35.9
4th Down: Made/Att	10/21	4/17
4th Down Pct.	47.6	23.5
POSSESSION AVG.	30:35	29:25
TOTAL NET YARDS	4694	4978
Avg. Per Game	293.4	311.1
Total Plays	1020	1023
Avg. Per Play	4.6	4.9
NET YARDS RUSHING	1742	1313
Avg. Per Game	108.9	82.1
Total Rushes	475	373
NET YARDS PASSING	2952	3665
Avg. Per Game	184.5	229.1
Sacked/Yards Lost	17/120	48/294
Gross Yards	3072	3959
Att./Comp.	528/315	602/355
Completion Pct.	59.7	59.0
Had Intercepted	16	20
PUNTS/AVERAGE	88/42.5	90/40.7
NET PUNTING AVG.	88/37.0	90/32.2
PENALTIES/YARDS	63/622	97/808
FUMBLES/BALL LOST	21/8	34/17
TOUCHDOWNS	37	21
Rushing	12	6
Passing	20	12

PASSING	Att	Cmp	Yds	Cmp%	Yd/Att	TD	TD%	Int	Int%	Lg	Sack/Lost	Rating
Miller	395	228	2299	57.7	5.82	13	3.3	10	2.5	66t	11/72	74.9
Matthews	129	84	694	65.1	5.38	5	3.9	6	4.7	34t	6/48	72.3
Booker	2	- 1	34	50.0	17.00	1	50.0	0	0.0	34t	0/0	135.4
Johnson	1	- 1	18	100.0	18.00	0	0.0	0	0.0	18	0/0	118.8
Maynard	1	- 1	27	100.0	27.00	1	100.0	0	0.0	27t	0/0	158.3
BEARS	528	315	3072	59.7	5.82	20	3.8	16	3.0	66t	17/120	76.0
OPPONENT	602	355	3959	59.0	6.58	12	2.0	20	3.3	60t	48/294	71.4

BEARS

OPPONENTS 355 3959

Score by Period	1	2	3	4	OT	Tot
BEARS	38	96	71	121	12	338
OPPONENTS	48	31	71	53	0	203

SCORING	TDs:	Ru	Pa-	R K-PAT F	G :	s	Pts
Edinger	0	0	0	034/3426	/31 (	0	112
Booker	8	0	8	0	- (	0	48
Thomas	7	7	0	0	- (	0	44
Johnson	4	4	0	0	- 0	0	24
Terrell	4	0	4	0	- 0	0	24
Allen	2	1	1	0	- (	0	12
Baxter	2	0	2	0	- 0	0	12
Brown	2	0	0	2	- 0	0	12
M. Robinson	2	0	2	0	- (	0	12
Urlacher	2	0	1	1	- 0	0	12
Bates	1	0	1	0	- 0	0	6
Harris	1	0	0	1	- 0	0	6
McQuarters	1	0	0	1		0	6
Shelton	1	0	1	0	- 0	0	6
BEARS	37	12	20	534/ 3426	/31	1	338
OPPONENTS	21	6	12	319/2018/	28	1	203
2-Pt. Conve	rsion	ıs:	Tho	mas, TEAM 1	l-1,		

RUSHING	No	Yds	Avg	Lg	TD
Thomas	278	1183	4.3	46	7
Allen	135	469	3.5	19	1
Johnson	20	99	5.0	34	4
Booker	4	8	2.0	13	0
Matthews	4	5	1.3	3	0
Denson	1	4	4.0	4	0
Milburn TM	3	3	1.0	4	0
Maynard	1	-10	-10.0	-10	0
Miller	29	-19	7	3	0
BEARS	475	1742	3.7	46	12
OPPONENTS	373	1313	3.5	29	6

OPPONENTS 1-1.

RECEIVING	No	Yds	Avg	Lg	TD
Booker	100	1071	10.7	66t	8
White	45	428	9.5	32	0
Terrell	34	415	12.2	62	4
Allen	30	203	6.8	34t	- 1
M. Robinson	23	269	11.7	34t	2
Thomas	22	178	8.1	23	0
Baxter	22	148	6.7	19	2
Shelton	12	76	6.3	16	- 1
Davis	11	68	6.2	14	0
Bates	9	160	17.8	40	- 1
Milburn TM	3	9	3.0	7	0
Merritt	2	20	10.0	13	0
Urlacher	1	27	27.0	27t	- 1
lohnson	1	Ω	0.0	Ω	Ω

315 3072 9.8

3.3	60t	48/294	71.4	l
3.0	66t	17/120	76.0	ı
0.0	27t	0/0	158.3	ı
0.0	18	0/0	118.8	ı
0.0	34t	0/0	135.4	ı
1.7	34t	6/48	72.3	П

66t 20

12

PUNTING	No	Yds	Avg	Net	TB	In	Lg	ı
Maynard	87	3709	42.6	37.0	8	36	60	(
Edinger	- 1	34	34.0	34.0	0	- 1	34	(
BEARS	88	3743	42.5	37.0	8	37	60	(
OPPONENTS	90	3662	40.7	32.2	18	21	56	(

INIS	No	Yas	Avg	Lg	Iυ
Brown	5	81	16.2	33t	2
Urlacher	3	60	20.0	41	0
McQuarters	3	47	15.7	43	0
Parrish	3	36	12.0	26	0
Colvin	2	22	11.0	14	0
Traylor	1	67	67.0	67	0
Harris	1	45	45.0	39t	1
Azumah	1	14	14.0	14	0
Holdman	1	0	0.0	0	0
BEARS	20	372	18.6	67	3
OPPONENTS	16	187	11.7	97t	1

KO RETURNS	No	Yds	Avg	Lg	TD
Denson	23	534	23.2	37	0
Johnson	14	286	20.4	33	0
Milburn TM	6	152	25.3	37	0
Azumah	4	65	16.3	23	0
Dogins	- 1	6	6.0	6	0
Newkirk	- 1	8	8.0	8	0
Powell	- 1	1	1.0	1	0
Terrell	- 1	8	8.0	0	0
BEARS	52	1060	20.4	37	0
OPPONENTS	66	1353	20.5	39	0

PUNT RET.	Ret	FC	Yds	Avg	Lg	TD
Johnson	28	10	255	9.1	35	0
McQuarters	12	- 1	96	8.0	16	0
Milburn TM	4	3	33	8.3	20	0
Denson	1	0	5	5.0	5	0
Azumah	0	0	16		16	0
BEARS	45	14	405	9.0	35	0
OPPONENTS	45	14	327	7.3	32	Π

FGs	1-19	20-29	30-39	40-49	50+
Edinger	0/0	6/7	7/8	13/16	0/0
BEARS	0/0	6/7	7/8	13/16	0/0
OPPONENTS	0/0	7/7	5/7	6/14	0/0
Edinger:(200	,43N,4	16G)(45	G)(48N,	42G)(46	G,43G)
(48G,43N)()(	)(37G	,47G,38	G,41G)(	26G,400	3)(30G,
43G)(46G.26	G.39N	(23N)(3	30G.46G	i)(39G.3	7G)

(38G)(47G.23G.25G.22G) OPPONENTS:(46N,37G)(20G)(44N,44G)(40G, 47G)(39N)(44B,40G)()(40G,31G)(25G,38G,26G,

48N)(44G,21G)(45N,48N,36G,40N)(41N,27G) (25G)(34G,26G)()(36B)

#### DEFENSE (Ton 10)

(IUP IU)		3	м	FF	rĸ	Fυ	Ja	
Urlacher	148	92	46	1	2	4	6.0	3
Holdman	145	101	39	3	0	6	1.5	- 1
McQuarters	89	57	25	1	1	21	1.0	3
Brown	86	48	34	2	1	13	3.0	5
Parrish	80	47	28	0	2	7	1.0	3
Colvin	79	42	20	2	1	5	10.5	2
Robinson	72	39	25	2	1	12	4.5	0
Daniels	72	32	23	3	2	10	9.0	0
Harris	70	47	22	2	2	10	0.0	- 1
Green	68	46	19	2	0	4	3.0	0

SACKS: Colvin 10.5, Daniels 9.0, Urlacher 6.0, B. Robinson 4.5, Brown 3.0, Green 3.0, Azumah 2.0, Boone 2.0, Traylor 2.0, Holdman 1.5, Washington 1.5, McQuarters 1.0, Newkirk 1.0, Parrish 1.0 **TEAM** 48.0, **OPPONENTS** 17.0

USUAL	USUAL STARTERS			RANKINGS				
Offense	Defense	Team Stats	Bears	avg	rank			
WRDez White	REPhillip Daniels	Total Yards	4694	293.4	26t			
LTBlake Brockmeyer	RTKeith Traylor	Rushing Yards	1742	108.9	17			
LGRex Tucker	LTTed Washington	Passing Yards	2952	184.5	24			
COlin Kreutz LEBryan Robinson		Points Scored	338	21.1	11			
RGChris Villarrial	WLBWarrick Holdman							
RTJames Williams	MLBBrian Urlacher		Орр	avg	rank			
TEFred Baxter	SLBRosevelt Colvin	Total Yards	4978	311.1	15			
WRMarty Booker	RCBR.W. McQuarters	Rushing Yards	1313	82.1	2			
QBJim Miller LCBWalt Harris		Passing Yards	3665	229.1	29			
RBAnthony Thomas SSTony Parrish		Points Scored	203	12.7	1			
FBDaimon Shelton	FSMike Brown							

#### ALL-TIME RESULTS



# 2002 CHICAGO BEARS STATISTICS

Re	cord:	4-1	2, .250
3rd	Place,	NFC	North

ı						
	09/08	W	27-23		MINNESOTA	63,226
	09/15	W	14-13		at Atlanta	68,081
	09/22	L	23-29		NEW ORLEANS	63,216
	09/29	L	27-33	ot	at Buffalo	72,780
	10/07	L	21-34		GREEN BAY	63,226
	10/20	L	20-23	ot	at Detroit	60,421
	10/27	L	7-25		at Minnesota	64,122
	11/03	L	13-19		PHILADELPHIA	54,049
	11/10	L	30-33		NEW ENGLAND	63,105
	11/18	L	16-21		at St. Louis	66,250
	11/24	W	20-17	ot	DETROIT	62,375
	12/01	L	20-30		at Green Bay	64,196
	12/09	L	9-27		at Miami	73,609
	12/15	W	20-13		NY JETS	62,226
	12/22	L	14-24		at Carolina	72,602
	12/29	L	0-15		TAMPA BAY	55,832

	Bears	000
TOTAL FIRST DOWNS	260	328
Rushing	79	110
Passing	156	185
Penalty	25	33
3rd Down: Made/Att	71/210	85/230
3rd Down Pct.	33.8	37.0
4th Down: Made/Att	10/21	9/15
4th Down Pct.	47.6	60.0
POSSESSION AVG.	27:42	32:18
TOTAL NET YARDS	4395	5606
Avg. Per Game	274.7	350.4
Total Plays	969	1086
Avg. Per Play	4.5	5.2
NET YARDS RUSHING	1344	2076
Avg. Per Game	84.0	129.8
Total Rushes	382	504
NET YARDS PASSING	3051	3530
Avg. Per Game	190.7	220.6
Sacked/Yards Lost	44/265	35/252
Gross Yards	3316	3782
Att./Comp.	543/310	547/335
Completion Pct.	57.1	61.2
Had Intercepted	18	9
PUNTS/AVERAGE	87/42.3	78/41.8
NET PUNTING AVG.	87/37.4	78/34.1
PENALTIES/YARDS	95/864	115/935
FUMBLES/BALL LOST	29/17	35/19
TOUCHDOWNS	31	38
Rushing	8	13
Passing	22	24
Returns	1	1

PASSING	Att	Cmp	Yds	Cmp%	Yd/Att	TD	TD%	Int	Int%	Lg	Sack/Lost	Rating
Miller	314	180	1944	57.3	6.19	13	4.1	9	2.9	54	16/101	77.5
Chandler	161	103	1023	64.0	6.35	4	2.5	4	2.5	76t	23/144	79.8
Burris	51	18	207	35.3	4.06	3	5.9	5	9.8	45t	4/20	28.4
Sauter	9	6	59	66.7	6.56	0	0.0	0	0.0	31	0/0	85.0
Booker	5	- 1	44	20.0	8.80	1	20.0	0	0.0	44t	0/0	103.3
L. Johnson	- 1	- 1	27	100.0	27.0	0	0.0	0	0.0	27	1/0	118.8
Maynard	1	- 1	12	100.0	12.00	1	100.0	0	0.0	12t	0/0	156.3
Urlacher	1	0	0	0.0	0.00	0	0.0	0	0.0	0	0/0	39.6
BEARS	543	310	3316	57.1	6.11	22	4.1	18	3.3	76t	44/265	74.8
OPPONENTS	547	335	3782	61.2	6.91	24	4.4	9	1.6	85t	35/252	89.7

White

Thomas

Davis

M. Robinson

Score by Period	1	2	3	4	OT	Tot
BEARS	45	93	61	79	3	281
OPPONENTS	41	148	92	89	9	379

SCORING	TDs:	Ru	-Pa	-R	K-PAT	FG	S	Pts
Edinger	0	0	0	0	29/29	22/28	0	95
Booker	6	0	6	0			0	36
Thomas	6	6	0	0			0	36
White	4	0	4	0			0	24
Davis	3	0	3	0			0	18
M. Robinson	3	0	3	0			0	18
Terrell	3	0	3	0			0	18
Lyman	2	0	2	0			0	12
M. Brown	1	0	0	1			0	6
L. Johnson	1	1	0	0			0	6
Peterson	1	1	0	0			0	6
Pritchett	1	0	1	0			0	6
BEARS	31	8	22	1	29/29	22/28	0	281
OPPONENTS	38	13	24	1	34/34	37/44	1	379
2-Pt. Conversions: TEAM 0-2, OPPONENTS 2-3								

RUSHING	No	Yds	Avg	Lg	TD
Thomas	214	721	3.4	34	6
L. Johnson	103	329	3.2	23	1
Burris	15	104	6.9	17	0
Peterson	19	101	5.3	14	1
Chandler	10	32	3.2	14	0
Maynard	- 1	20	20.0	20	0
Miller	13	- 11	8.0	5	0
White	3	- 11	3.7	21	0
Sauter	2	8	4.0	7	0
Merritt	- 1	5	5.0	5	0
Pritchett	- 1	2	2.0	2	0
BEARS	382	1344	3.5	34	8
OPPONENTS	504	2076	4.1	63t	13
RECEIVING	No	Yds	Avg	Lg	TD
Booker	97	1189	12.3	54	6

Pritchett	19	165	8.7	24	1
L. Johnson	16	125	7.8	31	0
Lyman	14	121	8.6	21	2
Merritt	14	100	7.1	25	0
Gilmore	10	130	13.0	30	0
Terrell	9	127	14.1	52	3
Shelton	7	34	4.9	8	0
Baxter	5	51	10.2	22	0
Peterson	3	18	6.0	16	0
BEARS	310	3316	10.7	76t	22
OPPONENTS	335	3782	11.3	85t	24

51 656 12.9

24 163 6.8

21 244 11.6 45t 3

20 193 9.7 37

PUNTING	NO	Yas	Avg	Net	IR	In	Lg	R
Maynard	87	3679	42.3	37.4	2	26	75	0
BEARS	87	3679	42.3	37.4	2	26	75	0
OPPONENTS	78	3260	41.8	34.1	12	24	67	1

No	Yds	Avg	Lg	TD
3	16	5.3	16	0
2	0	0.0	0	0
1	35	35.0	35	0
1	33	33.0	33	0
1	9	9.0	9	0
1	0	0.0	0	0
0	18		18	0
9	111	12.3	35	0
18	258	14.3	72t	1
	3 2 1 1 1 0 9	3 16 2 0 1 35 1 33 1 9 1 0 0 18 <b>9 111</b>	3 16 5.3 2 0 0.0 1 35 35.0 1 33 33.0 1 9 9.0 1 0 0.0 0 18 9 111 12.3	3 16 5.3 16 2 0 0.0 0 1 35 35.0 35 1 33 33.0 33 1 9 9.0 9 1 0 0.0 0 0 18 18 9 111 12.3 35

KO RETURNS	No	Yds	Avg	Lg	TD
Merritt	45	1029	22.9	63	0
L. Johnson	21	418	19.9	35	0
Abdullah	9	182	20.2	35	0
Sutherland	3	49	16.3	18	0
Peterson	2	37	18.5	21	0
White	2	47	23.5	27	0
Shelton	- 1	0	0.0	0	0
BEARS	83	1762	21.2	63	0
OPPONENTS	61	1361	22.3	67	0

PUNT RET.	Ret	FC	Yds	Avg	Lg	TD
L. Johnson	28	10	288	10.3	30	0
Merritt	10	2	71	7.1	18	0
BEARS	38	12	359	9.4	30	0
OPPONENTS	46	19	386	8.4	57	0

FGs	1-19	20-29	30-39	40-49	3 50÷			
Edinger	0/0	4/4	5/6	8/10	5/8			
BEARS	0/0	4/4	5/6	8/10	5/8			
OPPONENTS	0/0	17/18	11/13	8/9	1/4			
Edinger:(49	G,49G,	43N)(5	ON)(310	3,25G,5	8N,25G)			
(46G,24G)()	(53G,	42G)()(3	30G,53	G)(39G,	,40G,32G)			
(37G,48G,50G)(35N,22G,40G)(52N)(52G)								
(53G,48G) (4	48B)(	)						

OPPONENTS:(30G,22G,42G)(50N,37G,27G,45N) ()(48G,49G,39B)(49G,28B,36N,35G,50N) (55N,30G, 24G,48G)(44G,24G,24G) (23G,36G,27G,22G)(57G, 31G,42G,25G)()(22G) (21G,31G,27G)(23G,29G)

(42G, 28G)(25G)(30G,32G,33G,26G,33G)

#### DEFENSE

4 76t

19 0

(Top 10)	T	S	Α	FF	FR	PD	Sa	Int	
Urlacher	214	159	55	19	2	2	4.5	1	
Green	138	89	49	5	0	2	1.0	0	
M. Brown	111	71	40	2	1	2	0.0	3	
Azumah	92	73	19	2	2	0	1.0	0	
Colvin	72	58	14	8	3	1	10.5	0	
Caldwell	69	49	20	1	0	1	3.0	0	
Daniels	64	40	24	3	0	1	5.5	0	
Howard	57	43	14	2	0	0	0.5	1	
McQuarters	51	38	13	1	0	1	0.0	1	
A. Brown	49	32	17	3	3	3	2.5	0	
SACKS: Colv	vin 10	.5, Da	niel	s 5.5	i, Ur	lach	er 4.	5,	
Caldwell 3.0	I, A. B	rown	2.5,	Воо	ne 1	.5, K	nigh	t 1.5	,
Azumah 1 O	Groo	n 1 O	D D	ohin	con	1 0	Trav	lor	

Azumah 1.0, Green 1.0, B. Robinson 1.0, Traylor 1.0, Howard 0.5, Tafoya 0.5

TEAM 35.0, OPPONENTS 44.0

USUA		RANKINGS			
Offense	Defense	Team Stats	Bears	Avg	Rank
WRDez White	REAlex Brown	Total Yards	4395	274.7	29
LTMike Gandy	RTKeith Traylor	Rushing Yards	1344	84.0	32
LGKevin Dogins	LTBryan Robinson	Passing Yards	3051	190.7	24
COlin Kreutz	LEPhillip Daniels	Points Scored	281	17.6	27
RGChris Villarrial	WLBBobbie Howard				
RTJames Williams	MLBBrian Urlacher		Орр	Avg	Rank
TEJohn Davis	SLBRosevelt Colvin	Total Yards	5606	350.4	25
WRMarty Booker	RCBJerry Azumah	Rushing Yards	2076	129.8	26
QBJim Miller	LCBR.W. McQuarters	Passing Yards	3530	220.6	24
RBAnthony Thomas	SSMike Green	Points Scored	379	23.7	25
FR Daimon Shelton	ES Mike Brown				

Score by Period

BEARS

OPPONENTS

Returns



#### 2003 CHICAGO BEARS STATISTICS

_			
Paca	176	7_Q	.438

09/07	L	7-49	at San Francisco	67,554
09/14	L	13-24	at Minnesota	64,144
09/29	L	23-38	GREEN BAY	61,500
10/05	W	24-21	OAKLAND	61,099
10/12	L	13-20	at New Orleans	68,390
10/19	L	17-24	at Seattle	65,67
10/26	W	24-16	DETROIT	61,428
11/02	W	20-7	SAN DIEGO	61,500
11/09	L	10-12	at Detroit	61,492
11/16	L	21-23	ST. LOUIS	61,820
11/23	W	19-10	at Denver	75,540
11/30	W	28-3	ARIZONA	61,550
12/07	L	21-34	at Green Bay	70,458
12/14	W	13-10	MINNESOTA	61,804
12/21	W	27-24	WASHINGTON	61,719
12/28	L	3-31	at Kansas City	78,413

SCORING	TDs:	Ru-	Pa	R	K-PAT	
Edinger	0	0	0	0	27/27	2
Thomas	6	6	0	0		
Booker	4	0	4	0		
Stewart	3	3	0	0		
White	3	0	3	0		
Azumah	2	0	0	2		
Clark	2	0	2	0		
Forsey	2	2	0	0		
Gage	2	0	2	0		
Pritchett	2	2	0	0		
Briggs	1	0	0	1		
McQuarters	1	0	0	1		
Terrell	1	0	1	0		
Chandler	0	0	0	0		
BEARS	29	13	12	4	27/27	2
OPPONENTS	36	13	20	3	31/33	3
2-Pt. Conve	sions	s: Ti	EAN	12	-2, OPF	C

PUNTING	No	Yds	Avg	Net	ТВ	In	Lg	E
Maynard	79:	3258	41.2	34.6	9	23	53	-2
BEARS	81	3258	40.2	34.6	9	23	53	2
OPPONENTS	76	3073	40.4	33.3	4	21	62	(
INTS	N	o Y	ds	Avg	Lg	1	TD	

44 11.0 25 0

27

6.8 32 Ω

> Λ 43

Ω 0

89t 2

9/14 3/4

9/14 3/4

72 36 0

0.0

45 45.0

4

2

2

SCURING	IDS:	ĸu	·Pa	<u>- к</u>	K-PAI	Fu	5	Pts
Edinger	0	0	0	0	27/27	26/36	0	105
Thomas	6	6	0	0			0	36
Booker	4	0	4	0			0	24
Stewart	3	3	0	0			1	20
White	3	0	3	0			0	18
Azumah	2	0	0	2			0	12
Clark	2	0	2	0			0	12
Forsey	2	2	0	0			0	12
Gage	2	0	2	0			0	12
Pritchett	2	2	0	0			0	12
Briggs	1	0	0	1			0	6
McQuarters	1	0	0	1			0	6
Terrell	1	0	1	0			0	6
Chandler	0	0	0	0			1	2
BEARS	29	13	12	4	27/27	26/36	2	283
OPPONENTS	36	13	20	3	31/33	31/38	3	346
2-Pt. Conver	sion	s: T	EAN	12	-2, OPF	ONENT	S:	3-3.

76 53 108

69 109 50 118

0 283

346 FG S Dte

Azumah

Tillman

Briggs

BEARS

McQuarters

M. Brown

46

Green	1	3	3.0	3	0
A. Brown	1	0	0.0	0	0
BEARS	15	191	12.7	45t	1
OPPONENTS	20	390	19.5	90t	2
KO RETURNS	No	Yds	Avg	Lg	TD
KO RETURNS Azumah	<b>No</b>	Yds 1191	<b>Avg</b> 29.0	<b>Lg</b> 89t	<b>TD</b> 2
Azumah	41	1191	29.0	89t	2
Azumah Merritt	41 20	1191 405	29.0 20.3	89t 35	2

73 1738 23.8

OPPONENTS 64 1367 21.4

	Bears	0pp
TOTAL FIRST DOWNS	264	289
Rushing	104	104
Passing	143	156
Penalty	17	29
3rd Down: Made/Att	77/228	84/213
3rd Down Pct.	33.8	39.4
4th Down: Made/Att	15/23	6/15
4th Down Pct.	65.2	40.0
POSSESSION AVG.	29:39	30:21
TOTAL NET YARDS	4380	4947
Avg. Per Game	273.8	309.2
Total Plays	1001	992
Avg. Per Play	4.4	5.0
NET YARDS RUSHING	1763	1865
Avg. Per Game	110.2	116.6
Total Rushes	443	449
NET YARDS PASSING	2617	3082
Avg. Per Game	163.6	192.6
Sacked/Yards Lost	43/288	18/105
Gross Yards	2905	3187
Att./Comp.	515/271	525/326
Completion Pct.	52.6	62.1
Had Intercepted	20	15
PUNTS/AVERAGE	81/40.2	76/40.4
NET PUNTING AVG.	81/34.6	76/33.3
PENALTIES/YARDS	92/806	93/746
FUMBLES/BALL LOST	25/9	19/5
TOUCHDOWNS	29	36
Rushing	13	13
Passing	12	20

RUSHING	NO	Yas	Avg	Lg	ΙU
Thomas	244	1024	4.2	67t	6
Stewart	59	290	4.9	25	3
Forsey	50	191	3.8	17	2
Peterson	22	70	3.2	10	0
Pritchett	21	93	4.4	18	2
Abdullah	18	37	2.1	10	0
Chandler	14	35	2.5	11	0
Wade	5	14	2.8	6	0
White	2	13	6.5	12	0
Terrell	- 1	4	4.0	4	0
Maynard	1	0	0.0	0	0
Grossman	3	-1	-0.3	0	0
Booker	3	-7	-2.3	- 1	0
BEARS	443	1763	4.0	67t	13
OPPONENTS	449	1865	4.2	60t	13
DECEIVING	No	Vde	Ava	La	TD

52 715 13.8

44 433 9.8

43 361

18

17 338 19.9

12 137 11.4

11 80 7.3

9 36 4.0

8 55 6.9 17

3 50 16.7 25 Ω

3 37 12.3 22 0

49 583

83 4.6

5 5.0 5 0

-8 -8.0 -8 0

3187 9.8 51

10.7 61t 12

271 2905

11.9

0 9

0

20

PUNT RET.	Ret	FC	Yds	Avg	Lg	TD
McQuarters	37	12	452	12.2	60t	1
Wade	2	- 1	9	4.5	10	0
BEARS	39	13	461	11.8	60t	1
OPPONENTS	36	13	277	7.7	35	0
FGs	1-19	20	-29 30	0-39	40-4	9 50+

4/4 9/13

BEARS 1/1 4/4 9/13 OPPONENTS 0/0 12/12 12/14 6/9 1/3 Edinger:()(42G,43G)(31G,38G,41G)(35G,50G, 48G)(28G,31G)(50G,35G,40G)(37G,32B)(38G, 22G)(43G,48B,41N)(34N)(33G,23G,54G,47G) 12 0

60t	13	(44N,43N)()(38G,22G,46N)(19G,30N,33N,45G)
		(52N,48G)
Lg	TD	OPPONENTS:(22G,29G,28G,24G,26G)(23G,
61t	4	53N)(34G)(36G,39G,32G,33G,47B,49G)(38N,
49	3	50G,30G)(50N,45G)()(46N)(24G,25G,30G,48G)
31	2	(41G,44G,31G)(40N)(32G)(24G,38G,35G,45G)
35	1	(22G)(27G,31N)(38G)
20	0	
57	2	DEFENSE
24	Ω	(Ton 10) T S A FF FD DD So Int

PASSING	Att	Cmp	Yds	Cmp%	Yd/Att	TD	TD%	Int	Int%	Lg	Sack/Lost	Rating
Stewart	251	126	1418	50.2	5.65	7	2.8	12	4.8	61t	25/146	56.8
Chandler	192	107	1050	55.7	5.47	3	1.6	7	3.6	37	14/101	61.3
Grossman	72	38	437	52.8	6.07	2	2.8	- 1	1.4	59t	4/41	74.8
BEARS	515	271	2905	52.6	5.64	12	2.3	20	3.9	61t	43/288	61.0
OPPONENTS	525	326	3187	62.1	6.07	20	3.8	15	2.9	51	18/105	79.9

Rooker

White

Clark

Terrell

Gage

Wade

Lyman

Thomas

Abdullah

Merritt

Forsey

Kreutz

BEARS

OPPONENTS 326

Peterson

Pritchett

DELLEGE								
(Top 10)	T	S	Α	FF	FR	PD	Sa	Ir
Urlacher	153	112	41	0	0	3	2.5	(
Azumah	90	65	25	0	0	10	1.0	4
Tillman	89	64	25	1	0	14	1.0	4
Briggs	81	62	19	0	0	5	0.0	1
M. Brown	81	57	24	0	0	6	0.0	2
A. Brown	79	61	18	2	1	4	5.5	- 1
Holdman	79	56	23	1	0	0	0.0	0
Daniels	64	46	18	1	0	4	2.5	0
Gray	62	42	20	0	1	6	1.0	0
Green	48	31	17	0	0	3	0.5	1

SACKS: A. Brown 5.5, Daniels 2.5, Urlacher 2.5, Haynes 2.0, Azumah 1.0, Boone 1.0, Gray 1.0, Robinson 1.0, Tillman 1.0, Green 0.5 TEAM: 18.0, OPPONENTS: 43.0

USUA	L STARTERS	RANKINGS						
Offense	Defense	Team Stats	Bears	Avg	Rank			
WRDez White	REAlex Brown	Total Yards	4380	273.8	28			
LTMike Gandy	RTBryan Robinson	Rushing Yards	1763	110.2	18			
LGSteve Edwards	LTKeith Traylor	Passing Yards	2617	163.6	30			
COlin Kreutz	LEPhillip Daniels	Points Scored	283	17.7	23t			
RGChris Villarrial	WLBWarrick Holdman							
RTAaron Gibson	MLBBrian Urlacher		Орр	Avg	Rank			
TEDesmond Clark	SLBLance Briggs	Total Yards	4947	309.2	14			
WRMarty Booker	RCBJerry Azumah	Rushing Yards	1865	116.6	16			
QBKordell Stewart	LCBCharles Tillman	Passing Yards	3082	192.6	13			
RBAnthony Thomas	SSBobby Gray	Points Scored	346	18.1	15			
FBStanley Pritchett	FSMike Brown							

#### **ALL-TIME RESULTS**



# 2004 CHICAGO BEARS STATISTICS

Record:	5-11,	.312
Ath Diace	MEC N	orth

09/12	L	16-20	DETROIT	61,535
09/19	W	21-10	at Green Bay	70,688
09/26	L	22-27	at Minnesota	64,163
10/03	L	9-19	PHILADELPHIA	61,894
10/17	L	10-13	WASHINGTON	61,945
10/24	L	7-19	at Tampa Bay	65,550
10/31	W	23-13	SAN FRANCISCO	62,054
11/07	W	28-21	at NY Giants	78,786
11/14	W	19-17	ot at Tennessee	68,932
11/21	L	10-41	INDIANAPOLIS	61,908
11/25	L	7-21	at Dallas	64,026
12/05	W	24-14	MINNESOTA	62,051
12/12	L	3-22	at Jacksonville	67,572
12/19	L	5-24	HOUSTON	62,122
12/26	L	13-19	at Detroit	61,924
01/02	L	14-31	GREEN BAY	62,197

Bears	Opp
230	302
84	109
121	165
25	28
56/223	67/220
25.1	30.5
6/19	4/15
31.6	26.7
28:20	31:40
3816	5390
238.5	336.9
967	1046
3.9	5.2
1624	2050
101.5	128.1
430	496
2192	3340
137.0	208.8
66/449	35/173
2641	3513
471/249	515/287
52.9	55.7
16	17
110/42.6	92/40.4
110/38.3	92/32.0
124/956	120/914
35/21	21/12
26	36
10	9
9	23
7	4
	230 84 121 25 56/223 25.1 6/19 31.6 28:20 3816 238.5 967 3.9 1624 101.5 430 2192 137.0 66/449 2641 471/249 52.9 16 110/42.6 110/38.3 124/956 35/21 26 19

							OPPO!		249 287	2641 3513		3 9 9 23
PASSING	Att	Cmp	Yds	Cmp%	Yd/Att	TD	TD%	Int	Int%	Lg	Sack/Lost	Rating
Hutchinson	161	92	903	57.1	5.61	4	2.5	3	1.9	63	23/160	73.6
Krenzel	127	59	718	46.5	5.65	3	2.4	6	4.7	49t	23/158	52.5
Quinn	98	51	413	52.0	4.21	1	1.0	3	3.1	32	15/109	53.7
Grossman	84	47	607	56.0	7.23	1	1.2	3	3.6	40	5/22	67.9
Edinger	- 1	0	0	0.0	0.00	0	0.0	0	0.0	0	0/0	39.6
BEARS	471	249	2641	52.9	5.61	9	1.9	16	3.4	63	66/449	61.7
OPPONENTS	515	287	3513	55.7	6.82	23	4.5	17	3.3	69	35/173	78.1

Score by Period	1	2	3	4	OT	Tot
BEARS	34	80	36	79	2	231
OPPONENTS	78	117	50	86	0	331

SCORING	TDs:	Ru-	Pa	-R	K-PAT	FG	s	Pts
Edinger	0	0	0	0	22/22	15/24	0	105
T. Jones	7	7	0	0			0	42
Berrian	2	0	2	0			0	12
B. Johnson	2	0	2	0			0	12
McKie	2	0	2	0			0	12
McQuarters	2	0	0	2			0	12
Thomas	2	2	0	0			0	12
Azumah	1	0	0	1			0	6
Briggs	1	0	0	1			0	6
M. Brown	-1	0	0	1			0	6
Clark	-1	0	1	0			0	6
Grossman	1	1	0	0			0	6
Haynes	1	0	0	1			0	6
Lyman	-1	0	1	0			0	6
Terrell	1	0	1	0			0	6
Vasher	1	0	0	1			0	6
Krenzel	0	0	0	0			0	2
Ogunleye	0	0	0	0			1	2
BEARS	26	10	9	7	22/22	15/24	3	231

OPPONENTS 36 9 23 4 35/35 26/36 1 331 2-Pt. Conversions: Krenzel, TEAM 1-4, OPPONENTS: 0-1.

RUSHING	No	Yds	Avg	Lg	TD
T. Jones	240	948	4.0	54	7
Thomas	122	404	3.3	41t	2
Wade	12	76	6.3	14	0
Grossman	- 11	48	4.4	8	- 1
Krenzel	18	41	2.3	12	0
Quinn	3	35	11.7	23	0
Berrian	8	28	3.5	25	0
Peterson	6	19	3.2	13	0
Hutchinson	6	14	2.3	- 11	0
Terrell	3	10	3.3	20	0
McKie	- 1	1	1.0	1	0
BEARS	430	1624	3.8	54	10
OPPONENTS	496	2050	4.1	40	9
RECEIVING	No	Yds	Avg	Lg	TD
T. Jones	56	427	7.6	45	0
Terrell	42	699	16.6	63	- 1

OPPONENT	S 287	3513	12.2	69	23
BEARS	249	2641	10.6	63	9
Gilmore	1	- 11	11.0	- 11	0
Peterson	2	30	15.0	30	0
Lyman	- 11	73	6.6	13	1
Gage	12	156	13.0	32	0
McKie	13	70	5.4	15t	2
B. Johnson	14	55	3.9	14	2
Berrian	15	225	15.0	49t	2
Thomas	17	132	7.8	30	0
Clark	24	282	11.8	31	1
Wade	42	481	11.5	40	0

PUNTING	No	Yds	Avg	Net	TB	In	Lg	В
Maynard	108	4638	42.9	38.7	5	34	58	0
Edinger	2	53	26.5	18.0	0	- 1	30	0
BEARS	110	4691	42.6	38.3	5	35	58	0
OPPONENTS	92	3713	40.4	32.0	13	18	57	0

INIO	140	ius	Avy	Ly	10
Vasher	5	177	35.4	71t	1
Azumah	4	128	32.0	70t	1
McQuarters	2	85	42.5	45t	1
Green	2	0	0.0	0	0
Haynes	1	45	45.0	45t	1
Urlacher	1	42	42.0	42	0
Briggs	1	38	38.0	38t	1
Gray	1	31	31.0	31	0
BEARS	17	546	32.1	71t	5
OPPONENTS	16	222	13.9	45	1
			_		
KO RETURNS	No	Yds	Avg	Lg	TD
Azumah	42	924	22.0	73	0
Berrian	17	385	22.6	41	0
D. Jones	6	112	18.7	23	0
McKie	3	65	21.7	25	0

Azumah	42	924	22.0	73	0
Berrian	17	385	22.6	41	0
D. Jones	6	112	18.7	23	0
McKie	3	65	21.7	25	0
Peterson	3	57	19.0	22	0
McQuarters	2	46	23.0	37	0
B. Johnson	- 1	18	18.0	18	0
BEARS	74	1607	21.7	73	0
OPPONENTS	54	1160	21.5	43	0

PUNT RET.	Ret	FC	Yds	Avg	Lg	TD
McQuarters	44	13	435	9.9	75t	1
Berrian	2	2	10	5.0	12	0
Gage	0	0	56		56	0
Gray	0	0	9		9	0
BEARS	46	15	510	11.1	75t	- 1
OPPONENTS	57	21	380	6.7	29	0

FGs	1-19	20-29	30-39	40-49	50+
Edinger	0/0	6/7	2/5	4/7	3/5
BEARS	0/0	6/7	2/5	4/7	3/5
OPPONENTS	0/0	11/11	6/8	7/11	2/6
Edinger:(27E	3)(45N	I)(34G,2	23G,39N	1,32G)(2	25G)
(46G)()(52G,	45G,5	3N,27G	)(22G,2	1G)(391	1,29G)
(51G)(48N)(5	3G,52	2N)(47N	,42G)(3	9N,436	i)()()
OPPONENTS:	(27G,2	21G)(25	G,45N)(	46N,42	G,24G)
(51G,42G,420	3,40G	39N,45	N)(41G,	26G)(2	2G,22G)
(48G,51G,50I	N)()(5	8N,33G	,52B)(3	4G,20G	)(52N)
(38N)(30G,2	5G)(4	2N,20G	(31G,39	9G,34G,	40G)
(20G)					

#### DEEENGE

DE: 2:102								
(Top 10)	T	S	Α	FF	FR	PD	Sa	Int
Briggs	168	112	56	0	0	5	0.5	1
Green	132	84	48	1	4	11	1.5	2
Urlacher	105	57	48	2	0	3	5.5	1
Hillenmeyer	90	50	40	1	1	1	2.5	0
McQuarters	80	59	21	0	1	8	2.0	2
Scott	77	41	36	1	1	2	2.0	0
A. Brown	73	43	30	2	1	4	6.0	0
T. Johnson	72	53	19	0	1	4	0.0	0
Harris	58	33	25	1	0	0	3.5	0
Azumah	56	45	11	3	0	7	1.5	4
SACKS: A. BI	rown	6.0, l	Jrlac	her	5.5,	0gu	nley	e 5.0
Harris 3.5. I	Boone	2.5	. Hil	lenn	neve	r 2.	5. Ha	ovne

2.0, Scott 2.0, Azumah 1.5, Green 1.5, Idonije 1.0, Worrell 1.0, Briggs 0.5, Ta. Johnson 0.5 TEAM: 35.0, OPPONENTS: 66.0

USUA	L STARTERS	RANKINGS					
Offense	Defense	Team Stats	Bears	Avg	Rank		
WRDavid Terrell	REAlex Brown	Total Yards	3816	238.5	32		
LTQasim Mitchell	RTlan Scott	Rushing Yards	1624	101.5	25t		
LGRuben Brown	LTTommie Harris	Passing Yards	2192	137.0	32		
COlin Kreutz	LEAdewale Ogunleye	Points Scored	231	14.4	32		
RGSteve Edwards	WLBLance Briggs						
RTJohn Tait	MLBBrian Urlacher		Орр	Avg	Rank		
TEDesmond Clark	SLBHunter Hillenmeyer	Total Yards	5390	336.9	21		
WRBobby Wade	RCBJerry Azumah	Rushing Yards	2050	128.1	25		
QBChad Hutchinson	LCBCharles Tillman	Passing Yards	3340	208.8	15		
RBThomas Jones	SSMike Green	Points Scored	331	20.7	13		
FBBryan Johnson	FSTodd Johnson						



#### Record: 11-5, .688

09/11	L	7-9	at Washington	67,554
09/18	W	38-6	DETROIT	64,144
09/25	L	7-24	CINCINNATI	61,500
10/09	L	10-20	at Cleveland	61,099
10/16	W	28-3	MINNESOTA	68,390
10/23	W	10-6	BALTIMORE	65,671
10/30	W	19-13 o	t at Detroit	61,428
11/06	W	20-17	at New Orleans	61,500
11/13	W	17-9	SAN FRANCISCO	61,492
11/20	W	13-3	CAROLINA	61,820
11/27	W	13-10	at Tampa Bay	75,540
12/04	W	19-7	GREEN BAY	61,550
12/11	L	9-21	at Pittsburgh	70,458
12/18	W	16-3	ATLANTA	61,804
12/25	W	24-17	at Green Bay	61,719
01/01	L	10-34	at Minnesota	78,413
PLAYO	FF	S		
01/15	L	21-29	CAROLINA	62,209

	Bears	Орр
TOTAL FIRST DOWNS	233	259
Rushing	99	83
Passing	111	153
Penalty	23	23
3rd Down: Made/Att	62/215	76/238
3rd Down Pct.	28.8	31.9
4th Down: Made/Att	7/16	6/20
4th Down Pct.	43.8	30.0
POSSESSION AVG.	28:41	31:19
TOTAL NET YARDS	4101	4509
Avg. Per Game	256.3	281.8
Total Plays	937	1034
Avg. Per Play	4.4	4.4
NET YARDS RUSHING	2099	1637
Avg. Per Game	131.2	102.3
Total Rushes	488	443
NET YARDS PASSING	2002	2872
Avg. Per Game	125.1	179.5
Sacked/Yards Lost	31/199	41/275
Gross Yards	2201	3147
Att./Comp.	418/219	550/313
Completion Pct.	52.4	56.9
Had Intercepted	15	24
PUNTS/AVERAGE	98/40.5	97/41.1
NET PUNTING AVG.	98/35.0	97/35.1
PENALTIES/YARDS	105/850	118/1016
FUMBLES/BALL LOST	32/13	26/10
TOUCHDOWNS	28	20
Rushing	- 11	9
Passing	- 11	10
Returns	6	1

PASSING	Att	Cmp	Yds	Cmp%	Yd/Att	TD	TD%	Int	Int%	Lg	Sack/Lost	Rating
Orton	368	190	1869	51.6	5.08	9	2.4	13	3.5	54	30/190	59.7
Grossman	39	20	259	51.3	6.64	1	2.6	2	5.1	54	1/9	59.7
Blake	9	8	55	88.9	6.11	1	11.1	0	0.0	17	0/0	129.2
Maynard	2	1	18	50.0	9.00	0	0.0	0	0.0	18	0/0	81.3
BEARS	418	219	2201	52.4	5.27	11	2.6	15	3.6	54	31/199	61.5
ODDONENT	C EEO	212	2147	EC 0	E 72	10	1.0	24	4.4	EC	41/275	61.2

Gage

Score by Period	1	2	3	4	OT	Tot
BEARS	54	82	54	64	6	260
OPPONENTS	35	69	34	64	0	202

SCORING	TDs:	Ru	-Pa	-R	K-PAT	FG	S	Pts
Gould	0	0	0	0	19/20	21/27	0	82
Jones	9	9	0	0			0	54
Muhammad	4	0	4	0			0	24
Clark	2	0	2	0			0	12
M. Edwards	2	0	2	0			0	12
Gage	2	0	2	0			0	12
Peterson	2	2	0	0			0	12
Vasher	2	0	0	2			0	12
Brien	0	0	0	0	7/7	1/4	0	10
Briggs	1	0	0	1			0	6
M. Brown	1	0	0	1			0	6
Gilmore	1	0	1	0			0	6
Tillman	1	0	0	1			0	6
Wade	1	0	0	1			0	6
BEARS	28	11	11	6	26/27	22/31	0	260
OPPONENTS	20	9	10	1	19/20	21/29	0	202
2-Pt. Conve	rsion	ıs:	TEA	М	D-0, <b>OP</b>	PONE	NTS	<b>6:</b> 0-0.

RUSHING	No	Yds	Ava	Lq	TD
Jones	314	1335	4.3	42	9
Peterson	76	391	5.1	36	2
Benson	67	272	4.1	36	0
Orton	24	44	1.8	15	0
Berrian	2	31	15.5	37	0
McKie	3	22	7.3	13	0
B. Johnson	1	5	5.0	5	0
Blake	1	-1	-1.0	-1	0
BEARS	488	2099	4.3	42	11
OPPONENTS	443	1637	3.7	61t	9
DECEIVING	No	Vdc	Ανα	la.	TD

OPPONENTS	313	3147	10.1	56	10
BEARS	219	2201	10.1	54	11
Gilmore	1	1	1.0	1t	1
Benson	1	3	3.0	3	0
Berlin	2	9	4.5	9	0
Reid	3	20	6.7	10	0
McKie	4	15	3.8	11	0
B. Johnson	5	15	3.0	7	0
Peterson	7	48	6.9	18	0
M. Edwards	10	66	6.6	13	2
Wade	10	80	8.0	17	0
Berrian	13	246	18.9	54	0
Bradley	18	230	12.8	54	0
Clark	24	229	9.5	31	2
Julies	20	143	5.5	41	U

31 346

PUNTING	No	Yds	Avg	Net	TB	In	Lg	E
Maynard	96	3937	41.0	35.3	11	24	63	1
Gould	- 1	28	28.0	9.0	0	0	28	0
BEARS	98	3965	40.5	35.0	11	24	63	1
OPPONENTS	97	3982	41.1	35.1	8	27	59	C

Lg

40 0

INTS

BEARS

OPPONENTS

VUSITEI		170	10.1	70	
Tillman	5	172	34.4	95	1
M. Brown	3	116	38.7	72	1
C. Harris	3	44	14.7	44	0
Briggs	2	30	15.0	20	1
Green	1	14	14.0	14	0
Scott	1	3	3.0	3	0
Hillenmeyer	1	0	0.0	0	0
BEARS	24	524	21.8	95	4
OPPONENTS	15	66	4.4	25	0
KO RETURNS	No	Yds	Avg	Lg	TD
KO RETURNS Azumah	<b>No</b> 32	<b>Yds</b> 705	Avg 22.0	<b>Lg</b>	<b>TD</b>
Azumah	32	705	22.0	40	0
Azumah Davis	32 11	705 251	22.0 22.8	40 34	0
Azumah Davis Bradley	32 11 4	705 251 70	22.0 22.8 17.5	40 34 23	0 0
Azumah Davis Bradley McKie	32 11 4 3	705 251 70 29	22.0 22.8 17.5 9.7	40 34 23 17	0 0 0
Azumah Davis Bradley McKie Peterson	32 11 4 3 2	705 251 70 29 32	22.0 22.8 17.5 9.7 16.0	40 34 23 17 19	0 0 0 0

PUNT RET.	Ret	FC	Yds	Avg	Lg	TD
Wade	33	9	317	9.6	73t	1
Berrian	8	3	69	8.6	24	0
Davis	5	- 1	31	6.2	21	0
BEARS	46	13	417	9.1	73t	- 1
OPPONENTS	39	13	312	8.0	85t	1

55 1092 19.9

63 1255 19.9 45 0

FGs	1-19	20-29	30-39	40-49	50+
Gould	0/0	9/9	9/10	3/8	0/0
Brien	0/0	0/0	0/2	1/2	0/0
BEARS	0/0	9/9	9/12	4/10	0/0
OPPONENTS	2/2	7/8	7/10	4/6	1/3
Gould:()()()(4	4G,48	N)()(230	G,47N)(3	38G,200	à)
(35G,47N,280	3)(39N	,37G)(3	3G,39G)	(25G,3	6G)
(21G,40G,25G	,35G,4	13N)(29	G)(35G,	29G,39	G,44N)

(45G)(22G) Brien:()(48G,48N,36N)(39N)()()()()()()()()()()()()()() **Opponents:**(40G,43G,19G)()(33G)(19G,44G) (52N,23G,32B)(40G,29G)(46N,32G,30G)(22G) (30G,52N,34G,29G)(46N,38G)(27G,29N)()()(30G) (38N,39N,26G)(54G,27G)

D	Е	F	Е	N	S	Е	

(Top 10)	T	S	Α	FF	FR	PD	Sa	Ir
Urlacher	171	101	70	-1	0	7	6.0	(
Briggs	170	86	84	3	2	13	2.0	2
Tillman	104	84	20	4	0	18	1.0	5
M. Brown	89	67	22	1	0	6	1.0	3
Ogunleye	77	48	29	3	1	4	10.0	0
A. Brown	75	48	27	3	0	8	6.0	0
Hillenmeyer	71	38	33	0	0	2	1.0	- 1
C. Harris	70	43	27	0	1	8	1.0	3
T. Harris	59	38	21	2	2	0	3.0	0
Vasher	57	43	14	1	0	18	0.0	8
SACKS: Ogun	leye 1	10.0, 4	A. Bro	wn	6.0,	Urla	cher	6.0
Ta. Johnson	5.0, T	. Harri	is 3.0	), Bri	ggs	2.0,	Boor	ıe

1.5, Haynes 1.5, Azumah 1.0, M. Brown 1.0, C. Harris 1.0, Hillenmeyer 1.0, Idonije 1.0, Tillman 1.0 TEAM: 41.0, OPPONENTS: 31.0

USUAL	RANKINGS					
Offense	Defense	Team Stats	Bears	Avg	Rank	
WRMuhsin Muhammad	REAlex Brown	Total Yards	4101	256.3	29	
LTJohn Tait	RTlan Scott	Rushing Yards	2099	131.2	8	
LGRuben Brown	LTTommie Harris	Passing Yards	2002	125.1	31	
COlin Kreutz	LEAdewale Ogunleye	Points Scored	260	16.3	26t	
RGTerrence Metcalf	WLBLance Briggs					
RTFred Miller	MLBBrian Urlacher		Орр	Avg	Rank	
TEDesmond Clark	SLBHunter Hillenmeyer	Total Yards	4509	281.8	2	
WRJustin Gage	RCBNathan Vasher	Rushing Yards	1637	102.3	11	
QBKyle Orton	LCBCharles Tillman	Passing Yards	2872	179.5	5	
RBThomas Jones	SSMike Brown	Points Scored	202	12.6	1	

FS.....Chris Harris

Rushing Yards	2099	131.2	8
Passing Yards	2002	125.1	31
Points Scored	260	16.3	26t
	Орр	Avg	Rank
Total Yards	4509	281.8	2
Rushing Yards	1637	102.3	11
Rushing Yards Passing Yards			

FB.....Bryan Johnson



Record:	13-	3, .	812
1st Place,	NFC		th
Head Coac	hi Loi	rio S	

09/10	W	26-0	at Green Bay	70,918		
09/17	W	34-7	DETROIT	62,181		
09/24	W	19-16	at Minnesota	63,754		
10/01	W	37-6	SEATTLE	62,225		
10/08	W	40-7	BUFFALO	62,206		
10/16	W	24-23	at Arizona	63,977		
10/29	W	41-10	SAN FRANCISCO	62,200		
11/05	L	13-31	MIAMI	62,206		
11/12	W	38-20	at NY Giants	78,641		
11/19	W	10-0	at NY Jets	77,632		
11/26	L	13-17	at New England	68,756		
12/03	W	23-13	MINNESOTA	62,221		
12/11	W	42-27	at St. Louis	66,234		
12/17	W	34-31 0	ot TAMPA BAY	62,260		
12/24	W	26-21	at Detroit	60,665		
12/31	L	7-26	GREEN BAY	62,287		
PLAY0	FFS	3				
01/14	W	27-24 0	ot SEATTLE	62,184		
01/21	W	39-14	NEW ORLEANS	61,817		
02/04	*L	17-29	Indianapolis	74,512		
*Sup	*Super Bowl XLI at Dolphin Stadium in Miami					

	Bears	0pp
TOTAL FIRST DOWNS	300	258
Rushing	103	77
Passing	161	159
Penalty	36	22
3rd Down: Made/Att	85/231	74/239
3rd Down Pct.	36.8	31.0
4th Down: Made/Att	9/13	10/16
4th Down Pct.	69.2	62.5
POSSESSION AVG.	30:34	29:26
TOTAL NET YARDS	5199	4706
Avg. Per Game	324.9	294.1
Total Plays	1042	1023
Avg. Per Play	5.0	4.6
NET YARDS RUSHING	1918	1590
Avg. Per Game	119.9	99.4
Total Rushes	503	402
NET YARDS PASSING	3281	3116
Avg. Per Game	205.1	194.8
Sacked/Yards Lost	25/165	40/272
Gross Yards	3446	3388
Att./Comp.	514/282	581/328
Completion Pct.	54.9	56.5
Had Intercepted	22	24
PUNTS/AVERAGE	77/44.2	100/43.7
NET PUNTING AVG.	77/37.6	100/35.2
PENALTIES/YARDS	112/923	132/1084
FUMBLES/BALL LOST	26/14	32/20
TOUCHDOWNS	47	29
Rushing	14	7
Passing	24	18
Returns	9	4

PASSING

Griese

Jones

Maynard

BEARS

Grossman

Att Cmp Yds

480 262 3193 54.6

514 282 3446

37

32 18 220

OPPONENTS 581 328 3388

Score by Period	1	2	3	4	OT	Tot
BEARS	73	140	101	110	3	427
OPPONENTS	47	71	48	89	0	255

SCORING	TDs:	Ru	-Pa	-R	K-PAT	FG	s	Pts
Gould	0	0	0	0	47/47	32/36	0	143
Benson	6	6	0	0			0	36
Berrian	6	0	6	0			0	36
Clark	6	0	6	0			0	36
Hester	6	0	0	6			0	36
Jones	6	6	0	0			0	36
Muhammad	5	0	5	0			0	30
Bradley	3	0	3	0			0	18
Davis	2	0	2	0			0	12
Gilmore	2	0	2	0			0	12
Peterson	2	2	0	0			0	12
M. Brown	1	0	0	1			0	6
R. Manning	1	0	0	1			0	6
Tillman	1	0	0	1			0	6
Ta. Johnson	0	0	0	0			1	2
BEARS	47	14	24	9	47/47	32/36	1	427
OPPONENTS	29	7	18	4	27/28	18/27	0	255
2-Pt. Conve	rsior	ıs:	TEA	М	0-0, OF	PONE	ITS	S: 0-1

RUSHING	No	Yds	Avg	Lg	TD
Jones	296	1210	4.1	30t	6
Benson	157	647	4.1	30	6
Peterson	10	41	4.1	11	2
McKie	8	18	2.3	7	0
Berrian	2	5	2.5	5	0
Grossman	24	2	0.1	22	0
Griese	6	-5	-0.8	0	0
BEARS	503	1918	3.8	30t	14
OPPONENTS	402	1590	4.0	53	7
RECEIVING	No	Yds	Avg	Lg	TD

Muhammad	60	863	14.4	40	5
Berrian	51	775	15.2	62	6
Clark	45	626	13.9	33	6
Jones	36	154	4.3	21	0
McKie	25	162	6.5	26	0
Davis	22	303	13.8	31	2
Bradley	14	282	20.1	75t	3
Benson	8	54	6.8	22	0
Peterson	6	88	14.7	37	0
Gilmore	6	38	6.3	18	2
Gage	4	68	17.0	34	0
Reid	4	37	9.3	19	0
Grossman	- 1	-4	-4.0	-4	0
BEARS	282	3446	12.2	75t	24
OPPONENTS	328	3388	10.3	64t	18

Cmp%	Yd/Att	TD	TD%	Int	Int%	Lg	Sack/Lost	Rating
54.6	6.65	23	4.8	20	4.2	62	21/142	73.9
56.3	6.88	1	3.1	2	6.3	75t	3/22	62.0
100.0	-4.00	0	0.0	0	0.0	-4	1/1	79.2
100.0	37.00	0	0.0	0	0.0	37	0/0	118.8
54.9	6.70	24	4.7	22	4.3	75t	25/165	73.5
56.5	5.83	18	3.1	24	4.1	64t	40/272	66.5

PUNTING	No	Yds	Avg	Net	ТВ	In	Lg	В
Maynard	77:	3404	44.2	37.6	7	24	65	0
BEARS	77	3404	44.2	37.6	7	24	65	0
OPPONENTS	100	4368	43.7	35.2	12	23	67	0

INTS	No	Yds	Avg	Lg	TD
R. Manning	5	113	22.6	54t	1
Tillman	5	32	6.4	13	0
Urlacher	3	38	12.7	36	0
Vasher	3	- 11	3.7	7	0
D. Manning	2	26	13.0	15	0
A. Brown	2	22	11.0	18	0
C. Harris	2	19	9.5	16	0
Briggs	2	18	9.0	18	0
BEARS	24	524	21.8	54t	1
Opponents	15	66	4.4	55t	4

KO RETURNS	No	Yds	Avg	Lg	TD
Davis	32	753	23.5	42	0
Hester	20	528	26.4	96t	2
Peterson	3	49	16.3	25	0
D. Manning	1	20	20.0	20	0
McClover	- 1	9	9.0	9	0
McKie	1	- 11	11.0	11	0
Muhammad	- 1	3	3.0	3	0
BEARS	59	1373	23.3	96t	2
OPPONENTS	83	1730	20.8	35	0

PUNT RET.	Ret	FC	Yds	Avg	Lg	TD
Hester	47	12	600	12.8	84t	3
Berrian	2	0	7	3.5	7	0
Wesley	1	0	0	0.0	0	0
BEARS	50	12	607	12.1	84t	3
OPPONENTS	38	14	367	9.7	48	0

FGs	1-19	20-29	30-39	40-49	50+
Gould	0/0	6/6	14/16	12/14	0/0
BEARS	0/0	6/6	14/16	12/14	0/0
OPPONENTS	0/0	9/9	2/5	6/9	1/4
Gould:(40G,3	39G,28	G,30G	)(32G,4	5G)	
(41G,24G,31G	,49G)	(36G,2I	0G,41G)		

(42G,43G,32G,41G)(23G)(43G,36G)(38G,38G) (49G)(20G)(45B,46G,32G)()(37N,49N) (38G,37N,25G)(36G,36G,39G,44G)() Opponents:(53N)(40N)(31G,26G,41G)(23G,24G)

()(52N,41G,28G,29G,40N)(23G)(37B,20G) (33N,46G,40G,52N)()(52G)(23G,30G)(48N)(45G) ()(32N,25G,46G)

#### DEFENSE (Top 10)

(Top 10)	T	S	Α	FF	FR	PD	Sa	Int
Urlacher	185	93	92	1	1	8	0.0	3
Briggs	176	117	59	4	1	9	1.0	2
Tillman	88	67	21	1	1	11	0.0	5
D. Manning	80	46	34	4	1	5	0.0	2
A. Brown	71	44	27	3	2	2	7.0	2
Hillenmeyer	68	32	36	0	1	3	0.0	0
Ogunleye	58	34	24	1	3	1	6.5	0
R. Manning	55	41	14	1	0	5	2.0	5
C. Harris	54	42	12	0	0	2	0.0	2
Anderson	48	35	13	4	1	2	12.0	0
SACKS: And	erson	12.0,	A. B	row	n 7.0	), Og	unle	ye
6.5, T. Harris	5.0,	Ta. J	ohns	on 3	3.5, I	Boor	ne 2.1	D, R.

Manning 2.0, Briggs 1.0, Worrell 1.0 TEAM: 40.0, OPPONENTS: 25.0

USUAL	STARTERS		RANKINGS		
Offense	Defense	Team Stats	Bears	Avg	Rank
WRMuhsin Muhammad	REAlex Brown	Total Yards	5199	324.9	15
LTJohn Tait	RTTank Johnson	Rushing Yards	1918	119.9	15
LGRuben Brown	LTTommie Harris	Passing Yards	3281	205.1	14
COlin Kreutz	LEAdewale Ogunleye	Points Scored	427	26.7	2t
RGRoberto Garza	WLBLance Briggs				
RTFred Miller	MLBBrian Urlacher		Орр	Avg	Rank
TEDesmond Clark	SLBHunter Hillenmeyer	Total Yards	4706	294.1	5
WRBernard Berrian	RCBNathan Vasher	Rushing Yards	1590	99.4	6
QBRex Grossman	LCBCharles Tillman	Passing Yards	3116	194.8	11
RBThomas Jones	SSMike Brown	Points Scored	255	15.9	3
FBJason McKie	FSDanieal Manning				



62,272

62,064

Record:	7-9,	.438
4th Bloom	NEC I	lorth

67.837 09/09 1 3-14 at San Diego 09/16 W 20-10 KANSAS CITY 62,095 09/23 I 10-34 DALLAS 62 099 09/30 L 27-37 at Detroit 60.811 10/07 W 27-20 at Green Bay 70.904 10/14 L 31-34 MINNESOTA 62.174 10/21 W 19-16 at Philadelphia 67.806 10/28 L 7-16 DETROIT 62,171 11/11 W 17-6 at Oakland 62.715 11/18 | 23-30 at Seattle 68 249 11/25 W 37-34 ot DENVER 62,148 12/02 L 16-21 NY GIANTS 62 244 12/06 L 16-24 at Washington 82,213 12/17 L 13-20 at Minnesota 63,800

12/23 W 35-7 GREEN BAY

12/30 W 33-25 NEW ORLEANS

	D	0
TOTAL FIRST DOWNS	Bears 266	0pp 305
Rushing	74	100
Passing	168	185
Penalty	24	20
3rd Down: Made/Att		73/223
3rd Down Pct.	34.0	32.7
4th Down: Made/Att		8/13
4th Down Pct.	43.8	61.5
POSSESSION AVG.	28:22	31:38
TOTAL NET YARDS	4692	5675
Avg. Per Game	293.3	354.7
Total Plays	1035	1036
Avg. Per Play	4.5	5.5
NET YARDS RUSHING	1330	1967
Avg. Per Game	83.1	122.9
Total Rushes	423	454
NET YARDS PASSING	3362	3708
Avg. Per Game	210.1	231.8
Sacked/Yards Lost	43/339	41/245
Gross Yards	3701	3953
Att./Comp.	569/327	541/343
Completion Pct.	57.5	63.4
Had Intercepted	21	16
PUNTS/AVERAGE	94/41.9	94/40.5
NET PUNTING AVG.	37.2	32.3
PENALTIES/YARDS	111/839	92/670
FUMBLES/BALL LOST	34/13	34/17
TOUCHDOWNS	34	39
Rushing	8	17
Passing	18	19
Returns	8	3

Score by Period	1	2	3	4	OT	Tot
BEARS	46	97	85	103	3	334
OPPONENTS	33	110	68	137	0	348

SCORING	TDs:	Ru-	-Pa	-R	K-PAT	FG	S	Pts
Gould	0	0	0	0	33/33	31/36	0	126
Hester	8	0	2	6			0	48
Berrian	5	0	5	0			0	30
Benson	4	4	0	0			0	24
Clark	4	0	4	0			0	24
Muhammad	3	0	3	0			0	18
Peterson	3	3	0	0			0	18
Olsen	2	0	2	0			0	14
Bradley	1	0	1	0			0	6
Graham	1	0	0	1			0	6
McKie	1	1	0	0			0	6
St. Clair	1	0	1	0			0	6
Urlacher	1	0	0	1			0	6
BEARS	34	8	18	8	33/33	31/36	1	334
OPPONENTS	39	17	19	3	35/37	25/33	0	348
2-Pt. Conve	rsior	ıs:	Ols	en,	, TEAM	1-1,		
OPPONENTS	: 2-2							

RUSHING	No	Yds	Avg	Lg	TD
Benson	196	674	3.4	43t	4
Peterson	151	510	3.4	21	3
Wolfe	31	85	2.7	25	0
Griese	13	28	2.2	9	0
Grossman	14	27	1.9	12	0
McKie	6	17	2.8	6	- 1
Orton	5	-1	2	1	0
Hester	7	-10	-1.4	5	0
BEARS	423	1330	3.1	43t	8
OPPONENTS	454	1967	4.3	73t	17

RECEIVING	No	Yds	Avg	Lg	TD
Berrian	71	951	13.4	59t	5
Peterson	51	420	8.2	30	0
Clark	44	545	12.4	52	4
Muhammad	40	570	14.3	44	3
Olsen	39	391	10.0	31	2
Hester	20	299	15.0	81t	2
Davis	17	165	9.7	36	0
Benson	17	123	7.2	19	0
Wolfe	9	117	13.0	33	0
McKie	9	33	3.7	10	0
Bradley	6	71	11.8	19t	- 1
Gilmore	3	14	4.7	7	0
St. Clair	1	2	2.0	2t	- 1
BEARS	327	3701	11.3	81t	18
OPPONENTS	343	3953	11.5	71	19

PASSING	Att	Cmp	Yds	Cmp%	Yd/Att	TD	TD%	Int	Int%	Lg	Sack/Lost	Rating
Griese	262	161	1803	61.5	6.88	10	3.8	12	4.6	81t	15/114	75.6
Grossman	225	122	1411	54.2	6.27	4	1.8	7	3.1	59t	25/198	66.4
Orton	80	43	478	53.8	5.98	3	3.8	2	2.5	55t	2/12	73.9
Gould	1	0	0	0.0	0.0	0	0.0	0	0.0	0	0/0	39.6
Peterson	1	1	9	100.0	9.00	1	100.0	0	0.0	9t	0/0	143.8
Hester	0	0	0	0.0	0.0	0	0.0	0	0.0	0	1/15	-
BEARS	569	327	3701	57.5	6.50	18	3.2	21	3.7	81t	43/339	72.2
OPPONENTS	541	343	3953	63.4	7.31	19	3.5	16	3.0	71	41/245	84.7

RCB ......Trumaine McBride

LCB......Charles Tillman

SS.....Adam Archuleta

FS.....Danieal Manning

PUNTING	No	Yds	Avg	Net	TB	In	Lg	В
Maynard	88	3682	41.8	37.4	9	27	56	0
Johnson	4	199	49.8	39.3	1	- 1	60	0
Gould	2	53	26.5	26.5	0	- 1	28	0
BEARS	94	3934	41.9	37.2	10	29	60	0
OPPONENTS	94	3808	40.5	32.3	6	23	64	3

INTS	No	Yds	Avg	Lg	TD
Urlacher	5	101	20.2	85t	1
Tillman	3	24	8.0	20	0
D. Manning	2	33	16.5	33	0
McGowan	2	5	2.5	5	0
Vasher	1	34	34.0	34	0
M .Brown	1	27	27.0	27	0
A. Brown	1	7	7.0	7	0
Archuleta	1	4	4.0	4	0
BEARS	16	235	14.7	85t	1
OPPONENTS	21	285	13.6	64t	2

KU RETURNS	NO	Yas	Avg	Lg	ΙU
Hester	43	934	21.7	97t	2
Davis	12	168	14.0	34	0
Gilmore	3	25	8.3	15	0
D.Manning	3	61	20.3	21	0
Peterson	3	17	5.7	14	0
Idonije	2	2	1.0	2	0
Wolfe	1	27	27.0	27	0
BEARS	67	1234	18.4	97t	2
OPPONENTS	71	1370	19.3	65	1

PUNT RET.	Ret	FC	Yds	Avg	Lg	TD
Hester	42	6	651	15.5	89t	4
Idonije	- 1	0	0	0.0	0	0
McGowan	- 1	0	0	0.0	0	0
BEARS	44	6	651	14.8	89t	4
OPPONENTS	40	19	236	5.9	25	0

FGs 1-19 20-2930-39 40-4950+ Gould 0/0 7/7 12/13 12/14 0/2 BEARS 0/0 7/7 12/13 12/14 0/2 OPPONENTS 0/0 7/9 6/9 9/12 3/3 Gould: (27G)(47G,38G)(20G)(52B,49G,41G) (44G.36G)(32G)(39N.31G.22G.41G.45G)(40N) (32G.53N)(31G.47G.48G)(24G.44G.39G) (35G,46G,41G)(48B,30G,22G,21G)(29G,47G)

(31G.35G)(39G) Opponents: (33B)(45G,48B)(30G,23B,44G) (49G,39B)(37G,37G)(48G,55G)(24G,33G,37G) (26G,52G,29N,20G)(37G,52G)(44N,40G,23G,46G) (23G,22G)()(47N,37N,23G)(42G,48G)()(48G)

#### DEFENSE

(Top 10) FF FR PD Sa Int 158 98 60 0 5 5.0 Briggs 140 80 60 2 1 0.0 Hillenmeyer 101 60 41 2 0.0 0 D. Manning 98 70 28 0 0 2 2.0 Tillman 83 64 19 4 0 5 3.0 McGowan 80 52 28 1 1 2.0 Ogunleye 70 38 32 6 3 3 0.0 0 Archuleta 64 45 19 0 1 1 1.0 A. Brown 58 20 38 2 2 5 1.0 R. Manning 1r.51 36 15 0 1 0.0 0

SACKS: Ogunleye 9.0, Harris 8.0, Anderson 5.0, Urlacher 5.0, A. Brown 4.5, Archuleta 2.0, Briggs 2.0, R. Manning 1.0, Vasher 1.0, Walker 1.0, Williams 1.0, Team 1.0, Adams 0.5

**TEAM:** 41.0, **OPPONENTS:** 43.0

USUAL STARTERS								
Offense	Defense							
WRMuhsin Muhamm	nad REMark Anderson							
LTJohn Tait	RTAnthony Adams							
LGRuben Brown	LTTommie Harris							
COlin Kreutz	LEAdewale Ogunleye							
RGRoberto Garza	WLBLance Briggs							
RTFred Miller	MLBBrian Urlacher							
TEDesmond Clark	SLBHunter Hillenmeyer							

	KANKINGS		
Team Stats	Bears	Avg	Rank
Total Yards	4692	293.3	27
Rushing Yards	1330	83.1	30
Passing Yards	3362	210.1	15
Points Scored	334	20.9	18t

	Орр	Avg	Rank
Total Yards	5675	354.7	28
Rushing Yards	. 1967	122.9	24
Passing Yards	3708	231.8	27
Points Scored	348	21.7	16

WR.....Bernard Berrian

QB.....Rex Grossman

RB.....Cedric Benson

FR lason McKie



Record: 9-7, .563
2nd Place, NFC North
Head Coach, Lovie Smith

09/07	W	29-13		at Indianapolis	66,822	
09/14	L	17-20		at Carolina	73,828	
09/21	L	24-27	ot	TAMPA BAY	62,051	
09/28	W	24-20		PHILADELPHIA	62,099	
10/05	W	34-7		at Detroit	59,790	
10/12	L	20-22		at Atlanta	64,096	
10/19	W	48-41		MINNESOTA	62,235	
11/02	W	27-23		DETROIT	62,188	
11/09	L	14-21		TENNESSEE	62,124	
11/16	L	3-37		at Green Bay	71,040	
11/23	W	27-3		at St. Louis	61,994	
11/30	L	14-34		at Minnesota	63,722	
12/07	W	23-10		JACKSONVILLE	61,736	
12/11	W	27-24	ot	NEW ORLEANS	61,692	
12/22	W	20-17	ot	GREEN BAY	62,151	
12/28	L	24-31		at Houston	70,838	

	Bears	Орр
TOTAL FIRST DOWNS	264	314
Rushing	98	93
Passing	153	208
Penalty	13	13
3rd Down: Made/Att	78/219	81/232
3rd Down Pct.	35.6	34.9
4th Down: Made/Att	6/14	10/21
4th Down Pct.	42.9	47.6
POSSESSION AVG.	28:07	31:53
TOTAL NET YARDS	4734	5355
Avg. Per Game	295.9	334.7
Total Plays	991	1087
Avg. Per Play	4.8	4.9
NET YARDS RUSHING	1673	1496
Avg. Per Game	104.6	93.5
Total Rushes	434	437
NET YARDS PASSING	3061	3859
Avg. Per Game	191.3	241.2
Sacked/Yards Lost	29/168	28/217
Gross Yards	3229	4076
Att./Comp.	528/304	622/383
Completion Pct.	57.6	61.6
Had Intercepted	14	22
PUNTS/AVERAGE	96/41.2	83/42.5
NET PUNTING AVG.	96/38.1	83/37.4
PENALTIES/YARDS	78/610	100/827
FUMBLES/BALL LOST	19/13	17/10
TOUCHDOWNS	42	39
Rushing	15	16
Passing	20	21
Returns	7	2

QB.....Kyle Orton

RB.....Matt Forté

FB.....Jason McKie

Ratin
79.
59.
39.
77.
77.

LCB......Charles Tillman

SS.....Kevin Payne

FS.....Mike Brown

Lloyd

Booker

McKie

Jones

Davis

Peterson

Score by Period	1	2	3	4	OT	Tot
BEARS	109	101	88	71	6	375
OPPONENTS	47	128	72	100	3	350

SCORING	TDs:	Ru	-Pa	-R	K-PAT	FG	s	Pts
Gould	0	0	0	0	41/41	26/29	0	119
Forté	12	8	4	0			0	72
Olsen	5	0	5	0			0	30
Lloyd	3	0	2	1			0	20
R. Davis	3	0	2	1			0	18
Hester	3	0	3	0			0	18
McKie	3	2	1	0			0	18
Orton	3	3	0	0			0	18
Booker	2	0	2	0			0	12
Grossman	2	2	0	0			0	12
Bowman	1	0	0	1			0	6
Briggs	1	0	0	1			0	6
Clark	1	0	1	0			0	6
Manning	1	0	0	1			0	6
Tillman	1	0	0	1			0	6
Wolfe	1	0	0	1			0	6
Ogunleye	0	0	0	0			1	2
BEARS	42	15	20	7	41/41	26/29	1	375
OPPONENTS	39	16	21	2	38/39	26/33	0	350

2-Pt. Conversions: Lloyd, TEAM 1-1, OPPONENTS: 0-0.

RUSHING	No	Yds	Avg	Lg	TD
Forté	316	1238	3.9	50t	8
Jones	34	109	3.2	16	0
Peterson	20	100	5.0	16	0
Wolfe	15	69	4.6	38	0
Hester	6	61	10.2	20	0
Orton	24	49	2.0	12	3
McKie	11	26	2.4	6	2
Davis	3	14	4.7	17	0
Grossman	3	4	1.3	2	2
Booker	1	3	3.0	3	0
Davis	1	0	0.0	0	0
BEARS	434	1673	3.9	50t	15
OPPONENTS	437	1496	3.4	59	16
RECEIVING	No	Yds	Avg	Lg	TD
Forté	63	477	7.6	19	4
Olsen	54	574	10.6	52	5
Hester	51	665	13.0	65t	3
Clark	41	367	9.0	35	1
Davis	35	445	12.7	36	2

26 364 14.0

64

45 7.5

12 12.0

14 211 15.1 51t 2

6

2 5 2.5 3 Ω

	BEARS		304	3229	10.6	65t	20
	OPPOR	IENTS	383	4076	10.6	99t	21
TD	TD%	Int	Int%	Lg	Sack/Los	t	Rating
<b>TD</b>	<b>TD%</b>	Int 12	Int% 2.6	<b>Lg</b> 65t	Sack/Los 27/160	_	79.6
						_	

PUNTING	No	Yds	Avg	Net	TB	In	Lg	В
Maynard	96	3957	41.2	38.1	5	40	67	0
BEARS	96	3957	41.2	38.1	5	40	67	0
OPPONENTS	83	3525	42.5	37.4	8	22	65	2

INIS	NO	Yas	Avg	Lg	IU
Payne	4	147	36.8	50	0
Tillman	3	52	17.3	26t	1
Briggs	3	12	4.0	9	0
Urlacher	2	- 11	5.5	- 11	0
M. Brown	2	0	0.0	0	0
Steltz	1	44	44.0	44	0
Manning	1	42	42.0	42	0
Graham	1	6	6.0	6	0
Bowman	1	0	0.0	0	0
McBride	1	0	0.0	0	0
Ogunleye	1	0	0.0	0	0
Vasher	1	0	0.0	0	0
A. Brown	1	-2	-2.0	-2	0
BEARS	22	312	14.2	50	1
OPPONENTS	14	219	15.6	45t	1
KO RETURNS	No	Yds	Avg	Lg	TD

Manning	36	1070	29.7	83t	1
Hester	31	679	21.9	51	0
Wolfe	5	98	19.6	33	0
McKie	2	38	19.0	20	0
Davis	1	13	13.0	13	0
Davis	1	10	10.0	10	0
Peterson	1	- 11	11.0	- 11	0
BEARS	77	1919	24.9	83t	- 1
OPPONENTS	68	1656	24.4	85	0

PUNT RET.	Ret	FC	Yds	Avg	Lg	TD
Hester	32	14	198	6.2	25	0
Vasher	6	- 1	46	7.7	18	0
Bennett	- 1	0	17	17.0	17	0
BEARS	39	15	261	6.7	25	0
OPPONENTS	36	27	203	5.6	31	0

**1-19 20-29 30-39 40-49 50+** 0/0 6/6 12/12 8/11 0/0 FGs Gould BEARS 0/0 6/6 12/12 8/11 0/0 OPPONENTS 0/0 8/8 8/10 8/12 2/3 Gould: (41G,25G)(26G)(40G,43G,28G,49N)(41G) (37G,45G)(36G,32G)(26G,42B,48G)(36G,41G) (48B)(35G)(43G,38G)()(22G,36G,35G)(28G,35G) (31G,38G)(37G)

Opponents:(396,346)(376,456)(356,216) (50N,47N,246,316)()(296,486,326,416,33N,486) (426,236)(526)(49N)(536,336,456)(40N,436) (23G,27G)(42G)(30G)(46N,28G,38B)(22G)

#### DEFENSE

2

0

.2

Passing Yards...... 3859 ...... 241.2 ........... 30

Points Scored .......350 .....21.9 ......16t

32

19

12 0

(Top 10)	T	S	Α	FF	FR	PD	Sa	Int
Briggs	136	83	53	1	2	7	0.5	3
Payne	129	73	56	0	0	5	1.0	4
Urlacher	107	69	38	0	1	6	0.0	2
M. Brown	101	63	38	0	0	4	1.0	2
Graham	93	73	20	1	1	6	0.0	1
Tillman	91	79	12	4	0	16	0.0	3
Ogunleye	58	34	24	0	0	4	5.0	1
Roach	40	25	15	0	0	1	0.0	0
Dvoracek	40	16	24	0	0	1	0.0	0
A. Brown	39	19	20	1	1	1	6.0	1

SACKS: A. Brown 6.0, Harris 5.0, Ogunleye 5.0, Idonije 3.5, Harrison 2.0, Anderson 1.0, M. Brown 1.0, Hillenmeyer 1.0, Manning 1.0, Payne 1.0, TEAM 1.0, Briggs 0.5

BEARS: 28.0, OPPONENTS: 29.0

USU	AL STARTERS	RANKINGS					
Offense	Defense	Team Stats	Bears	Avg	Rank		
WRRashied Davis	REAlex Brown	Total Yards	4734	295.9	26		
LTJohn St. Clair	NTDusty Dvoracek	Rushing Yards	1673	104.6	24		
LGJosh Beekman	DTTommie Harris	Passing Yards	3061	191.3	21		
COlin Kreutz	LEAdewale Ogunleye	Points Scored	375	23.4	14t		
RGRoberto Garza	WLBLance Briggs						
RTJohn Tait	MLBBrian Urlacher		Орр	Avg	Rank		
TEDesmond Clark	SLBNick Roach	Total Yards	5355	334.7	21		
WP Brandon Hovd	DCB Corey Graham	Duching Varde	1/196	93.5	5		



#### Record: 7-9, .438

3rd Place, NFC North Head Coach: Lovie Smith

09/13	L	15-21	at Green Bay	70,920
09/20	W	17-14	PITTSBURGH	62,231
09/27	W	25-19	at Seattle	67,938
10/04	W	48-24	DETROIT	62,192
10/18	L	14-21	at Atlanta	68,082
10/25	L	10-45	at Cincinnati	64,900
11/01	W	30-6	CLEVELAND	62,262
11/08	L	21-41	ARIZONA	62,309
11/12	L	6-10	at San Francisco	69,732
11/22	L	20-24	PHILADELPHIA	62,421
11/29	L	10-36	at Minnesota	63,854
12/06	W	17-9	ST. LOUIS	61,892
12/13	L	14-21	GREEN BAY	62,214
12/20	L	7-31	at Baltimore	71,011
12/28	W	36-30	ot MINNESOTA	62,479
01/03	W	37-23	at Detroit	56,677

	Bears	Opp
TOTAL FIRST DOWNS	262	312
Rushing	71	105
Passing	170	186
Penalty	21	21
3rd Down: Made/Att	81/217	93/226
3rd Down Pct.	37.3	41.2
4th Down: Made/Att	7/18	6/13
4th Down Pct.	38.9	46.2
POSSESSION AVG.	28:27	31:33
TOTAL NET YARDS	4965	5404
Avg. Per Game	310.3	337.8
Total Plays	971	1033
Avg. Per Play	5.1	5.2
NET YARDS RUSHING	1492	2022
Avg. Per Game	93.3	126.4
Total Rushes	373	467
NET YARDS PASSING	3473	3382
Avg. Per Game	217.1	211.4
Sacked/Yards Lost	35/204	35/272
Gross Yards	3677	3654
Att./Comp.	563/340	531/341
Completion Pct.	60.4	64.2
Had Intercepted	27	13
PUNTS/AVERAGE	77/41.4	71/42.6
NET PUNTING AVG.	77/37.4	71/36.3
PENALTIES/YARDS	100/836	88/744
FUMBLES/BALL LOST	26/7	27/15
TOUCHDOWNS	36	43
Rushing	6	14
Passing	27	29

Score by Period	1	2	3	4	OT	Tot	
BEARS	36	106	85	94	6	327	
OPPONENTS	96	112	69	98	0	375	

SCORING	TDs:	Ru	-Pa	-R	K-PAT	FG	s	Pts
Gould	0	0	0	0	33/33	24/28	0	105
Olsen	8	0	8	0			0	48
Knox	6	0	5	1			0	36
Forté	4	4	0	0			0	26
Aromashodu	1 4	0	4	0			0	24
Bennett	3	0	2	1			0	20
K. Davis	3	0	3	0			0	18
Hester	3	0	3	0			0	18
Clark	2	0	2	0			0	12
Cutler	1	1	0	0			0	6
Tillman	1	0	0	1			0	6
Wolfe	1	1	0	0			0	6
Manning	0	0	0	0			1	2
BEARS	36	6	27	3	33/33	24/28	1	327
OPPONENTS	43	14	29	0	38/40	25/33	0	375
2 Dt Convo	!		n			A TEA		0 0

2-Pt. Conversions: Bennett, Forté, TEAM 2-2, OPPONENTS: 2-3.

RUSHINU	NO	tus	Avy	Ly	עו
Forté	258	929	3.6	61	4
Bell	40	220	5.5	72	0
Cutler	40	173	4.3	30	- 1
Wolfe	22	120	5.5	36	- 1
Peterson	7	51	7.3	15	0
Hester	6	-1	2	7	0
BEARS	373	1492	4.0	72	6
OPPONENTS	467	2022	4.3	62t	14

RECEIVING	No	Yds	Avg	Lg	TD
Olsen	60	612	10.2	41	8
Hester	57	757	13.3	48	3
Forté	57	471	8.3	37	0
Bennett	54	717	13.3	71	2
Knox	45	527	11.7	68	5
Aromashodu	24	298	12.4	39t	4
Clark	19	145	7.6	26	2
K. Davis	9	75	8.3	18	3
R. Davis	5	35	7.0	10	0
McKie	5	13	2.6	8	0
Wolfe	2	12	6.0	12	0
Peterson	2	- 11	5.5	7	0
Bell	1	4	4.0	4	0
BEARS	340	3677	10.8	71	27
OPPONENTS	341	3654	10.7	50t	29

Tot	PUNTING	No	Yds	Avg	Net	TB	In	Lg	В
327	Maynard	77	3191	41.4	37.4	2	26	66	0
375	BEARS	77	3191	41.4	37.4	2	26	66	0
	ODDONENTO	71	2026	42 C	26.2	c	21	61	n

INTS	No	Yds	Avg	Lg	TD
Bowman	6	67	11.2	39	0
Tillman	2	35	17.5	21t	1
Manning	- 1	35	35.0	35	0
Harris	- 1	6	6.0	6	0
Vasher	- 1	1	1.0	1	0
Briggs	- 1	0	0.0	0	0
Hillenmeyer	- 1	0	0.0	0	0
BEARS	13	144	11.1	39	1
OPPONENTS	27	365	13.5	67	0
VO DETIIDNE	No	Vdc	Ava	La	TD

KO RETURNS	No	Yds	Avg	Lg	TD
Knox	32	927	29.0	102t	1
Manning	28	744	26.6	59	0
R. Davis	9	114	12.7	22	0
Hester	7	156	22.3	44	0
Bennett	2	40	20.0	22	0
Aromashodu	- 1	18	18.0	18	0
Idonije	- 1	0	0.0	0	0
BEARS	80	1999	25.0	102t	1
OPPONENTS	64	1552	24.3	62	n

PUNT RET.	Ret	FC	Yds	Avg	Lg	TD
Hester	24	5	187	7.8	33	0
Bennett	14	2	143	10.2	49t	1
Knox	- 1	0	0	0.0	0	0
BEARS	39	7	330	8.5	49t	1
OPPONENTS	34	14	272	8.0	53	0

FGs	1-19	20-29	30-39	40-49	50+				
Gould	0/0	9/9	6/6	7/10	2/3				
BEARS	0/0	9/9	6/6	7/10	2/3				
OPPONENTS	0/0	6/6	8/12	8/12	3/3				
Gould: (47G,21G)(44G)(53N,37G)(52G,22G)									

()(22G)(37G,29G,32G)(48B)(50G,38G) (45G,28G,28G,49G,48B)(38G)(27G)()() (22G,42G,41G,45N)(44G,28G,34G) Opponents: (49N,52G,39G)(38N,43N) (46G,37G,43N,34N,39G,46G)(35G)()(29G) ()(43G,30G)(39N,21G)(25G)(52G,37G,20G) (20G,48G,50G)(33G,26G,42N)(30N,40G)(41G)

#### (42G,48G,32G) DEFENSE

(Top 10)	Т	S	Α	FF	FR	PD	Sa	Int
Briggs	147	97	50	0	0	2	2.5	1
Hillenmeyer	105	62	43	4	1	6	2.5	1
Tillman	86	64	22	6	1	7	0.0	2
Roach	82	47	35	3	1	4	2.0	0
Manning	77	54	23	2	2	3	1.0	1
Bowman	75	56	19	1	0	6	0.0	6
Afalava	70	45	25	1	1	6	2.0	0
Payne	60	41	19	0	0	5	0.0	0
Williams	49	31	18	0	0	2	0.0	0
A. Adams	42	18	24	0	2	1	2.0	0
CACKC. Ogui	مبرماه	CE	A Dr		0.0	And	loro	

SACKS: Ogunleye 6.5, A. Brown 6.0, Anderson 3.5, Briggs 2.5, Idonije 2.5, Harris 2.5, Hillenmeyer 2.5, A. Adams 2.0, Afalava 2.0, Roach 2.0, Harrison 1.0, Manning 1.0, TEAM 1.0 BEARS: 35.0, OPPONENTS: 35.0

PASSING	Att	Cmp	Yds	Cmp%	Yd/Att	TD	TD%	Int	Int%	Lg	Sack/Lost	Rating
Cutler	555	336	3666	60.5	6.61	27	4.9	26	4.7	71	35/204	76.8
Hanie	7	3	11	42.9	1.57	0	0.0	1	14.3	5	0/0	10.7
Maynard	- 1	- 1	0	100.0	0.00	0	0.0	0	0.0	0	0/0	79.2
BEARS	563	340	3677	60.4	6.53	27	4.8	27	4.8	71	35/204	75.6
OPPONENTS	531	341	3654	64.2	6.88	29	5.5	13	2.4	50t	35/272	92.3

USU	AL STARTERS	RANKINGS				
Offense	Defense	Team Stats	Bears	Avg	Rank	
WREarl Bennett	REAlex Brown	Total Yards	4965	310.3	23	
LTOrlando Pace	NTAnthony Adams	Rushing Yards	1492	93.3	29	
LGFrank Omiyale	DTTommie Harris	Passing Yards	3473	217.1	17	
COlin Kreutz	LEAdewale Ogunleye	Points Scored	327	20.4	19	
RGRoberto Garza	WLBLance Briggs					
RTChris Williams	MLBHunter Hillenmeyer		Орр	Avg	Rank	
TEGreg Olsen	SLBNick Roach	Total Yards	5404	337.8	17	
WRDevin Hester	RCBZackary Bowman	Rushing Yards	2022	126.4	23	
QBJay Cutler	LCBCharles Tillman	Passing Yards	3382	211.4	13	
RBMatt Forté	SSAl Afalava	Points Scored	375	23.4	21t	
FBJason McKie	FSDanieal Manning					



Record:	11-5, .688	
1st Place.	NFC North	

09/12	W	19-14	DETROIT	62,080
09/19	W	27-20	at Dallas	85,168
09/27	W	20-17	GREEN BAY	62,179
10/03	L	3-17	at NY Giants	77,716
10/10	W	23-6	at Carolina	73,464
10/17	L	20-23	SEATTLE	62,137
10/24	L	14-17	WASHINGTON	62,155
11/07	W	22-19	at Buffalo (Toronto)	50,746
11/14	W	27-13	MINNESOTA	62,206
11/18	W	16-0	at Miami	68,752
11/28	W	31-26	PHILADELPHIA	62,147
12/05	W	24-20	at Detroit	58,119
12/12	L	7-36	NEW ENGLAND	62,347
12/20	W	40-14	at Minnesota	40,504
12/26	W	38-34	NY JETS	62,310
01/02	L	3-10	at Green Bay	70,833
PLAYO	FF	S		
01/16	W	35-24	SEATTLE	62,265
01/23	L	14-21	GREEN BAY	62,377

	Bears	Орр
TOTAL FIRST DOWNS	263	282
Rushing	76	88
Passing	163	183
Penalty	24	11
3rd Down: Made/Att	64/195	75/216
3rd Down Pct.	32.8	34.7
4th Down: Made/Att	2/7	6/13
4th Down Pct.	28.6	46.2
POSSESSION AVG.	29:31	30:29
TOTAL NET YARDS	4631	5029
Avg. Per Game	289.4	314.3
Total Plays	936	1002
Avg. Per Play	4.9	5.0
NET YARDS RUSHING	1616	1441
Avg. Per Game	101.0	90.1
Total Rushes	414	386
NET YARDS PASSING	3015	3588
Avg. Per Game	188.4	224.3
Sacked/Yards Lost	56/382	34/232
Gross Yards	3397	3820
Att./Comp.	466/276	582/363
Completion Pct.	59.2	62.4
Had Intercepted	21	21
PUNTS/AVERAGE	83/40.1	88/40.6
NET PUNTING AVG.	83/35.2	88/32.6
PENALTIES/YARDS	91/768	93/790
FUMBLES/BALL LOST	19/10	37/14
TOUCHDOWNS	37	32
Rushing	10	14
Passing	23	14
Returns	4	4

Score by Period	1	2	3	4	OT	Tot
BEARS	88	95	84	67	0	334
OPPONENTS	68	111	54	53	0	286

SCORING	TDs:	Ru	-Pa	- R	K-PAT	FG	S	Pts
Gould	0	0	0	0	35/35	25/30	0	110
Forté	9	6	3	0			0	56
Hester	7	0	4	3			0	42
Olsen	5	0	5	0			0	30
Knox	5	0	5	0			0	30
Bennett	3	0	3	0			0	18
Taylor	3	3	0	0			0	18
Manumaleu	nal	0	1	0			0	6
R. Davis	1	0	1	0			0	6
Cutler	1	1	0	0			0	6
K. Davis	1	0	1	0			0	6
Moore	1	0	0	1			0	6
BEARS	37	10	23	4	35/35	25/30	0	334
OPPONENTS	32	14	14	4	29/31	21/27	1	286
2-Pt. Conversions: Forté, TEAM 1-2,								
OPPONENTS	: 0-1.							

RUSHING	No	Yds	Avg	Lg	TD
Forté	237	1069	4.5	68t	6
Taylor	112	267	2.4	24	3
Cutler	50	232	4.6	25	- 1
Hester	7	30	4.3	11	0
Bennett	2	9	4.5	5	0
Wolfe	4	8	2.0	7	0
Knox	1	2	2.0	2	0
Hanie	1	-1	-1.0	-1	0
BEARS	414	1616	3.9	68t	10
OPPONENTS	386	1441	3.7	45	14
RECEIVING	No	Yds	Avg	Lg	TD
Knox	51	960	18.8	67t	5
Forté	51	547	10.7	89t	3
Bennett	46	561	12.2	48	3
Olsen	41	404	9.9	39t	5
Hester	40	475	11.9	39	4
Taylor	20	139	7.0	18	0
Aromashodu	10	149	14.9	34	0
R. Davis	9	84	9.3	21	- 1
Manumaleur	na 5	43	8.6	16	- 1
K. Davis	1	19	19.0	19t	- 1
Clark	1	12	12.0	12	0
Williams	1	4	4.0	4	0
BEARS	276	3397	12.3	89t	23
OPPONENTS	363	3820	10.5	59t	14

PUNTING	No	Yds	Avg	Net	ТВ	In	Lg	В
Maynard	83	3326	40.1	35.2	5	24	56	0
BEARS	83	3326	40.1	35.2	5	24	56	0
ODDONENTS	22	3569	40 B	32 E	7	30	58	n

INTS	No	Yds	Avg	Lg	TD
Tillman	5	127	25.4	56	0
C. Harris	5	69	13.8	39	0
D. Moore	4	95	23.8	54t	1
Briggs	2	1	0.5	1	0
Peppers	2	1	0.5	1	0
Jennings	1	39	39.0	39	0
Manning	1	0	0.0	0	0
Urlacher	1	0	0.0	0	0
BEARS	21	332	15.8	56	1
OPPONENTS	21	247	11.8	92t	2
					_
OPPONENTS KO RETURNS	21 No	247 Yds	11.8 Avg	92t Lg	2 TD
					_
KO RETURNS	No	Yds	Avg	Lg	TD
KO RETURNS Manning	<b>No</b>	Yds 816	Avg 24.7	<b>Lg</b>	<b>TD</b>
KO RETURNS Manning Hester	<b>No</b> 33 12	Yds 816 427	Avg 24.7 35.6	<b>Lg</b> 62 79	<b>TD</b> 0 0
KO RETURNS Manning Hester Knox	33 12 8	Yds 816 427 182	Avg 24.7 35.6 22.8	<b>Lg</b> 62 79 42	<b>TD</b> 0 0 0
KO RETURNS Manning Hester Knox R. Davis	33 12 8 5	Yds 816 427 182 70	Avg 24.7 35.6 22.8 14.0	<b>Lg</b> 62 79 42 32	TD 0 0 0 0 0 0

PUNT RET.	Ret	FC	Yds	Avg	Lg	TD
Hester	33	10	564	17.1	89t	3
BEARS	33	10	564	17.1	<b>89</b> t	3
OPPONENTS	39	10	303	7.8	62t	1

FGs	1-19	20-29	30-39	40-4	9 50+
Gould	1/1	9/9	8/9	4/7	3/4
BEARS	1/1	9/9	8/9	4/7	3/4
OPPONENTS	0/0	9/9	7/11	3/4	2/3
Gould: (20G,	31G)(3	8G,40G	)(49N,2	5G,19G	i)
(40C)(20C E	20 421	21/246	246 646	2)( )(42	(IAS

(400)(28b,536,450)(340,240,349)) (742W) (43N,346,376)(476,246,560)(236)(546)() (296,236,346,206)(376,35N)(306) Oppoments: ()(286,44N,466)(386,378)(226,38N) (246,51N,536)()(466,37N)()(366,39N,336)() (456,366,226,366)(506,256)(306,256,296)()

#### (26G,34G)(23G) DEFENSE

(TOP TO)	- 1	5	A	FF	FK	PU	Sa	Int
Urlacher	146	90	56	2	3	13	4.0	1
Briggs	121	75	46	2	1	7	2.0	2
Tillman	101	66	35	3	2	11	0.0	5
C. Harris	96	57	39	0	2	2	0.0	5
Manning	85	55	30	0	0	5	0.0	1
Jennings	66	41	25	1	1	9	0.0	1
Tinoisamoa	51	22	29	1	0	1	1.0	0
Peppers	50	33	17	3	0	7	8.0	2
Idonije	46	25	21	3	0	5	8.0	0
D. Moore	44	29	15	1	0	3	1.0	4

Sacks: Idonije 8.0, Peppers 8.0, Urlacher 4.0, Melton 2.5, Adams 2.0, Toeaina 2.0, Briggs 2.0, T. Harris 1.5, Wootton 1.0, D. Moore 1.0, Tinoisamoa 1.0, Iwuh 1.0

BEARS: 34.0, OPPONENTS: 56.0

PASSING	Att	Cmp	Yds	Cmp%	Yd/Att	TD	TD%	Int	Int%	Lg	Sack/Lost	Rating
Cutler	432	261	3274	60.4	7.6	23	5.3	16	3.7	89t	52/352	86.3
Collins	27	10	68	37.0	2.5	0	0.0	5	18.5	19	2/15	5.9
Hanie	7	5	55	71.4	7.9	0	0.0	0	0.0	26	2/15	94.3
BEARS	466	276	3397	59.2	7.3	23	4.9	21	4.5	89t	56/382	79.5
OPPONENT	S 582	363	3820	62.4	6.6	14	2.4	21	3.6	59t	34/232	74.4

USUAL S	TARTERS	RANKINGS					
Offense	Defense	Team Stats	Bears	Avg	Rank		
WRJohnny Knox	REJulius Peppers	Total Yards	4631	289.4	30		
LTFrank Omiyale	NTAnthony Adams	Rushing Yards	1616	101.0	22		
LGChris Williams	DTMatt Toeaina	Passing Yards	3015	188.4	28		
COlin Kreutz	LEIsrael Idonije	Points Scored	334	20.9	2		
RGRoberto Garza	WLBLance Briggs						
RTJ'Marcus Webb	MLBBrian Urlacher		Орр	Avg	Rank		
TEGreg Olsen	SLBPisa Tinoisamoa	Total Yards	5029	314.3			
WRDevin Hester	RCBCharles Tillman	Rushing Yards	1441	90.1	2		
QBJay Cutler	LCBTim Jennings	Passing Yards	3588	224.3	20		
RBMatt Forté	SSDanieal Manning	Points Scored	286	17.9	4		
FBBrandon Manumaleuna	FSChris Harris						



Record	: 8-8	, .500
3rd Place	, NFC	

09/11 V	Ν	30-12	ATLANTA	62,115
09/18 1	L	13-30	at New Orleans	73,019
09/25	L	17-27	GREEN BAY	62,339
10/02 V	Ν	34-29	CAROLINA	62,135
10/10 I	L	13-24	at Detroit	67,861
10/16 V	Ν	39-10	MINNESOTA	62,322
10/23 V	Ν	24-18	vs. Tampa Bay*	76,981
11/07 V	Ν	30-24	at Philadelphia	69,144
11/13 V	Ν	37-13	DETROIT	62,396
11/20 V	Ν	31-20	SAN DIEGO	62,344
11/27	L	20-25	at Oakland	59,244
12/04 I	L	3-10	KANSAS CITY	61,973
12/11	L	10-13 ot	at Denver	76,487
12/18	L	14-38	SEATTLE	61,542
12/25 I	L	21-35	at Green Bay	70,574
01/01 V	Ν	17-13	at Minnesota	62,867
* at Lon	ndo	on, Englar	nd	

	Bears	Орр
TOTAL FIRST DOWNS	271	291
Rushing	97	75
Passing	153	199
Penalty	21	17
3rd Down: Made/Att	66/203	80/229
3rd Down Pct.	32.5	34.9
4th Down: Made/Att	2/8	7/17
4th Down Pct.	25.0	41.2
POSSESSION AVG.	30:13	29:47
TOTAL NET YARDS	5026	5607
Avg. Per Game	314.1	350.4
Total Plays	978	1048
Avg. Per Play	5.1	5.4
NET YARDS RUSHING	2015	1542
Avg. Per Game	125.9	96.4
Total Rushes	456	384
NET YARDS PASSING	3011	4065
Avg. Per Game	188.2	254.1
Sacked/Yards Lost	49/335	33/208
Gross Yards	3346	4273
Att./Comp.	473/268	631/383
Completion Pct.	56.7	60.7
Had Intercepted	20	20
PUNTS/AVERAGE	89/43.9	85/42.7
NET PUNTING AVG.	40.4	36.7
PENALTIES/YARDS	104/800	98/719
FUMBLES/BALL LOST	26/9	23/11
TOUCHDOWNS	38	36
Rushing	10	10
Passing	18	22
Returns	10	4

Score by Pe	eriod	1		2	3	4	OT	Tot
BEARS		7	1	128	82	66	0	353
OPPONENTS		5	1	99	95	93	3	341
SCORING	TDs:	Ru-	Pa	ı-R	K-PA	T FO	a s	Pts
Gould	0	0	0	0	37/3	7 28/	32 0	121
Barber	6	6	0	0			0	36
K. Davis	5	0	5	0			0	30
Forté	4	3	1	0			0	24
Hester	4	0	1	3			0	24
Sanzenbach	er3	0	3	0			0	18
Knox	2	0	2	0			0	12
Spaeth	2	0	2	0			0	12
Tillman	2	0	0	2			0	12
R. Williams	2	0	2	0			0	12
Bell	1	0	1	0			0	6
Bennett	1	0	1	0			0	6
Cutler	1	1	0	0			0	6
Idonije	1	0	0	1			0	6
D. Moore	1	0	0	1			0	6
Urlacher	1	0	0	1			0	6
E. Williams	1	0	0	1			0	6
Wright	1	0	0	1			0	6
McCown	0	0	0	0			0	2
Paea	0	0	0	0			1	2
BEARS	38	10	18	10	37/3	7 28/	32 1	353
OPPONENTS	36	10	22	4	33/3	3 30/	36 1	341
2-Pt. Conve	sions	s: N	100	ow	n, TE	AM: 1-	1,	

орронента: о	-3
RUSHING	N

Forté

Barber	114	422	3.7	29	6
Bell	79	337	4.3	26	0
Hanie	13	98	7.5	24	0
McCown	12	68	5.7	28	0
Cutler	18	55	3.1	12	1
Allen	15	48	3.2	13	0
Sanzenbach	er 1	-4	-4.0	-4	0
Hester	- 1	-6	-6.0	-6	0
BEARS	456	2015	4.4	46	10
OPPONENTS	384	1542	4.0	88t	10
RECEIVING	No	Yds	Avg	Lg	TD
Forté	52	490	9.4	56t	1
Knox	37	727	19.6	81	2
R. Williams	37	507	13.7	25t	2
Sanzenbach	er 27	276	10.2	22	3
Hester	26	369	14.2	53	1
Bennett	24	381	15.9	49	1
Bell	19	133	7.0	25t	1
Davis	18	206	11.4	32t	5
Hurd	8	109	13.6	28	0
Clutts	8	48	6.0	10	0
Spaeth	7	50	7.1	13	2
Barber	5	50	10.0	16	0
BEARS	268	3346	12.5	81	18
OPPONENTS	383	4273	11.2	79t	22

No Yds Avg Lg TD 203 997 4.9 46

PASSING	Att	Cmp	Yds	Cmp%	Yd/Att	TD	TD%	Int	Int%	Lg	Sack/Lost	Rating
Cutler	314	182	2319	58.0	7.39	13	4.1	7	2.2	56t	23/159	85.7
Hanie	102	51	613	50.0	6.01	3	2.9	9	8.8	81	19/133	41.8
McCown	55	35	414	63.6	7.53	2	3.6	4	7.3	49	7/43	68.3
Forté	- 1	0	0	0.0	0.00	0	0.0	0	0.0	0	0/0	39.6
Podlesh	- 1	0	0	0.0	0.00	0	0.0	0	0.0	0	0/0	39.6
BEARS	473	268	3346	56.7	7.07	18	3.8	20	4.2	81	49/335	73.8
OPPONENTS	631	383	4273	60.7	6.77	22	3.5	20	3.2	79t	33/208	79.3

PUNTING	No	Yds	Avg	Net	TB	In	Lg	В
Podlesh	89	3903	43.9	40.4	4	21	70	0
BEARS	89	3903	43.9	40.4	4	21	70	0
OPPONENTS	85	3628	42.7	36.7	2	27	80	0

127 25.4

INTS Tillman

REARS

Moore	4	31	7.8	20t	1
Tillman	3	66	22.0	44t	2
Wright	3	60	20.0	36	1
Graham	3	- 11	3.7	10	0
Urlacher	3	7	2.3	8	0
Jennings	2	2	1.0	1	0
Briggs	1	0	0.0	0	0
Conte	1	0	0.0	0	0
BEARS	20	177	8.9	44t	4
OPPONENTS	20	380	19.0	73	3
OPPUNENTS	20	300	13.0	/3	3
					-
KO RETURNS	No	Yds	Avg	Lg	TD
	No 33	<b>Yds</b> 723	Avg 21.9	<b>Lg</b> 98t	<b>TD</b>
KO RETURNS	No 33 15	7ds 723 397	Avg 21.9 26.5	<b>Lg</b> 98t 56	<b>TD</b> 1 0
KO RETURNS Hester	No 33	<b>Yds</b> 723	Avg 21.9	<b>Lg</b> 98t	<b>TD</b>
KO RETURNS Hester Knox	No 33 15	7ds 723 397	Avg 21.9 26.5	<b>Lg</b> 98t 56	<b>TD</b> 1 0
KO RETURNS Hester Knox Bell	No 33 15 2	7ds 723 397 45	Avg 21.9 26.5 22.5	<b>Lg</b> 98t 56 25	1 0 0
KO RETURNS Hester Knox Bell Spaeth	No 33 15 2 2	Yds 723 397 45 14	Avg 21.9 26.5 22.5 7.0	98t 56 25 7	TD 1 0 0 0 0
KO RETURNS Hester Knox Bell Spaeth Adams	No 33 15 2 2	7ds 723 397 45 14 0	21.9 26.5 22.5 7.0 0.0	98t 56 25 7 0	1 0 0 0

PUNT RET.	Ret	FC	Yds	Avg	Lg	TD
Hester	28	15	454	16.2	82t	2
Bennett	- 1	- 1	7	7.0	7	0
Knox	- 1	0	9	9.0	9	0
BEARS	30	16	470	15.7	82t	2
OPPONENTS	41	27	223	5.4	36	0

OPPONENTS 35 855 24.4

24 24.0

57 1238 21.7 98t

24 0

0

Gould	0/0	10/10	6/6	6/10	6/6
BEARS	0/0	10/10	6/6	6/10	6/6
OPPONENTS	1/1	9/10	10/12	7/8	3/5
Gould: (41G,2	23G,26	G)(42G,	38G)(2	5G)(20	G,24G)
(44G,49G)(5)	IG,260	3,22G)(4	1N,25G	)(51G,38	3G,22G)
(43G,35G,43	N,50G	)(42G)(5	50G,53	G)(32G,	41N)
(57G)					

1-19 20-2930-39 40-4950+

()(49N,35G,30G)(27G)

Opponents: (48G,25G)(31G,29G,53G)(37G,28G) (29G,39G,34B,38G,52N)(31G)(37G,38N)(33G)(47G) (29G,35G)(28G,55N,48G)(40G,47G,19G,37G,44G) (21G)(28B,59G,51G)(33G)()(26G,48B,26G)

DEFENSE	
(Ton 10)	

DEFENSE								
(Top 10)	T	S	Α	FF	FR	PD	Sa	Int
Briggs	147	86	61	2	0	3	0.0	1
Urlacher	135	77	58	0	2	7	0.0	3
Tillman	113	83	30	4	2	13	1.0	3
Jennings	87	62	25	1	1	8	0.0	2
Wright	78	52	26	0	0	4	0.0	3
Roach	61	26	35	0	0	3	0.0	0
Moore	60	43	17	0	0	8	1.0	4
Idonije	57	28	29	1	2	0	5.0	0
Steltz	48	28	20	2	0	1	1.0	0
Conto	47	22	24	0	0	1	0.0	1

Sacks: Peppers 11.0, Melton 7.0, Idonije 5.0, Okoye 4.0, Paea 2.0, C. Davis 1.0, Steltz 1.0, Tillman 1.0, TEAM 1.0

BEARS: 33.0, OPPONENTS: 49.0

USU	AL STARTERS	RANKINGS					
Offense	Defense	Team Stats	Bears	Avg	Rank		
WRRoy Williams	REJulius Peppers	Total Yards	5026	314.1	24		
LTJ'Marcus Webb	NTHenry Melton	Rushing Yards	2015	125.9	9		
LGChris Williams	DTMatt Toeaina	Passing Yards	3011	188.2	26		
CRoberto Garza	LEIsrael Idonije	Points Scored	353	22.1	17		
RGChris Spencer	WLBLance Briggs						
RTLance Louis	MLBBrian Urlacher		Орр	Avg	Rank		
TEKellen Davis	SLBNick Roach	Total Yards	5607	350.4	17		
WRDevin Hester	RCBCharles Tillman	Rushing Yards	1542	96.4	5		
QBJay Cutler	LCBTim Jennings	Passing Yards	4065	254.1	28		
RBMatt Forté	SSMajor Wright	Points Scored	341	21.3	14		
FBTyler Clutts	FSChris Conte						

#### ALL-TIME RESULTS

INTS



Lg

# **2012 CHICAGO BEARS STATISTICS**

Record: 10-6, .625
3rd Place, NFC North
Hand Oracle Louis Coulds

ı					
	09/09	W	41-21	INDIANAPOLIS	62,341
	09/13	L	10-23	at Green Bay	70,543
	09/23	W	23-6	ST. LOUIS	62,224
	10/01	W	34-18	at Dallas	90,080
	10/07	W	41-3	at Jacksonville	67,012
	10/22	W	13-7	DETROIT	62,300
	10/28	W	23-22	CAROLINA	62,254
	11/04	W	51-20	at Tennessee	69,143
	11/11	L	6-13	HOUSTON	62,410
	11/19	L	7-32	at San Francisco	69,732
	11/25	W	28-10	MINNESOTA	62,306
	12/02	L	17-23 (	ot SEATTLE	62,264
	12/09	L	14-21	at Minnesota	64,134
	12/16	L	13-21	GREEN BAY	62,534
	12/23	W	28-13	at Arizona	62,734
	12/30	W	26-24	at Detroit	64,451

	Bears	Орр
TOTAL FIRST DOWNS	292	286
Rushing	99	75
Passing	163	186
Penalty	30	25
3rd Down: Made/Att	80/219	78/220
3rd Down Pct.	36.5	35.5
4th Down: Made/Att	5/13	10/16
4th Down Pct.	38.5	62.5
POSSESSION AVG.	31:33	28:27
TOTAL NET YARDS	4696	5050
Avg. Per Game	310.6	315.6
Total Plays	999	1021
Avg. Per Play	4.7	4.9
NET YARDS RUSHING	1970	1627
Avg. Per Game	123.1	101.7
Total Rushes	470	388
NET YARDS PASSING	2999	3423
Avg. Per Game	187.4	213.9
Sacked/Yards Lost	44/299	41/289
Gross Yards	3298	3712
Att./Comp.	485/287	592/350
Completion Pct.	59.2	59.1
Had Intercepted	16	24
PUNTS/AVERAGE	81/42.0	89/43.6
NET PUNTING AVG.	81/39.4	89/38.8
PENALTIES/YARDS	102/811	78/704
FUMBLES/BALL LOST	20/8	35/20
TOUCHDOWNS	42	29
Rushing	11	6
Passing	21	19
Returns	10	4

PASSING	Att	Cmp	Yds	Cmp%	Yd/Att	TD	TD%	Int	Int%	Lg	Sack/Lost	Ratin
Cutler	434	255	3033	58.8	7.0	19	4.4	14	3.2	60t	38/250	81.
Campbell	51	32	265	62.7	5.2	2	3.9	2	3.9	45	6/49	72.
BEARS	485	287	3298	59.2	6.8	21	4.3	16	3.3	60t	44/299	80.
OPPONENTS	592	350	3712	59.1	6.3	19	3.2	24	4.1	62	41/289	71.

Defense

RE.....Julius Peppers

NT.....Stephen Paea

DT.....Henry Melton

LE....Israel Idonije

WLB.....Lance Briggs

MLB ......Brian Urlacher

RCB ......Charles Tillman

LCB.....Tim Jennings

SS.....Major Wright

FS.....Chris Conte

SLB.....Nick Roach

LISUAL STARTERS

Offense

WR.....Brandon Marshall

LT.....J'Marcus Webb

LG .....Chilo Rachal

RG.....Lance Louis

RT.....Gabe Carimi

TE .....Kellen Davis

QB.....Jay Cutler

RB.....Matt Forté

WR.....Alshon Jeffery

FB.....Evan Rodriguez

C .....Roberto Garza

Score by Period	1	2	3	4	OT	Tot
BEARS	92	93	79	111	0	375
OPPONENTS	48	97	54	72	6	277

SCURING	IDS:	Ru-	-Pa	- K	K-PAI	FG	S	Pts
Gould	0	0	0	0	33/33	21/25	0	96
Marshall	11	0	11	0			0	66
Forté	6	5	1	0			0	36
Bush	5	5	0	0			0	30
Mare	0	0	0	0	7/7	6/8	0	25
Jeffery	3	0	3	0			0	18
Tillman	3	0	0	3			0	18
Bennett	2	0	2	0			0	12
Briggs	2	0	0	2			0	12
Davis	2	0	2	0			0	12
Allen	1	1	0	0			0	6
Bowman	1	0	0	1			0	6
Hester	1	0	1	0			0	6
Jennings	1	0	0	1			0	6
Spaeth	1	0	1	0			0	6
Urlacher	1	0	0	1			0	6
Wootton	1	0	0	1			0	6
Wright	1	0	0	1			0	6
Podlesh	0	0	0	0			0	2
REARS	12	11	21	10	40/40	27/22	n	375

42 11 21 10 40/40 27/33 0 375 OPPONENTS 29 6 19 4 26/26 23/27 2 277 2-Pt. Conversions: Podlesh, TEAM 1-2, OPPONENTS: 2/2.

RUSHING	No	Yds	Avg	Lg	TD
Forté	248	1094	4.4	46	5
Bush	114	411	3.6	20	5
Cutler	41	233	5.7	24	0
Allen	27	124	4.6	46t	1
Bell	29	76	2.6	18	0
Campbell	7	28	4.0	13	0
Hester	3	6	2.0	8	0
Marshall	1	-2	-2.0	-2	0
BEARS	470	1970	4.2	46t	11
Opponents	388	1627	4.2	80t	6

RECEIVING	No	Yds	Avg	Lg	TD
Marshall	118	1508	12.8	56	11
Forté	44	340	7.7	47	- 1
Bennett	29	375	12.9	60t	2
Jeffery	24	367	15.3	55	3
Hester	23	242	10.5	39	- 1
Davis	19	229	12.1	25	2
Bush	9	83	9.2	18	0
Spaeth	6	28	4.7	13t	- 1
Adams	4	40	10.0	17	0
Rodriguez	4	21	5.3	- 11	0
Weems	2	27	13.5	18	0
Allen	2	16	8.0	15	0
Bell	- 1	- 11	11.0	- 11	0
Sanzenbache	r 1	7	7.0	7	0
Louis	- 1	4	4.0	4	0
BEARS	287	3298	11.5	60t	21

Opponents 350 3712 10.6 62

45 60t 62	6/49 <b>44/299</b> <b>41/289</b>	72.8 <b>80.4</b> <b>71.3</b>	Roach 1.5 BEARS: 41
	,		BEARS: 4

19 .3

	KANKINUS		
Team Stats	Bears	Avg	Rank
Total Yards	4696	310.6	28
Rushing Yards	1970	123.1	10
Passing Yards	2999	187.4	29
Points Scored	375	23.4	16
	Орр	Avg	Rank
Total Yards	5050	315.6	5
Rushing Yards	1627	101.7	8
Daccing Varde	3423	213.9	8

J	PUNTING	No	Yds	Avg	Net	TB	In	Lg	В
	Podlesh	81	3399	42.0	39.4	6	34	64	0
	BEARS	81	3399	42.0	39.4	6	34	64	0
	OPPONENTS	89	3883	43.6	38.8	5	33	65	1

Yds

Jennings	9	105	11.7	31	1
Wright	4	45	11.3	45t	1
Tillman	3	71	23.7	36t	3
Briggs	2	110	55.0	74t	2
Conte	2	70	35.0	35	0
Moore	2	2	1.0	2	0
Urlacher	1	46	46.0	46t	1
Hayden	1	39	39.0	39	0
BEARS	24	488	20.3	74t	8
Opponents	16	241	15.1	56t	2
KO RETURNS	No	Yds	Avg	Lg	TD
Hester	24	621	25.9	40	0
Weems	13	231	17.8	27	0
Adams	3	38	12.7	15	0

KO RETURNS	No	Yds	Avg	Lg	TD
Hester	24	621	25.9	40	0
Weems	13	231	17.8	27	0
Adams	3	38	12.7	15	0
Allen	2	10	5.0	7	0
Bennett	2	24	12.0	18	0
Wootton	2	0	0.0	0	0
Steltz	1	5	5.0	5	0
BEARS	47	929	19.8	40	0
Opponents	37	767	20.7	38	0

PUNT RET.	Ret	FC	Yds	Avg	Lg	TD
Hester	40	6	331	8.3	44	0
Bennett	- 1	- 1	2	2.0	2	0
Bowman	- 1	0	0	0.0	0	0
Moore	- 1	0	0	0.0	0	0
Weems	1	- 1	0	0.0	0	0
BEARS	44	8	333	7.6	44	0
Opponents	25	25	84	3.4	17	0

rus	1-10	20-23	30-33	40-40	JU-			
Gould	0/0	7/7	5/7	7/9	2/2			
Mare	0/0	2/3	3/3	1/2	0/0			
BEARS	0/0	9/10	8/10	8/11	2/2			
OPPONENTS	0/0	2/2	11/13	8/10	2/2			
Gould: (35G,	26G)(4	15G)(54	G,22G,3	7G)(43	G,21G)			
(32G,31G)(39	G,47B	,21G)(33	3N,41G)	(40G,25	G,22G)			
(51G,24G,48N)()(47G,39B,46G)(46G)()()()()()								
Mare: ( )( )( )	()()()	)( )( )( )(	)()()(	(34G,3	4G)(20E			
(33G.43N.40	G,28G	,20G)						

1-10 20-20-20 40-40-604

Opponents: (37N)(48G.35G.54G)(56G.46G)(39G) (31G)( )(34G,31G,22G,43G,45G)(39G)(20G,42G) (32G,37G,32G)(40G,30B)(31G)()(43N,42N) (49G,35G)(44G)

#### DEFENSE T S A FF FR PD Sa Int (Top 10)

Tillman	93	68	25	10	2	15	0.0	3
Wright	92	65	27	-1	2	3	0.0	4
Urlacher	88	56	32	2	2	7	0.0	1
Conte	86	56	30	0	1	5	0.0	2
Roach	84	37	47	-1	1	1	1.5	0
Jennings	68	53	15	0	0	16	0.0	9
Hayden	40	26	14	0	0	3	0.0	1
Idonije	40	23	17	-1	0	0	7.5	0
Melton	33	27	6	2	0	0	6.0	0
Sacks: Pe	eppers	11.5,	ldor	nije	7.5,	Woo	otton	7.0,
Melton 6.	D, McC	lellin	2.5,	Pae	a 2	5, B	riggs	1.5,

.....8

, Okoye 1.0 1.0, OPPONENTS: 44.0



# Record: 8-8, .500

ı	09/08	W	24-21		CINCINNATI	62,213
l	09/15	W	31-30		MINNESOTA	62,181
ı	09/22	W	40-23		at Pittsburgh	61,575
ı	09/29	L	32-40		at Detroit	64,552
l	10/06	L	18-26		NEW ORLEANS	62,361
ı	10/10	W	27-21		N.Y. GIANTS	62,374
ı	10/20	L	41-45		at Washington	83,147
ı	11/04	W	27-20		at Green Bay	78,122
ı	11/10	L	19-21		DETROIT	62,431
l	11/17	W	23-20	ot	BALTIMORE	62,367
ı	11/24	L	21-42		at St. Louis	66,024
ı	12/01	L	20-23	ot	at Minnesota	64,134
l	12/09	W	45-28		DALLAS	62,229
ı	12/15	W	38-31		at Cleveland	71,513
l	12/22	L	11-54		at Philadelphia	69,144
	12/29	L	28-33		GREEN BAY	62,708

	Bears	Орр
TOTAL FIRST DOWNS	344	353
Rushing	102	147
Passing	215	184
Penalty	27	22
3rd Down: Made/Att	83/197	83/200
3rd Down Pct.	42.1%	41.5%
4th Down: Made/Att	8/13	12/16
4th Down Pct.	61.5%	75.0%
POSSESSION AVG.	30:25	29:35
TOTAL NET YARDS	6109	6313
Avg. Per Game	381.8	394.6
Total Plays	1013	1021
Avg. Per Play	6.0	6.2
NET YARDS RUSHING	1828	2583
Avg. Per Game	114.3	161.4
Total Rushes	404	483
NET YARDS PASSING	4281	3730
Avg. Per Game	267.6	233.1
Sacked/Yards Lost	30/169	31/189
Gross Yards	4450	3919
Attempts/Completion	ns579/373	507/315
Completion Pct.	64.4%	62.1%
Had Intercepted	13	19
PUNTS/AVERAGE	69/40.0	58/44.5
NET PUNTING AVG.	37.3	38.4
PENALTIES/YARDS	85/708	69/647
FUMBLES/BALL LOST	21/10	25/9
TOUCHDOWNS	52	56
Rushing	13	22
Passing	32	25
Returns	7	9

Score by Period	1	2	3	4	OT	Tot
BEARS	96	124	90	132	3	445
Opponents	112	147	97	119	3	478

SCORING	TDs:	Ru	Pa-	-R	K-PAT	FG	s	Pts
Gould	0	0	0	0	45/46	26/29	0	123
Marshall	12	0	12	0			2	76
Forté	12	9	3	0			1	74
Jeffery	7	0	7	0			1	44
M. Bennett	5	0	5	0			0	30
E. Bennett	4	0	4	0			1	26
Bush	4	3	1	0			0	24
Jennings	2	0	0	2			0	12
Bass	1	0	0	1			0	6
Bowman	1	0	0	1			0	6
Wright	1	0	0	1			0	6
Hester	1	0	0	1			0	6
Peppers	1	0	0	1			0	6
McCown	1	1	0	0			0	6
BEARS	52	13	32	7	45/46	26/29	5	445
Opponents	56	22	25	9	54/54	28/30	1	478
2-Pt. Conve	rsion	s: T	EAN	1: 5	5-6, Op	ponent	S:	1-2

RUSHING	No	Yds	Avg	Lg	TD
Forté	289	1339	4.6	55	9
Bush	63	197	3.1	40t	3
Cutler	23	118	5.1	18	C
Jeffery	16	105	6.6	38	0
McCown	13	69	5.3	20	- 1
BEARS	404	1828	4.5	55	13
Opponents	483	2583	5.3	65t	22
RECEIVING	No	Yds	Avg	Lg	TD
Marshall	100	1295	13.0	44	12
Jeffery	89	1421	16.0	80t	7
Forté	74	594	8.0	34	3
M.Bennett	65	759	11.7	43	5
E.Bennett	32	243	7.6	17t	4
Fiammetta	4	57	14.3	30	C
Bush	4	48	12.0	17t	- 1
Wilson	2	13	6.5	10	0
Rosario	- 1	13	13.0	13	C
Weems	- 1	8	8.0	8	C
Long	- 1	-1	-1.0	-1	0
BEARS	373	4450	11.9	80t	32

Opponents 315 3919 12.4 48t

PUNTING	No	Yds	Avg	Net	TB	In	Lg	į
Podlesh	68	2763	40.6	37.9	2	27	65	
BEARS	68	2763	40.6	37.9	2	27	65	
					_			

INTS	No	Yds	Avg	Lg	TD
Jennings	4	111	27.8	48t	2
Tillman	3	69	23.0	41	0
Bowman	3	67	22.3	43t	1
Conte	3	48	16.0	35	0
Wright	2	46	23.0	38t	1
Greene	- 1	49	49.0	49	0
Bass	1	24	24.0	24t	1
Peppers	1	14	14.0	14	0
Bostic	- 1	0	0.0	0	0
BEARS	19	428	22.5	49	5
Opponents	13	225	17.3	54t	3
VO DETIIDNE	No	Vdc	Ava	la.	TD

KO RETURNS	No	Yds	Avg	Lg	TD
Hester	52	1436	27.6	80	0
Anderson	5	82	16.4	21	0
Weems	5	57	11.4	19	0
Ford	5	37	7.4	11	0
Rosario	2	10	5.0	6	0
Marshall	- 1	-8	-8.0	0	0
BEARS	70	1614	23.1	80	0
Opponents	47	883	18.8	105t	1

PUNT RET.	Ret	FC	Yds	Avg	Lg	TD
Hester	18	- 11	256	14.2	81t	1
Weems	0	- 1	0	0.0	0	0
BEARS	18	12	256	14.2	81t	1
Opponents	15	25	111	7.4	57	0

FGs	1-19	20-29	30-39	40-4	9 50+
Gould	0/0	11/11	6/7	6/7	3/4
BEARS	0/0	11/11	6/7	6/7	3/4
OPPONENTS	1/1	9/9	10/10	7/8	1/2
Gould: (58G)	(20G)(	47G,32	G)(34G,2	28G,25	G)(27G)
(40G,52G)(47	G,34N	,49G)(2	4G,27G)	(25G,3	2G)
(20G,46G,38)	G)()(30	)G,40G,	66N,47I	N)(27G,	34G,23G
(23G)(50G)()					

Opponents: ()(28G,28G,22G)(27G,36G,44G) (23G,31G,41G, 43G)(47G,19G,36G,48G)() (38G)(30G,23G)(45N)(52G,21G)(29G,40G) (32G,30G,57N,34G)()(35G)(49G)(33G,27G)

#### DEFENSE

(Top 10)	T	S	Α	FF	FR	PD	Sa	Int	
Anderson	129.5	76	42	0	1	3	4.0	0	
Wright	117	97	20	2	0	1	0.0	2	
Conte	95	70	24	1	0	7	0.0	3	
Briggs	87	51	23	2	0	5	3.0	0	
Bostic	75.5	46	24	0	1	0	1.0	1	
Jennings	66	54	12	3	1	12	0.0	4	
Frey	62	38	24	0	0	2	0.0	0	
Tillman	52.5	30	20	3	0	4	0.0	3	
Bowman	49	39	8	0	0	10	0.0	3	
Peppers	48.5	26	11	2	1	4	7.5	2	
Sacks: Peppers 7.0, Anderson 4.0, McClellin 4.0,									
Wootton 3.0, Briggs 3.0, Bostic 2.0, Williams 2.0,									
Paea 1.5, Ra	atliff 1.5	, Bas	ss 1.0	), Oz	oug	wu 1	.O, C	ollins	

1.0. BEARS: 31.0, Opponents: 30.0

PASSING	Att	Cmp	Yds	Cmp%	Yd/Att	TD	TD%	Int	Int%	Lg	Sack/Lost	Rating
Cutler	355	224	2621	63.1%	7.4	19	5.4%	12	3.4%	67	19/132	89.2
McCown	224	149	1829	66.5%	8.2	13	5.8%	1	0.4%	80t	11/37	109.0
BEARS	579	373	4450	64.4%	7.7	32	5.5%	13	2.2%	80t	30/169	96.9
Opponents	507	315	3919	62.1%	7.7	25	4.9%	19	3.7%	48t	31/189	86.9

USUA	L STARTERS	RANKINGS				
Offense	Defense	Team Stats	Bears	Avg	Rank	
WRBrandon Marshall	REJulius Peppers	Total Yards	6109	381.8	8	
LTJermon Bushrod	NTStephen Paea	Rushing Yards	1828	114.3	16	
LGMatt Slauson	DTCorey Wootton	Passing Yards	4281	267.6	5	
CRoberto Garza	LEShea McClellin	Points Scored	445	27.8	2	
RGKyle Long	WLBLance Briggs					
RTJordan Mills	MLBJonathan Bostic		Орр	Avg	Rank	
TEMartellus Bennett	SLBJames Anderson	Total Yards	6313	394.6	30	
WRAlshon Jeffery	RCBCharles Tillman	Rushing Yards	2583	161.4	32	
QBJay Cutler	LCBTim Jennings	Passing Yards	3730	233.1	15	
RBMatt Forté	SSMajor Wright	Points Scored	478	29.9	301	
FBTony Fiametta	FSChris Conte					

#### ALL-TIME RECORD



#### **BEARS vs. ACTIVE TEAMS**

	Regular	easenn	Post-se	asenn		
	Road	Home	Road	Home	Overall	
Arizona Cardinals	3-1	2-1	Rodu	Home	58-27-6	
Chicago Cardinals	15-11-1	30-8-5			00 27 0	
Card-Pitt	1-0	1-0				
Phoenix Cardinals	1-0	0-0				
St. Louis Cardinals	1-4	4-2				
Atlanta Falcons	5-7	8-5			13-12	
Baltimore Ravens	0-2	3-0			3-2	
Buffalo Bills	2-4	5-0			7-4	
Carolina Panthers	1-2	4-0		0-1	5-3	
Cincinnati Bengals	2-2	2-4		٠.	4-6	
Cleveland Browns	2-7	4-2			6-9	
Dallas Cowboys	5-6	6-5	0-1	0-1	11-13	
Denver Broncos	3-5	4-2	٥.	0.	7-7	
Detroit Lions	40-40	51-25-3			96-67-5	
Portsmouth Spartans	2-2-1	3-0-1			30-07-3	
Green Bay Packers	41-44-4	51-44-2		1-1	93-89-6	
Houston Texans	0-1	0-2		1-1	0-3	
Indianapolis Colts	3-0	0-2 3-1		0-1	19-23	
Baltimore Colts	6-11	3-1 7-10		0-1	19-23	
	2-1	7-10 2-1			4-2	
Jacksonville Jaguars						
Kansas City Chiefs	2-3	4-2			6-5	
Miami Dolphins	3-4	1-3			4-7	
Minnesota Vikings	21-32	28-22-2	1-0	, , †	50-54-2	
New England Patriots	0-3	3-5		1-0	4-8	
New Orleans Saints	5-6	8-7		2-0	15-13	
New York Giants	14-8-2	14-11	1-3	4-0	33-22-2	
New York Jets	3-1	4-2			7-3	
Oakland Raiders	2-3	2-2			6-7	
Los Angeles Raiders	1-1	1-1				
Philadelphia Eagles	13-6-1	15-4	0-1	1-1	30-12-1	
Steagles		1-0				
Pittsburgh Steelers	4-6-1	10-1			21-7-1	
Pittsburgh Pirates	3-0	1-0				
Card-Pitt	1-0	1-0				
Steagles		1-0				
St. Louis Rams	3-4	3-2			52-36-3	
Los Angeles Rams	14-14-1	20-10-2	0-1	1-0		
Cleveland Rams	5-3	6-2				
San Diego Chargers	2-4	4-1			6-5	
San Francisco 49ers	12-20	17-9-1	0-2	0-1	29-32-1	
Seattle Seahawks	2-4	2-6		2-0	6-10	
Tampa Bay Buccaneers	+16-12	20-6			36-18	
Tennessee Titans	2-0	0-1			6-5	
Tennessee Oilers	1-0	0-0				
Houston Oilers	1-2	2-2				
Washington Redskins	7-12	9-7	2-1	1-3	23-24-1	
Boston Redskins/Braves	3-1-1	1-0				
ACTIVE TEAMS	275-299-12	368-218-16			660-535-28	
EXTINCT FRANCHISES	25-10-5	65-7-9			90-17-14	
TOTAL	300-309-17	433-225-25	4-9	13-9	750-552-42*	

Note: \*Three victories are subtracted from the listed overall victory total. The Eagles and Steelers (Steagles) merged in 1943 (1-0) and the Cardinals and Steelers (Card-Pitt) merged in 1944 (2-0). Games are officially recorded under both teams (though only counted once in the "TOTAL" line).

2014 opponents in bold.

<sup>†</sup> Bears were designated as home team, but game was at neutral site.

<sup>+</sup> Bears were designated as visiting team, but game was at neutral site.



# CHICAGO BEARS STADIUM CODES

#### STADIUM CODES

A Atlanta Fultor	Co. Stadium	3-4	G	Olympic Stadium, Berlin, Germa	ny *	PI	Forbes Field, Pittsburgh	7-2-1
AD Adelphia Colis	seum	*	GB	City Stadium, Green Bay 2	21-16-4	P0	Portsmouth, OH	1-2-1
AK Akron Rubber	Bowl	0-1	GD	Georgia Dome, Atlanta	2-3	PX	University of Phoenix Stadium	2-0
AN Anaheim Stad	lium	1-4	GI	Gillette Stadium, Foxboro, MA	0-1	R	Reliant Stadium, Houston	0-1
B Memorial Sta	dium, Baltimore	6-11	Н	Astrodome, Houston	1-2	RC	Rogers Centre, Toronto	1-0
BA PSINet Stadiu	m, Baltimore	0-2	HF	Heinz Field, Pittsburgh	0-1	RJ	Raymond James Stadium, Tamp	a 2-4
BF Rich Stadium	, Buffalo	1-4	1	RCA Dome, Indianapolis	2-0	S	Soldier Field, Chicago 196-	-128-1
BK Baker Bowl, P	hiladelphia	1-0-1	IL	University of Illinois, Champaigi	n 3-5		since 2003 5	56-32
BO Fenway Park,	Boston	3-0-1	JX	Jacksonville Municipal Stad, FL	1-0	SC	University of South Carolina	*
BR Ebbets Field,	Brooklyn	5-0*		ALLTEL Stadium, Jacksonville	1-1	SD	Qualcomm Stadium, San Diego	1-4
C Ericsson Stac	lium, Charlotte, NC	1-2	KC	Arrowhead Stadium, Kansas Cit	ty 2-3	SE	Kingdome, Seattle	1-2
CB Cleveland Bro	wns Stadium	0-1	KZ	Kezar Stadium, San Francisco	8-10	SF	3Com Park, San Francisco	4-11
CI Cinergy Field,	Cincinnati	1-1	LA	Memorial Coliseum, LA	14-12-1	SH	Shibe Park, Philadelphia	2-1
CL Cleveland Sta	dium	6-9	LF	Lincoln Financial Field, PHI	2-0	SI	Staten Island, NY	1-4
CM Comiskey Par	k, Chicago	13-10	LM	Lambeau Field, Green Bay	19-26	SL	Busch Stadium, St. Louis	1-5
CN Fawcett Stad	ium, Canton, OH	*	LO	Lucas Oil Field, Indianapolis	1-0	SP	Joe Albi Stadium, Spokane, WA	*
CO The Coliseum	, Nashville, TN	2-0	M	Metrodome, Minneapolis	11-18	SS	Seahawks Stadium, Seattle	0-1
COS Cowboys Sta	dium, Arlington, TX	( 2-0	MI	Orange Bowl, Miami	0-3		Qwest Field	1-1
CR Crosley Field,	Cincinnati	1-0	ML	County Stadium, Milwaukee	0-1	SW	Ullevi Stadium, Sweden	*
CS Chicago Stad	ium	1-0	MN	Metropolitan Stad, Minneapolis	8-13	TB	Houlihan's Stadium, Tampa	13-7
D Briggs (Tiger)	Stadium, Detroit	21-18	MP	Mills Park, Chicago	0-0-1	TCF	TCF Bank Stadium, Minneapolis	1-0
DA Cotton Bowl,	Dallas	1-0	MT	M&T Bank Stadium, Baltimore	0-1	TL	Tulane Stadium, New Orleans	2-0
DB Croke Park, D	ublin, Ireland	*	ND	Notre Dame, IN	1-0*	TM	Sun Devil Stadium, Tempe, AZ	2-1
DC RFK Stadium,	Washington, DC	3-5	NE	Foxboro Stadium, MA	0-1	TR	Three Rivers Stadium, Pittsburg	h 1-3
DN Mile High Sta	dium, Denver	2-4	NJ	Meadowlands, East Rutherford,	NJ 7-2	TS	Tiger Stadium, Baton Rouge, LA	1-0
Invesco Field	at Mile High, Denv	/er 1-0	NM	New Meadowlands, E. Rutherfo	rd, NJ 0-1	TX	Texas Stadium, Irving, TX	2-6
Sports Autho	rity Field, Denver	0-1	NO	Superdome, New Orleans	3-6	TW	Trans World Dome, St. Louis, MO	1-1
DO Dolphin Stadi	um, Miami	0-1	NP	Normal Park, Chicago	2-1	UD	University of Detroit Stadium	1-1
Joe Robbie St	adium, Miami	1-0	NY	Yankee Stadium, New York	2-2-1	V	Veterans Stadium, Philadelphia	4-4
Pro Player Sta	adium, Miami	1-1	0	Network Associates Coliseum,	OAK 1-2	VA	Vanderbilt Stadium, Nashville, Ti	N 0-1
Sun Life Stad	ium, Miami	1-0		McAfee Coliseum	1-0	W	Wrigley Field, Chicago 221-8	39-22
DS Dyche Stadiu	m, Evanston	1-0		O.co Coliseum	0-1	WA	Griffith Stadium, Washington, DO	5-4
EJ Edward Jones	Dome, St. Louis,	M0 2-1	Р	Pontiac Silverdome, Detroit	11-14	WS	Wembley Stadium, London	1-0
FF FedEx Field, V	Vashington, DC	1-3	PB	Paul Brown Stadium, Cincinnati	1-1			
FO Ford Field, De	troit, MI	6-5	PG	Polo Grounds, New York	11-7-1	* Pres	season games only	
FR Franklin Field	Univ. of Penn	1-1	PH	Municipal Stadium, Philadelphia	a 3-0			
FR First Rou	nd Playoffs		CC	Conference Championship	,	thu	Thursday Night	
	Round Playoffs		NFL	NFL Title Game		than		
WC Wild Care	d Game		SB	Super Bowl		sat	Saturday	
WCR Wild Care	d Round		+	Overtime		sn	Sunday Night	
DP Divisiona	l Playoff		mnf	Monday Night Football		nfln	NFL Network	

	. EXTINCT FRANCHISE	_
READS VC	EXIINI I EDANI HISE	

	DEAR	5 VS.	EVIII
	Road	Home	Total
Akron Pros		2-0-1	2-0-1
Akron Indians		1-0	1-0
Boston Yanks	2-0	1-0	3-0
Brooklyn Dodgers	5-0	5-0-1	10-0-1
Buffalo All-Americans		3-1	3-1
Buffalo Bisons	1-0	0-1	1-1
Canton Bulldogs		2-2	2-2
Champaign American Legion	1-0		1-0
Chicago Tigers	2-0		2-0
Cincinnati Reds	1-0	1-0	2-0
Cleveland Bulldogs	0-1	2-0	2-1
Cleveland Indians		2-0	2-0
Columbus Tigers		2-0	2-0
Dallas Texans	0-1	1-0	1-1
Dayton Triangles		4-0	4-0
Detroit Panthers	1-1	1-0-1	2-1-1
Detroit Tigers		1-0	1-0
Detroit Wolverines		0-2	0-2
Duluth Eskimos		2-0	2-0

0			
	Road	Home	Total
Frankford Yellow Jackets	2-3-1	5-1-1	7-4-2
Hammond Pros		3-0	3-0
Kewanee Wolworths		1-0	1-0
Louisville Colonels		1-0	1-0
Milwaukee Badgers	1-0	2-0-1	3-0-1
Minneapolis Marines	3-0		3-0
Minneapolis Redjackets	1-0	2-0	3-0
Moline Tractors		1-0	1-0
New York Yankees	0-1	2-0	2-1
New York Yanks	1-1	2-0	3-1
Oorang Indians		2-0	2-0
Pottsville Maroons		3-0	3-0
Providence Steam Roller	0-1	0-0-1	0-1-1
Racine Legion	1-0	1-0-2	2-0-2
Rochester Jeffersons		2-0	2-0
Rock Island Independents	2-1-3	6-0-1	8-1-4
Rockford AAC	1-0		1-0
Staten Island Stapletons	0-0-1	1-0	1-0-1
Toledo Maroons		1-0	1-0
TOTAL	25-10-5	65-7-9	90-17-14

### ALL-TIME SERIES RESULTS





### ARIZONA CARDINALS

T-6

In 1930 and 1931, the Bears and Cardinals shared Wrigley Field. "H" designates the Bears as the home team; "V" designates the Bears as visitors.

1920 -Cardinals, 7-6 (V.NP) Staleys, 10-0 (V,NP) Tie O-O (H W) 1921 -1922 -Cardinals, 6-0 (V,CM) thank Cardinals, 9-0 (V.CM) 1923 -Bears, 3-0 (H,W) thank 1924 - Bears, 6-0 (H,W) Bears, 21-0 (V.CM) thank 1925 -Cardinals, 9-0 (V,CM) Tie ∩-∩ (H W) thank Bears, 16-0 (H,W) 1926 -Bears, 10-0 (V,S) Tie, 0-0 (H,W) thank 1927 -Bears, 9-0 (V,NP) Cardinals 3-0 (H W) thank 1928 -Bears, 15-0 (V,NP) Bears, 34-0 (H.W) thank 1929 -Tie. 0-0 (H.W) Cardinals, 40-6 (V.CM) thank 1930 -Bears, 32-6 (V,CM) Bears, 6-0 (H,W) thank 1931 -Bears, 26-13 (H.W) Bears, 18-7 (V.W) thank 1932 -Tie, 0-0 (H,W) Bears, 34-0 (V,W) thank Bears, 12-9 (V.W) 1933 -Rears 22-6 (HW) thank 1934 -Bears, 20-0 (H,W) Bears, 17-6 (H,W) Tie 7-7 (H W) 1935 -

1938 - Bears, 16-13 (V,S) Bears, 34-28 (H,W) 1939 -Rears 44-7 (H W) Bears, 48-7 (V,CM) 1940 -Cardinals, 21-7 (V.CM) Bears, 31-23 (H.W) 1941 -Bears, 53-7 (H,W) Bears, 34-24 (V.CM) 1942 -Bears, 41-14 (H,W) Bears 21-7 (V CM) 1943 - Bears, 20-0 (H,W) 1944 -Bears 34-7 (H W) Bears, 49-7 (V.PI) 1945 -1946 - Bears, 34-17 (V.CM) 1947 -1948 -

Bears, 35-24 (V,CM) Cardinals 16-7 (H W) Bears, 28-20 (V,CM) Cardinals, 35-28 (H.W) Cardinals, 31-7 (V.CM) Cardinals, 30-21 (H.W) Bears, 28-17 (V,CM) Cardinals, 24-21 (H,W) 1949 -Bears, 17-7 (V.CM) Bears, 52-21 (H,W) Bears, 27-6 (H,W) 1950 -Cardinals, 20-10 (V,CM) 1951 -Cardinals 28-14 (V CM) Cardinals, 24-14 (H,W) 1952 -Cardinals, 21-10 (V,CM)

W-58 L-27 1958 - Bears, 30-14 (H,W) 1959 - Bears, 31-7 (V.S) 1965 - Rears 34-13 (W) 1966 -Cardinals, 24-17 (SL) 1967 -Bears, 30-3 (W) 1969 - Cardinals, 20-17 (SL) 1972 - Rears 27-10 (SL) 1975 - Cardinals, 34-20 (S) 1977 -Cardinals, 16-13 (SL) 1978 - Rears 17-10 (S) 1979 - Bears, 42-6 (S) 1982 - Cardinals, 10-7 (S) 1984 - Cardinals 38-21 (SL) 1990 -Bears, 31-21 (TM) 1994 - Rears 19-16 (TM) + 1998 - Cardinals, 20-7 (TM) 2001 - Bears, 20-13 (S) 2003 - Bears, 28-3 (S) 2006 - Bears, 24-23 (PX) mnf 2009 - Cardinals, 41-21 (S) 2012 - Bears, 28-13 (PX)

### ATLANTA FALCONS W-13 L-12 T-O

Cardinals, 53-14 (V,CM)

Rears 10-7 (H W)

Bears, 10-3 (H,W)

Bears, 14-6 (V.CM)

1953 - Cardinals, 24-17 (H.W)

1954 - Rears 29-7 (V CM)

1955 -

1956 -

1957 -

1980 -

1966 -Bears, 23-6 (W) 1967 -Bears, 23-14 (A) 1968 -Falcons, 16-13 (W) 1969 -Falcons, 48-31 (A) 1970 -Bears, 23-14 (A) 1972 -Falcons, 37-21 (S) 1973 - Falcons, 46-6 (A)

Bears, 13-0 (V.W)

Bears 7-3 (H W)

Bears, 16-7 (H,W)

Bears, 42-28 (V.W)

Cardinals, 14-7 (V,W)

1936 -

1937 -

1986 - Bears, 13-10 (A) 1990 -1992 - Bears, 41-31 (S) 1993 - Bears, 6-0 (S) 1974 - Falcons, 13-10 (A) 1998 - Falcons, 20-13 (GD) 1976 -Falcons, 10-0 (S) 2001 - Bears, 31-3 (GD) 1977 -Falcons, 16-10 (S) 2002 - Bears, 14-13 (GD) 1978 -Bears, 13-7 (S) 2005 - Bears, 16-3 (S) sn

Falcons, 28-17 (A) Falcons, 22-20 (GD) 2008 -1983 - Falcons, 20-17 (S) 2009 - Falcons, 21-14 (GD) sn 1985 - Bears, 36-0 (S) 2011 -Bears, 30-12 (S) Bears, 30-24 (S)

### **BALTIMORE RAVENS**

W-3

T-O

1998 -Bears, 24-3 (S)

2001 -Ravens, 17-6 (BA)

2005 - Bears, 10-6 (S) 2009 - Ravens, 31-7 (MT) 2013 - Bears, 23-20 (S) +

L-2



## CHICAGO BEARS ALL-TIME SERIES RESULTS

	on the same of the	BUFFALO BIL	LS	W	-7	L-4	T-0
970 -	Bears, 31-13 (W)	1997 -	Bears, 20-3 (S)				
974 -	Bills, 16-6 (BF)	2000 -	Bills, 20-3 (BF)				
979 -	Bears, 7-0 (BF)	2002 -	Bills, 33-27 (BF) +				
988 -	Bears, 24-3 (S)	2006 -	Bears, 40-7 (S)				
991 -	Bills, 35-20 (BF)	2010 -	Bears, 22-19 (RC)				
994 -	Bears, 20-13 (S)						
Fig		CAROLINA PA	NTHERS	w	-5	L-3	T-0
1995 -	Bears, 31-27 (S)	2010 -	Bears, 23-6 (C)				
2002 -		2010 -	Bears, 34-29 (S)				
2005 -		2012 -	Bears, 23-22 (S)				
2005 -		2012	DC013, 20 22 (0)				
2008 -							
		CINCINNATI E	BENGALS	W	-4	L-6	T-0
1972 -	Bengals, 13-3 (S)	2001 -	Bears, 24-0 (PB)				
1980 -	Bengals, 17-14 (S) +	2005 -	Bengals, 24-7 (S)				
1986 -	Bears, 44-7 (CI)	2009 -	Bengals, 45-10 (PB)				
1989 -	Bears, 17-14 (S)	2013 -	Bears, 24-21 (S)				
1992 -	Bengals, 31-28 (S)+ sn						
1995 -	Bengals, 16-10 (CI)						
		CLEVELAND E	BROWNS	W	-6	L-9	T-0
951 -	Browns, 42-21 (CL)	1986 -	Bears, 41-31 (S)				
954 -	Browns, 39-10 (W)	1989 -	Browns, 27-7 (CL) mnf				
1960 -	Browns, 42-0 (CL)	1992 -	Browns, 27-14 (CL)				
1961 -	Bears, 17-14 (W)	2001 -	Bears, 27-21 (S) +				
1967 -	Browns, 24-0 (CL)	2005 -	Browns, 20-10 (CB)				
1969 -	Browns, 28-24 (W)	2009 -	Bears, 30-6 (S)				
1972 -	Bears, 17-0 (CL)	2013 -	Bears, 38-31 (CB)				
1980 -	Browns, 27-21 (CL) mnf						
33		DALLAS COW	BOYS	W	-11	L-13	T-0
960 -	Bears, 17-7 (W)	1984 -	Cowboys, 23-14 (S)	2007 -	Cowbo	oys, 34-10 (S) sn	
962 -	Bears, 34-33 (DA)	1985 -	Bears, 44-0 (TX)	2010 -	Bears,	27-20 (COS)	
964 -	Cowboys, 24-10 (W)	1986 -	Bears, 24-10 (TX)	2012 -	Bears,	34-18 (COS) mnf	
968 -	Cowboys, 34-3 (W)	1988 -	Bears, 17-7 (S)	2013 -	Bears,	45-28 (S) mnf	
971 -	Bears, 23-19 (S)	1991 -	Cowboys, 17-13 (S) FR				
973 -	Cowboys, 20-17 (S)	1992 -	Cowboys, 27-14 (TX)				
1976 -	Cowboys, 31-21 (TX)	1996 -	Bears, 22-6 (S) mnf				
1977 -	Cowboys, 37-7 (TX) WC	1997 -	Cowboys, 27-3 (TX)				
	Cowboys, 24-20 (TX)	1998 -	Bears, 13-12 (S)				
	0	2004 -	Cowboys, 21-7 (TX) thank	1			
	Cowboys, 10-9 (TX) thank						
	Cowboys, 10-9 (TX) thank		NCOS	W	-7	L-7	T-0.
981 -		DENVER BRO		W	-7	L-7	T-0
981 - 971 -	Broncos, 6-3 (DN)	<b>DENVER BRO</b> 1987 -	Broncos, 31-29 (DN) mnf	w	-7	L-7	T-0
981 - 971 - 973 -	Broncos, 6-3 (DN) Bears, 33-14 (DN)	DENVER BRO 1987 - 1990 -	Broncos, 31-29 (DN) mnf Bears, 16-13 (DN) +	w	-7	L-7	T-0
981 - 971 - 973 - 976 -	Broncos, 6-3 (DN) Bears, 33-14 (DN) Broncos, 28-14 (S)	DENVER BRO  1987 - 1990 - 1993 -	Broncos, 31-29 (DN) mnf Bears, 16-13 (DN) + Broncos, 13-3 (S) sat	w	-7	L-7	T-0
981 -	Broncos, 6-3 (DN) Bears, 33-14 (DN) Broncos, 28-14 (S) Broncos, 16-7 (DN) mnf	DENVER BRO  1987 - 1990 - 1993 - 1996 -	Broncos, 31-29 (DN) mnf Bears, 16-13 (DN) + Broncos, 13-3 (S) sat Broncos, 17-12 (DN)	w	-7	L-7	T-0
1979 - 1981 - 1971 - 1973 - 1976 - 1978 - 1981 -	Broncos, 6-3 (DN) Bears, 33-14 (DN) Broncos, 28-14 (S)	DENVER BRO  1987 - 1990 - 1993 -	Broncos, 31-29 (DN) mnf Bears, 16-13 (DN) + Broncos, 13-3 (S) sat	W	-7	L-7	T-0

## ALL-TIME SERIES RESULTS



						`
S72		DETROIT LIONS		W-96	L-67 T-5	
1930 -	Spartans, 7-6 (P0)	1958 -	Bears, 20-7 (D)	1986 -	Bears, 13-7 (S)	
	Bears, 14-6 (W)		Bears, 21-16 (W)		Bears, 16-13 (P) mnf	
1931 -	Bears, 9-6 (W)	1959 -	Bears, 24-14 (D)	1987 -	Bears, 30-10 (S)	
	Spartans, 3-0 (P0)		Bears, 25-14 (W)		(2nd game cancelled)	
1932 -	Tie, 13-13 (W)	1960 -	Bears, 28-7 (W)	1988 -	Bears, 24-7 (P)	
	Tie, 7-7 (P0)		Lions, 36-0 (D)		Bears, 13-12 (S)	
	Bears, 9-0 (CS)	1961 -	Bears, 31-17 (D)	1989 -	Bears, 47-27 (P)	
1933 -	Bears, 17-14 (W)		Lions, 16-15 (W)		Lions, 27-17 (S)	
	Bears, 17-7 (P0)	1962 -	Lions, 11-3 (D)	1990 -	Bears, 23-17 (S) +	
1934 -	Bears, 19-16 (UD)		Bears, 3-0 (W)		Lions, 38-21 (P) sn	
	Bears, 10-7 (W) thank	1963 -	Bears, 37-21 (D)	1991 -	Bears, 20-10 (S)	
1935 -	Tie, 20-20 (W)		Bears, 24-14 (W)		Lions, 16-6 (P) thank	
	Lions, 14-2 (D) thank	1964 -	Lions, 10-0 (W)	1992 -	Bears, 27-24 (S)	
1936 -	Bears, 12-10 (W)		Bears, 27-24 (D) tha	ınk	Lions, 16-3 (P)	
	Lions, 13-7 (D) thank	1965 -	Bears, 38-10 (W)	1993 -	Bears, 10-6 (P) thank	
1937 -	Bears, 28-20 (W)		Bears, 17-10 (D)		Lions, 20-14 (S)	
	Bears, 13-0 (D) thank	1966 -	Lions, 14-3 (D)	1994 -	Lions, 21-16 (P)	
1938 -	Lions, 13-7 (W)		Tie, 10-10 (W)		Bears, 20-10 (S)	
	Lions, 14-7 (D) thank	1967 -	Bears, 14-3 (W)	1995 -	Lions, 24-17 (S)	
1939 -	Lions, 10-0 (W)		Bears, 27-13 (D)		Lions, 27-7 (P) mnf	
	Bears, 23-13 (D)	1968 -	Lions, 42-0 (D)	1996 -	Lions, 35-16 (P)	
1940 -	Bears, 7-0 (W)		Lions, 28-10 (W)		Bears, 31-14 (S)	
	Lions, 17-14 (UD)	1969 -		1997 -	Lions, 32-7 (S)	
1941 -	Bears, 49-0 (W)		Lions, 20-3 (W)		Lions, 55-20 (P) thank	
	Bears, 24-7 (D)	1970 -	Lions, 28-14 (D) mnf	1998 -	Bears, 31-27 (S)	
1942 -			Lions, 16-10 (W)		Lions, 26-3 (P) sn	
	Bears, 42-0 (D)	1971 -	Bears, 28-23 (D)	1999 -		
1943 -			Lions, 28-3 (S)		Bears, 28-10 (S)	
	Bears, 35-14 (W)	1972 -	Lions, 14-0 (D)	2000 -	Lions, 21-14 (S)	
1944 -	Tie, 21-21 (W)		Lions, 38-24 (S)		Bears, 23-20 (P)	
	Lions, 41-21 (D)	1973 -		2001 -		
1945 -			Lions, 40-7 (D)		Bears, 24-0 (P)	
	Lions, 35-28 (W)	1974 -		2002 -	Lions, 23-20 (F0) +	
1946 -			Lions, 34-17 (D)		Bears, 20-17 (IL) +	
	Bears, 45-24 (D)	1975 -		2003 -	Bears, 24-16 (S)	
1947 -	Bears, 33-24 (W)		Bears, 25-21 (S)		Lions, 12-10 (F0)	
	Bears, 34-14 (D) than	k 1976 -		2004 -	Lions, 20-16 (S)	
1948 -			Lions, 14-10 (P)		Lions, 19-13 (F0)	
	Bears, 42-14 (D)	1977 -	Bears, 30-20 (S)	2005 -	Bears, 38-6 (S)	
1949 -			Bears, 31-14 (P) than		Bears, 19-13 (F0) +	
	Bears, 28-7 (D) thank	1978 -			Bears, 34-7 (S)	
1950 -			Lions, 21-17 (S)		Bears, 26-21 (F0)	
	Bears, 6-3 (W)	1979 -		2007 -	Lions, 37-27 (F0)	
1951 -	Bears, 28-23 (D)	10.0	Lions, 20-0 (P) than		Lions, 16-7 (S)	
	Lions, 41-28 (W)	1980 -			Bears, 34-7 (F0)	
1952 -	Bears, 24-23 (W)	1000	Bears, 23-17 (P) + tha		Bears, 27-23 (S)	
	Lions, 45-21 (D)	1981 -	Lions, 48-17 (P) mnf			
1953 -	Lions, 20-16 (W)		Lions, 23-7 (S)		Bears, 37-23 (F0)	
	Lions, 13-7 (D)	1982 -	Lions, 17-10 (P)	2010 -	Bears, 19-14 (S)	
1954 -	Lions, 48-23 (D)		Bears, 20-17 (S)		Bears, 24-20 (F0)	
	Bears, 28-24 (W)	1983 -	Lions, 31-17 (P)	2011 -	Lions, 24-13 (F0) mnf	
1955 -	Bears, 24-14 (D)		Lions, 38-17 (S)		Bears, 37-13 (S)	
	Bears, 21-20 (W)	1984 -		2012 -	Bears, 13-7 (S) mnf	
1956 -	Lions, 42-10 (D)		Bears, 30-13 (P)		Bears, 26-24 (F0)	
	Bears, 38-21 (W)	1985 -	Bears, 24-3 (S)	2013 -	Lions, 40-32 (F0)	
1957 -	Bears, 27-7 (D)		Bears, 37-17 (P)	-5.5	Lions, 21-19 (S)	
	Lions, 21-13 (W)			Win-loss record inclu		
				wiii-ioss record iffcit	ues playon games	



# CHICAGO BEARS ALL-TIME SERIES RESULTS

1921	) ) ) (LM) ) (M) + ) (MM) ) (mcelled e) (LM) (SS) (mnf )
1924 - Bears, 3-0 (W) 1925 - Packers, 14-10 (GB) Bears, 21-0 (W) 1950 - Packers, 31-21 (GB) Bears, 21-10 (W) 1950 - Packers, 31-21 (GB) Bears, 21-10 (W) 1950 - Packers, 31-21 (GB) Bears, 21-10 (W) 1950 - Packers, 31-21 (GB) Bears, 28-14 (W) Bears, 19-13 (W) 1951 - Bears, 31-20 (GB) Bears, 19-13 (W) 1952 - Bears, 24-13 (W) 1952 - Bears, 24-13 (W) 1953 - Bears, 24-13 (W) 1954 - Bears, 11-21 (GB) Packers, 12-12 (GB) Packers, 14-0 (W) Packers, 25-0 (W) 1950 - Packers, 24-3 (W) 1951 - Bears, 24-13 (W) 1952 - Bears, 24-14 (GB) Packers, 16-6 (W) Packers, 16-6 (W) Packers, 16-6 (W) Packers, 16-6 (W) Packers, 23-10 (GB) Packers, 24-3 (GB) Packers, 24-3 (GB) Packers, 25-0 (W) 1954 - Bears, 37-21 (GB) Packers, 25-0 (W) 1955 - Packers, 24-3 (GB) Packers, 25-11 (W) Packers, 25-11 (W) Packers, 25-11 (W) Packers, 25-11 (W) Packers, 27-10 (GB) Bears, 28-23 (W) Bears, 28-21 (W)	) LM) ) ) MM) + ) Mnocelled e) LM) SS) mnf )
1925 - Packers, 14-10 (GB)   Bears, 24-3 (W)   Bears, 21-10 (S)	LM)  ) M) +  ) M) ncelled e) LM)  SS) nnf )
Bears, 21-0 (W)  1950 - Packers, 31-21 (BB) Bears, 28-14 (W) Bears, 19-13 (W) Tie, 3-3 (W) Bears, 7-6 (GB) Bears, 7-6 (GB) Bears, 7-6 (GB) Bears, 19-13 (W) Bears, 19-13 (W) Bears, 19-13 (W) Bears, 19-13 (W) Bears, 19-14 (LM) Bears, 19-14 (LM) Bears, 19-14 (LM) Bears, 19-15 (M) Bears, 19-16 (BB) Bears, 19-17 (IB) Bears, 19-18 (BB) Bears, 19-18 (BB) Bears, 19-18 (BB) Bears, 19-19 (BB) Bears, 19-10 (BB) Bears, 29-10 (BB) Bears, 19-10 (BB) Bear	) ) ) ) ) ) ) ) ) ) ) ) ) ) ) ) ) ) )
Bears, 19-13 (W)   Bears, 19-13 (W)   Bears, 19-13 (W)   Bears, 19-13 (W)   Bears, 28-14 (W)   Bears, 31-20 (GB)   1979 - Bears, 6-3 (S)   Bears, 31-3 (W)   Bears, 24-13 (W)   Bears, 15-14 (LM   1927 - Bears, 7-6 (GB)   1952 - Bears, 24-14 (GB)   1980 - Packers, 12-6 (L   Bears, 14-6 (W)   Bears, 14-6 (W)   Bears, 14-6 (W)   1953 - Bears, 17-13 (GB)   1981 - Packers, 16-9 (S   Packers, 16-6 (W)   Packers, 6-0 (W)   1954 - Bears, 10-3 (GB)   1982 - (both games call by players' strik packers, 23-0 (GB)   Bears, 28-23 (W)   Bears, 28-23 (W)   Bears, 28-23 (W)   Bears, 23-21 (S)   Bears, 25-31 (W)   Bears, 23-21 (S)   Bears, 23-21 (W)   Bears, 23-21 (S)   Bears, 24-10 (W)   1956 - Bears, 37-21 (GB)   1984 - Bears, 29-7 (LM)   Bears, 21-14 (W)   B	) ) ) ) ) ) ) ) ) ) ) ) ) ) ) ) ) ) )
Bears, 19-13 (W) Tie, 3-3 (W) 1951 - Bears, 31-20 (BB) Bears, 24-13 (W) 1927 - Bears, 7-6 (GB) Bears, 14-6 (W) 1928 - Tie, 12-12 (GB) Packers, 16-6 (W) Packers, 16-9 (S Packers, 16-10 (W) Packers, 23-0 (GB) Packers, 24-3 (W) Packers, 16-9 (S Packers, 16-9 (W) Pack	M) +  ) M) ncelled e) LM) SS) nnf )
Tie, 3-3 (W)  Bears, 24-13 (W)  Bears, 15-14 (LM  1927 - Bears, 7-6 (GB)  Bears, 14-6 (W)  1952 - Bears, 24-14 (GB)  Packers, 41-28 (W)  Bears, 14-6 (W)  Bears, 16-7 (S)  1928 - Tie, 12-12 (GB)  Packers, 16-6 (W)  Packers, 16-6 (W)  Packers, 16-6 (W)  Packers, 6-0 (W)  1954 - Bears, 10-3 (GB)  Packers, 23-0 (GB)  Packers, 23-0 (GB)  Packers, 24-3 (W)  Packers, 23-0 (W)  Packers, 25-0 (W)  Bears, 28-23 (W)  Packers, 31-28 (W)  Packers, 31-28 (W)  Bears, 28-21 (W)  Packers, 31-2 (W)  Bears, 28-3 (W)  Packers, 20-14 (LM  Bears, 28-23 (W)  Packers, 23-20 (S)  Bears, 38-14 (W)  Packers, 31-26 (W)  Bears, 21-14 (W)  Bears, 21-14 (W)  Bears, 27-6 (W)  Bears, 27-6 (W)  Bears, 28-17 (W)  Bears, 28-17 (W)  Bears, 29-10 (S)  Bears, 29-10 (W)  Bears, 29-10 (W)  Bears, 28-17 (W)  Bears, 28-17 (W)  Bears, 29-10 (W)  Bears, 28-17 (W)  Bears, 29-10 (W)  Bears, 28-17 (W)  Bears, 29-10 (W)  Bears, 28-17 (W)  Bears, 29-10 (W)  Bears, 2	M) +  ) M) ncelled e) LM) SS) nnf )
1927 - Bears, 7-6 (GB)   1952 - Bears, 24-14 (GB)   1980 - Packers, 12-6 (LI Bears, 14-6 (W)   1953 - Bears, 17-13 (GB)   1981 - Packers, 16-9 (S Packers, 16-6 (W)   1954 - Bears, 10-3 (GB)   1982 - (both games ca by players' strik Packers, 14-0 (W)   1954 - Bears, 10-3 (GB)   1982 - (both games ca by players' strik Packers, 14-0 (W)   1955 - Packers, 24-3 (GB)   1983 - Packers, 31-28 (M)   1980 - Packers, 13-12 (W)   1956 - Bears, 37-21 (GB)   1984 - Bears, 23-21 (S)   1981 - Packers, 20-14 (W)   1957 - Packers, 21-17 (GB)   1985 - Bears, 23-17 (W)   1958 - Bears, 21-14 (W)   1958 - Bears, 21-14 (W)   1958 - Bears, 24-20 (GB)   1986 - Bears, 25-12 (LIM)   1980 - Packers, 20-14 (W)   1958 - Packers, 9-6 (GB)   1987 - Bears, 25-10 (S)   1987 - Bears, 25-10 (W)   1959 - Packers, 9-6 (GB)   1987 - Bears, 25-10 (S)   1987 - Bears, 25-10 (S)   1987 - Bears, 25-10 (S)   1988 - Bears, 25-10 (S)	M) +  ) M) ncelled e) LM) SS) nnf )
Bears, 14-6 (W)    Packers, 41-28 (W)   Bears, 61-7 (S)   Packers, 16-6 (W)   Packers, 16-6 (W)   Packers, 6-0 (W)   Packers, 6-0 (W)   Packers, 6-0 (W)   Packers, 6-0 (W)   Packers, 21-7 (IIII)   Packers, 23-0 (GB)   Packers, 24-3 (GB)   Packers, 25-0 (W)   Packers	) MM) ncelled e) LM) S) nnf
1928 - Tie, 12-12 (GB)	.M) ncelled e) LM) S) nnff
Packers, 16-6 (W) Packers, 6-0 (W) Packers, 23-0 (GB) Packers, 23-0 (GB) Packers, 24-0 (W) Packers, 25-0 (W) Packers, 25-0 (W) Packers, 25-0 (W) Packers, 26-2 (W) Packers, 26-3 (BB)	.M) ncelled e) LM) S) nnff
Packers, 6-0 (W)         1954 -         Bears, 10-3 (GB)         1982 -         (both games ca           1929 -         Packers, 23-0 (GB)         Bears, 28-23 (W)         by players' strik           Packers, 14-0 (W)         1955 -         Packers, 24-3 (GB)         1983 -         Packers, 31-28 (Bears, 23-21 (S))           1930 -         Packers, 7-0 (GB)         1956 -         Bears, 37-21 (GB)         1984 -         Bears, 9-7 (LM)           Packers, 13-12 (W)         Bears, 38-14 (W)         Packers, 20-14 (Packers, 20-14 (BB))         Packers, 20-14 (BB)         Packers, 20-14 (BB)           1931 -         Packers, 7-0 (GB)         Bears, 34-14 (W)         Bears, 36-10 (LM)           Packers, 6-2 (W)         Bears, 34-20 (GB)         1986 -         Bears, 16-10 (LM)           Bears, 7-6 (W)         Bears, 24-10 (W)         Bears, 25-12 (LN)         Bears, 25-12 (LN)           Bears, 10-0 (GB)         1959 -         Packers, 9-6 (GB)         1987 -         Bears, 26-24 (LM)           Bears, 9-0 (W)         1960 -         Bears, 17-14 (GB)         1988 -         Bears, 24-6 (LM)           1933 -         Bears, 14-7 (GB)         Packers, 41-13 (W)         Bears, 16-0 (S)         Bears, 16-0 (S)           1933 -         Bears, 10-7 (W)         1961 -         Packers, 24-0 (GB)         1989 -	ncelled e) LM) S) nnf
1929 - Packers, 23-0 (GB)   Bears, 28-23 (W)   by players' strik	e) LM) S) nnf )
Packers, 14-0 (W) Packers, 25-0 (W) Packers, 25-1 (W) Packers, 25-21 (W) Packers, 25-21 (W) Packers, 25-21 (W) Packers, 25-21 (W) Packers, 25-14 (W) Packers, 25-12 (LW) Packers, 25-12 (W) Packers, 25-13	S) nnf
Packers, 25-0 (W)         Bears, 52-31 (W)         Bears, 23-21 (S)           1930 - Packers, 7-0 (GB)         1956 - Bears, 37-21 (GB)         1984 - Bears, 9-7 (LM)           Packers, 13-12 (W)         Bears, 38-14 (W)         Packers, 20-14 (BB)           Bears, 21-0 (W)         1957 - Packers, 21-17 (GB)         1985 - Bears, 23-7 (S) (BB)           1931 - Packers, 6-2 (W)         Bears, 21-14 (W)         Bears, 21-10 (LM)           Bears, 7-6 (W)         Bears, 34-20 (GB)         1986 - Bears, 25-12 (LM)           Bears, 7-6 (W)         Bears, 24-10 (W)         Bears, 26-24 (LM)           Bears, 20-2 (W)         Bears, 28-17 (W)         Bears, 28-17 (W)           Bears, 9-0 (W)         1960 - Bears, 17-14 (GB)         1988 - Bears, 24-6 (LM)           1933 - Bears, 14-7 (GB)         Packers, 41-13 (W)         Bears, 16-0 (S)           Bears, 10-7 (W)         1961 - Packers, 24-0 (GB)         1989 - Packers, 14-13 (W)           Bears, 10-7 (W)         Packers, 31-28 (W)         Packers, 40-28	S) mnf )
1930 - Packers, 7-0 (GB)   1956 - Bears, 37-21 (GB)   1984 - Bears, 9-7 (LM)   Packers, 13-12 (W)   Bears, 38-14 (W)   Packers, 20-14 (W)   1957 - Packers, 21-17 (GB)   1985 - Bears, 23-7 (S) I 1931 - Packers, 6-2 (W)   1958 - Bears, 24-20 (GB)   1986 - Bears, 25-12 (LM Bears, 7-6 (W)   1958 - Packers, 9-6 (GB)   1986 - Bears, 12-10 (S)   1932 - Tie, 0-0 (GB)   1959 - Packers, 9-6 (GB)   1987 - Bears, 25-10 (W)   1959 - Packers, 20-10 (W)   1960 - Bears, 17-14 (GB)   1988 - Bears, 23-10 (S)   1933 - Bears, 14-7 (GB)   1960 - Bears, 17-14 (GB)   1988 - Bears, 16-0 (S)   1933 - Bears, 10-7 (W)   1961 - Packers, 24-0 (GB)   1989 - Packers, 14-13 (W)   1960 - Bears, 17-16 (W)   1960 - Bears, 17-18 (W)   1960 - Bears, 18-18 (W)   1960 - Be	S) mnf )
Packers, 13-12 (W) Bears, 21-0 (W) 1957 - Packers, 21-17 (GB) 1985 - Bears, 23-7 (S) 1 1931 - Packers, 7-0 (GB) Packers, 6-2 (W) Bears, 7-6 (W) 1958 - Bears, 34-20 (GB) Bears, 24-10 (W) Bears, 7-6 (W) 1959 - Packers, 9-6 (GB) 1987 - Bears, 25-12 (LW Bears, 20-10 (W) Bears, 20-1	mnf )
Bears, 21-0 (W) 1957 - Packers, 21-17 (GB) 1985 - Bears, 23-7 (S) r  1931 - Packers, 7-0 (GB) Bears, 21-14 (W) Bears, 16-10 (LM Packers, 6-2 (W) 1958 - Bears, 34-20 (GB) 1986 - Bears, 25-12 (LM Bears, 7-6 (W) Bears, 24-10 (W) Bears, 12-10 (S)  1932 - Tie, 0-0 (GB) 1959 - Packers, 9-6 (GB) 1987 - Bears, 24-10 (W) Bears, 20-0 (W) Bears, 28-17 (W) Bears, 23-10 (S) Bears, 9-0 (W) 1960 - Bears, 17-14 (GB) 1988 - Bears, 24-6 (LM)  1933 - Bears, 14-7 (GB) Packers, 41-13 (W) Bears, 10-7 (W) Bears, 10-7 (W) 1961 - Packers, 24-0 (GB) 1989 - Packers, 14-13 (W) Bears, 7-6 (W) Packers, 31-28 (W) Packers, 40-28	mnf )
1931 -         Packers, 7-0 (GB)         Bears, 21-14 (W)         Bears, 16-10 (LM           Packers, 6-2 (W)         1958 -         Bears, 34-20 (GB)         1986 -         Bears, 25-12 (LW           Bears, 7-6 (W)         Bears, 24-10 (W)         Bears, 12-10 (S)           1932 -         Tie, 0-0 (GB)         1959 -         Packers, 9-6 (GB)         1987 -         Bears, 26-24 (LM           Packers, 2-0 (W)         Bears, 28-17 (W)         Bears, 23-10 (S)           Bears, 9-0 (W)         1960 -         Bears, 17-14 (GB)         1988 -         Bears, 24-6 (LM           1933 -         Bears, 14-7 (GB)         Packers, 41-13 (W)         Bears, 16-0 (S)           Bears, 10-7 (W)         1961 -         Packers, 24-0 (GB)         1989 -         Packers, 14-13 (W)           Bears, 7-6 (W)         Packers, 31-28 (W)         Packers, 40-28	)
Packers, 6-2 (W)         1958 -         Bears, 34-20 (GB)         1986 -         Bears, 25-12 (LW)           Bears, 7-6 (W)         Bears, 24-10 (W)         Bears, 12-10 (S)           1932 -         Tie, 0-0 (GB)         1959 -         Packers, 9-6 (GB)         1987 -         Bears, 26-24 (LM)           Packers, 2-0 (W)         Bears, 28-17 (W)         Bears, 23-10 (S)           Bears, 9-0 (W)         1960 -         Bears, 17-14 (GB)         1988 -         Bears, 24-6 (LM)           1933 -         Bears, 14-7 (GB)         Packers, 41-13 (W)         Bears, 16-0 (S)           Bears, 10-7 (W)         1961 -         Packers, 24-0 (GB)         1989 -         Packers, 14-13 (W)           Bears, 7-6 (W)         Packers, 31-28 (W)         Packers, 40-28	
Bears, 7-6 (W)         Bears, 24-10 (W)         Bears, 12-10 (S)           1932 - Tie, 0-0 (GB)         1959 - Packers, 9-6 (GB)         1987 - Bears, 26-24 (LN           Packers, 2-0 (W)         Bears, 28-17 (W)         Bears, 23-10 (S)           Bears, 9-0 (W)         1960 - Bears, 17-14 (GB)         1988 - Bears, 24-6 (LM           1933 - Bears, 14-7 (GB)         Packers, 41-13 (W)         Bears, 16-0 (S)           Bears, 10-7 (W)         1961 - Packers, 24-0 (GB)         1989 - Packers, 14-13 (W)           Bears, 7-6 (W)         Packers, 31-28 (W)         Packers, 40-28	1) mnf
1932 - Tie, 0-0 (GB)	
Packers, 2-0 (W)         Bears, 28-17 (W)         Bears, 23-10 (S)           Bears, 9-0 (W)         1960 -         Bears, 17-14 (GB)         1988 -         Bears, 24-6 (LM)           1933 -         Bears, 14-7 (GB)         Packers, 41-13 (W)         Bears, 16-0 (S)           Bears, 10-7 (W)         1961 -         Packers, 24-0 (GB)         1989 -         Packers, 14-13 (W)           Bears, 7-6 (W)         Packers, 31-28 (W)         Packers, 40-28	
Bears, 9-0 (W)     1960 -     Bears, 17-14 (GB)     1988 -     Bears, 24-6 (LM)       1933 -     Bears, 14-7 (GB)     Packers, 41-13 (W)     Bears, 16-0 (S)       Bears, 10-7 (W)     1961 -     Packers, 24-0 (GB)     1989 -     Packers, 14-13 (W)       Bears, 7-6 (W)     Packers, 31-28 (W)     Packers, 40-28	<b>1</b> )
1933 -     Bears, 14-7 (GB)     Packers, 41-13 (W)     Bears, 16-0 (S)       Bears, 10-7 (W)     1961 -     Packers, 24-0 (GB)     1989 -     Packers, 14-13 (IIII)       Bears, 7-6 (W)     Packers, 31-28 (W)     Packers, 40-28	
Bears, 10-7 (W)         1961 -         Packers, 24-0 (GB)         1989 -         Packers, 14-13 (I           Bears, 7-6 (W)         Packers, 31-28 (W)         Packers, 40-28	1
Bears, 7-6 (W) Packers, 31-28 (W) Packers, 40-28	
	.M)
1934 - Rears 24-10 (GR) 1962 - Packers 49-0 (GR) 1990 - Rears 31-13 (LM	(S)
1002 1 dokers, 40 0 (db)	)
Bears, 27-14 (W) Packers, 38-7 (W) Bears, 27-13 (S)	
1935 - Packers, 7-0 (GB) 1963 - Bears, 10-3 (GB) 1991 - Bears, 10-0 (LM)	thu
Packers, 17-14 (W) Bears, 26-7 (W) Bears, 27-13 (S)	
1936 - Bears, 30-3 (GB) 1964 - Packers, 23-12 (GB) 1992 - Bears, 30-10 (LN	1)
Packers, 21-10 (W) Packers, 17-3 (W) Packers, 17-3 (S	)
1937 - Bears, 14-2 (GB) 1965 - Packers, 23-14 (LM) 1993 - Packers, 17-3 (LI	vI)
Packers, 24-14 (W) Bears, 31-10 (W) Bears, 30-17 (S)	
1938 - Bears, 2-0 (GB) 1966 - Packers, 17-0 (W) 1994 - Packers, 33-6 (S	i) mnf
Packers, 24-17 (W) Packers, 13-6 (LM) Packers, 40-3 (LM)	.M)
1939 - Packers, 21-16 (GB) 1967 - Packers, 13-10 (LM) 1995 - Packers, 27-24 (	S) mnf
Bears, 30-27 (W) Packers, 17-13 (W) Packers, 35-28	(LM)
1940 - Bears, 41-10 (GB) 1968 - Bears, 13-10 (LM) 1996 - Packers, 37-6 (S	ı)
Bears, 14-7 (W) Packers, 28-27 (W) Packers, 28-17 (	LM)
1941 - Bears, 25-17 (GB) 1969 - Packers, 17-0 (LM) 1997 - Packers, 38-24	(LM) mnf
Packers, 16-14 (W) Packers, 21-3 (W) Packers, 24-23	(S)
<b>Bears, 33-14 (W) CC</b> 1970 - Packers, 20-19 (LM) 1998 - Packers, 26-20	(LM)
1942 - Bears, 44-28 (GB) Bears, 35-17 (W) Packers, 16-13 (S	
Bears, 38-7 (W) 1971 - Packers, 17-14 (S) 1999 - Bears, 14-13 (LM	
1943 - Tie, 21-21 (GB) Packers, 31-10 (LM) Packers, 35-19 (	
Bears, 21-7 (W) 1972 - Packers, 20-17 (LM) 2000 - Bears, 27-24 (LM)	
1944 - Packers, 42-28 (GB) Packers, 23-17 (S) Packers, 28-6 (S	
Bears, 21-0 (W) 1973 - Bears, 31-17 (LM) 2001 - Packers, 20-12 (	
1945 - Packers, 31-21 (GB) Packers, 21-0 (S) Packers, 17-7 (LI	
Bears, 28-24 (W) 1974 - Bears, 10-9 (S) mnf 2002 - Packers, 34-21 (	
1946 - Bears, 30-7 (GB) Packers, 20-3 (ML) Packers, 30-20	
Bears, 10-7 (W) 1975 - Bears, 27-14 (S) 2003 - Packers, 38-23	
1947 - Packers, 29-20 (GB) Packers, 28-7 (LM) Packers, 34-21 (	
Bears, 20-17 (W) (continued on next page)	

## **ALL-TIME SERIES RESULTS**



9	GREEN BAY PACKERS (continued)	W-93 L-89 T-6
(continued from previous page)	2008 - Packers, 37-3 (LM)	2012 - Packers, 23-10 (LM) thu nfln
2004 - Bears, 21-10 (LM)	Bears, 20-17 (S) + mnf	Packers, 21-13 (S)
Packers, 31-14 (S)	2009 - Packers, 21-15 (LM) sn	2013 - Bears, 27-20 (LM) mnf
2005 - Bears, 19-7 (S)	Packers, 21-14 (S)	Packers, 33-28 (S)
Bears, 24-17 (LM)	2010 - Bears, 20-17 (S) mnf	
2006 - Bears, 26-0 (LM)	Packers, 10-3 (LM)	
Packers, 26-7 (S) sn	Packers, 21-14 (S) CC	
2007 - Bears, 27-20 (LM) sn	2011 - Packers, 27-17 (S)	
Bears, 35-7 (S)	Packers, 35-21 (LM) sn	
	HOUSTON TEVANS	W-0 I-3 T-0

2012 - Texans, 13-6 (S) sn

2004 - Texans, 24-5 (S)

2008 - Texans, 31-24 (R)

Bears, 21-20 (B)

		INDIANAPOLIS	COLTS	W-19	L-23	T-0
1953 -	Colts, 13-9 (B)	1962 -	Bears, 35-15 (W)	1991 -	Bears, 31-17 (I)	
	Colts, 16-14 (W)		Bears, 57-0 (B)	2000 -	Bears, 27-24 (S	5)
1954 -	Bears, 28-9 (W)	1963 -	Bears, 10-3 (W)	2004 -	Colts, 41-10 (S)	
	Bears, 28-13 (B)		Bears, 17-7 (B)	2006 -	Colts, 29-17 (M	I-DO) SB
1955 -	Colts, 23-17 (B)	1964 -	Colts, 52-0 (B)	2008 -	Bears, 29-13 (L	D) snf
	Bears, 38-10 (W)		Colts, 40-24 (W)	2012 -	Bears, 41-21 (S)	)
1956 -	Colts, 28-21 (B)	1965 -	Colts, 26-21 (W)			
	Bears, 58-27 (W)		Bears, 13-0 (B)			
1957 -	Colts, 21-10 (B)	1966 -	Bears, 27-17 (W)			
	Colts, 29-14 (W)		Colts, 21-16 (B)			
1958 -	Colts, 51-38 (B)	1967 -	Colts, 24-3 (W)			
	Colts, 17-0 (W)	1968 -	Colts, 28-7 (B)			
1959 -	Bears, 26-21 (B)	1969 -	Colts, 24-21 (W)			
	Colts, 21-7 (W)	1970 -	Colts, 21-20 (B)			
1960 -	Colts, 42-7 (B)	1975 -	Colts, 35-7 (S)			
	Colts, 24-20 (W)	1983 -	Colts, 22-19 (B) +			
1961 -	Bears, 24-10 (W)	1985 -	Bears, 17-10 (S)			

1988 - Bears, 17-13 (I)

		JACKSONVILLE JAGUARS	W-4	L-2	T-0
1995 - 1998 - 2001 - 2004 - 2008 -	Bears, 30-27 (JX) Jaguars, 24-23 (S) Bears, 33-13 (S) Jaguars, 22-3 (JX) Bears, 23-10 (S)	2012 - Bears, 41-3 (JX)			
6.6					
		KANSAS CITY CHIEFS	W-6	L-5	T-0
1973 -	Chiefs, 19-7 (KC) mnf	KANSAS CITY CHIEFS  1999 - Bears, 20-17 (S)	W-6	L-5	T-0
1973 - 1977 -	Chiefs, 19-7 (KC) mnf Bears, 28-27 (S)		W-6	L-5	T-0
		1999 - Bears, 20-17 (S)	W-6	L-5	Т-0
1977 -	Bears, 28-27 (S)	1999 - Bears, 20-17 (S) 2003 - Chiefs, 31-3 (KC)	W-6	L-5	Т-0
1977 - 1981 -	Bears, 28-27 (S) Bears, 16-13 (KC) +	1999 - Bears, 20-17 (S) 2003 - Chiefs, 31-3 (KC) 2007 - Bears, 20-10 (S)	W-6	L-5	Т-0
1977 - 1981 - 1987 -	Bears, 28-27 (S) Bears, 16-13 (KC) + Bears, 31-28 (S)	1999 - Bears, 20-17 (S) 2003 - Chiefs, 31-3 (KC) 2007 - Bears, 20-10 (S)	W-6	L-5	Т-0



## CHICAGO BEARS ALL-TIME SERIES RESULTS

6		MIAMI DOLPH	INS	W-4	1	L-7	T-0
1971 -	Dolphins, 34-3 (MI) mnf	1994 -	Bears, 17-14 (MI-JR)				
1975 -	Dolphins, 46-13 (S)	1997 -	Bears, 36-33 (MI-PP) + mnf				
1979 -	Dolphins, 31-16 (MI)	2002 -	Dolphins, 27-9 (MI-PP) mnf				
1985 -	Dolphins, 38-24 (MI) mnf	2006 -	Dolphins, 31-13 (S)				
1988 -	Bears, 34-7 (S)	2010 -	Bears, 16-0 (MI-SU) thu nfln				
1991 -	Dolphins, 16-13 (S) +						
		MINNESOTA V	IKINGS	W-	50	L-54	T-2
1961 -	Vikings, 37-13 (MN)	1985 -	Bears, 33-24 (M) thu	2008 -	Bears,	48-41 (S)	
	Bears, 52-35 (W)		Bears, 27-9 (S)		Vikings	s, 34-14 (M) s	sn
1962 -	Bears, 13-0 (MN)	1986 -	Bears, 23-0 (S)	2009 -	Vikings	s, 36-10 (M)	
	Bears, 31-30 (W)		Vikings, 23-7 (M)		Bears,	36-30 (S) + i	mnf
1963 -	Bears, 28-7 (MN)	1987 -	Bears, 27-7, (S)	2010 -	Bears,	27-13 (S)	
	Tie 17-17 (W)		Bears, 30-24 (M) sn		Bears,	40-14 (TCF) r	mnf
1964 -	Bears, 34-28 (MN)	1988 -	Vikings, 31-7 (S)	2011 -	Bears,	39-10 (S)	
	Vikings, 41-14 (W)		Vikings, 28-27 (M) mnf		Bears,	17-13 (M)	
1965 -	Bears, 45-37 (MN)	1989 -	Bears, 38-7 (S)	2012 -	Bears,	28-10 (S)	
	Vikings, 24-17 (W)		Vikings, 27-16 (M) sn		Vikings	s, 21-14 (M)	
1966 -	Bears, 13-10 (MN)	1990 -	Bears, 19-16 (S)	2013 -	Bears,	31-30 (S)	
	Bears, 41-28 (W)		Vikings, 41-13 (M)		Vikings	s, 23-20 (M) -	+
1967 -	Bears, 17-7 (MN)	1991 -	Bears, 10-6 (S)				
	Tie, 10-10 (W)		Bears, 34-17 (M) mnf				
1968 -	Bears, 27-17 (MN)	1992 -	Vikings, 21-20 (M)				
	Bears, 26-24 (W)		Vikings, 38-10 (S) mnf				
1969 -	Vikings, 31-0 (W)	1993 -	Vikings, 10-7 (M)				
	Vikings, 31-14 (MN)		Vikings, 19-12 (S) mnf				
1970 -	Vikings, 24-0 (W)	1994 -	Vikings, 42-14 (S)				
	Vikings, 16-13 (MN)		Vikings, 33-27 (M)+thu				
1971 -	Bears, 20-17 (MN)		Bears, 35-18 (M) FR				
	Vikings, 27-10 (S)	1995 -	Bears, 31-14 (S)				
1972 -	Bears, 13-10 (S) mnf		Bears, 14-6 (M) mnf				
	Vikings, 23-10 (MN)	1996 -	Vikings, 20-14 (S)				
1973 -	Vikings, 22-13 (S)		Bears, 15-13 (M) mnf				
	Vikings, 31-13 (MN)	1997 -	Vikings, 27-24 (S)				
1974 -	Vikings, 11-7 (MN)		Vikings, 29-22 (M)				
	Vikings, 17-0 (S)	1998 -	Vikings, 31-28 (S)				
1975 -	Vikings, 28-3 (MN)		Vikings, 48-22 (M) sn				
	Vikings, 13-9 (S) mnf	1999 -	Bears, 24-22 (M)				
1976 -	Vikings, 20-19 (MN)		Vikings, 27-24 (S) +				
	Bears, 14-13 (S)	2000 -	Vikings, 30-27 (M)				
1977 -	Vikings, 22-16 (MN) +		Vikings, 28-16 (S)				
	Bears, 10-7 (S)	2001 -	Bears, 17-10 (S)				
1978 -	Vikings, 24-20 (S) mnf		Bears, 13-6 (M)				
	Vikings, 17-14 (MN)	2002 -					
1979 -	Bears, 26-7 (S)		Vikings, 25-7 (M)				
	Vikings, 30-27 (MN)	2003 -	-				
1980 -	Vikings, 34-14 (S)	2000	Bears, 13-10 (S)				
	Vikings, 13-7 (MN)	2004 -	Vikings, 27-22 (M)				
1981 -	Vikings, 24-21 (MN)	200 /	Bears, 24-14 (S)				
.551	Bears, 10-9 (S)	2005 -					
1982 -	Vikings, 35-7 (M)	2003 -	Vikings, 34-10 (M)				
1983 -	Vikings, 33-7 (M) Vikings, 23-14 (S)	2006 -	Bears, 19-16 (M)				
1000 -	Bears, 19-13 (M)	2000 -	Bears, 23-13 (S)				
1984 -	Bears, 16-7 (S)	2007 -					
1304 -		2007 -	Vikings, 34-31 (S)				
	Bears, 34-3 (M)	I	Vikings, 20-13 (M) mnf	1			

## ALL-TIME SERIES RESULTS



Mr. s	NEW	ENGLAND PATRIOTS	W-4	L-8 T-0
1973 -	Patriots, 13-10 (S)	1997 - Patriots, 31-3 (NE)		
	Patriots, 27-7 (S)	2000 - Bears, 24-17 (S)		
	Bears, 26-13 (S)	2002 - Patriots, 33-30 (IL)		
	Bears, 20-7 (S)	2006 - Patriots, 17-13 (GI)		
	Bears, 46-10 (NO) SB	2010 - Patriots, 36-7 (S)		
	Patriots, 30-7 (NE)	(1)		
	Patriots, 13-3 (S) sat			
	NEW NEW	ORLEANS SAINTS	W-15	L-13 T-0
1968 -	Bears, 23-17 (TL)	1992 - Saints, 28-6 (NO)		
	Bears, 24-3 (TL)	1992 - Saints, 28-6 (NO) 1994 - Bears, 17-7 (S)		
	Bears, 35-14 (S)	1994 - Bears, 17-7 (3) 1996 - Saints, 27-24 (NO)		
	Saints, 21-16 (NO)	1990 - Saints, 27-24 (NO) 1997 - Saints, 20-17 (S) sn		
	Bears, 24-10 (S)	1999 - Bears, 14-10 (S)		
	Bears, 42-17 (NO)	2000 - Saints, 31-10 (S)		
	Saints, 42-24 (S)	2002 - Saints, 29-23 (IL)		
	Bears, 22-3 (S)	2003 - Saints, 20-13 (N0)		
	Saints, 10-0 (S)	2005 - Bears, 20-17 (TS)		
	Saints, 34-31 (NO) +	2006 - Bears, 39-14 (S) CC		
	Bears, 20-7 (S)	2007 - Bears, 33-25 (S)		
1987 -	Saints, 19-17 (S)	2008 - Bears, 27-24 (S) + thu nfln		
1990 -				
1990 -	Bears, 16-6 (S) FR	2011 - Saints, 30-13 (NO)		
	Bears, 16-6 (S) FR Bears, 20-17 (NO)	2011 - Saints, 30-13 (N0) 2013 - Saints, 26-18 (S)		
	Bears, 20-17 (NO)		W-33	L-22 T-2
1991 -	Bears, 20-17 (NO)	2013 - Saints, 26-18 (S)  YORK GIANTS		
	Bears, 20-17 (NO)  NEW Bears, 19-7 (PG)	2013 - Saints, 26-18 (S)  YORK GIANTS  1935 - Bears, 20-3 (PG)	1974 -	Bears, 16-13 (S)
1991 -	Bears, 20-17 (NO)  NEW Bears, 19-7 (PG) Giants, 9-0 (W)	2013 - Saints, 26-18 (S)  YORK GIANTS  1935 - Bears, 20-3 (PG) Giants, 3-0 (W)	1974 - 1977 -	Bears, 16-13 (S) Bears, 12-9 (NJ) +
1991 - 1925 - 1926 -	Bears, 20-17 (NO)  NEW Bears, 19-7 (PG) Giants, 9-0 (W) Bears, 7-0 (W)	2013 - Saints, 26-18 (S)  YORK GIANTS  1935 - Bears, 20-3 (PG) Giants, 3-0 (W) 1936 - Bears, 25-7 (PG)	1974 - 1977 - <b>1985 -</b>	Bears, 16-13 (S) Bears, 12-9 (NJ) + Bears, 21-0 (S) DP
1991 - 1925 - 1926 - 1927 -	Bears, 20-17 (NO)  NEW  Bears, 19-7 (PG) Giants, 9-0 (W) Bears, 7-0 (W) Giants, 13-7 (PG)	2013 - Saints, 26-18 (S)  YORK GIANTS  1935 - Bears, 20-3 (PG) Giants, 3-0 (W) 1936 - Bears, 25-7 (PG) 1937 - Tie, 3-3 (PG)	1974 - 1977 - <b>1985 -</b> 1987 -	Bears, 16-13 (S) Bears, 12-9 (NJ) + Bears, 21-0 (S) DP Bears, 34-19 (S) mnf
1991 - 1925 - 1926 -	Bears, 20-17 (NO)  NEW Bears, 19-7 (PG) Giants, 9-0 (W) Bears, 7-0 (W) Giants, 13-7 (PG) Bears, 13-0 (W)	2013 - Saints, 26-18 (S)  YORK GIANTS  1935 - Bears, 20-3 (PG) Giants, 3-0 (W) 1936 - Bears, 25-7 (PG) 1937 - Tie, 3-3 (PG) 1939 - Giants, 16-13 (PG)	1974 - 1977 - <b>1985 -</b>	Bears, 16-13 (S) Bears, 12-9 (NJ) + Bears, 21-0 (S) DP Bears, 34-19 (S) mnf Giants, 31-3 (NJ) DP
1991 - 1925 - 1926 - 1927 - 1928 -	Bears, 20-17 (NO)  NEW Bears, 19-7 (PG) Giants, 9-0 (W) Bears, 7-0 (W) Giants, 13-7 (PG) Bears, 13-0 (W) Giants, 26-14 (W)	2013 - Saints, 26-18 (S)  YORK GIANTS  1935 - Bears, 20-3 (PG) Giants, 3-0 (W)  1936 - Bears, 25-7 (PG) 1937 - Tie, 3-3 (PG) 1939 - Giants, 16-13 (PG) 1940 - Bears, 37-21 (PG)	1974 - 1977 - <b>1985 -</b> 1987 - <b>1990 -</b>	Bears, 16-13 (S) Bears, 12-9 (NJ) + Bears, 21-0 (S) DP Bears, 34-19 (S) mnf Giants, 31-3 (NJ) DP Bears, 20-17 (S)
1991 - 1925 - 1926 - 1927 - 1928 -	Bears, 20-17 (NO)  NEW Bears, 19-7 (PG) Giants, 9-0 (W) Bears, 7-0 (W) Giants, 13-7 (PG) Bears, 13-0 (W)	2013 - Saints, 26-18 (S)  YORK GIANTS  1935 - Bears, 20-3 (PG) Giants, 3-0 (W)  1936 - Bears, 25-7 (PG) 1937 - Tie, 3-3 (PG) 1939 - Giants, 16-13 (PG) 1940 - Bears, 37-21 (PG)	1974 - 1977 - <b>1985 -</b> 1987 - <b>1990 -</b> 1991 -	Bears, 16-13 (S) Bears, 12-9 (NJ) + Bears, 21-0 (S) DP Bears, 34-19 (S) mnf Giants, 31-3 (NJ) DP
1991 - 1925 - 1926 - 1927 - 1928 -	Bears, 20-17 (NO)  NEW Bears, 19-7 (PG) Giants, 9-0 (W) Bears, 7-0 (W) Giants, 13-7 (PG) Bears, 13-0 (W) Giants, 26-14 (W) Giants, 34-0 (PG)	2013 - Saints, 26-18 (S)  YORK GIANTS  1935 - Bears, 20-3 (PG) Giants, 3-0 (W)  1936 - Bears, 25-7 (PG) 1937 - Tie, 3-3 (PG) 1939 - Giants, 16-13 (PG) 1940 - Bears, 37-21 (PG) 1941 - Bears, 37-9 (W) NFL	1974 - 1977 - <b>1985 -</b> 1987 - <b>1990 -</b> 1991 -	Bears, 16-13 (S) Bears, 12-9 (NJ) + Bears, 21-0 (S) DP Bears, 24-19 (S) mnf Giants, 31-3 (NJ) DP Bears, 20-17 (S) Giants, 27-14 (S) mnf
1991 -  1925 -  1926 -  1927 -  1928 -  1929 -	Bears, 20-17 (NO)  NEW  Bears, 19-7 (PG) Giants, 9-0 (W) Gears, 7-0 (W) Giants, 13-7 (PG) Bears, 13-0 (W) Giants, 26-14 (W) Giants, 24-0 (PG) Giants, 14-9 (W)	2013 - Saints, 26-18 (S)  YORK GIANTS  1935 - Bears, 20-3 (PG) Giants, 3-0 (W) 1936 - Bears, 25-7 (PG) 1937 - Tie, 3-3 (PG) 1939 - Giants, 16-13 (PG) 1940 - Bears, 37-21 (PG) 1941 - Bears, 37-9 (W) NFL 1942 - Bears, 26-7 (PG)	1974 - 1977 - <b>1985 -</b> 1987 - <b>1990 -</b> 1991 - 1992 -	Bears, 16-13 (S) Bears, 12-9 (NJ) + Bears, 21-0 (S) DP Bears, 34-19 (S) mnf Giants, 31-3 (NJ) DP Bears, 20-17 (S) Giants, 27-14 (S) mnf Giants, 26-20 (S)
1991 -  1925 -  1926 -  1927 -  1928 -  1929 -	Bears, 20-17 (NO)  NEW  Bears, 19-7 (PG) Giants, 9-0 (W) Giants, 7-0 (W) Giants, 13-7 (PG) Bears, 13-0 (W) Giants, 26-14 (W) Giants, 26-14 (W) Giants, 34-0 (PG) Giants, 14-9 (W) Giants, 12-0 (W)	2013 - Saints, 26-18 (S)  YORK GIANTS  1935 - Bears, 20-3 (PG) Giants, 3-0 (W) 1936 - Bears, 25-7 (PG) 1937 - Tie, 3-3 (PG) 1939 - Giants, 16-13 (PG) 1940 - Bears, 37-21 (PG) 1941 - Bears, 37-9 (W) NFL 1942 - Bears, 26-7 (PG) 1943 - Bears, 56-7 (PG)	1974 - 1977 - <b>1985 -</b> 1987 - <b>1990 -</b> 1991 - 1992 - 1993 -	Bears, 16-13 (S) Bears, 12-9 (NJ) + Bears, 21-0 (S) DP Bears, 24-19 (S) mnf Giants, 31-3 (NJ) DP Bears, 20-17 (S) Giants, 27-14 (S) mnf Giants, 26-20 (S) Bears, 27-24 (NJ)
1991 -  1925 -  1926 -  1927 -  1928 -  1929 -	Bears, 20-17 (NO)  NEW  Bears, 19-7 (PG) Giants, 9-0 (W) Bears, 7-0 (W) Giants, 13-7 (PG) Bears, 13-0 (W) Giants, 26-14 (W) Giants, 34-0 (PG) Giants, 14-9 (W) Giants, 12-0 (W) Bears, 12-0 (PG)	2013 - Saints, 26-18 (S)  YORK GIANTS  1935 - Bears, 20-3 (PG) Giants, 3-0 (W) 1936 - Bears, 25-7 (PG) 1937 - Tie, 3-3 (PG) 1939 - Giants, 16-13 (PG) 1940 - Bears, 37-21 (PG) 1941 - Bears, 37-9 (W) NFL 1942 - Bears, 26-7 (PG) 1943 - Bears, 56-7 (PG) 1946 - Giants, 14-0 (PG)	1974 - 1977 - <b>1985 -</b> 1987 - <b>1990 -</b> 1991 - 1992 - 1993 - 1995 - 2000 -	Bears, 16-13 (S) Bears, 12-9 (NJ) + Bears, 21-0 (S) DP Bears, 24-19 (S) mnf Glants, 31-3 (NJ) DP Bears, 20-17 (S) Giants, 27-14 (S) mnf Giants, 26-20 (S) Bears, 27-24 (NJ) Giants, 14-7 (S)
1991 -  1925 -  1926 -  1927 -  1928 -  1929 -	Bears, 20-17 (NO)  Bears, 19-7 (PG) Giants, 9-0 (W) Bears, 7-0 (W) Giants, 13-7 (PG) Bears, 13-0 (W) Giants, 26-14 (W) Giants, 34-0 (PG) Giants, 14-9 (W) Giants, 12-0 (W) Bears, 12-0 (PG) Bears, 6-0 (W)	2013 - Saints, 26-18 (S)  YORK GIANTS  1935 - Bears, 20-3 (PG) Giants, 3-0 (W) 1936 - Bears, 25-7 (PG) 1937 - Tie, 3-3 (PG) 1939 - Giants, 16-13 (PG) 1940 - Bears, 37-21 (PG) 1941 - Bears, 37-9 (W) NFL 1942 - Bears, 26-7 (PG) 1943 - Bears, 56-7 (PG) 1946 - Giants, 14-0 (PG) Bears, 24-14 (PG) NFL	1974 - 1977 - 1985 - 1987 - 1990 - 1991 - 1992 - 1993 - 1995 - 2000 - 2004 -	Bears, 16-13 (S) Bears, 12-9 (NJ) + Bears, 21-0 (S) DP Bears, 34-19 (S) mnf Giants, 31-3 (NJ) DP Bears, 20-17 (S) Giants, 27-14 (S) mnf Giants, 26-20 (S) Bears, 27-24 (NJ) Giants, 14-7 (S) Bears, 28-21 (NJ)
1991 -  1925 -  1926 -  1927 -  1928 -  1929 -	Bears, 20-17 (NO)  Bears, 19-7 (PG) Giants, 9-0 (W) Bears, 7-0 (W) Giants, 13-7 (PG) Bears, 13-0 (W) Giants, 26-14 (W) Giants, 24-0 (PG) Giants, 14-9 (W) Giants, 12-0 (W) Bears, 12-0 (PG) Bears, 6-0 (W) Bears, 12-6 (PG)	2013 - Saints, 26-18 (S)  YORK GIANTS  1935 - Bears, 20-3 (PG) Giants, 3-0 (W) 1936 - Bears, 25-7 (PG) 1937 - Tie, 3-3 (PG) 1939 - Giants, 16-13 (PG) 1940 - Bears, 37-21 (PG) 1941 - Bears, 37-9 (W) NFL 1942 - Bears, 26-7 (PG) 1943 - Bears, 26-7 (PG) 1946 - Giants, 14-0 (PG) Bears, 24-14 (PG) NFL 1948 - Bears, 35-14 (W)	1974 - 1977 - 1985 - 1987 - 1990 - 1991 - 1992 - 1993 - 1995 - 2000 - 2004 - 2006 -	Bears, 16-13 (S) Bears, 12-9 (NJ) + Bears, 21-0 (S) DP Bears, 34-19 (S) mnf Giants, 31-3 (NJ) DP Bears, 20-17 (S) Giants, 27-14 (S) mnf Giants, 26-20 (S) Bears, 27-24 (NJ) Giants, 14-7 (S) Bears, 28-21 (NJ) Bears, 38-20 (NJ) sn
1991 -  1925 -  1926 -  1927 -  1928 -  1929 -  1930 -  1931 -	Bears, 20-17 (NO)  Bears, 19-7 (PG) Giants, 9-0 (W) Bears, 7-0 (W) Giants, 13-7 (PG) Bears, 13-0 (W) Giants, 26-14 (W) Giants, 24-0 (PG) Giants, 14-9 (W) Giants, 12-0 (W) Bears, 12-0 (PG) Bears, 6-0 (W) Bears, 12-6 (PG) Giants, 25-6 (W)	2013 - Saints, 26-18 (S)  YORK GIANTS  1935 - Bears, 20-3 (PG)	1974 - 1977 - 1985 - 1987 - 1990 - 1991 - 1992 - 1993 - 1995 - 2000 - 2004 - 2006 - 2007 -	Bears, 16-13 (S) Bears, 12-9 (NJ) + Bears, 21-0 (S) DP Bears, 34-19 (S) mnf Giants, 31-3 (NJ) DP Bears, 20-17 (S) Giants, 27-14 (S) mnf Giants, 26-20 (S) Bears, 27-24 (NJ) Giants, 14-7 (S) Bears, 28-21 (NJ) Bears, 38-20 (NJ) sn Giants, 21-16 (S)
1991 -  1925 -  1926 -  1927 -  1928 -  1929 -  1930 -  1931 -	Bears, 20-17 (NO)  Bears, 19-7 (PG) Giants, 9-0 (W) Bears, 7-0 (W) Giants, 13-7 (PG) Bears, 13-0 (W) Giants, 26-14 (W) Giants, 24-0 (PG) Giants, 14-9 (W) Giants, 12-0 (W) Bears, 12-0 (W) Bears, 12-0 (W) Bears, 12-6 (PG) Giants, 25-6 (W) Bears, 28-8 (PG)	2013 - Saints, 26-18 (S)  YORK GIANTS  1935 - Bears, 20-3 (PG)	1974 - 1977 - 1985 - 1987 - 1990 - 1991 - 1992 - 1993 - 1995 - 2000 - 2004 - 2006 - 2007 - 2010 -	Bears, 16-13 (S) Bears, 12-9 (NJ) + Bears, 21-0 (S) DP Bears, 34-19 (S) mnf Giants, 31-3 (NJ) DP Bears, 20-17 (S) Giants, 27-14 (S) mnf Giants, 26-20 (S) Bears, 27-24 (NJ) Giants, 14-7 (S) Bears, 28-21 (NJ) Bears, 38-20 (NJ) sn Giants, 21-16 (S) Giants, 17-3 (NM) sn
1991 -  1925 -  1926 -  1927 -  1928 -  1929 -  1930 -  1931 -	Bears, 20-17 (NO)  Bears, 19-7 (PG) Giants, 9-0 (W) Bears, 7-0 (W) Giants, 13-7 (PG) Bears, 13-0 (W) Giants, 26-14 (W) Giants, 24-0 (PG) Giants, 12-0 (W) Bears, 12-0 (PG) Bears, 12-0 (PG) Bears, 12-6 (PG) Giants, 25-6 (W) Bears, 28-8 (PG) Bears, 6-0 (W)	2013 - Saints, 26-18 (S)  YORK GIANTS  1935 - Bears, 20-3 (PG)	1974 - 1977 - 1985 - 1987 - 1990 - 1991 - 1992 - 1993 - 1995 - 2000 - 2004 - 2006 - 2007 - 2010 -	Bears, 16-13 (S) Bears, 12-9 (NJ) + Bears, 21-0 (S) DP Bears, 34-19 (S) mnf Giants, 31-3 (NJ) DP Bears, 20-17 (S) Giants, 27-14 (S) mnf Giants, 26-20 (S) Bears, 27-24 (NJ) Giants, 14-7 (S) Bears, 28-21 (NJ) Bears, 38-20 (NJ) sn Giants, 21-16 (S) Giants, 17-3 (NM) sn
1991 -  1925 -  1926 -  1927 -  1928 -  1929 -  1930 -  1931 -	Bears, 20-17 (NO)  Bears, 19-7 (PG) Giants, 9-0 (W) Bears, 7-0 (W) Giants, 13-7 (PG) Bears, 13-0 (W) Giants, 26-14 (W) Giants, 24-0 (PG) Giants, 14-9 (W) Giants, 12-0 (PG) Bears, 6-0 (W) Bears, 12-6 (PG) Giants, 25-6 (W) Bears, 28-8 (PG) Bears, 6-0 (W) Bears, 12-0 (W)	2013 - Saints, 26-18 (S)  YORK GIANTS  1935 - Bears, 20-3 (PG)	1974 - 1977 - 1985 - 1987 - 1990 - 1991 - 1992 - 1993 - 1995 - 2000 - 2004 - 2006 - 2007 - 2010 -	Bears, 16-13 (S) Bears, 12-9 (NJ) + Bears, 21-0 (S) DP Bears, 34-19 (S) mnf Giants, 31-3 (NJ) DP Bears, 20-17 (S) Giants, 27-14 (S) mnf Giants, 26-20 (S) Bears, 27-24 (NJ) Giants, 14-7 (S) Bears, 28-21 (NJ) Bears, 38-20 (NJ) sn Giants, 21-16 (S) Giants, 17-3 (NM) sn
1991 -  1925 -  1926 -  1927 -  1928 -  1929 -  1930 -  1931 -	Bears, 20-17 (NO)  Bears, 19-7 (PG) Giants, 9-0 (W) Bears, 7-0 (W) Giants, 13-7 (PG) Bears, 13-0 (W) Giants, 26-14 (W) Giants, 26-14 (W) Giants, 14-9 (W) Giants, 12-0 (PG) Bears, 12-0 (PG) Bears, 12-6 (PG) Giants, 25-6 (W) Bears, 28-8 (PG) Bears, 6-0 (W) Bears, 28-8 (PG) Bears, 6-0 (W) Bears, 14-10 (W) Giants, 3-0 (PG)	2013 - Saints, 26-18 (S)  YORK GIANTS  1935 - Bears, 20-3 (PG)	1974 - 1977 - 1985 - 1987 - 1990 - 1991 - 1992 - 1993 - 1995 - 2000 - 2004 - 2006 - 2007 - 2010 -	Bears, 16-13 (S) Bears, 12-9 (NJ) + Bears, 21-0 (S) DP Bears, 34-19 (S) mnf Giants, 31-3 (NJ) DP Bears, 20-17 (S) Giants, 27-14 (S) mnf Giants, 26-20 (S) Bears, 27-24 (NJ) Giants, 14-7 (S) Bears, 28-21 (NJ) Bears, 38-20 (NJ) sn Giants, 21-16 (S) Giants, 17-3 (NM) sn

1970 - Bears, 24-16 (NY)

Giants, 30-13 (PG) NFL



## CHICAGO BEARS ALL-TIME SERIES RESULTS

JETS		NEW YORK JETS	W-7	L-3	T-0
1974 -	Jets, 23-21 (S)	2000 - Jets, 17-10 (NJ)			
1979 -	Bears, 23-13 (S)	2002 - Bears, 20-13 (IL)			
1985 -	Bears, 19-6 (NJ) sat	2006 - Bears, 10-0 (NJ)			
1991 -	Bears, 19-13 (S) + mnf	2010 - Bears, 38-34 (S)			
1994 -	Bears, 19-7 (NJ) sn				
1997 -	Jets, 23-15 (S)				

1000	Deare, 10 0 (113) out	-	-000	Deare, 10 0 (14)			
1991 -	Bears, 19-13 (S) + mnf	2	2010 -	Bears, 38-34 (S)			
1994 -	Bears, 19-7 (NJ) sn						
1997 -	Jets, 23-15 (S)						
		'			'		
RIV	100	CAKLAND	DAIDI	-DC	w c	1.7	т 0
18-		OAKLAND	KAIDI	:кэ	W-6	L-7	T-0
1972 -	Raiders, 28-21 (0)	1	993 -	Raiders, 16-14 (S)			
1976 -	Raiders, 28-27 (S)	1	996 -	Bears, 19-17 (S)			
1978 -	Raiders, 25-19 (S) +	1	999 -	Raiders, 24-17 (0)			
1981 -	Bears, 23-6 (0)	2	2003 -	Bears, 24-21 (S)			
1984 -	Bears, 17-6 (S)	2	2007 -	Bears, 17-6 (0)			
1987 -	Bears, 6-3 (LA)	2	2011 -	Raiders, 25-20 (0)			
1990 -	Raiders, 24-10 (LA)						
-		DIIII 4 DEL	5111 <i>5</i>				
K		PHILADEL	PHIA	EAGLES	W-30	) L-12	T-1
1933 -	Tie, 3-3 (BK)	1	963 -	Bears, 16-7 (W)	1999 -	Eagles, 20-16 (S)	
1935 -	Bears, 39-0 (BK)	1	968 -	Bears, 29-16 (FR)	2000 -	Eagles, 13-9 (V)	
1936 -	Bears, 17-0 (PH)	1	970 -	Bears, 20-16 (DS)	2001 -	Eagles, 33-19 (S) D	)P
	Bears, 28-7 (PH)	1	972 -	Bears, 21-12 (V)	2002 -	Eagles, 19-13 (IL)	
1938 -	Bears, 28-6 (PH)	1	975 -	Bears, 15-13 (S)	2004 -	Eagles, 19-9 (S)	
1939 -	Bears, 27-14 (W)	1	979 -	Eagles, 27-17 (V) WC	2007 -	Bears, 19-16 (LI)	
1941 -	Bears, 49-14 (SH)	1	980 -	Eagles, 17-14 (V)	2008 -	Bears, 24-20 (S) sr	1
1942 -	Bears, 45-14 (W)	1	983 -	Bears, 7-6 (V)	2009 -	Eagles, 24-20 (S) s	n
1943 -	Bears, 48-21 (W)			Bears, 17-14 (S)	2010 -	-	
1944 -	Bears, 28-7 (SH)	1	986 -	Bears, 13-10 (S) +	2011 -	Bears, 30-24 (LI) m	ınf
1946 -	Bears, 21-14 (W)	1	987 -	Bears, 35-3, (V)	2013 -	Eagles, 54-11 (LI) sr	
1947 -	Bears, 40-7 (W)	1	988 -	Bears, 20-12 (S) DP			
1948 -	Eagles, 12-7 (SH)	1	989 -	Bears, 27-13 (S) mnf			
1949 -	Bears, 38-21 (W)	1	993 -	Bears, 17-6 (V)			
1955 -	Bears, 17-10 (W)	1	994 -	Eagles, 30-22 (V) mnf			
1961 -	Eagles, 16-14 (FR)		995 -	Bears, 20-14 (S)			
	,						
	TO A	PITTSBUR	GH S	TEELERS	W-21	L-7	T-1
27							
1934 -	Bears, 28-0 (PI)		947 -	Bears, 49-7 (W)	1989 -	Bears, 20-0 (TR)	
1935 -	Bears, 23-7 (PI)		949 -	Bears, 30-21 (W)	1992 -	Bears, 30-6 (S)	
1936 -	Bears, 27-9 (PI)		958 -	Steelers, 24-10 (PI)	1995 -	Steelers, 37-34 (S)	
	Bears, 26-6 (W)		959 -	Bears, 27-21 (W)	1998 -	Steelers, 17-12 (TR)	
1937 -	Bears, 7-0 (PI)	1	963 -	Tie, 17-17 (PI)	2005 -		
1939 -	Bears, 32-0 (PI)	1	967 -	Steelers, 41-13 (PI)	2009 -	Bears, 17-14 (S)	
1941 -	Bears, 34-7 (W)	1	969 -	Bears, 38-7 (W)	2013 -	Bears, 40-23 (HF) s	inf
1943 -	Bears, 48-21 (W)	1	971 -	Bears, 17-15 (S)			
	D 047 (111)		075	01 1 040(TD)	1		

1975 - Steelers, 34-3 (TR) 1980 - Steelers, 38-3 (TR) 1986 - Bears, 13-10 (S) +

### ALL-TIME SERIES RESULTS



		ST. LOUIS RA	мѕ	W-	52	L-36	T-3
1937 -	Bears, 20-2 (CL)	1954 -	Rams, 42-38 (LA)	1975 -	Rams, 3	88-10 (LA)	
	Bears, 15-7 (W)		Bears, 24-13 (W)	1976 -	Rams, 2	20-12 (LA)	
1938 -	Rams, 14-7 (W)	1955 -	Bears, 31-20 (LA)	1977 -	Bears, 2	24-23 (S) mnf	
	Rams, 23-21 (CL)		Bears, 24-3 (W)	1979 -	Bears, 2	27-23 (S)	
1939 -	Bears, 30-21 (W)	1956 -	Bears, 35-24 (LA)	1981 -	Rams, 2	24-7 (S) mnf	
	Bears, 35-21 (CL)		Bears, 30-21 (W)	1982 -	Bears, 3	34-26 (AN)	
1940 -	Bears, 21-14 (CL)	1957 -	Bears, 34-26 (W)	1983 -	Rams, 2	21-14 (AN)	
	Bears, 47-25 (W)		Bears, 16-10 (LA)	1984 -	Rams, 2	29-13 (AN)	
1941 -	Bears, 48-21 (CL)	1958 -	Bears, 31-10 (W)	1985 -	Bears,	24-0 (S) CC	
	Bears, 31-13 (W)		Rams, 41-35 (LA)	1986 -	Rams, 2	20-17 (S) mnf	
1942 -	Bears, 21-7 (CL)	1959 -	Rams, 28-21 (W)	1988 -	Rams, 2	23-3 (AN) mnf	
	Bears, 47-0 (W)		Bears, 26-21 (LA)	1989 -	Bears, 2	20-10 (S)	
1944 -	Rams, 19-7 (CL)	1960 -	Bears, 34-27 (W)	1990 -	Bears, 3	38-9 (S) sn	
	Bears, 28-21 (W)		Tie, 24-24 (LA)	1993 -	Rams, 2	20-6 (AN)	
1945 -	Rams, 17-0 (CL)	1961 -	Bears, 21-17 (LA)	1994 -	Bears 2	7-13 (S)	
	Rams, 41-21 (W)		Bears, 28-24 (W)	1995 -	Rams, 3	34-28 (SL)	
1946 -	Tie, 28-28 (W)	1962 -	Bears, 27-23 (LA)	1996 -	Bears, 3	35-9 (S)	
	Bears, 27-21 (LA)		Bears, 30-14 (W)	1997 -	Bears, 1	3-10 (TW) sn	
1947 -	Bears, 41-21 (LA)	1963 -	Bears, 52-14 (LA)	1998 -	Rams, 2	20-12 (S)	
	Rams, 17-14 (W)		Bears, 6-0 (W)	1999 -	Rams, 3	34-12 (TW)	
1948 -	Bears, 42-21 (W)	1964 -	Bears, 38-17 (W)	2002 -	Rams, 2	21-16 (EJ) mnf	
	Bears, 21-6 (LA)		Bears, 34-24 (LA)	2003 -	Rams, 2	23-21 (S)	
1949 -	Rams, 31-16 (W)	1965 -	Rams, 30-28 (LA)	2006 -	Bears, 4	42-27 (EJ) mnf	
	Rams, 27-24 (LA)		Bears, 31-6 (W)	2008 -	Bears, 2	27-3 (EJ)	
1950 -	Bears, 24-20 (LA)	1966 -	Rams, 31-17 (LA)	2009 -	Bears, 1	7-9 (S)	
	Bears, 24-14 (W)		Bears, 17-10 (W)	2012 -	Bears, 2	23-6 (S)	
	Rams, 24-14 (LA) CC	1967 -	Rams, 28-17 (W)	2013 -	Rams, 4	12-21 (EJ)	
1951 -	Rams, 42-17 (W)	1968 -	Bears, 17-16 (LA)				
1952 -	Rams, 31-7 (LA)	1969 -	Rams, 9-7 (W)				
	Rams, 40-24 (W)	1971 -	Rams, 17-3 (LA)				
1953 -	Rams, 38-24 (LA)	1972 -	Tie, 13-13 (S)				
	Bears, 24-21 (W)	1973 -	Rams, 26-0 (S)				
4		SAN DIEGO C	HARGERS	W-	6	L-5	T-0
1970 -	Chargers, 20-7 (W)	1984 -	Chargers, 20-7 (SD) mnf	2003 -	Bears.	20-7 (S)	

2003 - Bears, 20-7 (S) 2007 - Chargers, 14-3 (SD) 2011 - Bears, 31-20 (S)

1970 - Chargers, 20-7 (W) 1974 - Chargers, 28-21 (SD) 1978 - Chargers, 40-7 (SD) mnf 1981 - Bears, 20-17 (S) +

1984 -Chargers, 20-7 (SD) mnf 1993 - Bears, 16-13 (SD) sn 1996 -Bears, 27-14 (S) sat 1999 -Bears, 23-20 (SD)+

## **BEAR DOWN, CHICAGO BEARS**

The Chicago Bears team fight song, "Bear Down, Chicago Bears," was introduced in 1941 by composer Al Hoffman under the pseudonym Jerry Downs. In a long-lasting and varied musical career, Hoffman earned immortality for writing words and music to "If I Knew You Were Coming I'd Have Baked a Cake" and "Mairzy Doats" among others.

Hoffman had little apparent connection to Chicago. He was born in Minsk, Russia in 1902. He grew up in Seattle after emigrating there with his family in 1908 and he moved to New York in the 1920s before starting a career as a music composer. Besides the aforementioned songs, he also wrote songs for Disney's original "Cinderella" cartoon, including "Bibbidi-Bobbidi-Boo," "A Dream Is A Wish Your Heart Makes," "The Work Song" and "So This Is Love."

The lyrics to "Bear Down, Chicago Bears":

Bear down, Chicago Bears, make every play clear the way to victory; Bear down, Chicago Bears, put up a fight with a might so fearlessly. We'll never forget the way you thrilled the nation, with your T-formation.

Bear down, Chicago Bears, and let them know why you're wearing the crown.

You're the pride and joy of Illinois, Chicago Bears, bear down.



### CHICAGO BEARS ALL-TIME SERIES RESULTS

學		SAN FRANCIS	CO 49ERS	W-29	L-32	T-1
1950 -	Bears, 32-20 (KZ)	1966 -	Tie, 30-30 (W)			
	Bears, 17-0 (W)		49ers, 41-14 (KZ)			
1951 -	Bears, 13-7 (W)	1967 -	Bears, 28-14 (KZ)			
1952 -	49ers, 40-16 (W)	1968 -	Bears, 27-19 (W)			
	Bears, 20-17 (KZ)	1969 -	49ers, 42-21 (KZ)			
1953 -	49ers, 35-28 (W)	1970 -	49ers, 37-16 (W)			
	49ers, 24-14 (KZ)	1971 -	49ers, 13-0 (SF)			
1954 -	49ers, 31-24 (W)	1972 -	49ers, 34-21 (S)			
	Bears, 31-27 (KZ)	1974 -	49ers, 34-0 (S)			
1955 -	49ers, 20-19 (W)	1975 -	49ers, 31-3 (SF)			
	Bears, 34-23 (KZ)	1976 -	Bears, 19-12 (SF)			
1956 -	Bears, 31-7 (W)	1978 -	Bears, 16-13 (SF)			
	Bears, 38-21 (KZ)	1979 -	Bears, 28-27 (SF)			
1957 -	49ers, 21-17 (W)	1981 -	49ers, 28-17 (SF)			
	49ers, 21-17 (KZ)	1983 -	Bears, 13-3 (S)			
1958 -	Bears, 28-6 (W)	1984 -	49ers, 23-0 (SF) CC			
	Bears, 27-14 (KZ)	1985 -	Bears, 26-10 (SF)			
1959 -	49ers, 20-17 (KZ)	1987 -	49ers, 41-0 (SF) mnf			
	Bears, 14-3 (W)	1988 -	Bears, 10-9 (S) mnf			
1960 -	Bears, 27-10 (W)		49ers, 28-3 (S) CC			
	49ers, 25-7 (KZ)	1989 -	49ers, 26-0 (SF)			
1961 -	Bears, 31-0 (W)	1991 -	49ers, 52-14 (SF) mnf			
	49ers, 41-31 (KZ)	1994 -	49ers, 44-15 (SF) SR			
1962 -	Bears, 30-14 (KZ)	2000 -	49ers, 17-0 (SF)			
	49ers, 34-27 (W)	2001 -	Bears, 37-31 (S) +			
1963 -	49ers, 20-14 (KZ)	2003 -	49ers, 49-7 (SF)			
	Bears, 27-7 (W)	2004 -	Bears, 23-13 (S) sn			
1964 -	49ers, 31-21 (KZ)	2005 -	Bears, 17-9 (S)			
	Bears, 23-21 (W)	2006 -	Bears, 41-10 (S)			
1965 -	49ers, 52-24 (KZ)	2009 -	49ers, 10-6 (SF) thu nfln			
	Bears, 61-20 (W)	2012 -	49ers, 32-7 (SF) mnf			

### **DOUBLE-DIGIT SACKS**

Since sacks became an official NFL statistic in 1982, the Bears have recorded 24 double-digit sack seasons by 11 different players.

DE Richard Dent, the Bears franchise record holder with 124.5 career sacks, also recorded the most double-digit sack seasons in franchise history with eight. Dent holds the single-season marks with 17.5 sacks in 1984 and also owns the top four single-season totals in team history.

### CHICAGO BEARS DOUBLE-DIGIT SACK SEASONS

_	Player	Season	Sacks
	Richard Dent	1984	17.5
2	Richard Dent	1985	17.0
3	Richard Dent	1987	12.5
	Richard Dent	1993	12.5
5	Mark Anderson	2006	12.0
	Richard Dent	1990	12.0
	Mike Hartenstine	1983	12.0
8	Trace Armstrong	1993	11.5
	Richard Dent	1986	11.5
	Dan Hampton	100/	11.5

	Player	Season	Sacks
	Steve McMichael	1988	11.5
	Julius Peppers	2012	11.5
13	Jim Flanigan	1995	11.0
	Julius Peppers	2011	11.0
15	Rosevelt Colvin	2001	10.5
	Rosevelt Colvin	2002	10.5
	Richard Dent	1991	10.5
	Richard Dent	1988	10.5
	Steve McMichael	1992	10.5
	Otis Wilson	1985	10.5

_	Player	Season	Sack
21	Trace Armstrong	1990	10.0
	Dan Hampton	1986	10.0
	Steve McMichael	1984	10.0
	Adewale Ogunleye	2005	10.0

Number of double-digit sack seasons: Richard Dent-8, (1984-88, '90-91 & '93); Steve McMichael-3, (1984, '88 & '92; Trace Armstrong-2, (1990 & '93); Rosevelt Colvin-2, (2001 & '02); Dan Hampton-2, (1984 & '86); Julius Peppers-2, (2011 & '12); Mark Anderson-1, (2006); Jim Flanigan-1, (1995); Mike Hartenstine-1, (1983); Adewale Ogunleye-1, (2005); Otis Wilson-1, (1985).

### **ALL-TIME SERIES RESULTS**



	SEA	TTLE SEAH	AWKS	W-6	L-10	T-0
1976 -						
1978 -	Bears, 34-7 (SE) Seahawks, 31-29 (S)	2006 -	Bears, 37-6 (S) sn Bears, 27-24 (S) DP +			
1982 -	Seahawks, 20-14 (SE)	2007 -				
1984 -	Seahawks, 38-9 (SE)		Bears, 25-19 (SS)			
1987 -	Seahawks, 34-21 (S)	2010 -				
1990 -	Bears, 17-0 (S)	2010 -	Bears, 35-24 (S) DP			
1999 -	Seahawks, 14-13 (S)	2011 -	Seahawks, 38-14 (S)			
2003 -	Seahawks, 24-17 (SS)	2011 -	Seahawks, 23-17 (S) +			
		1 20.2		1		
	TAM	PA BAY BU	CCANEERS	W-36	L-18	T-0
1977 -	Bears, 10-0 (TB)	1993 -	Bears, 47-17 (S)			
1978 -	Buccaneers, 33-19 (TB)		Buccaneers, 13-10 (TB)			
	Bears, 14-3 (S)	1994 -	Bears, 21-9 (S)			
1979 -	Buccaneers, 17-13 (S)		Bears, 20-6 (TB)			
	Bears, 14-0 (TB)	1995 -	Bears, 25-6 (TB)			
1980 -	Bears, 23-0 (S) mnf		Bears, 31-10 (S)			
	Bears, 14-13 (TB) sat	1996 -	Bears, 13-10 (S)			
1981 -	Bears, 28-17 (S)		Buccaneers, 34-19 (TB)			
	Buccaneers, 20-10 (TB)	1997 -	Bears, 13-7 (S)			
1982 -	Buccaneers, 26-23 (TB) +		Buccaneers, 31-15 (TB)			
1983 -	Bears, 17-10 (S)	1998 -	Buccaneers, 27-15 (RJ)			
	Bears, 27-0 (TB)		Buccaneers, 31-17 (S)			
1984 -	Bears, 34-14 (S)	1999 -	Buccaneers, 6-3 (RJ)			
	Bears, 44-9 (TB)		Buccaneers, 20-6 (S)			
1985 -	Bears, 38-28 (S)	2000 -	Buccaneers, 41-0 (RJ)			
	Bears, 27-19 (TB)		Bears, 13-10 (S)			
1986 -	Bears, 23-3 (TB)	2001 -	Bears, 27-24 (RJ)			
	Bears, 48-14 (S)		Bears, 27-3 (S)			
1987 -	Bears, 20-3 (S)	2002 -	Buccaneers, 15-0 (IL) sn			
	Bears, 27-26 (TB)	2004 -	Buccaneers, 19-7 (RJ)			
1988 -	Bears, 28-10 (S)	2005 -	Bears, 13-10 (RJ)			
	Bears, 27-15 (TB)	2006 -				
1989 -	Buccaneers, 42-35 (TB)	2008 -	Buccaneers, 27-24 (S) +			
	Buccaneers, 32-31 (S)	2011 -	Bears, 24-18 (WS)			
1990 -	Bears, 26-6 (TB)					
	Bears, 27-14 (S)					
1991 -	Bears, 21-20 (TB)					
	Bears, 27-0 (S) sat					
1992 -	Bears, 31-14 (S)					
	Buccaneers, 20-17 (TB)			1		

## **INTERNATIONAL GAMES**

The Bears were participants in the NFL's first overseas game when they met the Dallas Cowboys in London in 1986. Since that contest, the American Bowl has expanded to many international sites including Tokyo, Barcelona, Montreal, Sydney and Mexico City. The Bears made a second trip to London in 2011.

Aug. 15, 1960	Bears 16	Giants 7	٧á
Aug. 5, 1961	Bears 34	Montreal Alouettes 16	М
Aug. 3, 1986	Bears 17	Cowboys 3	W
Aug. 14, 1988	Bears 21	Vikings 28	U
Aug. 3, 1991	Bears 7	49ers 21	0
July 27, 1997	Bears 17	Steelers 30	C
Nov. 7, 2010	Bears 22	Bills 19	R
Oct. 23, 2011	Bears 24	Buccaneers 18	W

arsity Stadium Nolson Stadium lembly Stadium llevi Stadium lympic Stadium roke Park ogers Centre

lembly Stadium

Toronto, CANADA Montreal, CANADA London, ENGLAND Gothenburg, SWEDEN Berlin, GERMANY Dublin, IRELAND Toronto, CANADA London, ENGLAND



### CHICAGO BEARS ALL-TIME SERIES RESULTS

	TENNESSEE TITANS	W-6	L-5	T-0
1973 - Bears, 35-14 (S)	2012 - Bears, 51-20 (CO)			
1977 - Oilers, 47-0 (H)				
1980 - Oilers, 10-6 (S)				
1986 - Bears, 20-7 (H)				
1989 - Oilers, 33-28 (S)				
1992 - Oilers, 24-7 (H) mnf				
1995 - Bears, 35-32 (S)				
1998 - Bears, 23-20 (VA)				
2004 - Bears, 19-17 (CO) +				
2008 - Titans, 21-14 (S)				

W-23

L-24

T-1

2008 -	Titans, 21-14 (S)		
	WASH	IINGTON RE	DSKINS
Me all			
1932 -	Tie, 7-7 (B0)	1991 -	Redskins, 20-7 (S)
1933 -	Bears, 7-0 (W)	1996 -	Redskins, 10-3 (DC)
	Redskins, 10-0 (W)	1997 -	Redskins, 31-8 (S)
1934 -	Bears, 21-0 (B0)	1999 -	Redskins, 48-22 (FF)
1935 -		2001 -	Bears, 20-15 (FF)
1936 -	, , -,	2003 -	
1937 -	, - , ,	2004 -	
1938 -		2005 -	
1940 -	Redskins, 7-3 (WA)	2007 -	
	Bears, 73-0 (WA) NFL	2010 -	
1941 -	Bears, 35-21 (W)	2013 -	Redskins, 45-41 (FF)
1942 -			
1943 -	Redskins, 21-7 (WA)		
	Bears, 41-21 (W) NFL		
1945 -	Redskins, 28-21 (WA)		
1946 -	, -, ,		
1947 -	Bears, 56-20 (WA)		
1948 -	Bears, 48-13 (W)		
1949 -	Bears, 31-21 (WA)		
1951 -	Bears, 27-0 (WA)		
1953 -	Bears, 27-24 (WA)		
1957 -	Redskins, 14-3 (W)		
1964 -	Redskins, 27-20 (DC)		
1968 -	Redskins, 38-28 (W)		
1971 -	Bears, 16-15 (S)		
1974 -	Redskins, 42-0 (DC)		
1976 -	Bears, 33-7 (S)		
1978 -	Bears, 14-10 (DC) sat		
1980 -	Bears, 35-21 (S)		
1981 -	Redskins, 24-7 (S)		
1984 -	Bears, 23-19 (DC) DP		
1985 -	Bears, 45-10 (S)		
1986 -	Redskins, 27-13 (S) DP		
1987 -	Redskins, 21-17 (S) DP		
1988 -	Bears, 34-14 (DC)		

## **DIVISIONAL CHALLENGE**

The Bears had a 2-4 record in the NFC North in 2013, splitting a pair with the Vikings and Packers while dropping two games to the Lions. Chicago has posted at least one victory over each of their NFC North division opponents in four of the past nine seasons (2005, 2006, 2008, 2010).

1989 - Redskins, 38-14 (DC) 1990 - Redskins, 10-9 (DC)

## MONDAY NIGHT FOOTBALL RESULTS



## **BEARS ON MONDAY NIGHT FOOTBALL**

Date	Opponent	Site	W/L	Score	Following	g Week
Oct. 5, 1970	Detroit Lions	Tiger Stadium	L	14-28	L	MIN
Nov. 29, 1971	Miami Dolphins	Orange Bowl	L	3-24	L	DEN
Oct. 23, 1972	Minnesota Vikings	SOLDIER FIELD	W	13-10	W	@ STL
Nov. 12, 1973	Kansas City Chiefs	Arrowhead	L	7-19	L	DET
Oct. 21, 1974	Green Bay Packers	SOLDIER FIELD	W	10-9	L	@ BUF
Oct. 27, 1975	Minnesota Vikings	SOLDIER FIELD	L	9-13	L	MIA
Oct. 10, 1977	Los Angeles Rams	SOLDIER FIELD	W	24-23	L+	@MIN
Sept. 25, 1978	Minnesota Vikings	SOLDIER FIELD	L	20-24	L+	OAK
Oct. 16, 1978	Denver Broncos	Mile High	L	7-16	L	@ TB
Dec. 4, 1978	San Diego Chargers	Jack Murphy	L	7-40	W	GB
Oct. 6, 1980	Tampa Bay Buccaneers	SOLDIER FIELD	W	23-0	L	a MIN
Nov. 3, 1980	Cleveland Browns	Cleveland	L	21-27	W	WAS
Sept. 28, 1981	Los Angeles Rams	SOLDIER FIELD	L	7-24	W	a MIN
Oct. 19, 1981	Detroit Lions	Silverdome	L	17-48	W+	SD
Dec. 3, 1984	San Diego Chargers	Jack Murphy	L	7-20	L	GB
Oct. 21, 1985	Green Bay Packers	SOLDIER FIELD	W	23-7	W	MIN
Dec. 2, 1985	Miami Dolphins	Orange Bowl	L	24-38	W	IND
Sept. 22, 1986	Green Bay Packers	Lambeau Field	W	25-12	W	a CIN
Nov. 3, 1986	Los Angeles Rams	SOLDIER FIELD	L	17-20	W	@ TB
Dec. 15, 1986	Detroit Lions	Silverdome	W	16-13	W	@ DAL
Sept. 14, 1987	New York Giants	SOLDIER FIELD	W	34-19	W	TB
Nov. 16, 1987	Denver Broncos	Mile High	L	29-31	W	DET
Dec. 14, 1987	San Francisco 49ers	Candlestick	L	0-41	L	@ SEA
Oct. 24, 1988	San Francisco 49ers	SOLDIER FIELD	W	10-9	L	a NE
Dec. 5, 1988	Los Angeles Rams	Anaheim	L	3-20	W	DET
Dec. 19, 1988	Minnesota Vikings	Metrodome	L	27-28	end of	season
Oct. 2, 1989	Philadelphia Eagles	SOLDIER FIELD	W	27-13	L	@ TB
Oct. 23, 1989	Cleveland Browns	Cleveland	L	7-27	W	LA Rams
Sept. 23, 1991	New York Jets	SOLDIER FIELD	W+	19-13	L	@ BUF
Nov. 11, 1991	Minnesota Vikings	Metrodome	W	34-17	W	a IND
Dec. 23, 1991	San Francisco 49ers	Candlestick	L	14-52	end of	season
Sept. 21, 1992	New York Giants	SOLDIER FIELD	L	14-27	W	ATL
Nov. 2, 1992	Minnesota Vikings	SOLDIER FIELD	L	10-38	L+	CIN
Dec. 7, 1992	Houston Oilers	Astrodome	L	7-24	W	PIT
Oct. 25, 1993	Minnesota Vikings	SOLDIER FIELD	L	12-19	L	@ GB
Sept. 12, 1994	Philadelphia Eagles	Veterans Stadium	L	22-30	L	MIN
Oct. 31, 1994	Green Bay Packers	SOLDIER FIELD	L	6-33	W	@ TB
Sept. 11, 1995	Green Bay Packers	SOLDIER FIELD	L	24-27	W	@ TB
Oct. 30, 1995	Minnesota Vikings	Metrodome	W	14-6	L+	PIT
Dec. 4, 1995	Detroit Lions	Silverdome	L	7-27	L	@ CIN
Sept. 2, 1996	Dallas Cowboys	SOLDIER FIELD	W	22-6	L	@ WAS
Oct. 28, 1996	Minnesota Vikings	Metrodome	W	15-13	W	TB
Sept. 1, 1997	Green Bay Packers	Lambeau Field	L	24-38	L	MIN
Oct. 27, 1997	Miami Dolphins	Pro Player Stadium	W+	36-33	L	WAS
Oct. 7, 2002	Green Bay Packers	Memorial Stadium*	L	21-34	L+	@ DET
Nov. 18, 2002	St. Louis Rams	Edward Jones Dome	L	16-21	W	DET
Dec. 9. 2002	Miami Dolphins	Pro Player Stadium	L	9-27	W	NYJ
Sept. 29, 2003	Green Bay Packers	SOLDIER FIELD	ī	23-38	W	OAK
Oct. 16, 2006	Arizona Cardinals	U. of Phoenix Stad.	W	24-23	W	SF
Dec. 11, 2006	St. Louis Rams	Edward Jones Dome	W	42-27	W+	TB
Dec. 17, 2007	Minnesota Vikings	Metrodome	L	13-20	W	GB
Dec. 22, 2008	Green Bay Packers	SOLDIER FIELD	W+	20-17	L VV	@ HOU
Dec. 28, 2009	Minnesota Vikings	SOLDIER FIELD	W+	36-30	W	@ DET
Sept. 27, 2010	Green Bay Packers	SOLDIER FIELD	W	20-17	L	@ NYG
Jehr. 71, 2010	Green bay Fackers	SOLDIEK IJEED	vv	20-1/	L	@ INTU



### CHICAGO BEARS MONDAY NIGHT FOOTBALL RESULTS

Date	Opponent	Site	W/L	Score	Following	Week
Dec. 20, 2010	Minnesota Vikings	TCF Bank Stadium	W	40-14	W	NYJ
Oct. 10, 2011	Detroit Lions	Ford Field	L	13-24	W	MIN
Nov. 7, 2011	Philadelphia Eagles	Lincoln Financial Field	W	30-24	W	DET
Oct. 1, 2012	Dallas Cowboys	Cowboys Stadium	W	34-18	W	<pre>a JAX</pre>
Oct. 22, 2012	Detroit Lions	Soldier Field	W	13-7	W	CAR
Nov. 19, 2012	San Francisco 49ers	Candlestick Park	L	7-32	W	MIN
Nov. 4, 2013	Green Bay Packers	Lambeau Field	W	27-20	L	DET
Dec. 9, 2013	Dallas Cowboys	Soldier Field	W	45-28	W	@ CLE

<sup>+</sup> Overtime; \*Champaign, IL

Overall Record on Monday Night Football: 27-35 (Home: 15-11, Road: 12-24) Record the week following MNF: 34-26

At home following MNF home game: 5-3; following MNF road game: 18-8 On the road following MNF home game: 7-11; following MNF road game: 4-4

• The Bears 62 Monday night appearances from 1970-2013 rank eighth in the NFL, behind Miami (80), Dallas (75), San Francisco (70), Denver (66), Oakland (65), Pittsburgh (64) and Washington (63).

## **OBS MAKING FIRST POSTSEASON START**

The Chicago Bears defeated the Seattle Seahawks 35-24 on Jan. 16, 2011 in Jay Cutler's first NFL postseason start. The win is just one of 11 victories by a QB making their first postseason start in the last 32 starts. Since 1970, the record for teams in games where they have a quarterback making their first postseason start is 76-86.

Date	QB, Team	Opponent	Result
1/7/2006	Chris Simms, Tampa Bay Buccaneers	vs. Washington Redskins	L, 10-17
1/7/2006	Byron Leftwich, Jacksonville Jaguars	vs. New England Patriots	L, 3-28
1/8/2006	Eli Manning, New York Giants	vs. Carolina Panthers	L, 0-23
1/8/2006	Carson Palmer, Cincinnati Bengals	vs. Pittsburgh Steelers	L, 17-31
1/15/2006	Rex Grossman, Chicago Bears	vs. Carolina Panthers	L, 21-29
1/6/2007	Tony Romo, Dallas Cowboys	vs. Seattle Seahawks	L, 20-21
1/14/2007	Philip Rivers, San Diego Chargers	vs. New England Patriots	L, 24-21
1/5/2008	Todd Collins, Washington Redskins	vs. Seattle Seahawks	L, 14-35
1/5/2008	David Garrard, Jacksonville Jaguars	vs. Pittsburgh Steelers	W, 31-29
1/6/2008	Vince Young, Tennessee Titans	vs. San Diego Chargers	L, 6-17
1/3/2009	Matt Ryan, Atlanta Falcons	vs. Arizona Cardinals	L, 24-30
1/4/2009	Joe Flacco, Baltimore Ravens	vs. Miami Dolphins	W, 27-9
1/4/2009	Tarvaris Jackson, Minnesota Vikings	vs. Philadelphia Eagles	L., 14-26
1/9/2010	Mark Sanchez, New York Jets	vs. Cincinnati Bengals	W, 24-14
1/10/2010	Aaron Rodgers, Green Bay Packers	vs. Arizona Cardinals	L, 45-51
1/9/2011	Matt Cassel, Kansas City Chiefs	vs. Baltimore Ravens	L, 7-30
	Jay Cutler, Chicago Bears	vs. Seattle Seahawks	
1/7/2012	Tim Tebow, Denver Broncos	vs. Pittsburgh Steelers	W, 29-23, c
1/7/2012	T.J. Yates, Houston Texans	vs. Cincinnati Bengals	W, 31-10
1/7/2012	Andy Dalton, Cincinnati Bengals	vs. Houston Texans	L, 10-31
1/7/2012	Matthew Stafford, Detroit Lions	vs. New Orleans Saints	L, 28-45
1/14/2012	Alex Smith, San Francisco 49ers	vs. New Orleans Saints	W, 36-32
1/5/2013	Matt Schaub, Houston Texans	vs. Cincinnati Bengals	W, 19-13
1/5/2013	Joe Webb, Minnesota Vikings	vs. Green Bay Packers	L, 24-10
1/6/2013	Andrew Luck, Indianapolis Colts	vs. Baltimore Ravens	L, 24-9
1/6/2013	Russell Wilson, Seattle Seahawks	vs. Washington Redskins	W, 24-14
1/6/2013	Robert Griffin III, Washington Redskins	vs. Seattle Seahawks	L, 24-14
1/12/2013	Colin Kaepernick, San Francisco 49ers	vs. Green Bay Packers	W, 45-31
1/4/14	Nick Noles, Philadelphia Eagles	vs. New Orleans	L, 26-24
1/12/14	Cam Newton, Carolina Panthers	vs. San Francisco	L, 23-10

### SUNDAY NIGHT FOOTBALL RESULTS



|--|

Date	Opponent	Site	W/L	Score	Followin	g Week
12/6/1987	Minnesota Vikings	Metrodome	W	30-24	L	@ SF
2/3/1989	Minnesota Vikings	Metrodome	L	16-27	L	DET
2/16/1990	Detroit Lions	Silverdome	L	21-38	W	TB
1/8/1992	Cincinnati Bengals	SOLDIER FIELD	L+	28-31	L	TB
1/14/1993	San Diego Chargers	Qualcomm Stadium	W	16-13	W	
9/25/1994	New York Jets (TNT)	Meadowlands	W	19-7	W	BUF
0/5/1997	New Orleans (TNT)	SOLDIER FIELD	L	17-20	L	GB
2/14/1997	St. Louis Rams	Trans World Dome	W	13-10	L	TB
1/15/1998	Detroit Lions	Silverdome	L	3-26	L	a ATL
2/6/1998	Minnesota Vikings	Metrodome	L	22-48	L	@ GB
0/15/2000	Minnesota Vikings	SOLDIER FIELD	L	16-28	L	
2/3/2000	Green Bay Packers	SOLDIER FIELD	L	6-28	W	NE
1/25/2001	Minnesota Vikings	Metrodome	W	13-6	W	DET
2/29/2002	Tampa Bay Buccaneers	Memorial Stadium*	L	0-15	end of	f season
1/14/2003	Minnesota Vikings	Metrodome	L	13-24	L	@ GB
0/31/2004	San Francisco 49ers	SOLDIER FIELD	W	23-13	W	
2/18/2005	Atlanta Falcons	SOLDIER FIELD	W	16-3	W	@ GB
0/1/2006	Seattle Seahawks	SOLDIER FIELD	W	37-6	W	BUF
1/12/2006	New York Giants	Giants Stadium	W	38-20	W	@ NYJ
2/31/2006	Green Bay Packers	SOLDIER FIELD	L	7-26	end of	f season
9/23/2007	Dallas Cowboys	SOLDIER FIELD	L	34-10	L	@ DET
0/7/2007	Green Bay Packers	Lambeau Field	W	27-20	L	MIN
/7/2008	Indianapolis Colts	Lucas Oil Field	W	29-13	L	@ CAR
/28/2008	Philadelphia Eagles	SOLDIER FIELD	W	24-20	W	@ DET
1/30/2008	Minnesota Vikings	Metrodome	L	14-34	W	JAX
9/13/2009	Green Bay Packers	Lambeau Field	L	15-21	W	PIT
0/18/2009	Atlanta Falcons	Georgia Dome	L	14-21	L	@ CIN
1/22/2009	Philadelphia Eagles	SOLDIER FIELD	L	20-24	L	a MIN
0/3/2010	New York Giants	New Meadowlands	L	3-17	W	@ CAR
0/16/2011	Minnesota Vikings	Soldier Field	W	39-10	W	TB
2/25/2011	Green Bay Packers	Lambeau Field	L	21-35	W	a MIN
1/11/2012	Houston Texans	Soldier Field	L	6-13	L	@ SF
/22/2013	Pittsburgh Steelers	Heinz Field	W	40-23	L	@ DET
2/22/2013	Philadelphia Eagles	Lincoln Financial Field	L	11-54	L	@ GB

<sup>+</sup> Overtime; \*Champaign, IL

Overall Record on Sunday night football: 14-20 (Home: 5-9, Road: 9-11)

Record the week following SNF: 15-17

At home following SNF home game: 2-1; following SNF road game: 5-2

On the road following SNF home game: 4-5; following SNF road game: 4-9

On two occassions, the Bears ended the regular season with a Sunday night game (2002, 2006).

## **BEARS ON CHRISTMAS DAY**

Date	Opponent	Score	Date	Opponent	Score
12/25/2005	@ Green Bay	24-17	12/25/2011	@ Green Bay	21-35

Overall Record on Christmas Day: 1-1-0 (Home: 0-0-0, Road: 1-1-0)

## **BEARS ON NEW YEAR'S DAY**

Date	Opponent	Score	Date	Opponent	Score
1/1/1995	@ Minnesota*	35-18	1/1/2012	@ Minnesota	17-13
1/1/2006	@ Minnesota	10-34	* Playoff game		

Overall Record on New Year's Day: 2-1-0 (Home: 0-0-0, Road: 2-1-0)



### CHICAGO BEARS THURSDAY NIGHT FOOTBALL RESULTS

## **BEARS ON THURSDAY NIGHT FOOTBALL**

Date	Opponent	Site	W/L	Score	Followin	g Week
9/19/1985	Minnesota Vikings	Metrodome	W	33-24	W	WAS
10/17/1991	Green Bay Packers	Lambeau Field	W	10-0	W	@ NO
12/1/1994	Minnesota Vikings	Metrodome	L	23-33	L	@ GB
12/6/2007	Washington Redskins	FedEx Field	L	16-24	L	a MIN
12/11/2008	New Orleans Saints	SOLDIER FIELD	W+	27-24	W+	GB
11/12/2009	San Francisco 49ers	3COM Park	L	6-10	L	PHI
11/18/2010	Miami Dolphins	Sun Life Stadium	W	16-0	W	PHI
9/13/2012	Green Bay Packers	Lambeau Field	L	10-23	W	STL
10/10/2013	New York Giants	SOLDIER FIELD	W	27-21	L	WAS

Overall Record on Thursday Night Football: 5-4 (Home: 2-0, Road: 3-4) Record the week following TNF: 5-4

At home following TNF home game: 1-0; following TNF road game: 3-1 On the road following TNF home game: 0-1; following TNF road game: 1-2

## **BEARS ON THANKSGIVING DAY**

Date	Opponent	Score	Date	Opponent	Score
11/25/1920	Chicago Tigers	6-0	11/26/1936	@ Detroit Lions	7-13
11/24/1921	vs. Buffalo All-Americans	6-7	11/25/1937	Detroit Lions	13-0
11/30/1922	Ohicago Cardinals	0-6	11/24/1938	@ Detroit Lions	7-14
11/29/1923	vs. Chicago Cardinals	3-0	11/27/1947	Detroit Lions	34-14
11/27/1924	Chicago Cardinals	21-0	11/24/1949	Detroit Lions	28-7
11/26/1925	vs. Chicago Cardinals	0-0	11/27/1952	@ Dallas Texans*	23-27
11/25/1926	vs. Chicago Cardinals	0-0	11/26/1964	Detroit Lions	27-24
11/24/1927	vs. Chicago Cardinals	0-3	11/24/1977	Detroit Lions	31-14
11/29/1928	vs. Chicago Cardinals	34-0	11/22/1979	Detroit Lions	9-20
11/28/1929	Chicago Cardinals	6-40	11/27/1980 +	Detroit Lions	23-17
11/27/1930	vs. Chicago Cardinals	6-0	11/26/1981	a Dallas Cowboys	9-10
11/26/1931	vs. Chicago Cardinals	18-7	11/28/1991	Detroit Lions	6-16
11/24/1932	vs. Chicago Cardinals	34-0	11/25/1993	Detroit Lions	10-6
11/30/1933	vs. Chicago Cardinals	22-6	11/27/1997	Detroit Lions	20-55
11/29/1934	Detroit Lions	19-16	11/25/1999	Detroit Lions	17-21
11/28/1935	Detroit Lions	2-14	11/25/2004	a Dallas Cowboys	7-21

<sup>\*</sup> Akron, Ohio; + Overtime

Overall Record on Thanksgiving: 16-14-2 (Home: 6-2-2, Road: 10-12-0)

- vs. Detroit: 8-7-0; vs. Dallas: 0-3-0 (0-1 vs. Texans, 0-2 vs. Cowboys);
- vs. Chicago Cardinals: 7-3-2; vs. Chicago Tigers: 1-0-0;
- vs. Buffalo All-Americans: 0-1-0

## BEARS RETURN TO THANKSGIVING

The Chicago Bears will travel to Detroit to take on the Lions on Thanksgiving (Thursday, November 27) this season. It is the first time since 2004 - when the Bears played the Cowboys in Dallas - that Chicago will be playing on Thanksgiving. Chicago is 16-14-2 overall on Thanksgiving Day and 8-7 versus Detroit. They last played Detroit on Thanksgiving in 1999, a 21-17 win by the Lions.

### OVERTIME RESULTS



## **BEARS IN OVERTIME**

Since overtime was adopted in 1974, the Bears have played in 41 extra periods (42 including a playoff win at home versus Seattle) - which ranks tied for second with two other teams (Arizona and Minnesota), just behind Denver (43). Chicago's 23 overtime wins is tied for third with Arizona, trailling Denver's NFL leading 25 0T wins and Washington (24).

Date	Coin flip winner	Site	Opponent		Score	Elapsed
Oct. 16, 1977	CHICAGO	Minnesota	Minnesota Vikings	L	16-22	6:45
Dec. 18, 1977	NY Giants	New York	New York Giants	W	12-9	14:51
Oct. 1, 1978	CHICAGO	CHICAGO	Oakland Raiders	L	19-25	5:19
Sept. 7, 1980	CHICAGO	Green Bay	Green Bay Packers	L	6-12	6:00
Nov. 27, 1980	CHICAGO	Detroit	Detroit Lions	W	23-17	0:21
Dec. 14, 1980	Cincinnati	CHICAGO	Cincinnati Bengals	L	14-17	4:23
Oct. 25, 1981	CHICAGO	CHICAGO	San Diego Chargers	W	20-17	9:30
Nov. 8, 1981	CHICAGO	Kansas City	Kansas City Chiefs	W	16-13	13:07
Jan. 2, 1983	CHICAGO	Tampa Bay	Tampa Bay Buccaneers	L	23-26	3:14
Sept. 18, 1983	CHICAGO	New Orleans	New Orleans Saints	L	31-34	10:57
Sept. 25, 1983	Baltimore	Baltimore	Baltimore Colts	L	19-22	4:51
Sept. 14, 1986	Philadelphia	CHICAGO	Philadelphia Eagles	W	13-10	5:56
Nov. 30, 1986	CHICAGO	CHICAGO	Pittsburgh Steelers	W	13-10	3:55
Nov. 18, 1990	Denver	Denver	Denver Broncos	W	16-13	13:14
Dec. 2, 1990	CHICAGO	CHICAGO	Detroit Lions	W	23-17	10:57
Sept. 23, 1991	NY Jets	CHICAGO	New York Jets	W	19-13	14:42
Nov. 24, 1991	Miami	CHICAGO	Miami Dolphins	L	13-16	4:11
Nov. 8, 1992	CHICAGO	CHICAGO	Cincinnati Bengals	L	28-31	8:39
Nov. 27, 1994	Arizona	Arizona	Arizona Cardinals	W	19-16	8:11
Dec. 1, 1994	CHICAGO	Minnesota	Minnesota Vikings	L	27-33	5:46
Nov. 5, 1995	CHICAGO	CHICAGO	Pittsburgh Steelers	L	34-37	8:19
Oct. 27, 1997	Miami	Miami	Miami Dolphins	W	36-33	9:25
Nov.14, 1999	Minnesota	CHICAGO	Minnesota Vikings	L	24-27	3:56
Nov. 21, 1999	CHICAGO	San Diego	San Diego Chargers	W	23-20	4:58
Oct. 28, 2001	San Francisco	CHICAGO	San Francisco 49ers	W	37-31	0:16 *
Nov. 4, 2001	CHICAGO	CHICAGO	Cleveland Browns	W	27-21	2:50
Sept. 29, 2002	CHICAGO	Buffalo	Buffalo Bills	L	27-33	1:58
Oct. 20, 2002	Detroit	Detroit	Detroit Lions	L	20-23	4:48
Nov. 24, 2002	Detroit	CHAMPAIGN	Detroit Lions	W	20-17	6:02
Nov. 14, 2004	CHICAGO	Tennessee	Tennessee Titans	W	19-17	3:17 **
Oct. 30, 2005	Detroit	Detroit	Detroit Lions	W	19-13	6:17
Dec. 17, 2006	Tampa Bay	CHICAGO	Tampa Bay Buccaneers	W	34-31	11:19
Jan. 14, 2007	Seattle	CHICAGO	Seattle Seahawks	W	27-24	4:53 #
Nov. 25, 2007	CHICAGO	CHICAGO	Denver Broncos	W	37-34	4:41
Sept. 21, 2008	Tampa Bay	CHICAGO	Tampa Bay Buccaneers	L	24-27	10:39
Dec. 11, 2008	CHICAGO	CHICAGO	New Orleans Saints	W	27-24	2:46
Dec. 22, 2008	CHICAGO	CHICAGO	Green Bay Packers	W	20-17	3:32
Dec. 28, 2009	CHICAGO	CHICAGO	Minnesota Vikings	W	36-30	5:45
Dec. 11, 2011	CHICAGO	Denver	Denver Broncos	L	10-13	6:20
Dec. 2, 2012	Seattle	CHICAGO	Seattle Seahawks	L	17-23	7:40
Nov. 17, 2013	Baltimore	CHICAGO	Baltimore Ravens	W	23-20	6:19
Dec. 1, 2013	Chicago	Minnesota	Minnesota Vikings	L	20-23	13:17

<sup>24-18</sup> overall: 15-8 at home; 9-10 on the road.

<sup>#</sup>Includes one playoff win.

<sup>\*</sup>NFL record for shortest 0T, since eclipsed when Jets beat Buffalo 37-31 with 14 seconds elapsed on 9/8/2002.

<sup>\*\*</sup>Only the second overtime game to end with a safety. The other was Minnesota vs. the L.A. Rams on 11/5/1989.



### CHICAGO BEARS FIRST-TEAM ALL-PROS

### BEARS FIRST-TEAM ALL-PROS

- 1931 Harold "Red" Grange (B)
- 1932 Jules "Zuck" Carlson (G) Luke Johnson (F) Bronko Nagurski (B)
- 1933 Bill Hewitt (E) Joe Kopcha (G) Bronko Nagurski (B)
- 1934 Beattie Feathers (B) Bill Hewitt (E) Joe Kopcha (G) Bronko Nagurski (B)
- 1935 William Karr (E) Joe Kopcha (G) George Musso (T)
- 1937 George Musso (T) Joe Stydahar (T)
- 1938 Dan Fortman (G) Joe Stydahar (T)
- 1939 Dan Fortman (G) Bill Osmanski (B) Joe Stydahar (T)
- 1940 Dan Fortman (G) Joe Stydahar (T)
- 1941 Dan Fortman (G) Sid Luckman (B) George McAfee (B) Bulldog Turner (C)
- 1942 Lee Artoe (T) Gary Famiglietti (B) Dan Fortman (G) Sid Luckman (B) Bulldog Turner (C)
- 1943 Harry Clark (B) Dan Fortman (G) Sid Luckman (B) Bulldog Turner (C)
- 1944 Sid Luckman (B) Bulldog Turner (C)
- 1946 Bulldog Turner (C)
- 1947 Sid Luckman (B) Bulldog Turner (C)
- 1948 Bulldog Turner (C)

- 1950 Dick Barwegan (G) George Connor (T) Johnny Lujack (B)
- 1951 Dick Barwegan (G) George Connor (T)
- 1952 George Connor (T)
- 1953 George Connor (T)
- 1955 Bill George (G) Harlon Hill (E) Stan Jones (G) Bill Wightkin (T)
- 1956 Rick Casares (FB) Bill George (NG) Harlon Hill (LE) Stan Jones (LG) Larry Strickland (C)
- 1957 Bill George (NG)
- 1958 Bill George (NG)
- 1959 Stan Jones (RG) Bill George (NG)
- 1960 Bill George (LB)
- 1961 Bill George (LB)
- 1963 Doug Arkins (DE) Mike Ditka (E) Joe Fortunato (LB) Bill George (LB) Richie Petitbon (S) Roosevelt Taylor (S)
- 1964 Mike Ditka (E) Joe Fortunato (LB) Johnny Morris (FL)
- 1965 Dick Butkus (LB) Joe Fortunato (LB) Gale Sayers (RB)
- 1966 Gale Sayers (RB)
- 1967 Gale Sayers (RB)
- 1968 Dick Butkus (LB) Gale Sayers (RB)
- 1969 Dick Butkus (LB) Gale Sayers (RB)
- 1970 Dick Butkus (LB) Dick Gordon (WR)

- 1972 Dick Butkus (LB)
- 1976 Wally Chambers (DT) Walter Payton (RB)
- 1977 Walter Payton (RB)
- 1980 Walter Payton (RB)
- 1981 Gary Fencik (S)
- 1984 Dan Hampton (DT) Walter Payton (RB) Mike Singletary (LB)
- 1985 Jimbo Covert (T) Richard Dent (DE) Steve McMichael (DT) Walter Payton (RB) Mike Singletary (LB)
- 1986 Jimbo Covert (T) Wilbur Marshall (OLB) Mike Singletary (ILB)
- 1987 Steve McMichael (DT) Mike Singletary (ILB)
- 1988 Jay Hilgenberg (C) Mike Singletary (ILB)
- 1989 Jay Hilgenberg (C) Mike Singletary (ILB)
- 1991 Mike Singletary (ILB)
- 1999 Glyn Milburn (KR)
- 2001 Mike Brown (S) Brian Urlacher (ILB) Ted Washington (DT)
- 2002 Brian Urlacher (ILB)
- 2005 Lance Briggs (OLB) Brian Urlacher (ILB)
- 2006 Robbie Gould (K) Devin Hester (KR) Olin Kreutz (C) Brian Urlacher (ILB)
- 2007 Devin Hester (KR)
- 2010 Devin Hester (PR) Julius Peppers (DE)
- 2012 Brandon Marshall (WR) Charles Tillman (CB)

## PRO BOWLERS



## BEARS IN THE PRO BOWL

1/15/39	Del Bjork, T (1)  Joe Stydeher, T (1)	1/17/54	George Connor, T/LB (4) Jack Hoffman, E (1) Don Kindt, HB (1)	1/15/61	Doug Atkins, DE (4) Bill George, LB (7) Stan Jones, G (6)
1/14/40	Joe Stydahar, T (2) George Musso, G (1)		Fred Williams, DT (2)		Johnny Morris, FL (1)
12/29/40	As Champions of the 1940 season the Bears faced the NFL All-Stars	1/16/55	Bill Bishop, T (1) Bill George, LB (1) Harlon Hill, WR (1) Harry "Chick" Jagade,* (1) Ed Sprinkle, DE (4)	1/14/62	Doug Atkins, DE (5) Mike Ditka, TE (1) Bill George, LB (8) Stan Jones, G (7)
1/4/42	As Champions of the 1941 season the Bears faced the NFL All-Stars	1/15/56	Ed Brown, QB (1) Rick Casares, RB (1) Bill George, LB (2) Harlon Hill, WR (2)	1/13/63	Doug Atkins, DE (6) Mike Ditka, TE (2) Joe Fortunato, LB (2) Richie Petitbon, DB (1)
	Young Bussey, QB (1) Chuck Drulis, G (1) Gary Famiglietti, HB (1) Dan Fortmann, G (1) Ed Kolman, T (1)	1/13/57	Jack Hoffman, E (2) Stan Jones, G (1) Bill Wightkin, T (1) Ed Brown, QB (2)	1/12/64	Doug Atkins, DE (7) Mike Ditka, TE (3) Joe Fortunato, LB (3) Joe Marconi, RB (1) Richie Petitbon, DB (2)
	Sid Luckman, QB (1) Frank Maznicki, HB (1) John Petty, FB (1) John Siegal, E (1)		JC Caroline, HB (1) Rick Casares, RB (2) Bill George, LB (3) Harlon Hill, WR (3)	1/10/05	Mike Pyle, C (1) Roosevelt Taylor, DB (1) Bill Wade, QB (1)
1/14/51	George Wilson, E (1)  Dick Barwegan, G (1)  Ray Bray, G (1)		Stan Jones, G (2) McNeil Moore, HB (1) Larry Strickland, C (1)	1/10/65	Mike Ditka, TE (4) Joe Fortunato, LB (4) Johnny Morris,* FL (2)
	George Connor, T/LB (1) Fred Davis, T (1) Johnny Lujack, QB (1) Ed Sprinkle, DE (1) Bulldog Turner, C/LB (1)	1/12/58	Doug Atkins, DE (1) Rick Casares, RB (3) Bill George, LB (4) Kline Gilbert, T (1) Stan Jones, G (3)	1/15/66	Doug Atkins, DE (8) Dick Butkus, LB (1) Mike Ditka, TE (5) Joe Fortunato, LB (5) Gale Sayers, RB (1)
1/12/52	Dick Barwegan, G (2) Ray Bray, G (2) George Connor, T/LB (2) John Dottley, RB (1)	1/11/59	Doug Atkins, DE (2) Rick Casares, RB (4) Joe Fortunato, LB (1) Willie Galimore, RB (1)	1/22/67	Dick Butkus, LB (2) Richie Petitbon, DB (3) Gale Sayers,† RB (2)
	Johnny Lujack, QB (2) Ed Sprinkle, DE (2) Bulldog Turner, C/LB (2)		Bill George, LB (5) Stan Jones, G (4) Fred Williams, DT (3)	1/21/68	Dick Butkus, LB (3) Gale Sayers,† RB (3) Richie Petitbon, DB (4)
1/10/53	Dick Barwegan, G (3) George Connor, T/LB (3) Gene Schroeder, E (1) Ed Sprinkle, DE (3)	1/17/60	Doug Atkins, DE (3) Erich Barnes, DB (1) Rick Casares, RB (5) Bill George, LB (6)	1/19/69	Dick Butkus, LB (4) Gale Sayers,* RB (4) Roosevelt Taylor, DB (2)
	Fred Williams, DT (1)		Stan Jones, G (5) Fred Williams, DT (4)	1/18/70	Dick Butkus, LB (5) Gale Sayers,† RB (5)



## CHICAGO BEARS PRO BOWLERS

ı						
	1/24/71	Dick Butkus, LB (6)	2/1/87	Jim Covert, T (2)	2/6/00	Glyn Milburn, KR (1, 2)
		Dick Gordon,* WR (1)		Dave Duerson, S (2)		
		Bobby Joe Green, P (1)		Wilber Marshall, LB (1)	2/4/01	Brian Urlacher, LB (1)
		Cecil Turner, KR (1)		Steve McMichael, DT (1)		
				Jay Hilgenberg, C (2)	2/9/02	Olin Kreutz, C (1)
	1/23/72	Dick Butkus, LB (7)		Walter Payton, RB (9)		Brian Urlacher, LB (2)
		Dick Gordon, WR (2)		Mike Singletary, LB (4)		Ted Washington, DT (1, 4)
						Larry Whigham, S (1, 2)
	1/21/73	Dick Butkus, LB (8)	2/7/88	Dave Duerson, S (3)		James Williams, OT (1)
		Ron Smith, KR (1)		Jay Hilgenberg, C (3)		
				Wilber Marshall, LB (2)	2/2/03	Marty Booker, WR (1)
	1/20/74	Wally Chambers, DT (1)		Steve McMichael, DT (2)		Olin Kreutz, C (2)
				Mike Singletary, LB (5)		Brian Urlacher, LB (3)
	1/20/75	None				
			1/29/89	Neal Anderson, RB (1)	2/8/04	Jerry Azumah, KR (1)
	1/26/76	Wally Chambers, DT (2)		Mark Bortz, G (1)		Olin Kreutz,* C (3)
				Dave Duerson, S (4)		Brian Urlacher, LB (4)
	1/17/77	Wally Chambers, DT (3)		Jay Hilgenberg, C (4)		
		Walter Payton, RB (1)		Mike Singletary, LB (6)	2/13/05	Olin Kreutz,* C (4)
	1/23/78	Allan Ellis, CB (1)	2/4/90	Neal Anderson,* RB (2)	2/12/06	Lance Briggs, LB (1)
		Walter Payton,† RB (2)		Jay Hilgenberg, C (5)		Mike Brown,* S (1)
				Mike Singletary, LB (7)		Tommie Harris, DT (1)
	1/29/79	Walter Payton, RB (3)				Olin Kreutz,* C (5)
			2/3/91	Neal Anderson,* RB (3)		Brian Urlacher,* LB (5)
	1/27/80	Walter Payton, RB (4)		Mark Bortz,* G (2)		Nathan Vasher, CB (1)
				Mark Carrier, S (1)		
	2/1/81	Gary Fencik, S (1)		Richard Dent, DE (3)	2/10/07	Brendon Ayanbadejo, ST (1)
		Dan Hampton, DE (1)		Jay Hilgenberg, C (6)		Lance Briggs,* LB (2)
		Walter Payton, RB (5)		Mike Singletary, LB (8)		Robbie Gould, PK (1)
	1/31/82	Gary Fencik, S (2)				Tommie Harris,* DT (2)
	2/6/83	Dan Hampton, DT (2)	2/2/92	Neal Anderson,* RB (4)		Devin Hester, KR (1)
				Mark Carrier, S (2)		Olin Kreutz,* C (6)
	1/29/84	Walter Payton, RB (6)		Shaun Gayle, S (1)		Brian Urlacher,* LB (6)
		Mike Singletary, LB (1)		Jay Hilgenberg, C (7)		Ruben Brown, G (1, 9)
				Mike Singletary, LB (9)		
	1/27/85	Todd Bell, S (1)			2/10/08	Brendon Ayanbadejo, ST (2
		Richard Dent, DE (1)	2/7/93	Mike Singletary, LB (10)		Lance Briggs,* LB (3)
		Dan Hampton, DT (3)				Tommie Harris,* DT (3)
		Walter Payton, RB (7)	2/6/94	Mark Carrier, S (3)		Devin Hester, KR (2)
		Mike Singletary, LB (2)		Richard Dent, DE (4)		
				Donnell Woolford, CB (1)	2/8/09	Lance Briggs, LB (4)
	2/2/86	Jim Covert, T (1)				
		Richard Dent, DE (2)	2/5/95	None	1/31/10	Lance Briggs,* LB (5)
		Dave Duerson, S (1)				Johnny Knox, KR (1)
		Dan Hampton, DE (4)	2/4/96	None		
		Jay Hilgenberg, C (1)			1/30/11	Lance Briggs,* LB (6)
		Jim McMahon, QB (1)	2/2/97	None		Devin Hester, KR (3)
		Walter Payton, RB (8)				Julius Peppers, DE (1, 6)
		Mike Singletary, LB (3)	2/1/98	None		Brian Urlacher,* LB (7)
		Otis Wilson, LB (1)				
			2/7/99	None		
		1			•	

### **PRO BOWLERS**



2/5/12 Lance Briggs,\* LB (7)

Matt Forté, RB (1)

Corey Graham, ST (1)

Julius Peppers, DE (2, 7)

Charles Tillman, CB (1)

Brian Urlacher,\* LB (8)

1/27/13 Tim Jennings, CB (1)

Brandon Marshall,\* WR (1, 4)

Henry Melton, DT (1)

Julius Peppers, DE (3, 8)

Charles Tillman, CB (2)

1/26/14 Matt Forté, RB (2)

Alshon Jeffery, WR (1)

Tim Jennings, CB (2)

Kyle Long, G (1)

Brandon Marshall, WR (2, 5)

<sup>\*</sup> Did not play due to injury; † Denotes game's outstanding player; ( ) Number in parentheses indicates Pro Bowl appearances. If multiple numbers are listed, Bears total listed first followed by total appearances



2014 Chicago Bears Pro Bowlers (left to right): CB Tim Jennings, WR Brandon Marshall, RB Matt Forté, G Kyle Long, WR Alshon Jeffery, coach of Team Rice Jerry Rice.



### CHICAGO BEARS WALTER PAYTON MAN OF THE YEAR



The Walter Payton NFL Man of the Year Award is the only NFL award that recognizes a player for his community service activities as well as his excellence on the field. Renamed in 1999 for the legendary Chicago Bears Pro Football Hall of Fame running back, the Walter Payton NFL Man of the Year Award has been given annually since 1970.

Chicago Bears cornerback Charles Tillman was named the 2013 Walter Payton Man of the Year, marking the fifth Chicago Bears player to be honored with the award joining Payton (1977), Dave Duerson (1987), Mike Singletary (1990) and Jim Flanigan (2000).

Tillman joins an esteemed list of winners of the annual award, including 17 Pro Football Hall of Famers. Recent winners of the Walter Payton NFL Man of the Year Award include Jason Witten of the Dallas Cowboys (2012), Matt Birk, then of the Baltimore Ravens (2011), Madieu Williams, then of the Minnesota Vikings (2010). (A complete list of previous winners is below).

All 32 team nominees for the award receive a \$1,000 donation from NFL Foundation to the charity of their choice. The three Man of the Year finalists received an additional \$5,000 donation in their name. The selection panel is comprised of NFL Commissioner Roger Goodell, former NFL Commissioner Paul Tagliabue, Connie Payton, Pro Football Hall of Fame members Frank Gifford and Anthony Munoz, the previous year's winner and Sports Illustrated football writer Peter King.

The winner of the Walter Payton NFL Man of the Year Award receives the Gladiator statue, an original art creation by the noted sculptor, Daniel Schwartz, and, the player's favorite charity receives a \$20,000 donation in his name.

## MAN OF THE YEAR NOMINEES/WINNERS

Bears Nominees (since 2000)

1997: Barry Minter (LB)

1998: Jim Flanigan (DT)

1999: Jim Flanigan (DT)

2000: Jim Flanigan (DT)

2001: Marcus Robinson (WR)

2002: Philip Daniels (DE)

2003: Philip Daniels (DE)

2004: John Tait (T)

2005: Bobby Wade (WR)

2006: Roberto Garza (C)

2007: Charles Tillman (CB)

2008: Charles Tillman (CB)

2009: Israel Idonije (DE)

2010: Israel Idonije (DE)

2011: Charles Tillman (CB) 2012: Charles Tillman (CB)

2013: Charles Tillman (CB)

Bears Winners (since 1970)

YEAR PLAYER, POSITION

2013 Charles Tillman (CB)

2000\* Jim Flanigan (DT)

1990 Mike Singletary (LB)

1987 Dave Duerson (S)

Walter Payton (RB) 1977

\*The award was shared in 2000 with Derrick Brooks.

### PICCOLO AWARD



In memory of Brian Piccolo, each season since 1970 a Bears rookie has been honored with the Brian Piccolo Award. In 1992, the award was expanded to include a veteran as well. The Piccolo Award is a special honor voted on by Bears players only, who select a teammate they feel best exemplifies the courage, loyalty, teamwork, dedication and sense of humor of the late Brian Piccolo.

Brian Piccolo signed with the Bears as a free agent out of Wake Forest in 1965-the same year Hall of Famer Gale Sayers was drafted. The two became roommates, and Piccolo's support of Sayers through a devastating knee injury, as well as Sayers' devotion when Piccolo was stricken with cancer in 1969, became the stuff of legend. Piccolo was in his fourth season when a chest x-ray revealed a malignancy. Several months later on June 16, 1970, he died at age 26 from embryonal cell carcinoma.

Following his death, the Brian Piccolo Cancer Research Fund was established and proceeds were sent to the Sloan-Kettering Cancer Center in New York for research on embryonal cell carcinoma. At the time Piccolo died, the disease was 100% fatal, but today the cure rate is more than 95%.

With that victory, proceeds from the Brian Piccolo Cancer Research Fund now benefits breast cancer research at Rush Medical Center and provides support to the Clearbrook Center for the developmentally disabled in Arlington Heights.

Since turning its attention to the fight against breast cancer, the Brian Piccolo Cancer Research Fund, as well as all those who have generously joined in its efforts, has raised over \$8 million for research since 1991. The fund remains active and welcomes the interest of contributions of others who share its commitment to breast cancer research and to the memory of Brian Piccolo.



### **ALL-TIME PICCOLO AWARD WINNERS**

- 1970 Glen Holloway (G)
- 1971 -Jerry Moore (S)
- 1972 Jim Osborne (DT)
- 1973 Wally Chambers (DT)
- 1974 Fred Pagac (TE)
- 1975 Roland Harper (RB)
- 1976 Brian Baschnagel (WR)
- 1977 Ted Albrecht (T)
- 1978 John Skibinski (RB)
- 1979 Dan Hampton (DE)
- 1980 Bob Fisher (TE)
- 1981 Mike Singletary (LB)
- 1982 Jim McMahon (OB)
- 1983 Jim Covert (T)
- 1984 Shaun Gayle (DB)
- 1985 Kevin Butler (K)
- 1986 Neal Anderson (RB)
- 1987 Ron Morris (WR)
- 1988 James Thornton (TE), Mickey Pruitt (LB)
- 1989 Trace Armstrong (DE)
- 1990 Mark Carrier (S)
- 1991 Chris Zorich (DT)
- 1992 Mike Singletary (LB), Troy Auzenne (T)

- 1993 Tom Waddle (WR), Myron Baker (LB), Todd Perry (T)
- 1994 Shaun Gayle (S), Raymont Harris (RB)
- 1995 Erik Kramer (OB).
- Rashaan Salaam (RB) 1996 - Chris Zorich (DT),
- Bobby Engram (WR)
- 1997 Ryan Wetnight (TE), John Allred (TE), Van Hiles (S)
- 1998 Bobby Engram (WR), Tony Parrish (S)
- 1999 Marcus Robinson (WR), Jerry Azumah (DB)
- 2000 Clyde Simmons (DE), Brian Urlacher (LB)
- 2001 James Williams (T), Anthony Thomas (RB)
- 2002 Phillip Daniels (DE), Alex Brown (DE)
- 2003 Olin Kreutz (C), Charles Tillman (CB)

- 2004 Olin Kreutz (C). Tommie Harris (DT)
- 2005 John Tait (T), Chris Harris (S)
- 2006 Olin Kreutz (C), Devin Hester (PR/KR)
- 2007 Brian Urlacher (LB), Greg Olsen (TE)
- 2008 Charles Tillman (CB), Matt Forte (RB)
- 2009 Olin Kreutz (C),
- Johnny Knox (WR/KR) 2010 - Anthony Adams (DT), J'Marcus Webb (T)
- 2011 Nick Roach (LB), Stephen Paea (DT)
- 2012 Charles Tillman (CB), Julius Peppers (DE),
- 2013 Josh McCown (QB), Jordan Mills (T)

Shea McClellin (DE)

### CHICAGO BEARS ED BLOCK COURAGE AWARD



The Ed Block Courage Award Foundation is dedicated to improving the lives of abused, neglected and at-risk children and ending the cycle of abuse. The purpose is to raise Awareness and Prevention of child abuse. That objective is coupled with the Foundation's commitment to celebrating players of inspiration in the NFL.

The award recipient symbolizes professionalism, great strength and dedication. He is also a community role model. With this honor he enters into association which contrasts his fierce profession by becoming a major component of the Courage House national support network. He becomes a crusader for victims of abuse, violence and neglect.

Each year, the Ed Block Courage Awards honors those National Football League players who exemplify commitments to the principles of sportsmanship and courage. This award is unique in that the recipients are selected solely by a vote of their teammates. Every fall, each of the thirty two teams conduct a vote which results in each team selecting their Ed Block Courage Award recipient for the year.

The Ed Block Courage Award began in Baltimore in honor of Eddie Block, former head athletic trainer of the Baltimore Colts.

Eddie Block and his wife dedicated their lives to helping children in distress as foster parents and advisers. There are 16 Courage Houses presently connected with NFL teams, locally the Maryville Academy in Des Plaines.

Ed McCaskey was the 1992 Honorary National Champion of the 14th Annual Ed Block Courage Awards. Each offseason Maryville Academy hosts a luncheon to promote awareness for the award and its causes. The proceeds go to the Ed McCaskey scholarship winners at Maryville which has been the Chicago Courage House since 1992.

Since its inception, the Foundation, through its charter with the Courage House National Support Network for Kids, and an affiliation with the National Football League and Professional Football Athletics Trainers Society, has helped to provide hope to countless children and raised millions of dollars.





Bears long snapper Patrick Mannelly was the Chicago Bears 2013 recipient of the Ed Block Courage Award.

## CHICAGO BEARS ED BLOCK COURAGE AWARD HONOREES

1984	Danny Rains (LB)
1985	Mark Bortz (G)
1986	Mike Tomczak (QB)
1987	Ron Morris (WR)
1988	Glen Kozlowski (WR)
1989	Ron Rivera (LB)
1990	Lemuel Stinson (CB)
1991	John Wojciechowski (T)
1992	Shaun Gayle (S)
1993	Keith Van Horne (T)
1994	Kevin Butler (K)
1995	Vinson Smith (LB)
1996	John Mangum (S)

1997	James Williams (T)
1998	John Thierry (DE)
1999	Ryan Wetnight (TE)
2000	Clyde Simmons (DE)
2001	Jim Miller (QB)
2002	Ted Washington (DT)
2003	Dustin Lyman (TE)
2004	Marc Colombo (T)
2005	Ruben Brown (G)
2006	Rex Grossman (QB)
2007	Tommie Harris (DT)
2008	Charles Tillman (CB)
2009	Israel Idonije (DE)

2010	Anthony Adams (D
2011	Brian Urlacher (LB)
2012	Nick Roach (LB)
2013	Patrick Mannelly (L



# CHICAGO BEARS SOLDIER FIELD



Bears President & CEO Ted Phillips led the franchise to one of the team's greatest off-field achievements with the construction of the Lakefront Improvement Plan which included the new football stadium within the confines of historic Soldier Field. The Bears are entering their 12th season in the new stadium, playing the inaugural campaign in 2003. The aggresive construction schedule lasted just 20 months-from the Bears last home game of the 2001 season (vs. PHI, Jan. 19, 2002) until re-opening against Green Bay on Sept. 29, 2003. The project earned many honors for design excellence and was named Midwest Construction magazine's overall Project of the Year in 2003.

- November, 2000-Bears President and CEO Ted Phillips and his team of experts answer questions and concerns of the Illinois General Assembly at the State Capitol. After three days of gathering support, the Illinois House and Senate passed Bill 1284 on Nov. 30, 2000, authorizing the Illinois Sports Facilities Authority to issue approximately \$406 million in bonds to help finance the \$630 million project.
  - The debt service on the bonds were paid from the surplus and projected growth of the existing two percent Chicago local hotel tax plus a local distributive tax and state hotel tax subsidy. The remaining \$200 million was contributed by the Chicago Bears, including a \$100 million loan from the National Football League.
- Nov. 15, 2000-The City of Chicago's Lakefront Improvement Plan was announced publicly by Mayor Richard M. Daley.
  - The project replaced parking lots with 17 acres of new parkland, built an underground parking structure to serve the Museum Campus and Soldier Field, created easier access to the Museum Campus and added other amenities giving Chicagoans and tourists the ability to enjoy the lakefront year-round.
- Jan. 5, 2001-Governor George Ryan signed House Bill 1284, designed to help fund a new stadium and enhance Chicago's lakefront.

The following is a number of facts concerning different elements of the Soldier Field project and the Lakefront Initiative:

### LAKEFRONT IMPROVEMENTS

The project created approximately 17 acres of additional waterfront parkland for public enjoyment. This green space was programmed for year-round public uses such as a sledding hill, winter garden, a terraced park, an area for outdoor museum exhibits and other features.

The year-round parking facility created 2,500 new underground parking spaces immediately adjacent to the Field Museum and Shedd Aquarium and 3,100 outdoor spaces between the stadium and McCormick Place to ensure Chicago's great tailgating tradition continues.

### SOLDIER FIELD IMPROVEMENTS

The stadium features increased sideline seating from 40% of seats to over 60%, an increased number of new and improved restrooms (over 1,000 restroom fixtures) plus more variety and access at over 350 concession points of sale, three-level United Club lounge, a Bears Ring of Honor throughout the mezzanine level, a Bears Den gallery depicting historical events from Soldier Field's past and a bas-relief of George Halas.

### SOLDIER FIELD




Above and beyond the Bears games, the new Soldier Field is capable of hosting an increasing number of athletic events, prime concerts, and large civic, cultural and educational gatherings. The unique design allows for easy stage setup and takedown, along with a field that can accommodate international soccer events.

### FUNDING THE LAKEFRONT IMPROVEMENT PLAN

The Bears made a \$224 million contribution to this project, pay annual rent of \$5.7 million and accepted the cost overrun risks on the project. The entire cost of the Lakefront Project (\$630 million) was raised without asking for taxpayers' money. The plan was supported through a local City of Chicago hotel tax. There was no extension or increase of any taxes and the hotel tax was principally paid by visitors and tourists.

### PRESERVING HISTORY

The historic colonnades and historic South Wall remained untouched as the new stadium was built within the existing exterior of Soldier Field. The Memorial Water Wall honors all soldiers who have served in the United States Armed Forces. The Wall serves as an educational piece for families and visitors of the museum campus. A Doughboy statue was erected at the entrance of Gate O and the south concourse features a Medal of Honor tribute.



## CHICAGO BEARS SOLDIER FIELD





Following 31 seasons of football along the shores of Lake Michigan (pictured, left), the Bears took a brief one-year hiatus from Soldier Field in 2002, playing home games at Memorial Stadium in Champaign so construction of the new Soldier Field (right) could be completed. The first game in the new stadium was Sept. 29, 2003 against division rival Green Bay. The Bears first season at the old venue was in 1971 after spending 50 seasons at Wrigley Field. Soldier Field was opened in 1924 as a 45,000-seat Municipal Grant Park Stadium. The first football game played on its field was November 22, 1924, as a capacity crowd watched Notre Dame edge Northwestern, 13-6.

It hosted the first boxing event which drew a gate of over \$2.5 million (Dempsey-Tunney, 1927), the first ski meet held in a stadium, and the all-time largest football crowd (123,000). The largest crowd for any event in Soldier Field was 260,000 on Sept. 8, 1954, for the Catholic Church's Marian Year Tribute.

The 100,000-seat stadium was dedicated November 27, 1926, with Army battling Navy to a 21-21 tie. The all-time collegiate attendance record of 123,000-plus was established Nov. 26, 1927 as Notre Dame beat Southern Cal 7-6. In the first professional game at the then-mammoth stadium, the Bears defeated the Chicago Cardinals 10-0 on November 11, 1926.

Plans for the stadium started in 1919 as a memorial to the soldiers of WWI. Soldier Field stood on 10,000 pile foundations driving an average depth of 62.5 feet through fill that replaced the lake waters. The new stadium continues to be owned, maintained and operated by the Chicago Park District.

Other stadium notes since the Bears moved to Soldier Field-

- 1971 September 19, Chicago defeats the Pittsburgh Steelers 17-15 before capacity crowd of 55,701 in the Bears' first game since moving from Wrigley.
- 1979 The stadium undergoes major reconstruction and renovation prior to the season including new lighting, playing surface, and locker rooms; rebuilding of seating area (new chairbacks, armrests, seats); and improvement of sightlines.
- 1982 Additional rebuilding of seating areas was completed as well as new concourses with more restrooms and concession areas. A new press box, 60 deluxe skyboxes, and a new scoreboard were also built. Capacity is increased to 66.030.
- 1988 Surface was changed from artificial turf to natural grass, and 56 skyboxes were added along south rim (increasing the total to 116). Capacity is increased to 66,946.
- 1992 Four seats are added increasing the capacity to 66,950.
- 1994 The Park District spends millions to refurbish the stadium for the World Cup soccer tournament. Capacity is reduced by six to 66,944.
- 2000 Mayor Daley announces Lakefront Redevelopment Project (11/15).
- 2001 Project receives state and city approval.
- 2002 Demolition begins on stadium immediately following playoff game (1/19).
- 2003 Bears return to Soldier Field with Monday night re-opening on September 29 against Green Bay. Capacity is set at 61,500, over 5,000 fewer seats than the old stadium and the second smallest venue in the NFL.



Located on the west side of the stadium on the street-level main concourse, the bas-relief sculpture marks the gateway for a stadium visitor's trip through the history of the Chicago Bears.

Pure and simple, he loved this game that was as uncluttered and uncompromising as he was. Its requirements were courage, endurance, selfdiscipline and a competitive spirit. These were his prerequisites, too.

His teams played the game the same way he didtough, aggressive and smart.

Often graced by a running back of exceptional ability, the Bears were always marked by a punishing defense that never stopped coming at you.

George Halas was a founder of the NFL and a pioneer of the Chicago Bears. His devotion to both over the decades helped them grow to prominence.

We will always remember his energy, his joy in competing, and his passion for his beloved Bears and Bear fans.

### bas-relief inscription

The bas-relief is a time-line describing George Halas' contribution to the world of football and the history of the Chicago Bears.

Hall of Famers date back from the 1920's when George Halas founded the Chicago Bears, and represent different decades of team history.

The tremendous energy and influence of the two large George Halas reliefs tells the story and balances all of the action. George S. Halas is without doubt the overriding presence in the sculpture.

The laser-etched imagery shows the team in the 1920's - also Halas and his team celebrating a 1940's win against the Washington Redskins, fan images from Wrigley Field, a photo of Halas with George Jr. and Paddy Driscoll, and a fan grouping from the 1980's. Integrated in the composition is the famous "T" formation that George Halas invented.





## TRIBUTE TO GEORGE S. HALAS AND THE LEGACY OF THE CHICAGO BEARS

- Specs: 26 1/2 feet high x 15 3/8 feet wide
- Approx. 11,500 pounds
- White bronze on black absolute granite with laser-etched imagery
- George Halas = 8 feet high

- Bust of George Halas = 6 feet high
- Eight Hall of Fame players range 3 6 feet high
- Players are: Mike Singletary, Walter Payton, Dick Butkus, Gale Sayers, Bill George, Sid Luckman, Bronko Nagurski and Red Grange

# CHICAGO BEARS SOLDIER FIELD



## THE BEARS DEN

Located on the lower concourse of the west grandstands, the Bears Den offers a dramatic, visual walk through Chicago Bears history.

### THE DOUGHBOY STATUE

Just inside Gate O in the Grand Concourse stands the restored Doughboy Statue. Originally installed in Chicago's Garfield Park in the early 1930s, four decades later it was damaged, debased, but not forgotten. Chicago sculpture conservator Andrzej Dajnowski meticulously recast the missing parts and refurbished the entire statue and base to its original condition and it joins the other memorials to the American fighting men and women at Soldier Field.



Chicago Bears Hall of Fame greats are honored on the mezzanine level Ring of Honor. The 27 Chicago Bears enshrined in the Pro Football Hall of Fame in Canton, Ohio, are the most of any team in the NFL.



### THE MEMORIAL WATER WALL

The Memorial Water Wall, a 280-foot long wall of polished green granite with eight medallions honoring the different branches of the armed services, flanks the walkway that leads into the north entrance of the stadium. A veil of water continuously flows over the sculptured memorial.





### What time do the parking facilities and stadium gates open?

Parking facilities surrounding the stadium open four hours prior to kickoff. Gates open two hours before kickoff.

### Where is Will Call located?

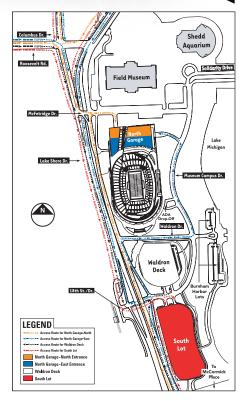
Outside Gate 10 at the southeast corner of the stadium.

### WALKING DIRECTIONS FROM PRESS BOX TO LOCKER ROOM

Take elevator to concourse level. Take left out of elevator and through Field Access door. Take a right at the bottom of steps and follow corridor to west side of the stadium. From field, exit stadium at North west entrance. Turn left into interior corridor. Postgame interview room is fourth room on left. Locker room is first door on the left. Visiting locker room is at the northeast corner of the stadium.

### WALKING DIRECTIONS FROM PRESS BOX TO STADIUM EXIT

Take elevator to concourse level. Exit through Press Entrance at Gate 14.





## CHICAGO BEARS HALAS HALL



New west addition to Halas Hall along with a new entry canopy leading to the main lobby.

The Chicago Bears moved into Halas Hall at Conway Park on March 3, 1997. The 38-acre complex is located in Lake Forest off of Route 60 just east of the Tri-State Tollway, approximately four miles from the former Halas Hall. The building is dedicated to Bears' founder, president and coach George Halas. The original Halas Hall, on the Lake Forest College campus, was dedicated by coach Halas in the name of his son, Mugs, in 1979.

The complex underwent a construction project following the 2012 season to expand and upgrade the Bears headquarters to enhance the football and business operations while providing new opportunities and experiences for fans visiting the team facility,

The upgrade increased the 100,000-square facility with an additional 43,500-square feet of working space to accompany 2 1/2 outdoor practice fields, surrounded by a jogging path. One of the two 100-yard outdoor fields is equipped with 14 miles of underground heating tubes, enabling the grass to remain soft and growing into early winter, as well as five miles of drain tubing that can capture and disperse nine inches of rainfall per hour and 2.5 miles of cooling pipes for the grass roots.

The construction of 2013 expanded the weight room from 7.000 to 8.500-square feet and features new lighting. The locker room was upgraded with additional and reconfigured lockers and new carpeting. Exisiting and newly-created meeting rooms feature enhanced technology.

## **ED McCaskey memorial garden and the WALTER PAYTON CENTER**

The team's indoor practice facility, the Walter Payton Center, was renovated during the summer of 2005 while construction of the Ed McCaskey Memorial Garden was completed in June, 2005.

The Walter Payton Center is a rigid structure, opposed to the inflated "bubble" the team used from 1990-96, and includes a full 100-yard field. The structure is 85 feet high, 200 feet wide and 400 feet long. The renovation included removal of the existing fabric roof and cladding on the outside of the building, replacement of the end walls and installation of a new, state-of-the-art synthetic turf and two-lane running track. A new heating and de-humidification system was also installed.

Located south of Halas Hall, the Ed McCaskey Memorial Garden is a beautifully landscaped, clover-leaf-shaped garden bordered by a 30" stone seat wall and piers. A winding gravel road from Halas Hall leads to the opening of the garden where a variety of trees, shrubs and perennials have been planted.





Walter Payton Center (interior)

Ed McCaskey Memorial Garden



The south addition to Halas Hall includes a state-of-the-art broadcast studio and joining conference center allowing the team to bring in studio audiences for live programming.

A state-of-the-art event center includes a 4,000-square foot broadcast studio and conference center that can host as many as 200 people for both events and original programming. The two-level entryway to the event center features interactive digital displays, video monitors and memorabilia, including some never-before featured pieces of Bears history such as the 1963 NFL championship trophy. A new press conference room and a relocated media courtyard was also added along with increased work space for media members.

The previous Halas Hall on the campus of Lake Forest College had 32,000 square feet of space, while the new building has over 143,500. In fact, the entire former Halas Hall would fit into the basement of the new building. Furthermore, the old locker room was 1,400 square feet, while the new one is about 3,000, features new lighting and has 75 lockers and four natural light wells. The weight room is now almost five times the size of the 1,800-square foot workout area at the old building. The glass wall on the east side of the weight room is 28 feet high, perfect for viewing the white-tailed deer on their evening romps across the complex grounds. A two-lane lap pool is behind the weight room and its sixtyfoot lanes have built-in resistance currents. The training room is over five times the size of its predecessor and boasts a doctor's office, x-ray facility, medical records storeroom, casting room, whirlpool, cold-dip plunge, steam room and sauna. The football needs are met with eight classrooms, two large meeting rooms/classrooms and a 150-seat auditorium capable of hosting seminars and press conferences.

The Bears also added a practice viewing suite on the second level of Halas Hall. The 40-person suite overlooks the team's practice fields and features many of the amenities of game suites at Soldier Field. A new kitchen and dining facility, including an outdoor patio was also added. The dining room has the ability to hold up to 100 people. Additional conference room and staff offices were also added throughout Halas Hall.

The Bears headquarters also has a new entry into the main lobby and 105 additional parking spaces. The architectural style is consistent with that of the original building. A main focal point is the entry point to the main lobby, featuring the classic Bears "C" on an impressive portico.

## **HISTORY OF CHICAGO BEARS HEADQUARTERS**

4356 West Washington Boulevard	Chicago	1923-1926
111 West Washington Boulevard, Room 401	Chicago	1926-1930
111 West Washington Boulevard, Room 423	Chicago	1930-1934
37 South Wabash Avenue	Chicago	1934-1947
233 West Madison Street	Chicago	April 28, 1947-1961
173 West Madison Street	Chicago	Feb. 1, 1961-1976
55 East Jackson Boulevard	Chicago	Feb. 1, 1976-1985^
250 North Washington Road	Lake Forest	1979-1997^
1920 Football Drive*	Lake Forest	March 3, 1997-Present

\*Originally 1000 Football Drive until changed in 2011 to 1920 Football Drive to reflect the franchises' founding year (1920). ^There were a few years of overlap between the two buildings, with staff in both locations.





### STALEY

- Staley performs at over 300 events throughout the Chicagoland area each year. These include both paid appearances and community outreach-based events.
- Staley's appearance range is generally an 80-mile radius of Chicago, but exceptions can be made on an individual basis.
- · Staley has performed both private and public appearances throughout the United States and abroad, including Super Bowls, Pro Bowls, London and Hong Kong's Chinese New Year Parade.

### GENERAL APPEARANCES:

- BIRTHDAY PARTIES
- . STALEY'S DANCE EXPRESS
- CHARITY EVENTS
- . MASCOT TRAINING and CLINICS
- SPECIAL EVENTS (Parades, Corporate Functions, Weddings, etc.)

### SCHOOL SHOWS:

### BEAR DOWN ON BULLIES

The all-new "Bear Down on Bullies" assembly discusses 5 types of bullies (big-

mouth bully, hands-on bully, butt-out bully, cyber-bully, all-around bully), and proper ways for your students to deal with bullying. Staley shares his own experiences with his very own bully, Fluffy. A strong emphasis is placed on a team concept approach to school, and how your students can help foster a positive learning environment. Additionally, each school will receive a player-autographed "Bear Down on Bullies" banner to display.

### FIRST AND GOAL SHOW: HOW TO SCORE A TOUCHDOWN FOR A HEALTHY LIFE

Performed in front of over 30,000 students a year, The Chicago Bears are proud to present the most informative, hands-on, educational school assembly in the NFL! First and Goal was created by Staley to educate today's youth about the benefits of living a healthy life. Staley and his MC will jumpstart your child's desire to begin living a smarter and healthier life by combining education, comedy and super-cool prizes into this high-energy show!

### TACKLE READING:

"Tackle Reading" was created by Staley to promote his love and enthusiasm towards reading and learning. Now in its seventh year, Staley is inviting all elementary-age students to participate in this fun-filled incentive-based program. Staley is challenging all students to take his "Tackle Reading Challenge" for a chance to win an ultimate Bears experience at Halas Hall.

### ALL SCHOOL PEP RALLIES

Motivating students to excel in their studies can sometimes prove challenging. Staley has developed an assortment of assemblies designed to encourage students to give it their best. Staley will also work with school administrators to develop an interactive, high-energy, 45-minute show customized toward your school's specific needs. Assembly topics include: Staley's Back To School "Kick Off", "How to Handle That ISAT", and general field day/school picnic appearances.

### **EVENTS**

### Run with Stalev

A one-mile children's race, held annually at Bears Training Camp in Bourbonnais, IL, on the campus of Olivet Nazarene University. Race participants receive a t-shirt and medal of participation. They are also treated to lunch and a First and Goal Show upon completion of the race. A 100-yard dash is provided for younger race participants.

### STALEY da BEAR

DRAFTED: 1st Round, Chicago Bears, 8/6/03

ABOUT STALEY: Staley is responsible for entertaining Bears fans young and old. Staley loves to "bust-a-move" and shake what his mama gave him. He is highly skilled with a fishing pole, enjoys playing the drums, and exercising regularly. Staley is best friends with Pooh, Smokey, and Yogi. His former girlfriends include Britney Sbears, Christina Aguibeara and Bearoncé.

### TRAINING CAMP



The Bears summer training camp home is Olivet Nazarene University in Bourbonnais, Ill., located approximately 60 miles south of Chicago. The Bears have held training camp at ONU each year since 2002, following 18 years at the University of Wisconsin-Platteville. ONU's campus provides the Bears with five practice fields (including Ward Field, the school's football stadium), air-conditioned locker rooms and dining facility, a weight room, meeting rooms, dorms for players, staff and media.

DATES: Practices begin Friday, July 25. The Bears will be in Bourbonnais through Wednesday, August 13, with the exception for preseason travel, August 7, traveling to Chicago, for a preseason game against the Philadelphia Eagles.

**PRACTICES:** Practice times are subject to change, but tentatively begin at either 9 a.m. or 3:15 p.m. Each practice is approximately three hours long on the Olivet Nazarene campus and are open to the public free of charge.

MEDIA: Credentials are required to cover practices and press conferences. They can be obtained in the Tigers Den located in the Leslie Parrott Convocation Athletic Center. The media work room, equipped with phones, is also located in the Tigers Den.

### TRAINING CAMP HISTORY:

2002-	Olivet Nazarene University, Bourbonnais, IL	1934	Lane Tech High School, Chicago, IL
1984-2001	University of Wisconsin-Platteville, WI	1933	University of Notre Dame, South Bend, IN
1975-83	Lake Forest College, Lake Forest, IL	1932	Logan Square Ballpark, Chicago, IL
1944-74	St. Joseph's College, Rensselaer, IN	1931	Loyola (IL) University, Chicago, IL
1935-43	St. John's Military Academy, Delafield, WI	1930	Mills Stadium, Chicago, IL

### DIRECTIONS TO BOURBONNAIS FROM CHICAGO: (approximately 60 miles)

• Take I-90/94 South to I-57. Take I-57 South to Bradley/Bourbonnais Exit 315. Follow the exit ramp as it curves to the right onto Rt. 50 South. Turn right onto Armour Road. At the second traffic light, turn left onto Convent St., which is also Rt. 45/52. There is also a Speedway gas station on corner. Follow the curves past the side entrance to campus on the left and continue to the main entrance that is lined with 10 flags.

### DIRECTIONS FROM LAKE FOREST:

• Take the Tri-State Tollway South/East (I-294) to 159th Street. Proceed two miles to I-57 South. Take I-57 South for 30 miles to Bradley/Bourbonnais Exit 315. Proceed as directed above.

### **ABOUT OLIVET NAZARENE:**

Founded in 1907, Olivet Nazarene University is a private, Christian, liberal arts university -- a service of the Church of the Nazarene, theologically grounded in the Wesleyan tradition. Of the 20,000 Olivet alumni across the country and around the world, approximately 6,000 live in Northeast Illinois and Northwest Indiana. About 3,300 students (1,900 undergraduates) from 40 states and 15 countries attend the University. ONU fields 18 intercollegiate athletic teams for men and women. The Tigers are members of the National Association of Intercollegiate Athletics (NAIA, Division I), National Christian College Athletic Association (NCCAA, Division I) and Chicagoland Collegiate Athletic Conference (CCAC).

### CHICAGO BEARS MEDIA INFORMATION

CREDENTIALS: Media representatives who have not been issued season press credentials should request single game credentials by no later than Monday the week of the game by emailing Jim Christman, Media Relations Manager, at jim. christman@bears.nfl.net. Credentials will be left at the PRESS WILL CALL window located on the southeast side of Soldier Field, located outside of Gate 10. PRESS WILL CALL opens three hours before kickoff. Press entry into Soldier Field is on the south east side of the stadium, Gate 14. The press elevator is located across the concourse. Guests are NOT permitted in the press box and credentials are limited to working press only.

- PRESS BOX/PRESS GATE: The 200-seat press box is located on Suite Level A in the southeast corner of the stadium. Entrance to the Press Box is at Gate 14 and is only accessible to persons holding a working press credential.
- PHOTOGRAPHERS: Sideline credentials for field photographers are issued by the Bears media relations department. Freelance photographers who are not on specific assignment by a recognized sports or news publication will not be credentialed due to space limitations. Sideline credentials must be reserved by Monday before the game and can be picked up at PRESS WILL CALL.
- PARKING: Media parking is limited at Soldier Field. Please provide shipping information, a FedEx number and, if available, parking will be sent for no later than a Friday arrival.
- SATELLITE TRUCK PARKING: Television stations seeking parking for satellite trucks on the day of Bears games should contact Bill Shaw, Director of Operations Soldier Field at bshaw@soldierfield.net.
- TELEPHONES: The Bears provide a limited number of co-op credit card phones for copy transmission. To order phone lines in the Soldier Field Press Box fax: SMG at 312/235-7030.
- TO SOLDIER FIELD FROM O'HARE AIRPORT: Take Kennedy Expressway (I-90) to Congress Street. Exit east (left) to Columbus Drive. Go south (right) on Columbus until it feeds into Lake Shore Drive South. Soldier Field will be on the left. Entrance to parking is at south end of field (Waldron Drive).

### **BEARS MEDIA RELATIONS TELEPHONE NUMBERS:**

Office: (847) 295-6600	Office Extension
Jim Christman, Media Relations Manager	(847) 739-5221
Mike Corbo, Media Relations Coordinator	(847) 739-5224
Jared Ellerson, Media Relations Assistant	(847) 739-5427
Sharon Lehner, Corporate Communications Assistant	(847) 739-5222

## **BEARS 2014 ROAD HEADQUARTERS**

Seattle (preseason)	Grand Hyatt Seattle	206-774-1234
Cleveland (preseason)	The Westin Cleveland Downtown	216-771-7700
San Francisco	San Jose Marriott	408-280-1300
New York Jets	Hilton Short Hills	973-379-0100
Carolina	The Renaissance Charlotte Suites	704-357-1414
Atlanta	The Westin Buckhead	404-365-0065
New England	Omni Providence Hotel	401-598-8000
Green Bay	Radisson Paper Valley	920-733-8000
Detroit	The Henry	313-441-2000
Minnesota	Radisson Blu Hotel Minneapolis	612-339-4900



Jeff Joniak (left) is in his 14th season as play-by-play voice of the Bears while Tom Thayer is an 18-year Bears radio veteran.

### WBBM 780-AM and 105.9-FM

For the 14th consecutive season Chicago Bears broadcasts will be heard on WBBM Newsradio 780 and 105.9 FM. Jeff Joniak enters his 14th season as the play-by-play voice of the Bears and 18th year as one of the hosts of the Bears pregame show which starts three hours prior to kickoff. Former Bear Tom Thayer, an 18-year Bears radio veteran, adds color commentary and insight. The postgame show from the locker room features exclusive analysis from head coach Marc Trestman and key players from the game. Bears fans can also find special insight and analysis of the Bears at www. CBSChicago.com/Bears and ChicagoBears.com.

The Bears radio staff earned 2007 and 2012 Peter Lisagor Awards and the Associated Press Award for "Best Sports Reporting" (for coverage of Super Bowl XLI), the Silver Dome Award for "Best Play-by-Play" in 2006 and a 2007 and 2012 regional RTNDA Edward R. Murrow Award for the Bears Radio pre-game feature "Joniak's Journal".

Additionally, Joniak hosts "The Bears Coaches Show" radio program

on WBBM with Bears head coach Marc Trestman each Monday night during the season. On game days, Joniak and Bears analyst Tom Thayer co-host Bears-produced television shows, "Bears Game Day Live" and "Bears Game Night Live" for which the duo earned Chicago Midwest Emmy awards in 2009 and 2012.

JEFF JONIAK: One of the more energetic and exciting voices of the National Football League, Jeff Joniak enters his 14th season behind the microphone as the play-by-play voice of the Chicago Bears. Joniak's passion for the game and for the Bears is linked to a 29-year association with Chicago sports fans. Joniak has hosted Chicago Bears game day broadcasts since 1997 and serves as WBBM Newsradio 780 and 105.9 FM's director of sports operations while maintaining his afternoon drive-time sports anchor shifts. Throughout the year, Joniak serves as master of ceremonies for many different events related to his work with the Bears including the National Football Foundation Scholarship Awards ceremony, the Ed Block Courage Award ceremony, Lurie Children's Hospital annual fundraising event and the annual Bears Care Gala. Before tackling Halas Hall, Joniak co-hosted the gameday broadcasts for the Chicago Bulls during their championship years from 1991 to 1996. For the gripping coverage of the death of Walter Payton, Joniak and his staff won a prestigious Peter Lisagor Award. He also won two Lisagor awards for his coverage of the NFL Draft. AP awards for his sportscasts and Bears pregame features.

TOM THAYER: Originally a Bears' fourth-round draft pick in 1983 after an All-America career at Notre Dame, Tom Thayer played for three seasons with the USFL's Chicago Blitz and Arizona Wranglers before joining the Bears. One of the team's strongest players, Thayer earned his starting role at right guard four games into the 1985 season and eventually compiled consecutive game and consecutive start streaks that led the Bears during the late 1980s. Thayer left the Bears in 1992 after a distinguished eight-year career at offensive guard. He retired in 1993 after one season with the Miami Dolphins. Before joining the Bears radio team in 1997, Thayer worked for two years as a Bears analyst on WFLD-TV's pro football programming. A former all-state lineman at Joliet Catholic High, Thayer resides in Chicago.

The Bears Radio Network consists of at least 25 stations across Illinois and the Midwest (as of May 19, 2014).

KB0B-FM	. Davenport, IA	104.9FM
KCPS-AM	. Burlington, IA	1150AM
KIYX-FM	. Dubuque, IA	106.1FM
WARU-AM/FM	. Peru, IN	1600/101.9
WASK-AM	. Lafayette, IN	1450AM
WAXI-FM	. Rockville, IN	104.9FM
WBAT-AM	. Marion, IN	1400AM
WBIG-AM	. Aurora, IL	1280AM
WCFF-FM	. Danville, IL	92.5FM
WDZ-AM	. Decatur, IL	1050AM
WFMB-AM	. Springfield, IL	1450AM
WFML-FM	. Vincennes, IN	96.7FM
WGCY-FM	. Gibson City, IL	106.3FM
WGLO-FM	. Peoria, IL	95.5FM

WIVR-FM	Watseka, IL	101.7FM
WJBC-AM	Bloomington, IL	1230AM
WJBC-FM	Pontiac, IL	93.7FM
WJPF-AM	Herrin, IL	1340AM
WCIL-AM	Carbondale, IL	1020AM
WLBK-AM/FM	DeKalb, IL	1360/98.9
WLQI-FM	Rensselaer, IN	97.7FM
WLSR-FM	Galesburg, IL	92.7FM
WMT-AM	Cedar Rapids, IA	600AM
WRHL-AM	Rochelle, IL	1060AM
WRSW-AM	Warsaw, IN	1480AM
WTRC-FM	South Bend, IN	95.3FM
WVLI-FM	Kankakee, IL	95.1FM
WXRX-FM	Rockford, IL	104.9FM



### CHICAGO BEARS NETWORK

Original programming at the Chicago Bears Network TV and Radio studio at Halas Hall

The Chicago Bears Network produces and distributes a broad range of television shows, radio shows, digital media and video-on-demand originating from the state-of-the art Chicago Bears Network studio at Halas Hall.



### PRESEASON TELEVISION

Brought to you by NorthShore University HealthSystem

The Chicago Bears Network will produce three preseason games in 2014 airing locally on FOX 32 Chicago and throughout the Midwest on the Chicago Bears network of stations.



**NorthShore** 

#### Preseason Television Network

WFLD-Chicago KPTM/KXVO-Omaha, NE WIFR-Rockford KCWI-Des Moines, Iowa WMBD-Peoria WTVW/WEHT-Terre Haute, IN WRSP/WCCU-Champaign/Springfield WTWO/WAWV-Evansville, IN

KLJB-Ouad Cities KFXA-Cedar Rapids/Waterloo/Dubuque, IA

WSRT-South Rend

### Preseason Schedule

August 8	vs. Philadelphia Eagles	7:00 pm	F0X 32	Chicago Bears Network
August 22	at Seattle Seahawks	9:00 pm	F0X 32	Chicago Bears Network
August 28	at Cleveland Browns	7:00 pm	F0X 32	Chicago Bears Network

### **DIGITAL MEDIA**

### The Bears Zone

Video-On-Demand on Comcast Cable Systems

### Chicago Bears Network on ChicagoBears.com

Bear Down of the Week Bears Confidential Sideline Soundtrack Inside The Bears Segments

Thayer's Playbook Highlights

Keys to the Game Bears All Access Radio Podcasts Press Conferences/Live Pressers The Bears Coaches Show Radio Podcasts

Game Preview Inside Rookie Minicamp Reare Russ Training Camp Central

Sounds of the Game Draft Central





### **WEEKLY RADIO SHOWS**

### The Bears Coaches Show

Brought to you by McDonald's

Mondays 6:30 pm

WBBM Newsradio 780AM and 105.9FM

#### **Bears All Access**

Brought to you by Sports Authority Thursdays 6:00 pm Year-round WSCR 670AM The Score

#### **Bears Noon Hour Updates**

Monday through Friday During the Season WSCR 670AM The Score

### The Bears Wrap Radio Segments

Saturday Nights During the Season WBBM Newsradio 780AM and 105.9FM and WSCR 670AM The Score

### **Monday Morning Bears Guests**

Brought to you by your local Ford stores

Monday mornings on WBBM Newsradio 780AM and 105.9FM, B96 WBBM-FM, US99 WUSN-FM, WSCR 670AM The Score, KHits WJMK-FM



### **WEEKLY TELEVISION SHOWS**

### **BEARS GAMEDAY LIVE**

Brought to you by Advocate Health Care Sundays 10:30 am During the Season FOX 32 Chicago

### **Sunday Morning FOX Lineup**

10:00 amFOX Kickoff Sunday 10:30 amBears Gameday Live 11:00 am FOX NFL Sunday

### **BEARS GAMENIGHT LIVE**

Brought to you by CDW Sundays 10:35 pm During the Season FOX 32 Chicago

#### **INSIDE THE BEARS**

Brought to you by Jimmy John's Saturdays 6pm My50 Sundays 10:35pm Off-season, 11:05 pm During the Season **FOX 32 CHICAGO** 

### **UNITED BEARS RECAP**

Live from the Chicago Bears Network Studios at Halas Hall Mondays 4:30 pm Comcast SportsNet Chicago

### **BEARS HUDDLE**

Live from the Chicago Bears Network Studios at Halas Hall Wednesdays 4:30 pm Comcast SportsNet Chicago

#### **BEARS BLITZ**

Live from the Chicago Bears Network Studios at Halas Hall Thursdays 4:30 pm Comcast SportsNet Chicago

### **BEARS PREGAME LIVE**

Brought to you by Meijer One Hour Before Kickoff Comcast SportsNet Chicago

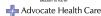
#### **BEARS HALFTIME LIVE**

**During Halftime** ChicagoBears.Com

### **BEARS POSTGAME LIVE**

Right After the Game Comcast SportsNet Chicago



























BEARS CARE®

### **About Bears Care**

Bears Care, the charitable beneficiary of the Chicago Bears, conducts and partners in a variety of fundraising events throughout the year as part of its commitment to improving the lives of those in our community. Bears Care impacts thousands of Chicago area individuals and families annually, with grants to qualifying agencies that serve those in need. With the generous participation of Chicago Bears' players and staff, area businesses and organizations, as well as individual donors, Bears Care is able to bring together human and financial resources to help tackle the needs of Chicago.

### **BEARS CARE IN THE COMMUNITY**



Bears Care Gala



Real Bears Fans Wear Pink



Fall Fundraiser-Bears Bowl



Community Fundraisers



Youth Athletics-Flag Football



**Education-National Football Foundation Awards** 



Health-Back to School Fair



Family Initiatives-Holiday Event

Bears Care's mission is to support targeted programs in the areas of education, youth athletics, and medical research and health awareness programs focused on breast and ovarian cancer. For additional information on Bears Care programs and upcoming events, or if you wish to make a donation, visit www.chicagobears.com/bearscare.

### CHICAGO BEARS IN THE COMMUNITY



CHASE 0

The Chicago Bears Football Club is dedicated to making a difference in our community. Our organization inspires positive change and enriches the lives of others through outreach programs, initiatives and partnerships. We are proud to give back to the community that has supported us since 1920.

The Chicago Bears implement and support numerous community programs, which focus primarily on the areas of education, PLAY 60, Bear Hugs, volunteerism, military, and youth football. These initiatives provide essential support to schools, youth organizations, charities and community groups throughout the Chicago area.

### **EDUCATION**

The Chicago Bears support thousands of students each year through our annual education programs. This support is provided through internal initiatives that the Bears develop and make available to schools and through strategic collaboration with community and business partners. The Bears organization and our players devote significant time and resources to developing and supporting these programs with the goal that they will have a positive and lasting effect on the individuals who participate in them.



### **VOLUNTEERISM**

The Chicago Bears understand the importance of finding the time to actively make a difference in the lives of people who are most in need. Hands-on volunteerism is one of the most fulfilling and rewarding ways to give back to the community, and the Bears implement a variety of programs that encourage our players, coaches, staff and fans to join together to help deserving individuals, children and families throughout Chicagoland. Our efforts are primarily focused on collection drives, community assistance and donation programs.



### PLAY 60

Maintaining good health has always been a top priority for the Chicago Bears in achieving success both on and off the football field. We are proud to join the NFL in spreading the PLAY 60 message by encouraging children to be active for 60 minutes per day in order to help reverse the trend of childhood obesity. The Bears implement the PLAY 60 message through a variety of in-school, after-school and youth-targeted programs.



### COMMUNITY RELATIONS CONTACT INFORMATION

Caroline Schrenker Jessica Noonan Matt Simeone Kate Rackow Director Coordinator Manager Manager (847) 739-5364 (847) 739-5308 (847) 739-5418 (847) 739-5343 Caroline.Schrenker@bears.nfl.net Jessica.Noonan@bears.nfl.net Matt.Simeone@bears.nfl.net Kate.Rackow@bears.nfl.net

For more information about Bears community programs, please visit us at www.ChicagoBears.com/community.

#### IN THE COMMUNITY

### YOUTH FOOTBALL

The Chicago Bears have always taken an active role in offering and supporting a variety of youth football programs and opportunities throughout Chicagoland. We also host several events that bring youth football coaches and leaders together to share ideas and promote safety and awareness that will help build a healthy and strong foundation for youth football players. Through our camps, tackle and flag leagues and skill development clinics, our goal remains the same - to teach and encourage children to safely play the great game of football.



### **BEARS CAMPS**

Chicago Bears Youth Football Camps are the official youth camps of the Chicago Bears. Children between the ages of 6-14 learn to run, throw, catch, defend, form block, form tackle and explode out of a stance with proper technique and improved speed. These week-long camps feature safe, non-contact football instruction and athletic development as well as instruction about good nutrition, proper hydration, and rest and recovery. For more information about our youth camps, please visit BearsCamps.com or call (312) 226-7776.



### **MILITARY**

The Chicago Bears are dedicated to supporting the men and women in the United States Military, and our ties date back to when our founder, George S. Halas, served in the U.S. Navy during both World War I and World War II. We are proud to continue this tradition through numerous programs and initiatives that provide support and show our sincere gratitude to those who serve our country and protect our freedom. We also honor the history and heritage of Soldier Field, which is a memorial to all the men and women who have served our country.



### **BEAR HUGS**

The Chicago Bears continue to offer support to those affected by illness or disability through wish-granting experiences and hospital visits. The Bears work with local and national organizations to create unique, memorable experiences at Halas Hall and Soldier Field in order to grant the wishes of children who dream of visiting the Chicago Bears and spending time with their favorite players. The Bears also visit a different Chicago area hospital each month to deliver teddy bears and lift the spirits of young patients and their families.





NFL PUBLIC RE	LATIONS DIRECTORY	
National Football League	280 Park Avenue, New York, NY 10017	(212) 450-2000
Pro Football Hall of Fame	2121 George Halas Dr. NW, Canton, OH 44708	(330) 456-8207
Elias Sports Bureau	500 Fifth Avenue, New York, NY 10036	(212) 869-1530
Team	PR Contact	Phone Number
Arizona Cardinals	Mark Dalton	(602) 379-0101
Atlanta Falcons	Reggie Roberts	(770) 965-3115
Baltimore Ravens	Kevin Byrne	(410) 701-4000
Buffalo Bills	Scott Berchtold	(716) 648-1800
Carolina Panthers	Charlie Dayton	(704) 358-7000
Chicago Bears	Jim Christman	(847) 295-9657
Cincinnati Bengals	Jack Brennan	(513) 621-3550
Cleveland Browns	Rob McBurnett/Dan Murphy	(216) 891-5000
Dallas Cowboys	Rich Dalrymple	(972) 556-9900
Denver Broncos	Patrick Smyth	(303) 649-9000
Detroit Lions	Matt Barnhart	(313) 216-4000
Green Bay Packers	Jason Wahlers	(920) 496-5700
Houston Texans	Kevin Cooper	(832) 667-2000
Indianapolis Colts	Avis Roper	(317) 297-2658
Jacksonville Jaguars	Dan Edwards	(904) 633-6000
Kansas City Chiefs	Ted Crews	(816) 920-9300
Miami Dolphins	Harvey Greene	(954) 452-7000
Minnesota Vikings	Bob Hagen	(952) 828-6500
New England Patriots	Stacey James	(508) 543-8200
New Orleans Saints	Greg Bensel	(504) 731-1799
New York Giants	Pat Hanlon	(201) 935-8111
New York Jets	Bruce Speight	(516) 560-8100
Oakland Raiders	Will Kiss	(510) 864-5000
Philadelphia Eagles	Derek Boyko	(215) 463-2500
Pittsburgh Steelers	Burt Lauten	(412) 432-7820
St. Louis Rams	Artis Twyman	(314) 982-7267
San Diego Chargers	Bill Johnston	(858) 874-4500
San Francisco 49ers	Bob Lange	(408) 562-4949
Seattle Seahawks	Dave Pearson	(425) 827-9777
Tampa Bay Buccaneers	Nelson Luis	(813) 870-2700
Tennessee Titans	Robbie Bohren	(615) 565-4000
Washington Redskins	Tony Wylie	(703) 726-7000

# NFL CALENDAR

Friday, July 25	Training camp practices begin - Bourbonnais, III.
Tuesday, Aug. 26	Roster cut to 75
Saturday, Aug. 30	Roster cut to 53
Sunday, Aug. 31	Clubs may establish a practice squad of eight player
Sunday, Sept. 7	Regular season opener vs. Buffalo Bills (Noon)
Tuesday, Oct. 28	Trading deadline
Sunday, Dec. 28	Regular season ends at Minnesota Vikings (Noon*)
Jan. 3-4, 2015	Wild Card Weekend
Jan. 10-11, 2015	Divisional Playoff games
Sun., Jan. 18, 2015	Conference Championships
Sun., Jan. 25, 2015	Pro Bowl - Glendale, AZ
Sun., Feb. 1, 2015	Super Bowl XLIX - Glendale, AZ

<sup>\*</sup>Game time subject to change

### PRESEASON SCHEDULE



### **BEARS PRESEASON SCHEDULE**

DATE	<u>OPPONENT</u>	TIME	<u>NETWORK</u>
August 8	Philadelphia Eagles	7:00pm	FOX
August 14	Jacksonville Jaguars	7:00pm	ESPN
August 22	at Seattle Seahawks	9:00pm	FOX
August 28	at Cleveland Browns	7:00pm	FOX

### **NFL PRESEASON SCHEDULE**

HALL	OF FAME	GAME (August 3)	N.Y. Giants vs. Buffalo (NBC)	7:00nm

## **WEEK 1** (August 7-10)

Thursday, August 7	
Indianapolis at NY Jets	6:00pm
San Francisco at Baltimore	6:30pm
New England at Washington	6:30pm
Cincinnati at Kansas City	7:00pm
Seattle at Denver	8:00pm
Dallas at San Diego	9:00pm
Friday, August 8	
Miami at Atlanta	6:00pm
Buffalo at Carolina	6:30pm
Tampa Bay at Jacksonville	6:30pm
Philadelphia at Chicago	7:00pm
Oakland at Minnesota	7:00pm
New Orleans at St. Louis	7:00pm
Saturday, August 9	
Cleveland at Detroit	6:30pm
Pittsburgh at NY Giants	6:30pm
Green Bay at Tennessee	7:00pm
Houston at Arizona	7:30pm

<b>WEEK 2</b> (August 14-18)	
Thursday, August 14	
Jacksonville at Chicago (ESPN)7:00p	m
Friday, August 15	
Philadelphia at New England6:30p	mc
Tennessee at New Orleans7:00p	m
Detroit at Oakland9:00p	m
San Diego at Seattle9:00p	mc
Saturday, August 16	
Green Bay at St. Louis3:00p	m
NY Jets at Cincinnati6:00p	m
Baltimore at Dallas6:00p	mc
NY Giants at Indianapolis6:00p	m
Buffalo at Pittsburgh6:30p	m
Miami at Tampa Bay6:30p	m
Atlanta at Houston7:00p	m
Arizona at Minnesota7:30p	mc
Sunday, August 17	
Kansas City at Carolina (FOX)7:00p	m
Denver at San Francisco3:00p	mc
Monday, August 18	
Cleveland at Washington (ESPN)7:00p	m

### **WEEK 3** (August 21-24)

(riagaot E. E.)	
Thursday, August 21	
Pittsburgh at Philadelphia	6:30pm
Friday, August 22	
Oakland at Green Bay (CBS)	7:00pm
Jacksonville at Detroit	6:30pm
Carolina at New England	6:30pm
NY Giants at NY Jets	6:30pm
Chicago at Seattle	9:00pm
Saturday, August 23	
New Orleans at Indianapolis (CBS)	7:00pm
Tampa Bay at Buffalo	3:30pm
Dallas at Miami	6:00pm
Tennessee at Atlanta	6:00pm
Washington at Baltimore	6:30pm
St. Louis at Cleveland	7:00pm
Minnesota at Kansas City	7:00pm
Houston at Denver	8:00pm
Sunday, August 24	
San Diego at San Francisco (FOX)	3:00pm
Cincinnati at Arizona (NBC)	7:00pm

### WEEK 4 (August 28)

Thursday, August 28	
Atlanta at Jacksonville	5:00pm
Detroit at Buffalo	6:00pm
Indianapolis at Cincinnati	6:00pm
Kansas City at Green Bay	6:00pm
St. Louis at Miami	6:00pm
NY Jets at Philadelphia	6:00pm
New England at NY Giants	6:30pm
Carolina at Pittsburgh	6:30pm
Washington at Tampa Bay	6:30pm
Chicago at Cleveland	7:00pm
Denver at Dallas	7:00pm
San Francisco at Houston	7:00pm
Baltimore at New Orleans	7:00pm
Minnesota at Tennessee	7:00pm
Seattle at Oakland	9:00pm
Arizona at San Diego	9:00pm

Nationally-televised games list first All times Central



### 2014 NFL SCHEDULE

Thursday, September 4	
Green Bay at Seattle	7:30p
Sunday, September 7	
New Orleans at Atlanta	
Cincinnati at Baltimore	
Buffalo at Chicago	
Washington at Houston	Noor
Tennessee at Kansas City	Noor
New England at Miami	Noor
Oakland at N.Y. Jets	Noor
Jacksonville at Philadelphia.	Noor
Cleveland at Pittsburgh	Noor
Minnesota at St. Louis	Noor
San Francisco at Dallas	3:25p
Carolina at Tampa Bay	3:25p
Indianapolis at Denver	7:30p
Monday, September 8	
N.Y. Giants at Detroit	6:10p
San Diego at Arizona	9:20p

WEEK 2	
Thursday, September 11	
Pittsburgh at Baltimore	7:25p
Sunday, September 15	
Miami at Buffalo	Noon
Detroit at Carolina	Noon
Atlanta at Cincinnati	Noon
New Orleans at Cleveland	Noon
New England at Minnesota	Noon
Arizona at N.Y. Giants	Noon
Dallas at Tennessee	Noon
Jacksonville at Washington	Noon
Seattle at San Diego	3:05p
St. Louis at Tampa Bay	3:05p
Kansas City at Denver	3:25p
N.Y. Jets at Green Bay	3:25p
Houston at Oakland	3:25p
Chicago at San Francisco	7:30p
Monday, September 15	
Philadelphia at Indianapolis	7:30p

WEEK 3	
Thursday, September 18	
Tampa Bay at Atlanta	7:25p
Sunday, September 21	
San Diego at Buffalo	Noon
Tennessee at Cincinnati	Noon
Baltimore at Cleveland	Noon
Green Bay at Detroit	Noon
Indianapolis at Jacksonville	Noon
Oakland at New England	Noon
Minnesota at New Orleans	Noon
Houston at N.Y. Giants	Noon
Washington at Philadelphia	Noon
Dallas at St. Louis	Noon
San Francisco at Arizona	3:05p
Kansas City at Miami	3:25p
Denver at Seattle	3:25p
Pittsburgh at Carolina	7:30p
Monday, September 22	
Chicago at N.Y. Jets	7:30p

#### Byes: ARZ, CIN, CLE, DEN, SEA, STL Thursday, September 25 N.Y. Giants at Washington.....7:25p Sunday, September 28 Carolina at Baltimore.....Noon Green Bay at Chicago.....Noon Buffalo at Houston.....Noon Tennessee at Indianapolis .....Noon Detroit at N.Y. Jets.....Noon Miami at Oakland (London) .....Noon Tampa Bay at Pittsburgh .....Noon Jacksonville at San Diego...... 3:05p Atlanta at Minnesota.....3:25p Philadelphia at San Francisco......3:25p

New Orleans at Dallas.....7:30p

New England at Kansas City.....7:30p

Monday, September 29

WEEK 5	
Byes: MIA, OAK	
Thursday, October 2	
Minnesota at Green Bay	7:25p
Sunday, October 5	
Chicago at Carolina	Noon
Houston at Dallas	Noon
Buffalo at Detroit	Noon
Baltimore at Indianapolis	Noon
Pittsburgh at Jacksonville	Noon
Tampa Bay at New Orleans	Noon
Atlanta at N.Y. Giants	Noon
St. Louis at Philadelphia	Noon
Cleveland at Tennessee	Noon
Arizona at Denver	3:05p
N.Y. Jets at San Diego	3:25p
Kansas City at San Francisco3	3:25p
Cincinnati at New England *	7:30p
Monday, October 6	
Seattle at Washington	7:30p

WEEK 6	
Byes: KC, NO	
Thursday, October 9	
Indianapolis at Houston	7:25p
Sunday, October 12	
Chicago at Atlanta	Noon
New England at Buffalo	Noon
Carolina at Cincinnati	Noon
Pittsburgh at Cleveland	Noon
Green Bay at Miami	Noon
Detroit at Minnesota	Noon
Denver at N.Y. Jets	Noon
Baltimore at Tampa Bay	Noon
Jacksonville at Tennessee	Noon
San Diego at Oakland	3:05p
Washington at Arizona	3:25p
Dallas at Seattle	3:25p
N.Y. Giants at Philadelphia *	7:30p
Monday, October 13	
San Francisco at Philadelphia	7:30p

WEEK 7	
Byes: PHI, TB	
Thursday, October 16	
N.Y. Jets at New England	7:25p
Sunday, October 19	
Atlanta at Baltimore	Noon
Minnesota at Buffalo	Noon
Miami at Chicago	Noon
New Orleans at Detroit	Noon
Carolina at Green Bay	Noon
Cincinnati at Indianapolis	Noon
Cleveland at Jacksonville	Noon
Seattle at St. Louis	Noon
Tennessee at Washington	Noon
Kansas City at San Diego	3:05p
N.Y. Giants at Dallas	3:25p
Arizona at Oakland	3:25p
San Francisco at Denver *	7:30p
Monday, October 20	

Houston at Pittsburgh......7:30p

WEEK 8	
Byes: NYG, SF	
Thursday, October 23	
San Diego at Denver	7:25p
Sunday, October 26	
Detroit at Atlanta (London)	8:30a
Seattle at Carolina	Noon
Baltimore at Cincinnati	Noon
Miami at Jacksonville	Noon
St. Louis at Kansas City	Noon
Chicago at New England	Noon
Chicago at New England Buffalo at N.Y. Jets	
Buffalo at N.Y. Jets	Noon
Buffalo at N.Y. Jets Minnesota at Tampa Bay	Noon Noon
Buffalo at N.Y. Jets Minnesota at Tampa Bay Houston at Tennessee	Noon Noon Noon
Buffalo at N.Y. Jets Minnesota at Tampa Bay Houston at Tennessee Philadelphia at Arizona	Noon Noon Noon 3:05p
Buffalo at N.Y. JetsMinnesota at Tampa Bay Houston at Tennessee Philadelphia at Arizona Oakland at Cleveland	Noon Noon Noon 3:05p 3:25p
= =	Noon Noon 3:05p 3:25p 3:25p
Buffalo at N.Y. Jets	Noon Noon Noon 3:05p 3:25p 3:25p 7:30p

#### WEEK 9 Byes: ATL, BUF, CHI, DET, GB, TEN Thursday, October 30 New Orleans at Carolina......7:25p Sunday, November 2 Jacksonville at Cincinnati.....Noon Tampa Bay at Cleveland.....Noon Arizona at Dallas .....Noon Philadelphia at Houston ......Noon N.Y. Jets at Kansas City.....Noon San Diego at Miami.....Noon Washington at Minnesota.....Noon St. Louis at San Francisco.....3:05p Denver at New England......3:25p Oakland at Seattle.....3:25p Baltimore at Pittsburgh \* ...... 7:30p Monday, November 3

Indianapolis at N.Y. Giants ......7:30p

#### REGULAR SEASON SCHEDULE



### 2014 NFL SCHEDULE

WEEK 10 Byes: HOU, IND, MIN, NE, SD, WAS
Thursday, November 6
Cleveland at Cincinnati7:25p
Sunday, November 9
Tennessee at BaltimoreNoon
Kansas City at BuffaloNoon
Miami at DetroitNoon
Dallas at Jacksonville (London)Noon
San Francisco at New Orleans Noon
Pittsburgh at N.Y. JetsNoon
Atlanta at Tampa BayNoon
Denver at Oakland3:05p
St. Louis at Arizona3:25p
N.Y. Giants at Seattle3:25p
Chicago at Green Bay *7:30p
Monday, November 10
Carolina at Philadelphia7:30p

***
Byes: BAL, DAL, JAX NYJ
Thursday, November 13
Buffalo at Miami7:25p
Sunday, November 16
Atlanta at CarolinaNoon
Minnesota at Chicago Noon
Houston at ClevelandNoon
Philadelphia at Green BayNoon
Seattle at Kansas CityNoon
Cincinnati at New OrleansNoon
San Francisco at N.Y. GiantsNoon
Denver at St. LouisNoon
Tampa Bay at WashingtonNoon
Oakland at San Diego3:05p
Detroit at Arizona3:25p
New England at Indianapolis * 7:30p
Monday, November 17
Pittsburgh at Tennessee7:30p

#### **WEEK 12** Byes: CAR, PIT Thursday, November 20 Kansas City at Oakland ......7:25p Sunday, November 23 Cleveland at Atlanta.....Noon N.Y. Jets at Buffalo ......Noon Tampa Bay at Chicago...... Noon Cincinnati at Houston.....Noon Jacksonville at Indianapolis.....Noon Green Bay at Minnesota ......Noon Detroit at New England ......Noon Tennessee at Philadelphia.....Noon St. Louis at San Diego.....3:05p Arizona at Seattle ......3:05p

Miami at Denver.....3:25p Washington at San Francisco......3:25p Dallas at N.Y. Giants \* ......7:30p

Baltimore at New Orleans......7:30p

### **WEEK 13** Thursday, November 27

muraday, November 27	
Chicago at Detroit	11:30a
Philadelphia at Dallas	3:30p
Seattle at San Francisco	7:30p
Sunday, November 30	
San Diego at Baltimore	Noon
Cleveland at Buffalo	Noon
Tennessee at Houston	Noon
Washington at Indianapolis	Noon
N.Y. Giants at Jacksonville	Noon
Carolina at Minnesota	Noon
New Orleans at Pittsburgh	Noon
Oakland at St. Louis	Noon
Cincinnati at Tampa Bay	Noon
Arizona at Atlanta	3:05p
New England at Green Bay	3:25p
Denver at Kansas City *	7:30p
Monday, December 1	
Miami at N.Y. lets	7:30n

### **WEEK 14**

**WFFK 11** 

Thursday, December 4	
Dallas at Chicago	7:25p
Sunday, December 7	
Pittsburgh at Cincinnati	Noon
Indianapolis at Cleveland	Noon
Tampa Bay at Detroit	Noon
Houston at Jacksonville	Noon
Baltimore at Miami	Noon
N.Y. Jets at Minnesota	Noon
Carolina at New Orleans	Noon
N.Y. Giants at Tennessee	Noon
St. Louis at Washington	Noon
Kansas City at Arizona	3:05p
Buffalo at Denver	3:05p
San Francisco at Oakland	3:25p
Seattle at Philadelphia	3:25p
New England at San Diego *	7:30p
Monday, December 8	
Atlanta at Green Bay	7:30p

### **WEEK 15**

Monday, November 24

Thursday, December 11	
Arizona at St. Louis	7:25p
Sunday, December 14	
Pittsburgh at Atlanta	Noor
Jacksonville at Baltimore	Noor
Green Bay at Buffalo	Noor
Tampa Bay at Carolina	Noor
Cincinnati at Cleveland	Noor
Minnesota at Detroit	Noor
Houston at Indianapolis	Noor
Oakland at Kansas City	Noor
Miami at New England	Noor
Washington at N.Y. Giants	Noor
Denver at San Diego	3:05p
N.Y. Jets at Tennessee	3:05p
San Francisco at Seattle	3:25p
Dallas at Philadelphia *	7:30p
Monday December 15	

New Orleans at Chicago......7:30p

### **WEEK 16**

Thursday, December 18	
Tennessee at Jacksonville	7:25p
Saturday, December 20	
San Diego at San Francisco	TBD
Philadelphia at Washington	TBD
Sunday, December 21	
Cleveland at Carolina	Noon
Detroit at Chicago	Noon
Baltimore at Houston	Noon
Minnesota at Miami	Noon
Atlanta at New Orleans	Noon
New England at N.Y. Jets	Noon
Kansas City at Pittsburgh	Noon
Green Bay at Tampa Bay	Noon
N.Y. Giants at St. Louis	3:05p
Indianapolis at Dallas	3:25p
Buffalo at Oakland	3:25p
Seattle at Arizona *	7:30p
Monday, December 22	
Denver at Cincinnati	7.00-

### **WFFK 17**

Noon
Noon
3:25p
3:25p
3:25p
TBD
5-16

subject to change

### **POSTSEASON**

January 3-4, 2015 AFC-NFC Wild Card Playoffs

January 10-11, 2015 AFC-NFC Divisional Playoffs

Sunday, January 18, 2015 AFC-NFC Championship Games

Sunday, January 25, 2015 Pro Bowl

Sunday, February 1, 2015 Super Bowl XLIX, Arizona (Fox)

## CHICAGO BEARS MEDIA GUIDE INDEX

100-Yard Receiving Games	286-289
100-Yard Rushing Games	283-285
2013 Defense and Special Teams Stats	180
2013 Final Statistics	178-179
2013 Game Summaries	184-191
2013 NFL Standings	
2013 Participation Chart	181
2013 Preseason Statistics	183
2013 Starting Lineups	
300-Yard Passing Games	
All-Pros, Bears First-Team	
Allen, Jared	44-47
Arthur, Jim	30
Attendance	
Barrett, Marty	
Bass, David	
Bears Care	4/1
Bennett, Martellus	
Bischoff, Andy	16
Board of Directors	
Boggs, Taylor	52
Bostic, Jonathan	53
Briggs, Lance	54-57
Britton, Eben	59
Broadcasting	400 400
Brown, James	
Bushrod, Jermon	
Career Leaders	
Carey, Ka'Deem	
Cavanaugh, Matt	
Christmas Day, Bears on	
Clark, Mike	
Clausen, Jimmy	
Coaches, All-Time Assistant	
Colling Note	342-343
Collins, Nate	64-65
Community Relations	
Conte, Chris	66-67
Cousin, Terry	31
Cutler, Jay	68-72
de la Puente, Brian	73-74
DeCamillis, Joe	11-12
Desai, Sean	
Draft Picks, All-Time First-Round	202 202
Deefte All Time Deere	204 202
Drafts, All-Time Bears	294-303
Ed Block Courage Award	
Emery, General Manager Phil	
Fales, David	163
Ferguson, Ego	159
Ferguson, EgoFiammetta, Tony	159
Ferguson, Ego	159
Ferguson, Ego	159 75 76-79
Ferguson, Ego	159 75 76-79 80
Ferguson, Ego	159 75 76-79 80
Ferguson, Ego Fiammetta, Tony Forté, Matt. Frey, Isaiah. Fuller, Kyle Garza, Roberto	
Ferguson, Ego Fiammetta, Tony Forté, Matt Frey, Isaiah Fuller, Kyle Garza, Roberto Gould, Robbie	
Ferguson, Ego. Fiammetta, Tony Forté, Matt. Frey, Isaiah Friey, Isaiah Friey, Isaiah Guid, Robbie Gord, Robbie Greene, Khaseem.	
Ferguson, Ego. Fisammetta, Torry. Forté, Matt. Frey, Isaiah. Fuller, Kyle. Garza, Roberto Gould, Robbie. Greene, Khaseem. Groth, Mike.	
Ferguson, Ego. Fisammetta, Tony Forté, Matt Frey, Isaiah. Fuller, Kyle. Garza, Roberto. Gould, Robbie Greene, Khaseem. Groth, Mike. Halas Hall	
Ferguson, Ego. Flammetta, Torry. Forte, Matt Frey, Isaiah. Fuller, Kyle Garza, Roberto Gould, Robbie Greene, Khaseem. Groth, Mike Halas Hall Hall of Famers.	
Ferguson, Ego. Fiammetta, Tony Forté, Matt Frey, Issiah. Fuller, Kyle. Garza, Roberto. Gould, Robbie. Greene, Khaseem. Groh, Mike. Hali of Famers. Hall Famers. Hanks, Chris.	
Ferguson, Ego. Flammetta, Torry. Forte, Matt Frey, Isaiah. Fuller, Kyle Garza, Roberto Gould, Robbie Greene, Khaseem. Groth, Mike Halas Hall Hall of Famers.	
Ferguson, Ego. Fiammetta, Torry. Forté, Matt. Frey, Isaiah. Fuller, Kyle. Garza, Roberto. Gould, Robbie. Greene, Khaseem. Groh, Mike. Halas Hall. Hall of Famers. Hanks, Chris.	
Ferguson, Ego Fiammetta, Tory Forté, Matt Frey, Isaiah Fuller, Kyle Garza, Roberto Gould, Robbie Greene, Khaseem Groh, Mike Hales Hall Hall of Famers Haris, Chris Harris, Chris Haryden, Kelvin	
Ferguson, Ego. Fianmetta, Tony. Forté, Matt. Frey, Isaiah. Fuller, Kyle. Garza, Roberto. Gould, Robbie. Greene, Khaseem. Groth, Mike. Halas Hall Hall of Famers. Hanks, Chris. Harris, Chris. Hayden, Kelvin.	
Ferguson, Ego Fiammetta, Torry. Forté, Matt Frey, Isaiah Fuller, Kyle Garza, Roberto Gould, Robbie Greene, Khaseem Groh, Mike Hales Hall Hall of Famers Harris, Chris Harris, Chris Haryden, Kelvin Herring, Reggie	
Ferguson, Ego. Fiammetta, Tony Forté, Matt Frey, Isaiah. Fuller, Kyle Garza, Roberto Gould, Robbie Greene, Khaseem Grow, Mike Hall of Famers Hanks, Chris Harris, Chris Harris, Chris Herring, Reggie Historical Blographies	
Ferguson, Ego. Fisammetta, Torry. Forté, Matt. Frye, Isaiah. Fuller, Kyle. Garza, Roberto. Gould, Robbie. Greene, Khaseem. Groh, Mike. Halas Hall. Hall of Famers. Hanks, Chris. Harris, Chris. Hayden, Kelvin. Herring, Reggie. Historical Biographies. Historical Highlights.	159 75 76-79 800 158 81-82 83-86 877 19-20 462-463 263-268 88-90 21 261-262 256-260 22
Ferguson, Ego. Fiammetta, Tony. Forté, Matt Frey, Isaiah. Fuller, Kyle. Garza, Roberto Gould, Robbie Greene, Khaseem. Gröh, Mike. Halas Hall Hall of Famers. Hanks, Chris. Harris, Chris. Herring, Regoje Historical Biographies. Historical Biographies. Historical Biographies. Historical Highlights. Hoke, Jon.	159 755 76-79 80 158 81-82 83-86 68 263-268 88-90 21 261-262 256-260 91-92
Ferguson, Ego. Fisammetta, Torry. Forté, Matt. Frye, Isaiah. Fuller, Kyle. Garza, Roberto Gould, Robbie. Greene, Khaseem. Groth, Mike. Halas Hall. Hall of Famers. Hanks, Chris. Harris, Chris. Hayden, Kelvin. Herring, Reggie. Historical Biographies. Historical Highlights Hoke, Jon. Houston, Lamarr. Hutt, Clint.	159 75 76-79 80 158 81-82 83-86 81-82 83-86 381 82 83-86 263-268 83 89 02 256-260 22 91-92 23 3
Ferguson, Ego Fiammetta, Tony Forté, Matt Frey, Isalah Fuller, Kyle Garza, Roberto Gould, Robbie Greene, Khaseem Gröh, Mike Halas Hall Hall of Famers Hanis, Chris Harris, Chris Harris, Chris Herring, Reggie Historical Biographies Historical Biographies Historical Highlights Houston, Lamarr Hurtt, Clint Illinois High School Bears	159 776-79 80 158 81-82 83-86 87-19-20 462-463 263-268 31 28 88-90 21 261-262 256-260 22 91-92 23
Ferguson, Ego. Fisammetta, Torry. Forté, Matt Frey, Isaiah. Fuller, Kyle Garza, Roberto Gould, Robbie Greene, Khaseem. Groth, Mike Halos Hall Halos Hall Hall of Famers. Hanks, Chris. Haryfis, Chris. Hayden, Kelvin. Herring, Reggie Historical Highlights Hoke, Jon. Houston, Lamarr. Hurtt, Clint. Illinois High School Bears.	159 76-79 80 158 81-82 83-86 87 19-20 462-463 263-268 88-90 21 261-262 256-260 22 21 331 280
Ferguson, Ego. Fiammetta, Torry. Forté, Matt. Frey, Isaiah. Fuller, Kyle Garza, Roberto Gould, Robbie Greene, Khaseem. Groth, Mike. Halas Hall Halas Hall Hall of Famers. Hanks, Chris. Harris, Chris. Herring, Reggie Historical Biographies. Historical Biographies. Historical Highlights Hoke, Jon. Houston, Lamarr. Hurtt, Clint. Illinois High School Bears. Interception Leaders, Annual	159 775 776 779 80 158 81-82 83-86 87 19-20 462-463 263-268 88-90 21 261-262 256-260 22 91-92 333 3280 93-94
Ferguson, Ego. Fiammetta, Torry. Forté, Matt. Frey, Isaiah. Fuller, Kyle Garza, Roberto Gould, Robbie Greene, Khaseem. Groth, Mike. Halas Hall Halas Hall Hall of Famers. Hanks, Chris. Harris, Chris. Herring, Reggie Historical Biographies. Historical Biographies. Historical Highlights Hoke, Jon. Houston, Lamarr. Hurtt, Clint. Illinois High School Bears. Interception Leaders, Annual	159 775 776 779 80 158 81-82 83-86 87 19-20 462-463 263-268 88-90 21 261-262 256-260 22 91-92 333 3280 93-94
Ferguson, Ego Firammetta, Tony Forté, Matt Frey, Isaiah Fuller, Kyle Garza, Roberto Gould, Robbie Greene, Khaseem Groh, Mike Halia of Famers Halia of Famers Haris, Chris Harris, Chris Harris, Chris Herring, Reggie Historical Biographies Historical Biographies Historical Biographies Historical Highlights Houston, Lamarr Hurtt, Clint Illinois High School Bears interception Leaders, Annual Jeffery, Alshon Jefning, M.D	159 76-79 80 1588 81-82 83-86 87 19-20 462-463 263-268 88-90 21 261-262 256-260 22 91-92 23 331 280 93-94
Ferguson, Ego. Fiammetta, Tony. Forté, Matt. Frey, Isaiah. Fuller, Kyle Garza, Roberto Gould, Robbie Greene, Khaseem. Groth, Mike Halas Hall Hall of Famers. Hanks, Chris. Harris, Chris. Hayden, Kelvin. Herring, Reggie Historical Biographies. Historical Biographies. Historical Highlights Hoke, Jon. Houston, Lamarr. Hurtt, Clint. Illinois High School Bears Interception Leaders, Annual Jeffery, Alshoon Jennings, M.D. Jennings, M.D.	159 76-79 80 76-79 80 81-82 83-86 87- 19-20 462-463 263-268 88-90 21 261-262 256-260 22 91-92 331 280 93-94 95-96 97-99
Ferguson. Ego Firammetta, Tony Forté, Matt Frey, Isaiah Fuller, Kyle Garza, Roberto Gould, Robbie Greene, Khaseem Grón, Mike Halas Hall Hall of Famers Hanks, Chris Harris, Chris Herring, Regpie Historical Biographies Historical Biographies Historical Biographies Historical Highlights Houston, Lamarr Hurtt, Clint Illinois High School Bears Interception Leaders, Annual Jeffery, Alshon Jennings, Tim Jennings, Tim Jennings, Tim Jensey Numbers, All-Time Bears	159 76-79 80 76-79 80 1588 81-82 83-86 19-20 462-463 263-268 88-90 21 261-262 256-260 291-92 22 91-92 3331 280 93-94 95-96
Ferguson, Ego. Fiammetta, Tony. Forté, Matt. Frier, Isaiah. Fuller, Kyle Garza, Roberto Gould, Robbie Greene, Khaseem. Groth, Mike Halas Hall Hall of Famers. Harks, Chris Harris, Chris Harris, Chris Herring, Reggie Historical Highlights Historical Highlights Hoke, Jon. Houston, Lamarr. Hurtt, Clint. Illinois High School Bears Interception Leaders, Annual Jennings, MD. Jennings, MD. Jennings, MD. Jenseys, Jil-Time Bears. Joseph, Dwarpe.	159 75 76-79 80 1588 81-82 83-86 877 19-20 462-463 263-268 263-268 261-262 256-260 291-92 23 331 280 93-94 95-96 97-99 304-315
Ferguson, Ego. Firammetta, Tony. Forté, Matt. Frey, Isalah. Fuller, Kyle. Garza, Roberto Gould, Robbie. Greene, Khaseem. Gróh, Mike. Halas Hall. Hall of Famers. Hanks, Chris. Harris, Chris. Harris, Chris. Herring, Reggie Historical Biggraphies. Historical Biggraphies. Historical Highlights. Hoke, Jon. Houston, Lamarr. Hurtt, Clint. Illinois High School Bears. Interception Leaders, Annual Jeefney, Alshoon. Jennings, M.D. Jeennings, Ilm. Jeesey Numbers, All-Time Bears. Joseph, Dwayne.	159 76-79 80 81-82 83-86 81-82 83-86 87-79 19-20 462-463 263-268 31 288 88-90 211 261-262 256-260 223 331 280 95-96 97-99 304-315 33
Ferguson, Ego. Fisammetta, Torry. Forté, Matt. Frye, Isaiah. Fuller, Kyle. Garza, Roberto Gould, Robbie. Greene, Khaseem. Groth, Mike. Halas Hall. Hall of Famers. Hanks, Chris. Harris, Chris. Hayden, Kelvin. Herring, Reggie. Historical Biographies. Historical Biographies. Historical Highlights Hoke, Jon. Houston, Lamarr. Hurtt, Clint. Illinois High School Bears. Interception Leaders, Annual Jeffery, Alshon Jennings, M.D. Jennings, M.D. Jennings, M.D. Jennings, M.D. Jenesey, Mumbers, All-Time Bears. Joseph, Dwayne. Kickoff Return Leaders, Annual Kickoff Return Leaders, Annual Lersey Rumbers, All-Time Bears. Joseph, Dwayne. Kickoff Return Leaders, Annual	159
Ferguson, Ego. Fisammetta, Torry. Forté, Matt. Frey, Isaiah. Fuller, Kyle. Garza, Roberto. Gould, Robbie. Greene, Khaseem. Groh, Mike. Halae Hall. Hala of Famers. Hanks, Chris. Harris, Chris. Harris, Chris. Harris, Chris. Herring, Reggie Historical Biographies. Historical Biographies. Historical Highlights. Hoke, Jon. Houston, Lamarr. Hurtt, Clint. Illinois High School Bears. Interception Leaders, Annual Jennings, M.D. Jennings, M.D. Jennings, M.D. Jennings, M.D. Jennings, M.D. Jensings, M.D. Jen	159 76-79 80 81-82 83-86 81-82 83-86 87-75 19-20 462-463 263-268 88-90 21 261-262 256-260 91-92 23 331 2800 93-94 95-96 97-99 304-315 327 331-34
Ferguson, Ego. Fisammetta, Torry. Forte, Matt Frey, Isaiah. Fuller, Kyle Garza, Roberto Gouid, Robbie Greene, Khaseem. Groth, Mike Halos Hall Hall of Famers. Hanks, Chris. Harris, Chris. Harylen, Kelvin. Herring, Regoje. Historical Biographies. Historical Highlights. Hoke, Jon. Houston, Lamarr. Hurtt, Clint Illinois High School Bears. Interception Leaders, Annual Jeffery, Alshon Jennings, Tim Jennings, Tim Jensey Numbers, All-Time Bears. Joseph, Dwayne Kickoff Return Leaders, Annual Kickoff Return Leaders, Annual Kickoff Return Leaders, Annual Kickoff Return Leaders, Annual Lane, Austen. Last Time.	159 76-79 80 81-82 81-82 83-86 87 -19-20 462-463 31 28 28 28 29 21 21 261-262 256-260 93-94 95-96 97-99 33-33 32-79 13-14
Ferguson, Ego. Fiammetta, Tony. Forté, Matt. Frier, Isaiah. Fuller, Kyle Garza, Roberto Gould, Robbie Greene, Khaseem. Groh, Mike. Halas Hall Halas Hall Hall of Famers. Hanks, Chris. Harris, Chris. Hayden, Kelvin. Herring, Reggie Historical Biographies. Historical Biographies. Historical Highlights Hoke, Jon. Houston, Lamarr. Hutt, Clint. Illinois High School Bears interception Leaders, Annual Jennings, M.D. Jennings, M.D. Jennings, M.D. Jenseph, Numbers, All-Time Bears. Joseph, Dwayne. Kickoff Return Leaders, Annual Kromer, Aaron. Lane, Austen. Last Time. Leno, Charles.	159 757 76-79 80 80 81-82 81-82 83-86 87 19-20 462-463 263-268 88-90 21 261-262 256-260 222 91-92 233 331 280 95-96 97-99 304-315 279 13-144 100 194-203
Ferguson, Ego. Fisammetta, Torry. Forte, Matt Frey, Isaiah. Fuller, Kyle Garza, Roberto Gouid, Robbie. Greene, Khaseem. Groth, Mike Halo Famers. Hanks, Chris. Harris, Chris. Harylen, Kelvin. Harris, Chris. Harylen, Kelvin. Herring, Regoje Historical Biographies. Historical Highlights. Hoke, Jon. Houston, Lamarr. Hutt, Clint. Illinois High School Bears. Interception Leaders, Annual Jeffery, Alshon. Jennings, Tim Jennings, Tim Jensey Numbers, All-Time Bears. Joseph, Dwayne Kickoff Return Leaders, Annual Kickoff Return Leaders, Annual Kickoff Return Leaders, Annual Lane, Austen. Last Time. Leno, Charles.	1595 76-79-78-78-78-78-78-78-78-78-78-78-78-78-78-
Ferguson, Ego. Fiammetta, Tony. Forté, Matt. Frier, Isaiah. Fuller, Kyle Garza, Roberto Gould, Robbie Greene, Khaseem. Groh, Mike. Halas Hall Halas Hall Hall of Famers. Hanks, Chris. Harris, Chris. Hayden, Kelvin. Herring, Reggie Historical Biographies. Historical Biographies. Historical Highlights Hoke, Jon. Houston, Lamarr. Hutt, Clint. Illinois High School Bears interception Leaders, Annual Jennings, M.D. Jennings, M.D. Jennings, M.D. Jenseph, Numbers, All-Time Bears. Joseph, Dwayne. Kickoff Return Leaders, Annual Kromer, Aaron. Lane, Austen. Last Time. Leno, Charles.	1595 76-79-78-78-78-78-78-78-78-78-78-78-78-78-78-
Ferguson, Ego. Fiammetta, Tony. Forté, Matt. Frier, Isalah. Fuller, Kyle Garza, Roberto Gould, Robbie Greene, Khaseem. Groth, Mike Halas Hall Hall of Famers. Harks, Chris Harris, Chris Hayden, Kelvin. Herring, Reggie Historical Bilographies. Historical Bilographies. Historical Highlights Hoke, Jon. Houston, Lamarr. Hurtt, Clint. Illinois High School Bears Interception Leaders, Annual Jennings, MD. Jennings, MD. Jennings, MD. Jennings, MI. Jersey Rumbers, All-Time Bears. Joseph, Dwayne. Kickoff Return Leaders, Annual Lene, Charles. Lene, Charles. Lene, Charles. Lene, Charles. Long, Kyle Man of the Wear Award, Walter Payton	1595 76.78 158 80.08 158 81-82 261 158 83-86 87 19-20 131 131 131 140 263-268
Ferguson, Ego Firammetta, Tony. Forté, Matt Frey, Isalah. Fuller, Kyle Garza, Roberto Gould, Robbie Greene, Khaseem Gróh, Mike Hales Hall Hall of Famers Hanks, Chris Haris, Chris Haris, Chris Harris, Chris Harris, Chris Herring, Reggie Historical Biographies Historical Biographies Historical Highlights Hoke, Jon Houston, Lamarr Hutt, Clint Illinois High School Bears Interception Leaders, Annual Jerfery, Alshon Jennings, M.D Jennings, M.D Jennings, M.D Jennings, Tim Jensey Numbers, All-Time Bears Joseph, Dwayne Kromer, Aaron Lane, Austen Lane, Austen Lane, Austen Lane, Austen Lane, Charles Long, Kyler Award, Walter Payton Man of the Year Award, Walter Payton Manshall, Brandon	1595 76-79-78-78-78-78-78-78-78-78-78-78-78-78-78-
Ferguson, Ego. Fiammetta, Torry. Frotre, Matt. Friler, Kyle. Garza, Roberto. Gould, Robbie. Greene, Khaseem. Groth, Mike. Halas Hall. Hall of Famers. Harks, Chris. Harris, Chris. Hayden, Kelvin. Herring, Reggie Historical Biographies. Historical Biographies. Historical Highlights. Hoke, Jon. Houston, Lamarr. Hurtt, Clint. Illinois High School Bears. Interception Leaders, Annual Jeffery, Alshon. Jennings, M.D. Jennings, M.D. Jennings, M.D. Jensey, Mumbers, All-Time Bears. Joseph, Dwayne. Kickoff Return Leaders, Annual Lane, Austen. Last Time. Leno, Chaffes. Long, Kyle. Man of the Year Award, Walter Payton Marshall, Brandon	1595 76.79 800 1586 81-82 83-86 81-82 83-86 83-86 84 19-20 131 131 131 261 262 262 263 268 263 268 263 268 263 268 263 268 263 268 268 27 31 31 31 31 31 31 31 31 31 31 31 31 31
Ferguson, Ego. Fisammetta, Tony. Forté, Matt. Frey, Isaiah. Fuller, Kyle Garza, Roberto Gould, Robbie Greene, Khaseem. Groth, Mike. Halas Hall Halas Hall Hall of Famers. Hanks, Chris. Harris, Chris. Harris, Chris. Herring, Reggie Historical Biographies. Historical Biographies. Historical Highlights. Hoke, Jon. Houston, Lamarr. Hurtt, Clint. Illinois High School Bears. Interception Leaders, Annual Jennings, MD. Jennings, MD. Jennings, MD. Jennings, MD. Jennings, MD. Lane, Austen. Last Time Lene, Charles. Lane, Austen. Lane, Austen. Lane, Austen. Lane, Austen. Lane, Austen. Lane, Austen. Lane, Joseph. Marshall, Brandon Marshall, Brandon McCaskey, Chairman George H. McCiellin, Shee.	1595 76.79 80 80 81-82 81-82 81-82 83-86 8
Ferguson, Ego. Fisammetta, Torry. Frotre, Matt. Frey, Isaiah Fuller, Kyle. Garza, Roberto Gould, Robbie. Greene, Khaseem. Groth, Mike. Halas Hall. Hall of Famers. Hanks, Chris. Harris, Chris. Hayden, Kelvin. Herring, Reggie. Historical Biographies. Historical Biographies. Historical Biographies. Historical Highlights Hoke, Jon. Houston, Lamarr. Hurtt, Clint. Illinois High School Bears. Interception Leaders, Annual Jeffery, Alshon. Jennings, M.D. Jennings, M.D. Jennings, M.D. Jennings, M.D. Jennings, M.D. Jensey, Dwaynes, All-Time Bears. Joseph, Dwayne. Kickoff Return Leaders, Annual Lane, Austen Last Time Leno, Charles. Leno, Charles. Leno, Charles. Marshall, Brandon Marshall, Brandon Marshall, Brandon Marshall, Brandon Marshall, Brandon McClaskey, Chalrman George H. McClelin, Shea. McClaskey, Chalrman George H. McClaskey, Chalrman George H. McClaskey, Chalrman George H. McClelin, Shea.	1595 76.79 78.79 158.348 81-82.283 81-82.283 8283-888 83.90 88-90 88-90 91.22 261-262 262 263-268 88-90 91.92 261-262 265-260 262 27 21 21 21 21 21 21 21 21 21 21 21 21 21
Ferguson, Ego. Fisammetta, Tony. Forté, Matt. Freyl, Isaiah. Fuller, Kyle Garza, Roberto Gould, Robbie Greene, Khaseem. Groth, Mike. Halas Hall Hall of Famers. Hanks, Chris. Harris, Chris. Hayden, Kelvin. Herring, Reggie Historical Biographies. Historical Biographies. Historical Highlights Hoke, Jon. Houston, Lamarr. Hurtt, Clint Illinois High School Bears interception Leaders, Annual Jerfery, Alshon Jennings, M.D. Jennings, M.D. Jennings, M.D. Jenseph, Dwayne Kickoff Return Leaders, Annual Lene, Austen. Last Time Lene, Charles. Leno, Charles. Long, Kyle Man of the Year Award, Walter Payton Marshall, Brandon. McCaskey, Chairman George H. McClaelin, Sheerick McManis, Sherrick.	1595 76.78 80 80 81-82 81-82 81-82 83-88 81-82 83-88 8
Ferguson, Ego. Fisammetta, Torry. Frotre, Matt. Frey, Isaiah. Fuller, Kyle. Garza, Roberto Gould, Robbie. Greene, Khaseem. Groth, Mike. Halas Hall. Hall of Famers. Hanks, Chris. Harris, Chris. Hayden, Kelvin. Herring, Reggie. Historical Biographies. Historical Biographies. Historical Biographies. Historical Highlights Hoke, Jon. Houston, Lamarr. Hurtt, Clint. Illinois High School Bears. Interception Leaders, Annual Jeffery, Alshon. Jennings, M.D. Jennings, M.D. Jennings, M.D. Jennings, M.D. Jensey, Mumbers, All-Time Bears. Joseph, Dwayne Kickoff Return Leaders, Annual Kickoff Return Leaders, Annual Lane, Austen Last Time Leno, Charles. Long, Kyle Man of the Year Award, Walter Payton Marshall, Brandon McCaskey, Chairman George H. McClaelin, Shea McClay, Joanny McManis, Sherrick	1595 76.79 78.79 158.348 16.82 16.838 17.82 18.82 19.20 18.82 19.20 18.82 18.80 19.20 18.82 18.8
Ferguson, Ego. Firammetta, Torry. Flammetta, Torry. Forté, Matt. Frier, Isaiah. Fuller, Kyle Garza, Roberto Gould, Robbie Greene, Khaseem. Groh, Mike. Halas Hall Hall of Famers. Harris, Chris. Harris, Chris. Harris, Chris. Harris, Chris. Herring, Reggie Historical Biographies. Historical Highlights Hoke, Jon. Houston, Lamarr. Hurtt, Clint. Illinois High School Bears Interception Leaders, Annual Jerfery, Alshon Jennings, M.D. Jennings, M.D. Jennings, M.D. Jennings, M.D. Jersey Rumbers, All-Time Bears. Joseph, Dwayne. Kickoff Return Leaders, Annual Kromer, Aaron. Lane, Austen. Last Time Leno, Charles. Long, Kyle Man of the Year Award, Walter Payton Marshall, Brandon McClastle, Charlman George H. McMelin, Torvy	1595 76.78 80 80 81-82 81-82 81-82 83-86 87 19-20 119-20 131 131 131 131 280 281 281 282 283 331 331 331 331 331 331 331 100 101 105 105 105 105 106 107 108 108 108 108 108 108 108 108 108 108
Ferguson, Ego. Fisammetta, Torry. Frotre, Matt Frey, Isaiah. Fuller, Kyle Garza, Roberto Gould, Robbie Greene, Khaseem Groth, Mike Halas Hall Hall of Famers Hanks, Chris Harris, Chris Haryden, Kelvin Herring, Reggie Historical Highlights Hoke, Jon Houston, Lamarr Hutt, Clint Illinois High School Bears Interception Leaders, Annual Jeffery, Alshon Jersey, Nahon Lane, Austen Last Time Leno, Charles Leno, Charles Leno, Charles Leno, Charles Leno, Charles McClaelin, Shea McClelin, Shea McClelin, Shea McClaelin, Shea McMedia Information Media Information Mediene, Tory Medier, Pat Meyer, Pat Meyer, Pat	1595 76.79 78.78 158.81 158.83 158.28 159.20
Ferguson, Ego. Fisammetta, Torry. Frotre, Matt. Friery, Isaiah. Fuller, Kyle. Garza, Roberto. Gould, Robbie. Greene, Khaseem. Groth, Mike. Hales Hall. Hall of Famers. Hanke, Chris. Harris, Chris. Hayden, Kelvin. Herring, Reggie Historical Biographies. Historical Biographies. Historical Highlights. Hoke, Jon. Houston, Lamarr. Hurtt, Clint. Illinois High School Bears. Interception Leaders, Annual Jernings, MD. Jennings, MD. Jennings, MD. Jennings, MD. Jennings, MD. Jenseph, Dwayne. Kickoff Return Leaders, Annual Last Time. Leno, Charles. Long, Kyle. Man of the Vear Award, Walter Payton Marshall, Brandon McCaskey, Charman George H. McClellin, Shea. McClay, Jonny Medmitzy Service Honor Roll, Bears	1595 76.78 78.78 81.92 81.92 81.92 82.63 83.96 8
Ferguson, Ego. Fisammetta, Torry. Frotre, Matt Frey, Isaiah. Fuller, Kyle Garza, Roberto Gould, Robbie Greene, Khaseem Groth, Mike Halas Hall Hall of Famers Hanks, Chris Harris, Chris Haryden, Kelvin Herring, Reggie Historical Highlights Hoke, Jon Houston, Lamarr Hutt, Clint Illinois High School Bears Interception Leaders, Annual Jeffery, Alshon Jersey, Nahon Lane, Austen Last Time Leno, Charles Leno, Charles Leno, Charles Leno, Charles Leno, Charles McClaelin, Shea McClelin, Shea McClelin, Shea McClaelin, Shea McMedia Information Media Information Mediene, Tory Medier, Pat Meyer, Pat Meyer, Pat	1595 76.78 78.78 81.92 81.92 81.92 82.63 83.96 8
Ferguson, Ego. Fisammetta, Torry. Frotre, Matt. Friery, Isaiah. Fuller, Kyle. Garza, Roberto. Gould, Robbie. Greene, Khaseem. Groth, Mike. Hales Hall. Hall of Famers. Hanke, Chris. Harris, Chris. Hayden, Kelvin. Herring, Reggie Historical Biographies. Historical Biographies. Historical Highlights. Hoke, Jon. Houston, Lamarr. Hurtt, Clint. Illinois High School Bears. Interception Leaders, Annual Jernings, MD. Jennings, MD. Jennings, MD. Jennings, MD. Jennings, MD. Jenseph, Dwayne. Kickoff Return Leaders, Annual Last Time. Leno, Charles. Long, Kyle. Man of the Vear Award, Walter Payton Marshall, Brandon McCaskey, Charman George H. McClellin, Shea. McClay, Jonny Medmitzy Service Honor Roll, Bears	1595 76.787 78.787 80.808 1586 81.828 81.828 82.838.88 88.908 283.283 283.283 283.283 283.283 283.283 283.333 33.333 33.343 13.14 105.106.108.108.108.108.108.108.108.108.108.108

Morgan, Josh	111-112
Mulligan, Matthew	
Mundy, Ryan	114-115
New Year's Day, Bears on	
NFL Calendar, 2014-15 Nugent, Brendan	
O'Donnell, Pat	
Overtime, Bears Record in	
Paea, Stephen	
Palmer, Jordan	
Parking & Seating Charts	
Pasqualoni, Paul Passing Leaders, Annual	
Peete, Skip	
Phillips, President & CEO Ted	
Piccolo Award, Brian	
Playoff Game Summaries, Bears	
Postseason Results, Bears Practice Squad to 53-man Roster	
Practice Squad, All-Time	
Preseason Results, Year-by-Year	344-349
Preseason Schedule, 2014 NFL	475
Pro Bowl, Bears in the	
Pro Experience Bios, Players with Public Relations Directory, NFL	148-156
Punt Return Leaders, Annual	
Punting Leaders, Annual	281
Quarterback Ratings, Highest	273
Quarterbacks Starting Records	274-275
RadioRatliff, Jeremiah	
Receiving Leaders, Annual	
Records-Individual	206-217
Records-Individual Postseason	238-241
Records-Individual Rookie	
Records-Opponent's Individual	218-220
Records-Postseason Team, Defense Records-Postseason Team, Offense	249-250
Records-Team, Defense	230-237
Records-Team, Offense	
Results, Year-by-Year, All-Time	
Rosario, Dante	
Roster, First-Year/Rookie	
Roster, How they got to the NFL/Chicago	
Roster, Veteran	175
Roster, Veteran	175
Roster, Veteran	175 271 282
Roster, Veteran	175 271 282 34
Roster, Veteran	
Roster, Veteran Rushing Leaders, Annual Sacks Leaders, Annual Sadowski, Mark. Schedule, 2014 NFL Regular Season Scoring Leaders, Annual Scott, Trevor.	
Roster, Veteran Rushing Leaders, Annual Sacks Leaders, Annual Sadowski, Mark Schedule, 2014 NFL Regular Season Scoring Leaders, Annual Scott, Trevor.	
Roster, Veteran Rushing Leaders, Annual Sacks Leaders, Annual Sadowski, Mark. Schedule, 2014 NFL Regular Season Scoring Leaders, Annual Scott, Trevor.	
Roster, Veteran Rushing Leaders, Annual Sacks Leaders, Annual Sacks Leaders, Annual Sadowski, Mark Schedule, 2014 NFL Regular Season Scoring Leaders, Annual Scott, Tevor. Senn, Jordan Series Records, Team-by-Team Shiver, Jeff Slauson, Matt	
Roster, Veteran Rushing Leaders, Annual Sacks Leaders, Annual Sadowski, Mark Schedule, 2014 NFL Regular Season Scoring Leaders, Annual Scott, Tevor. Senn, Jordan Series Records, Team-by-Team Shiver, Jeff. Slauson, Matt	
Roster, Veteran Rushing Leaders, Annual Sacks Leaders, Annual Sadowski, Mark Schedule, 2014 NFL Regular Season Scoring Leaders, Annual Scott, Trevor. Senn, Jordan Series Records, Team-by-Team Shiver, Jeff Slauson, Matt	
Roster, Veteran Rushing Leaders, Annual Sacks Leaders, Annual Sacks Leaders, Annual Sacks Leaders, Annual Sachwaski, Marik Schedule, 2014 NFL Regular Season Scoring Leaders, Annual Scott, Trevor Senn, Jordan Series Records, Team-by-Team Shiver, Jeff. Slauson, Matt Sociler Field Spuriock, Micheal Stadium Codes	175 271 282 34 476-477 270 124 125 431-442 34 126 456-461 127-128
Roster, Veteran Rushing Leaders, Annual Sacks Leaders, Annual Sadowski, Mark Schedule, 2014 NFL Regular Season Scoring Leaders, Annual Scott, Trevor. Senn, Jordan Series Records, Team-by-Team Shiver, Jeff Slauson, Matt	175 271 282 34 476-477 270 124 125 431-442 34 126 456-461 127-128 430
Roster, Veteran Rushing Leaders, Annual Sacks Leaders, Annual Sacks Leaders, Annual Sacks Leaders, Annual Sachowski, Mark Schedule, 2014 NFL Regular Season Scoring Leaders, Annual Scott, Tevor Senn, Jordan Series Records, Team-by-Team Shiver, Jeff Slauson, Matt Soldier Field Spurlock, Micheal Stadium Codes Staff Directory. Staff Headshots Stafley	175 271 271 272 272 273 274 275 275 275 275 275 275 275 275 275 275
Roster, Veteran Rushing Leaders, Annual Sacks Leaders, Annual Sacks Leaders, Annual Sacks Leaders, Annual Sacks Leaders, Annual Scoring Leaders, Annual Scoring Leaders, Annual Scott, Trevor. Senn, Jordan Series Records, Team-by-Team Shiver, Jeff Slauson, Matt Soldier Field Spurlock, Micheal. Stadium Codes Staff Directory. Staff Headshots Stafey	175 271 282 384 476-477 270 124 125 431-442 34 126 456-461 127-128 430 3-4 35-42 35-42
Roster, Veteran Rushing Leaders, Annual Sacks Leaders, Annual Sacks Leaders, Annual Sacks Leaders, Annual Sacks Leaders, Annual Sachedule, 2014 NFL Regular Season Scoring Leaders, Annual Scott, Trevor Senn, Jordan Series Records, Team-by-Team Shiver, Jeff. Slauson, Matt Soldier Field Spuriock, Micheal Stadium Codes Staff Directory. Staff Headshots Staff yether Staff Stafey Stein, Cliff Steitz, Crifig.	175 271 271 272 272 273 276 276 277 270 270 270 270 270 270 270 270 270
Roster, Veteran Rushing Leaders, Annual Sacks Leaders, Annual Sacks Leaders, Annual Sacks Leaders, Annual Scoring Leaders, Annual Scoring Leaders, Annual Scoring Leaders, Annual Scott, Trevor. Senn, Jordan Series Records, Team-by-Team Shiver, Jeff Slauson, Matt Soldier Field Spulnock, Micheal Stadium Codes Staff Directory. Staff PedaShots Staff Steries Staff Sta	175 281 281 34 476-477 125 124 125 431-442 34 126 456-461 127-128 430 3-4 35-42 456-461 32 129-130
Roster, Veteran Rushing Leaders, Annual Sacks Leaders, Annual Sacks Leaders, Annual Sacks Leaders, Annual Sacks Leaders, Annual Schedule, 2014 NFL Regular Season Scoring Leaders, Annual Scott, Trevor Senn, Jordan Series Records, Team-by-Team Shiver, Jeff Slauson, Matt Soldier Field Spuriock, Micheal Stadium Codes Staff Directory Staff Headshots Stafey Stein, Cliff Steley, Stein, Cliff Stukes, Dwayne Stukes, Dwayne Studey Norge	175 271 271 282 34 476-477 270 124 125 431-442 431-442 456-461 127-128 430 3-4 35-42 464 32 129-130 27
Roster, Veteran Rushing Leaders, Annual Sackos Leaders, Annual Scoring Leaders, Annual Scotti, Tevor. Senn, Jordan Series Records, Team-by-Team Shiver, Jeff Slauson, Matt Soldier Field Spuriock, Micheal Stadium Codee Staff Directory. Staff Headshots Staff Person Staff	175 271 282 34 476-477 270 124 125 431-442 34 456-461 127-128 430 3-4 456 450 450 450 450 450 450 450 450 450 450
Roster, Veteran Rushing Leaders, Annual Sacks Leaders, Annual Scoring Leaders, Annual Scotti, Tevor. Senn, Jordan Series Records, Team-by-Team Shiver, Jeff Slauson, Matt Soldier Field Spurlock, Micheal Stadium Codes Staff Directory Staff Directory Staff Directory Steff, Leadshots Staley Stein, Cliff Stelz, Craig Stukes, Dwayne Sunday Night Football, Bears on Sutton, Will Team-by-Team Summary Team-By-Team Summary Stenny-Team Summary Team-By-Team Summary Thanksgiving Day, Bears on	175 271 282 34 476-477 270 124 431-442 431-442 436-461 127-128 430 3-4 35-42 464 32 129-130 27 445 160 429
Roster, Veteran Rushing Leaders, Annual Sacks Leaders, Annual Scoring Leaders, Annual Scotti, Trevor. Scott, Trevor. Senn, Jordan Series Records, Team-by-Team Shiver, Jeff Slauson, Matt Soldier Field Spuriock, Micheal Stadium Codes Staff Directory. Staff Headshots Staff Headshots Stafey Steries, Cirili Steltz, Craig Stukes, Dwayne Sunday Night Football, Bears on Sutton, Will. Team-by-Team Summary Thanksgiving Day, Bears on Thursday Night Football, Bears on	175 271 282 34 476-477 270 124 125 431-442 34 456-461 127-128 3-4 35-42 464 32 129-130 446 429 446 446 446
Roster, Veteran Rushing Leaders, Annual Sacks Leaders, Annual Schedule, 2014 NFL Regular Season Scoring Leaders, Annual Scott, Trevor Senn, Jordan Series Records, Team-by-Team Shiver, Jeff. Slauson, Matt Soldier Field Spuriock, Micheal Stadium Codes Staff Directory Stadium Codes Staff Directory Staff Headshots Stafley Stein, Cliff Steltz, Craig Stukes, Dwayne Sunday Night Football, Bears on Sutton, Will Team-by-Team Summary Thanksgiving Day, Bears on Thursday Night Football, Bears on	175 271 282 34 476-477 270 124 125 431-442 126 456-461 127-128 430 3-4 456-461 32 129-130 160 446 446 446 446 446 446
Roster, Veteran Rushing Leaders, Annual Sacks Leaders, Annual Sacks Leaders, Annual Sacks Leaders, Annual Sacks Leaders, Annual Scoring Leaders, Annual Scoring Leaders, Annual Scott, Trevor. Senn, Jordan Series Records, Team-by-Team Shiver, Jeff Slauson, Matt Soldier Field Spurlock, Micheal. Stadburn Codes Staff Directory. Staff Directory. Staff Leadeshots Stafey	175 271 282 34 476-477 270 270 124 125 431-442 34 456-461 127-128 430 3-4 35-42 464 430 27 445 460 410 410 410 410 410 410 410 410 410 41
Roster, Veteran Rushing Leaders, Annual Sacks Leaders, Annual Schedule, 2014 NFL Regular Season Scoring Leaders, Annual Scott, Trevor Senn, Jordan Series Records, Team-by-Team Shiver, Jeff. Slauson, Matt Soldier Field Spuriock, Micheal Stadium Codes Staff Directory Stadium Codes Staff Directory Staff Headshots Stafley Stein, Cliff Steltz, Craig Stukes, Dwayne Sunday Night Football, Bears on Sutton, Will Team-by-Team Summary Thanksgiving Day, Bears on Thursday Night Football, Bears on	175 271 282 34 476-477 124 124 126 431-442 344 127 437 437 435 42 429 446 131-134 333-38 446 436 333-38
Roster, Veteran Rushing Leaders, Annual Sackos Leaders, Annual Scoring Leaders, Annual Scotti, Tevor. Senn, Jordan Series Records, Team-by-Team Shiver, Jeff Slauson, Matt. Soldier Field Spurlock, Micheal Stadium Codes Staff Directory. Staff Headshots Staff Person Staff Directory. Staff Person Staff Directory. Stutkes, Dwayne Sunday Night Football, Bears on Sutton, Will. Team-by-Team Summary. Thanksgiving Day, Bears on Tillman, Charles Tirades, All-Time Tirades, All-Time Tiraders, Mac- Tiracker, Mel.	175 281 282 34 476-477 270 125 431-442 431-442 4464 430 3-4464 322 129-130 4464 430 430 430 4464 430 430 4464 4464
Roster, Veteran Rushing Leaders, Annual Sacks Leaders, Annual Sacks Leaders, Annual Sacks Leaders, Annual Sacks Leaders, Annual Scoring Leaders, Annual Scoring Leaders, Annual Scott, Trevor. Senn, Jordan Series Records, Team-by-Team Shiver, Jeff Slauson, Matt Soldler Field Spulick, Micheal Stadium Dodes Stadium Dodes Staff Directory Staff Pierctory	175 271 282 34 476-477 270 124 125 431-434 126 436-461 127-128 430 3-4 456-461 129-130 429 446 446 446 4333-338 465 461 333-338 465 461 331-34
Roster, Veteran Rushing Leaders, Annual Sacks Leaders, Annual Scoring Leaders, Annual Scotti, Tevor. Scotti, Tevor. Senn, Jordan Series Records, Team-by-Team Shiver, Jeff Slauson, Matt Soldier Field Spurlock, Micheal Statalium Codes Staff Directory. Staff Headshots Staff Headshots Stafey Stafey Staff Perectory. Staff Steries, Cirif Steltz, Cirig Stukes, Dwayne Sunday Night Football, Bears on Sutton, Will Team-by-Team Summary Thanksgiving Day, Bears on Thursday Night Football, Bears on Tillman, Charles Trades, All-Time Training Camp Information Trestman, MacT Tucker, Mel. Turker, Kevin. Undrafted Free Agent Bios	175 271 282 34 476-477 270 124 125 431-442 34 416-42 456-461 127-128 464 32 129-130 277 445 464 131-134 333-338 465 151-134 333-338
Roster, Veteran Rushing Leaders, Annual Sacks Leaders, Annual Sacks Leaders, Annual Sacks Leaders, Annual Sacks Leaders, Annual Scoring Leaders, Annual Scoring Leaders, Annual Scott, Trevor. Senn, Jordan Series Records, Team-by-Team Shiver, Jeff Slauson, Matt Soldier Field Spurlock, Micheal Stadium Codes Stadium Codes Staff Directory. Staff Headshots Staff Directory. Staff Headshots Stafey Steries, Cirif Stetz, Craig Stukes, Dwayne Sunday Night Football, Bears on Sutton, Will Team-by-Team Summary. Thanksgiving Day, Bears on Thursday Night Football, Bears on Thursday Night Football, Bears on Thursday Night Football, Bears on Tillman, Charles Tradies, All-Time Training Camp Information Trestman, Marc. Turks, Kevin. Undrafted Free Agent Bios	175 271 282 344 476-477 270 120 124 1431-442 344 126 456-461 127-128 430 35-42 464 430 27 445 160 4131-134 333-338 465 9-10 15 32 166-173
Roster, Veteran Rushing Leaders, Annual Sacks Leaders, Annual Scoring Leaders, Annual Scotti, Tevor. Scotti, Tevor. Senn, Jordan Series Records, Team-by-Team Shiver, Jeff Slauson, Matt Soldier Field Spurlock, Micheal Statalium Codes Staff Directory. Staff Headshots Staff Headshots Stafey Stafey Staff Perectory. Staff Steries, Cirif Steltz, Cirig Stukes, Dwayne Sunday Night Football, Bears on Sutton, Will Team-by-Team Summary Thanksgiving Day, Bears on Thursday Night Football, Bears on Tillman, Charles Trades, All-Time Training Camp Information Trestman, MacT Tucker, Mel. Turker, Kevin. Undrafted Free Agent Bios	175 271 282 344 476-477 270 120 121 431-442 34 126 456-461 127-128 464 32-2 129-130 160 161 131-134 333-338 465 9-10 156-173 166-173 166-173
Roster, Veteran Rushing Leaders, Annual Sacks Leaders, Annual Scoring Leaders, Annual Scoring Leaders, Annual Scott, Trevor. Senn, Jordan Series Records, Team-by-Team Shiver, Jeff Slauson, Matt Soldier Field Spuriock, Micheal Stadium Codes Staff Directory. The Staff Leaders of Staff Directory. The Staff Leaders of Staff Directory. Staff Directory. Staff Pedashots Staff Directory. The Staff Leaders of Staff Directory. The Staff Leaders of Staff Directory. Sta	175 271 282 344 476-477 270 124 125 34 126 431-42 34 126 456-461 127-128 430 37-4 450 429 446 431-436 430 445 466 131-134 333-338 466 9-10 15 32 166-173 166-173 162 29 135 136-139
Roster, Veteran Rushing Leaders, Annual Sackos Leaders, Annual Scoring Leaders, Annual Scotti, Tevor. Scotti, Tevor. Senn, Jordan Series Records, Team-by-Team Shiver, Jeff. Slauson, Matt. Soldier Field Spurlock, Micheal Stadium Codes Staff Directory. Staff Headshots Staff Perectory. Staff Headshots Staff Perectory. Staff Perectory. Sturkes, Dwayne Sunday Night Football, Bears on Sutton, Will. Team-by-Team Summary. Thanksguing Day, Bears on Tillman, Charles Trades, All-Time Trading Camp Information Trestman, Marc Tucker, Mel. Turker, Kevin. Undrafted Free Agent Bios. Vereen, Brock Washington, Correlius Weelns, Eric Welliams, D.J.	175 271 282 34 476-477 270 124 125 431-442 431-442 4464 322 4664 332 129-130 446 431-32 129-130 3-4 456 160 131-134 33-348 5-10 161 161 161 161 161 161 161 161 161 1
Roster, Veteran Rushing Leaders, Annual Sacks Leaders, Annual Scoring Leaders, Annual Scoring Leaders, Annual Scott, Trevor. Senn, Jordan Series Records, Team-by-Team Shiver, Jeff Slauson, Matt Soldier Field Spulicek, Micheal Stadium Codes Staff Directory. The Staff Leaders on Staff Directory. The Staff Leaders on Staff Directory. The Staff Leaders on Staff Directory. The Staff Directory. The Staff Leaders on Staff Directory. The Staff Directory. Staff Directory. The Staff Leaders on Staff Directory. The St	175 271 282 344 476-477 270 124 125 34 126 431-42 34 126 456-461 127-128 430 37-4 430 37-4 450 464 466 431-131-134 333-338 465 9-10 15 32 166-173 1662 29 136-139 136-139 136-139 140-142
Roster, Veteran Rushing Leaders, Annual Sackos Leaders, Annual Scoring Leaders, Annual Scotti, Tevor. Scotti, Tevor. Senn, Jordan Series Records, Team-by-Team Shiver, Jeff. Slauson, Matt. Soldier Field Spurlock, Micheal Stadium Codes Staff Directory. Staff Headshots Staff Perectory. Staff Headshots Staff Perectory. Staff Perectory. Sturkes, Dwayne Sunday Night Football, Bears on Sutton, Will. Team-by-Team Summary. Thanksguing Day, Bears on Tillman, Charles Trades, All-Time Trading Camp Information Trestman, Marc Tucker, Mel. Turker, Kevin. Undrafted Free Agent Bios. Vereen, Brock Washington, Correlius Weelns, Eric Welliams, D.J.	175 271 282 384 476-477 270 124 125 431-442 344 126 456-461 127-128 464 322 129-130 27 446 436 131-134 333-338 465 9-10 155 32 166-173 1662 29 136-131 1612 29 136-131 140-142 143-144
Roster, Veteran Rushing Leaders, Annual Sacks Leaders, Annual Scoring Leaders, Annual Scoring Leaders, Annual Scott, Trevor. Senn, Jordan Series Records, Team-by-Team Shiver, Jeff Slauson, Matt Soldier Field Spuriock, Micheal Station Codes Staff Directory. Staff Leadshots Staff Headshots Stafey Staff Perectory. Staff Headshots Stafey Steries, Cirif Steltz, Craig Stukes, Dwayne Sunday Night Football, Bears on Sutton, Will. Team-by-Team Summary Thanksgiving Day, Bears on Tillman, Charles Trades, All-Time Training Camp Information Trestman, Marc Turks, Revin. Undrafted Free Agent Bios Vereen, Brock Walch, Carson Washington, Cornelius Weems, Eric Willson, Adrian Wilson, Marigues, Vulson, Marigues, Vulson, Marigues, Vulson, Marigues, Vulson, Marigues, Vulson, Marigues, Vulson, Marigues, Vullion, Marigues, Vullice	175 271 282 34 476-477 270 124 125 431-442 431-442 436-461 127-128 4464 322 129-130 27 446 436-461 131-134 333-338 465 361 15 32 166-173 166-173 166-173 166-173 166-173 167 186-173 167 186-173 186-173 186-173
Roster, Veteran Rushing Leaders, Annual Sacks Leaders, Annual Sacks Leaders, Annual Sacks Leaders, Annual Sacks Leaders, Annual Scoring Leaders, Annual Scoring Leaders, Annual Scoring Leaders, Annual Scort, Trevor. Senn, Jordan Series Records, Team-by-Team Shiver, Jeff. Slauson, Matt. Soldier Field Spuriock, Micheal Stadium Codes Stadium Codes Staff Directory. Staff Peachostos	175 271 282 344 476-477 270 124 125 34 126 456-461 127-128 430 3-44 35-42 464 430 429 446 446 430 321 189-130 27 445 566 411 131-134 333-338 465 9-10 32 166-173 162 29 135 136-139 140-142 143-144 145 146-147
Roster, Veteran Rushing Leaders, Annual Sacks Leaders, Annual Scoring Leaders, Annual Scoring Leaders, Annual Scott, Trevor. Senn, Jordan Series Records, Team-by-Team Shiver, Jeff Slauson, Matt Soldier Field Spuriock, Micheal Station Codes Staff Directory. Staff Leadshots Staff Headshots Stafey Staff Perectory. Staff Headshots Stafey Steries, Cirif Steltz, Craig Stukes, Dwayne Sunday Night Football, Bears on Sutton, Will. Team-by-Team Summary Thanksgiving Day, Bears on Tillman, Charles Trades, All-Time Training Camp Information Trestman, Marc Turks, Revin. Undrafted Free Agent Bios Vereen, Brock Walch, Carson Washington, Cornelius Weems, Eric Willson, Adrian Wilson, Marigues, Vulson, Marigues, Vulson, Marigues, Vulson, Marigues, Vulson, Marigues, Vulson, Marigues, Vulson, Marigues, Vullion, Marigues, Vullice	175 271 282 344 476-477 270 124 125 431-442 34 126 456-461 127-128 464 32 129-130 160 160 131-134 333-38 465 9-10 156-173 166-173 1662 29 136-139 140-142 143-144 145-147
Roster, Veteran Rushing Leaders, Annual Sacks Leaders, Annual Scoring Leaders, Annual Scoring Leaders, Annual Scott, Trevor. Senn, Jordan Series Records, Team-by-Team Shiver, Jeff Slauson, Matt Soldier Field Spurlock, Micheal. Stadoun Codes Staff Directory. Staff Directory. Staff Directory. Staff Headshots Stafey. Staff Headshots Stafey. Staff Headshots Stafey. Staff Headshots Stafey. Staff Perectory. Staff Headshots Stafey. Staff Headshots Staff Hea	175 271 282 344 476-477 270 124 125 34 126 431-442 34 431-442 446 430 3-4 456-461 127-128 446 32 129-130 277 445 160 160 15 15 32 166-173 166-173 166-173 161-142 148-147
Roster, Veteran Rushing Leaders, Annual Sacks Leaders, Annual Sacks Leaders, Annual Sacks Leaders, Annual Sacks Leaders, Annual Scoring Leaders, Annual Scoring Leaders, Annual Scott, Trevor. Senn, Jordan Series Records, Team-by-Team Shiver, Jeff Slauson, Matt Soldier Field Spuriock, Micheal Stadium Codes Stadium Codes Stadf Directory. Staff Headshots Stadium Codes Staff Directory. Staff Headshots Staff Directory. Staff Peadshots Staff Peadshots Staff Directory. Staff Peadshots Staff Directory. Staff Peadshots Staff Directory. Staff Peadshots Staff Directory. St	175 271 282 34 476-477 270 124 125 431-442 431-442 443-432 4464 322 129-130 446 430 429 446 131-134 333-34 435 160 131-134 131-134 131-134 131-134 131-134 141-141 141-141 141-141 141-141 141-141 141-141

Aikman Efficiency Ratings	
A lin A Allinois	260 173
Air Miles in 2014	1/3
Award Winners in 2013	112
Bears Down, Chicago Bears Bears Headquarters, History of	439 463
Bears in Season Opening Home Games	10
Bears in the Playoffs	350
Bears Share	134
Blown Leads	65
Brandon Marshall Receiving	139
Captains, Bears Team Championship Leaders	94
College Accolades	330
Come-From-Behind Wins	61
Contract Expiration  Directions to Halas Hall	52
Divisional Challenge	442
Draft TV Viewing	16
Drafted Players, Most by Position	303
Draftees by School, Most	152
Ed Block Courage Award Winners	454
Ed McCaskey Memorial Garden/Payton Center.	
Field Goal Accuracy, Career	42
	229
Flex Scheduling in 2014	23
Forte Rushing	271
Free Agent Signings	51
Future Super Bowls	11
General Managers, All-Time Hall of Fame Partners	278
Hall of Famers, by Franchise	268
Hall of Famers, Championship Team2	64-267
Head Coaches, Bears All-Time	89
Helmetless Player, Last Home of the Bears	24
Ilinois High School Bears Breakdown	332
Injured Reserve	208
Interceptors, Top	441
Kickoff Weekend	15
Kickoff Weekend Wins	67
Longest Plays at Soldier Field Longest Winning/Losing Streaks	218
Mannelly's Longevity	74
Naming the Bears	248
NFC Central Standings, All-Time NFC North Standings, All-Time	
NFL Passing Leaders	82
Offensive Line Starters	82 290 340
Offensive Line Starters Offensive Linemen Scores	82 290 340
Offensive Line Starters	82 340 59 228
Offensive Line Starters. Offensive Linemen Scores Offensive Records Set in 2013 Plysicians Piccolo Award Winners	82 340 59 228 20
Offensive Line Starters Offensive Linemen Scores Offensive Records Set in 2013 Physicians Piccolo Award Winners Players Selected by Position in Draft.	82 340 59 228 20 453
Offensive Line Starters.  Offensive Linemen Scores.  Offensive Records Set in 2013.  Physicians.  Piccolo Award Winners.  Players Selected by Position in Draft  Playoff Appearances.	82 340 59 228 20 453 12
Offensive Line Starters Offensive Linemen Scores Offensive Records Set in 2013. Physicians Piccolo Award Winners Players Selected by Position in Draft Playoff Appearances. Postseason Start, First by 0B. Prime-Time Bears	
Offensive Line Starters Offensive Records Set in 2013. Physicians. Placet Selected by Position in Draft Playoff Appearances. Postseason Start, First by UB. Prime-Time Bears. Pos Bowl Appearances.	
Offensive Line Starters Offensive Records Set in 2013. Physicians. Piccolo Award Winners. Players Selected by Position in Draft. Playoff Appearances. Postseason Start, First by 0B. Prime-Time Bears. Pro Bowl Appearances Pro Bowl Appearance. Pro Bowl Selections, Most Individual.	82 290 340 59 228 20 453 12 18 444 63 57 288
Offensive Line Starters Offensive Records Set in 2013. Physicians. Piccolo Award Winners. Players Selected by Position in Draft. Playoff Appearances. Pro Bowl Selections, Most Individual. Pronunciation Guide.	82 290 340 59 228 20 453 12 18 444 63 57 288 174
Offensive Line Starters Offensive Lineman Scores Offensive Inemen Scores Offensive Ineman Scores Offensive Ineman Scores Priscola Award Winners Players Selected by Position in Draft Players Selected by Position in Draft Playoff Appearances Postseason Start, First by 08. Prime-Time Bears Pro Bowl Appearances Pro Bowl Appearances Pro Bowl Selections, Most Individual Pronunciation Guide OR Rating Formula OB Rabasing 10 on First Postseason Attempt .	82 290 340 59 228 20 453 12 18 444 63 57 288 174 275
Offensive Line Starters Offensive Records Set in 2013. Physicians. Piccolo Award Winners. Players Selected by Position in Draft. Playoff Appearances. Pro Bowl Selections, Most Individual. Pronunciation Guide.	82 290 340 59 228 20 453 12 18 444 63 57 288 174
Offensive Line Starters Offensive Lineman Scores Offensive Lineman Scores Offensive Ineman Scores Offensive Records Set in 2013. Physicians. Piccolo Award Winners Players Selected by Position in Draft Playoff Appearances. Postseason Start, First by 0B. Prime-Time Bears Pro Bowl Appearances Pro Bowl Appearances Pro Bowl Selections, Most Individual. Pronunciation Guide QB Rating Formula QBs Passing T0 on First Postseason Attempt Record, Bears by Stadium Record, Bears vs. Extinct Franchises Retired Numbers	
Offensive Line Starters Offensive Line men Scores Offensive Records Set in 2013. Physicians Piccolo Award Winners Players Selected by Position in Draft Players Selected by Position in Draft Players Selected by Position in Draft Playoff Appearances. Postseason Start, First by 0B. Prime-Time Bears Pro Bowl Appearances Pro Bowl Appearances Pro Bowl Appearances Pro Bowl Selections, Most Individual Pronunciation Guide OB Rating Formula OBS Passing ID on First Postseason Attempt Record, Bears by Stadium Record, Bears vs. Extinct Franchises Retired Numbers Read Headquarters, Bears 2014 Hotels	82 290 340 59 228 20 453 12 18 444 63 57 288 174 275 72 381 430 380 466
Offensive Line Starters Offensive Lineman Scores Offensive Lineman Scores Offensive Ineman Scores Offensive Records Set in 2013. Physicians. Piccolo Award Winners Players Selected by Position in Draft Playoff Appearances. Postseason Start, First by 0B. Prime-Time Bears Pro Bowl Appearances Pro Bowl Appearances Pro Bowl Selections, Most Individual. Pronunciation Guide QB Rating Formula QBs Passing T0 on First Postseason Attempt Record, Bears by Stadium Record, Bears vs. Extinct Franchises Retired Numbers	82 290 340 59 228 20 453 12 18 444 63 57 288 174 275 72 381 430 380 466 119
Offensive Line Starters Offensive Line Manuer Scores Offensive Inemen Scores Offensive Inemen Scores Offensive Inemen Scores Offensive Inemen Scores Players Selected by Position in Draft Primer-Time Bears Pro Bowl Appearances Pro Bowl Appearances Pro Bowl Selections, Most Individual Pronunciation Guide OB Rating Formula OBS Passing 10 on First Postseason Attempt Record, Bears vs. Extinct Franchises Retired Numbers Road Headquarters, Bears 2014 Hotels Rookie QB Performances Rookie Starters Rookie Starters Rookie Starters Rookie Starters Rookie Starters	
Offensive Line Starters Offensive Line men Scores Offensive Records Set in 2013. Physicians. Piccolo Award Winners Players Selected by Position in Draft. Playoff Appearances. Postseason Start, First by QB. Prime-Time Bears. Pro Bowl Appearances. Pro Bowl Appearances. Pro Bowl Selections, Most Individual. Pronunciation Guide QBs Passing TD on First Postseason Attempt. Record, Bears by Stadium. Record, Bears by Stadium. Record, Bears by Stadium. Record, Bears Sold Hotels. Rookie Starters. Rookie	
Offensive Line Starters Offensive Line Manuer Scores Offensive Inemen Scores Offensive Inemen Scores Offensive Inemen Scores Offensive Inemen Scores Players Selected by Position in Draft Primer-Time Bears Pro Bowl Appearances Pro Bowl Appearances Pro Bowl Selections, Most Individual Pronunciation Guide OB Rating Formula OBS Passing 10 on First Postseason Attempt Record, Bears vs. Extinct Franchises Retired Numbers Road Headquarters, Bears 2014 Hotels Rookie QB Performances Rookie Starters Rookie Starters Rookie Starters Rookie Starters Rookie Starters	
Offensive Line Starters Offensive Line men Scores Offensive Records Set in 2013. Physicians. Procolo Award Winners Players Selected by Position in Draft. Position Selection Selectio	
Offensive Line Starters Offensive Line Marker Offensive Linemen Scores Offensive Inemen Scores Offensive Inemen Scores Offensive Inemen Scores Prosicians Players Selected by Position in Draft Prosicians Pros Bowl Appearances Pro Bowl Appearances Pro Bowl Appearances Pro Bowl Selections, Most Individual Pronunciation Guide OB Rating Formula OBS Passing 170 on First Postseason Attempt Record, Bears by Stadium Record, Bears by Stadium Record, Bears by Stadium Record, Bears vs. Extinct Franchises Retired Numbers Road Headquarters, Bears 2014 Hotels Rookie OB Performances Rookie Starters Rookie Starters, Opening Day Sack Master Sacks, Double-Digit Scoring Leader, Gould Season-Opening Home Games Shutouts	
Offensive Line Starters Offensive Line Marker Offensive Linemen Scores Offensive Inemen Scores Offensive Inemen Scores Offensive Inemen Scores Prosicians Players Selected by Position in Draft Prosicians Pros Bowl Appearances Pro Bowl Appearances Pro Bowl Appearances Pro Bowl Selections, Most Individual Pronunciation Guide OB Rating Formula OBS Passing 170 on First Postseason Attempt Record, Bears by Stadium Record, Bears by Stadium Record, Bears by Stadium Record, Bears vs. Extinct Franchises Retired Numbers Road Headquarters, Bears 2014 Hotels Rookie OB Performances Rookie Starters Rookie Starters, Opening Day Sack Master Sacks, Double-Digit Scoring Leader, Gould Season-Opening Home Games Shutouts	
Offensive Line Starters Offensive Line men Scores Offensive Records Set in 2013. Physicians Piccolo Award Winners Players Selected by Position in Draft. Players Selected by Position in Draft. Playoff Appearances. Postseason Start, First by 0B. Prime-Time Bears. Pro Bowl Appearances Pro Bowl Appearances Pro Bowl Appearances Pro Bowl Appearances Pro Bowl Selections, Most Individual. Pronunciation Guide OB Pasting Formula OBS Passing TD on First Postseason Attempt . Record, Bears by Stadium . Record, Bears Set Stadium . Record Bears Sears Set Set Franchises Retired Numbers Rookie Starters Rookie Starters Rookie Starters Rookie Starters Sacks, Double-Digit Sack Master Sacks, Double-Digit Season-Opening Home Games Shutouts Super Bowl TV Audiences Super Bowl TV Audiences Tackes, Notable Bears	82 290 340 340 340 340 340 340 340 340 340 34
Offensive Line Starters Offensive Line Starters Offensive Inemen Scores Offensive Inemen Scores Offensive Inemen Scores Offensive Inemen Scores Players Selected by Position in Draft. Promerime Bears Pro Bowl Appearances Pro Bowl Appearances Pro Bowl Appearances Pro Bowl Selections, Most Individual Pronunciation Guide. OB Rating Formula OBS Passing 10 on First Postseason Attempt. Record, Bears vs. Extinct Franchises Recird Bears (Bould Seaker) Rockie Starters, Denning Day. Sack Master Sacks, Double-Digit Scoring Leader, Gould. Season-Opening Home Games Shutouts Special Teams in the Rankings Super Bowl TV Audiences Tackles, Notable Bears Tackles, Notable Bears Tackles, Netable Bears	
Offensive Line Starters Offensive Line men Scores Offensive Records Set in 2013. Physicians. Piccolo Award Winners Players Selected by Position in Draft. Playoff Appearances. Postseason Start, First by 0B. Prime-Time Bears. Pro Bowl Selections, Most Individual. Pronunciation Guide OB Rating Formula OBS Passing TD on First Postseason Attempt. Record, Bears by Stadium. Record, Bears vs. Extinct Franchises Retired Numbers Road Headquarters, Bears 2014 Hotels. Rookie Glarters Rookie Starters. Rookie Starters Rookie Starters Sacks. Double-Digit Sack Master Sacks. Double-Digit Season-Opening Home Games. Shutouts. Special Teams in the Rankings. Super Bowl TV Audiences. Tackies, Notable Bears Tackies, Vear-by-Year Leaders. Tackesways/Givewawys	82 290 340 340 340 340 340 340 340 340 340 34
Offensive Line Starters Offensive Line men Scores Offensive Records Set in 2013. Physicians. Piccolo Award Winners Players Selected by Position in Draft. Playoff Appearances. Postseason Start, First by QB. Prime-Time Bears. Pro Bowl Selections, Most Individual. Pronunciation Guide QB Passing TD on First Postseason Attempt. Record, Bears by Stadium. Record, Bears by Stadium. Record, Bears by Stadium. Record, Bears Captains Record, Bears Souther Selections, Most Individual. Pronunciation Guide QB Rating Formula Record, Bears by Stadium. Record, Bears by Stadium. Record, Bears Coll Hotels Rookie Garters Rookie Starters Rookie Starters Rookie Starters Rookie Starters Sack, Double-Digit Sack Master Sack, Double-Digit Secoring Leader, Gould. Season-Opening Home Games Shutouts Special Teams in the Rankings. Super Bowl TV Audiences. Tackies, Notable Bears Tackies, Notable Bears Tackies, Notable Bears Tackeaways/Givewawys Thanksgiving, Bears Return Walter Payton Man of the Year Nominees.	
Offensive Line Starters Offensive Line men Scores Offensive Records Set in 2013. Physicians. Procolo Award Winners Players Selected by Position in Draft. Proservers Selected by Sel	82 290 340 340 359 340 340 340 340 340 340 340 340 340 340
Offensive Line Starters Offensive Line men Scores Offensive Records Set in 2013. Physicians. Piccolo Award Winners Players Selected by Position in Draft. Playoff Appearances. Postseason Start, First by QB. Prime-Time Bears. Pro Bowl Selections, Most Individual. Pronunciation Guide QB Passing TD on First Postseason Attempt. Record, Bears by Stadium. Record, Bears by Stadium. Record, Bears by Stadium. Record, Bears Captains Record, Bears Souther Selections, Most Individual. Pronunciation Guide QB Rating Formula Record, Bears by Stadium. Record, Bears by Stadium. Record, Bears Coll Hotels Rookie Garters Rookie Starters Rookie Starters Rookie Starters Rookie Starters Sack, Double-Digit Sack Master Sack, Double-Digit Secoring Leader, Gould. Season-Opening Home Games Shutouts Special Teams in the Rankings. Super Bowl TV Audiences. Tackies, Notable Bears Tackies, Notable Bears Tackies, Notable Bears Tackeaways/Givewawys Thanksgiving, Bears Return Walter Payton Man of the Year Nominees.	

### 2014 SEASON SCHEDULE

# OFFICIAL BEER PARTNER OF YOUR CHICAGO BEARS







### **PRESEASON**

FRESEASON						
RIDAY	AUGUST	8	EAGLES	7:00PM	FOX	
THURSDAY	AUGUST	14	JAGUARS	7:00PM	ESPN	
riday	August	22	Seattle	9:00pm	FOX	
Thursday	August	28	Cleveland	7:00pm	FOX	
DECILIAD CEACON						

REGULAR SEASON						
SUNDAY	SEPTEMBER	7	BILLS	NOON	FOX	
Sunday	September	14	San Francisco	7:30pm	NBC	
Monday	September	22	New York Jets	7:30pm	ESPN	
SUNDAY	SEPTEMBER	28	PACKERS	NOON	FOX	
Sunday	October	5	② Carolina	Noon*	FOX	
Sunday	October	12	<ul><li>a Atlanta</li></ul>	Noon*	FOX	
SUNDAY	OCTOBER	19	DOLPHINS	NOON*	CBS	
Sunday	October	26	New England	Noon*	FOX	
Sunday	November	2	Bye			
Sunday	November	9	@ Green Bay	7:30pm*	NBC	
SUNDAY	NOVEMBER	16	VIKINGS	NOON*	FOX	
SUNDAY	NOVEMBER	23	BUCCANEERS	NOON*	FOX	
Thursday	November	27	Detroit	11:30am	CBS	
THURSDAY	DECEMBER	4	COWBOYS	7:25PM	NFLN	
MONDAY	DECEMBER	15	SAINTS	7:30PM	ESPN	
SUNDAY	DECEMBER	21	LIONS	NOON*	FOX	
Sunday	December	28	a Minnesota	Noon*	FOX	

All games Central Time, **HOME GAMES IN CAPS AND BOLD**\* Game time subject to flexible scheduling

For ticket information ChicagoBears.com or 847.615.BEAR

### 2014 BROADCAST SCHEDULE

### **BEARS PRESEASON FOOTBALL**

Brought to you by NorthShore University Healthsystem

#### **BEARS GAMEDAY LIVE**

Brought to you by Advocate Health Care **Sundays 10:30am starting 9/7** 

### **BEARS GAMENIGHT LIVE**

Brought to you by CDW

Sundays 10:35pm starting 8/31

#### **INSIDE THE BEARS**

Brought to you by Jimmy John's Saturdays 6:00pm on My50

Sundays 11:05pm on FOX 32 CHICAGO

### **BEARS PREGAME LIVE**

Brought to you by Meijer one hour before kickoff

#### **BEARS BLITZ**

Thursdays 4:30pm starting 9/4

### **BEARS HUDDLE**

Wednesdays 4:30pm starting 9/3

### UNITED BEARS RECAP

Mondays 4:30pm starting 9/1



### **BEARS COACHES SHOW**

Brought to you by McDonald's Mondays 6:30pm starting 8/25 WBBM 780 AM and 105.9 FM

### **BEARS ALL ACCESS**

Brought to you by Sports Authority
Thursdays 6:00pm
WCSR 670 THE SCORE

Find complete schedules and details at ChicagoBears.com/cbn



### MAKE OWNING A BUSINESS EVEN MORE REWARDING

### **50.000 BONUS POINTS**

when you spend \$5,000 in the first three months.

**5X** rewards for essential business purchases Internet, phone services, and at office supply stores on the first \$50,000 spent annually.

### Choose how you redeem

Travel, gift cards — even cash back for your business.

Rewards points will not expire

Learn more at chase com/INK



